

MIAMI-DADE COUNTY BOARD OF COUNTY COMMISSIONERS OFFICE OF THE COMMISSION AUDITOR

REVIEW OF PEOPLE'S TRANSPORTATION PLAN (PTP) SURTAX REVENUE

Project Number 05-135101

December 3, 2009

Charles Anderson, CPA
Commission Auditor

Auditors

Luis Enrique Carrazana, CPA Noel Aranha, CPA Horace Nwachukwu, CIA, CFE, CGAP Gary Collins, CIA Auditor-In-Charge Senior Auditor Audit Supervisor Audit Manager

111 NW First Street, Suite 1030 Miami, Florida 33128 305-375-4354

THIS PAGE INTENTIONALLY BLANK



BOARD OF COUNTY COMMISSIONERS OFFICE OF THE COMMISSION AUDITOR

MEMORANDUM

TO: The Honorable Dennis C. Moss, Chairman

and Members, Board of County Commissioners

FROM: Charles Anderson, CPA

Commission Auditor

DATE: January 11, 2010

SUBJECT: Review of PTP Surtax Revenue; Addendum 1

In discussions of subject audit report with the Board of County Commissioner's Transit, Infrastructure and Roads Committee on December 9, 2009, clarification was requested in regards to the closure statement in the last sentence of the first paragraph of the cover memo. Please be aware that the statement that "this audit is considered closed" pertains only to the scope and objectives of this audit. Closure does not imply consideration or satisfaction of any issues other than as specifically addressed in the audit.

Please insert this addendum inside the front cover of our previously distributed "Review of PTP Surtax Revenue" audit report, dated December 3, 2009, and let me know if you need further information.

We thank the Chairperson and Members of the Transit, Infrastructure and Roads Committee for their consideration and acceptance of our report.

c: Honorable Carlos Alvarez, Mayor

George Burgess, County Manager

R. A. Cuevas, Jr., County Attorney

Chris Mazzella, Inspector General


Ysela Llort, Assistant County Manager

Cathy Jackson, Director, Audit and Management Services Department

Harpal Kapoor, Director, Miami-Dade Transit

Esther Calas, Director, Public Works Department

Charles Scurr, Executive Director, Office of the Citizens' Independent Transportation Trust





BOARD OF COUNTY COMMISSIONERS OFFICE OF THE COMMISSION AUDITOR

MEMORANDUM

TO: The Honorable Dennis C. Moss, Chairman

and Members, Board of County Commissioners

FROM: Charles Anderson, CPA

Commission Auditor

DATE: December 3, 2009

SUBJECT: Review of PTP Surfax Revenue

We have conducted our Review of People's Transportation Plan (PTP) Surtax, and we submit this audit report, which contains observations, summary and detailed results, and management responses. Management indicated concurrence with our report. There are no matters in this report requiring corrective action. This audit is considered closed.

We thank the staffs of Miami-Dade Transit, the Public Works Department, and the Office of the Citizens' Independent Transportation Trust for their cooperation and input throughout the audit. Please let me know if you need further information.

c: Honorable Carlos Alvarez, Mayor

George Burgess, County Manager

R. A. Cuevas, Jr., County Attorney

Chris Mazzella, Inspector General

Ysela Llort, Assistant County Manager

Cathy Jackson, Director, Audit and Management Services Department

Harpal Kapoor, Director, Miami-Dade Transit

Esther Calas, Director, Public Works Department

Charles Scurr, Executive Director, Office of the Citizens' Independent Transportation Trust




TABLE OF CONTENTS

I.	Objectives and Scope	1
II.	Methodology	1
III.	Background	2
IV.	Summary Results	3
V.	Detailed Results	5
	A. PTP Sources and Transfers	5
	B. Comparison between the PTP Fund Balance and Cash Balance	6
	C. MDT PTP Sources and Uses	7
	D. PWD PTP Sources and Uses	8
	E. Surtax Proceeds Transferred to the Municipalities	10
	F. Work Performed by Other Auditors on the Municipalities' Expenditures	10
VI.	PTP Accomplishments and Achievements	10
VII.	Other Significant Matters That Came To Our Attention	13
Attacl	hments:	
1.	People's Transportation Plan Legislation - Ordinances and Resolutions - July 9, 2002 through March 3, 2009	15
2.	People's Transportation Plan Sources and Transfers Schedule for the six years ended September 30, 2008	19
3.	People's Transportation Plan Reconciliation between Fund Balance and Cash Balance as of September 30, 2008	20
4.	Miami-Dade Transit People's Transportation Plan Sources and Uses Schedule - Amount Received and Used for the six years ended September 30, 2008	21
5.	Public Works Department People's Transportation Plan Cash Flow Schedule Expenditures by Project for the six years ended September 30, 2008	23
6.	People's Transportation Plan Municipal Surtax Proceeds for the six years ended September 30, 2008	28
7.	Miami-Dade Transit Summary of the Statements of Revenue, Expenses and Changes in Net Assets, Total Net Assets Including Unrestricted Deficits and Total Cash Deficits for the Years ended September 30, 2001 through 2008	29
8.	Miami-Dade Transit Management Response	31
9.	Public Works Department Management Response	32
10.	Office of the Citizens' Independent Transportation Trust Management Response	33

THIS PAGE INTENTIONALLY BLANK

I. Objectives and Scope

As part of the FY 2008-09 Audit Work Plan approved by the Miami-Dade County Board of County Commissioners (BCC), the Office of the Commission Auditor (OCA) conducted a Review of People's Transportation Plan (PTP) Surtax Revenue (Surtax). OCA examined whether the PTP Surtax proceeds that were collected for the six years ended September 30, 2008 were expended according to criteria provided by ordinances and resolutions that enacted or amended the PTP (PTP legislation).

The objectives of the audit were to:

- 1. Ascertain the amount of Surtax collected and the allocations made to Miami-Dade Transit (MDT), the Public Works Department (PWD), the Office of the Citizens' Independent Transportation Trust (OCITT), and the municipalities for the six years ended September 30, 2008.
- 2. Ascertain that the amounts of Surtax expenditures were made in accordance with the PTP legislation.
- 3. Determine the status of PTP accomplishments and achievements.

II. Methodology

We conducted this performance audit in accordance with generally accepted government auditing standards. Those standards require that we plan and perform the audit to obtain sufficient, appropriate evidence to provide a reasonable basis for our findings and conclusions based on our audit objectives. We believe that the evidence obtained provides a reasonable basis for our findings and conclusions based on our audit objectives.

External auditors have issued their reports on their consideration of Miami-Dade County (County) and MDT internal control over financial reporting, and on their tests of compliance with certain provisions of laws, regulations, contracts, and grant agreements and other matters. The purpose of those reports was to describe the scope of the external auditors testing of internal control over financial reporting and compliance and the results of that testing, and not to provide an opinion on the internal control over financial reporting or on compliance. We have relied on the work of these other auditors when planning and performing our audit.

Other auditors, the Audit and Management Services Department of Miami-Dade County (AMS), have issued their reports on their consideration of whether the municipalities expended their share of Surtax funds in accordance with Ordinance No. 02-116 and the Interlocal Agreements. AMS has performed audits on a number of the municipalities at the request of the OCITT, and we have relied upon the work of these other auditors in regards to these matters.

Our audit involved examining, on a test basis, evidence supporting the PTP Surtax revenues, allocations and expenditures, and was designed to evaluate whether the PTP Surtax funds were expended according to criteria provided by the PTP legislation. Our audit procedures included

reviewing all PTP legislation, interviewing staff, and examining reports and supporting documents from the OCITT, the MDT, and the PWD.

OCA examined in detail the following PTP related reports including, on a test basis, the supporting documentation, for the six years ended September 30, 2008:

- OCITT's Charter County Transit System Surtax Collection Report,
- OCITT's Cash Analysis of Charter County Transit Surtax Report,
- OCITT's Surtax Transfers MDT and PWD schedule,
- OCITT's Municipal Surtax Transfers schedule,
- MDT's PTP Sources and Uses schedule, and
- PWD's PTP Projects Cash Flow schedule.

To satisfy ourselves of the accuracy and validity of the reports, OCA reconciled these reports with each other; reconciled them to the County's Financial Accounting Management Information System (FAMIS) accounting records; and reconciled those reports related to MDT with the MDT Audited Financial Statements. We also performed procedures to determine whether the Surtax expenditures presented in these reports were authorized by the PTP legislation.

III. Background

The PTP is the group of transportation and transit projects set forth in Exhibit 1 of Ordinance No. 02-116 subject to amendments that became collectively known as the PTP. The PTP was enacted by the adoption of Ordinance No. 02-116 on July 9, 2002 and the subsequent approval by the voters on November 5, 2002.

The PTP Surtax is the funding source created pursuant to Ordinance No. 02-116, which levied a one half of one percent Charter County Transit System Surtax and defined how the Surtax was to be spent for the transportation and transit projects set forth in Exhibit 1 to Ordinance No. 02-116, subject to amendments.

The PTP fund is a special fund created by Ordinance No. 02-116 which provided that Surtax proceeds collected would be deposited in a special fund set aside from other County funds.

The Citizens' Independent Transportation Trust (CITT) was created by the adoption of Ordinance No. 02-117 on July 9, 2002, and the subsequent approval by the voters on November 5, 2002. Ordinance No. 02-117 created the CITT with certain powers over the use and expenditure of proceeds of the PTP Surtax.

The Office of the Citizens' Independent Transportation Trust (OCITT) provides staff support for the CITT and coordinates public outreach efforts to inform the community regarding the improvements that have been implemented using Surtax funds. The OCITT is charged with exercising control and monitoring of the expenditure of the Surtax.

After Ordinance No. 02-116 was adopted on July 9, 2002, one (1) ordinance and twenty-one (21) resolutions related to the PTP were adopted by through March 3, 2009. Of these:

- Ordinance No. 05-148 and twelve (12) resolutions related to MDT;
- Seven (7) resolutions related to PWD;
- One (1) resolution related to the, then existent, Office of Public Transportation Management (OPTM)¹; and
- One (1) resolution related to the, then existent, Communications Department (COM).

In addition to direct funding by Surtax collections, funding sources acquired as a result of the PTP included the following.

- Resolution R-846-04 approved a \$100,000,000 Sunshine State Loan for the purpose of paying or reimbursing the cost of purchasing certain capital assets for MDT.
- Resolution R-252-06 provided for the issuance of not to exceed \$200,000,000 aggregate principal amount of Miami-Dade County, Florida Transit System Sales Surtax Revenue Bonds, Series 2006 (the "Series 2006 Bonds").
- Resolution R-319-08 provided for the issuance of not to exceed \$300,000,000 aggregate principal amount of Miami-Dade County, Florida Transit System Sales Surtax Revenue Bonds, Series 2008 (the "Series 2008 Bonds").

Attachment 1 provides a more detailed summary of PTP legislation.

IV. Summary Results

Objective 1. Ascertain the amount of Surtax collected and the allocations.

- Surtax collections, interest earned, Sunshine Loan, and revenue bonds on accrual basis through September 30, 2008 were \$1,492,222,338.
- Funds allocated and transferred to departments and municipalities on accrual basis through September 30, 2008 were \$1,431,889,360.

Section V, Detailed Results, and the attachments to this report provide additional detail.

Objective 2. Ascertain that the amounts of Surtax expenditures were made in accordance with the PTP legislation.

 We concluded that Surtax proceeds collected for the six years ended September 30, 2008 and the related funding sources acquired as a result of the PTP were expended in accordance with PTP legislation. The bar chart in Figure 1, on the next page, illustrates Surtax expenditures through September 30, 2008 by department and by PTP legislation.

¹ The Office of Public Transportation Management (OPTM) was formed in 2002 to help implement the PTP and build a safe and functional mass transit system for Miami-Dade County. OPTM was subsequently merged into MDT in 2005.

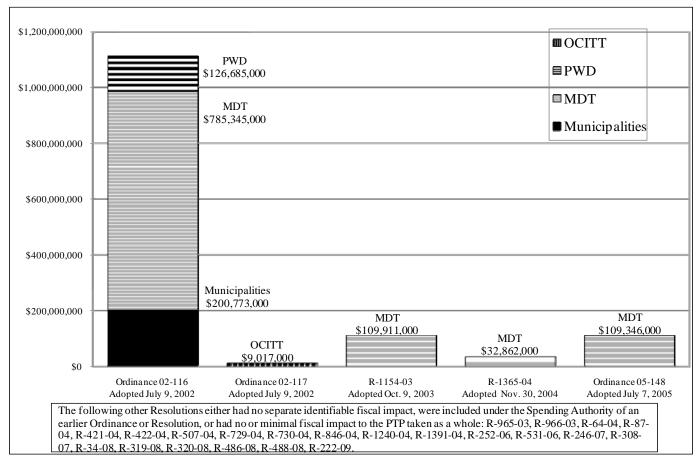


Fig. 1. People's Transportation Plan Surtax Spending by Ordinance and Resolution - Amount Spent from the Legislation's Adoption Date through September 30, 2008

Objective 3. Determine the status of PTP accomplishments and achievements.

A core mission of the CITT is to "monitor, oversee, review, audit, and investigate implementation of the transportation and transit projects listed in any levy of the Surtax, and all other projects funded in whole or in part with surtax proceeds." We chose to rely upon, and did not independently audit, information on PTP accomplishments and achievements provided to us by the OCITT.

Other significant matters that came to our attention.

During our audit, we noted that MDT had a cash deficit every year, from FY 2000-01 through FY 2007-08, and incurred a series of advances and/or loans, including a loan from PTP funds totaling \$109.4 million as of September 30, 2008. Section VII and Attachment 7 provide additional information.

4

² Section 2-1421(g)(1), Code of Miami-Dade County

V. Detailed Results

We make reference to and draw comparisons between cash and accrual bases of accounting. Basis of accounting refers to <u>when</u> revenues, expenditures, expenses, and transfers—and the related assets and liabilities—are recognized in the accounts and reported in financial statements.

- Under cash basis accounting, revenues and transfers are not recognized until cash is received, and expenditures or expenses (as appropriate) and transfers out are recognized only when cash is disbursed.
- Under accrual basis accounting, most transactions are recognized when they occur, regardless of when cash is received or disbursed.³

A. PTP Sources and Transfers

<u>PTP funds available and received from all sources</u> included the amount of Surtax collections, the interest earned, and the debts acquired, duly recognized on accrual basis as of and for the six years ended September 30, 2008, and were as listed in Table 1.

Table 1
PTP Funds from all Sources on Accrual Basis through September 30, 2008

Surtax Collections	\$1,003,863,177
Interest Earned on Surtax Collections	16,713,161
Interest on Loan for Existing Services to MDT	4,506,000
Sunshine Loan on 2004 to MDT	97,140,000
Series 2006 Surtax Revenue Bonds to MDT and PWD	180,000,000
Series 2008 Surtax Revenue Bonds to MDT and PWD	190,000,000
Total PTP Sources	<u>\$1,492,222,338</u>

<u>PTP funds allocated and transferred to the municipalities and the departments</u> included the amount of Surtax transferred, and the debts acquired, duly recognized on accrual basis as of and for the six years ended September 30, 2008, and were as listed in Table 2.

Table 2
PTP Transfers from all Sources on Accrual Basis through September 30, 2008

FTF Transfers from all Sources on Accrual Basis unough September 50, 2008			
Municipalities	\$200,772,646		
Miami-Dade Transit	1,073,858,265		
Public Works Department	145,144,282		
Office of Public Transportation Management	2,771,460		
Office of the Citizens' Independent Transportation Trust	9,017,008		
Communications Department	325,699		
Total PTP Transfers	<u>\$1,431,889,360</u>		

Attachment 2 provides additional details on Sources and Transfers on accrual basis.

.

³ Extracted from Sections 1600.101-1600.102, Codification of Government Accounting and Financial Reporting Standards

B. Comparison between the PTP Fund Balance and Cash Balance

<u>PTP fund balance on accrual basis</u> = Total PTP Sources - Total PTP Transfers + Gross Amount of the MDT Loan for Existing Services and were as listed in Table 3 on the next page.

Table 3
PTP Fund Balance from all Sources on Accrual Basis through September 30, 2008

	1 /
Total PTP Sources	\$1,492,222,338
Total PTP Transfers	(1,431,889,360)
Gross amount of the MDT Loan for Existing Services	109,346,000
PTP Fund Balance on Accrual Basis	<u>\$169,678,978</u>

<u>PTP fund balance on accrual basis</u> (the accrual balance of the entries and transactions that directly affected the PTP fund) consisted of the Surtax collections and interest earned minus the amounts of Surtax proceeds transferred to the municipalities and the departments, duly recognized on accrual basis as of and for the six years ended September 30, 2008.

<u>PTP cash balance on cash basis</u> (the cash balance of the entries and transactions that directly affected the PTP fund) consisted of the PTP Surtax collections and interest earned minus the amounts of Surtax proceeds transferred and loaned to the municipalities and the departments, actually received and transferred on a cash basis as of September 30, 2008.

The cash effect of the MDT Loan for Existing Services of \$109,346,000 as of September 30, 2008 is presented net of repayments of \$6,991,000 and interest of \$4,506,000.

The cash effect of the PTP Surtax transfers to MDT is presented net of a payable to MDT for the Golden Passport in the amount of \$6,660,117.

Table 4 below compares the accrual basis fund balance with the cash basis cash balance.

Table 4
Reconciliation Between the Fund Balance and the Cash Balance as of September 30, 2008

	Accrual Basis	Cash Basis
	Fund Balance	Cash Balance
Surtax Collections	\$1,003,863,177	\$974,300,432
Interest Earned on Surtax Collections	16,713,161	16,713,161
Interest Earned - MDT Loan for Existing Services	4,506,000	
MDT Loan for Existing Services, Net Effect (including		(97,849,000)
Interest)		
Surtax Transfers to Municipalities	(200,772,646)	(192,092,599)
Surtax Transfers to MDT	(597,372,265)	(590,712,148)
Surtax Transfers to PWD	(45,144,282)	(45,144,282)
Surtax Transfers to OPTM	(2,771,460)	(2,771,460)
Surtax Transfers to OCITT	(9,017,008)	(8,959,585)
Surtax Transfers to COM	(325,699)	(325,699)
PTP Restricted Cash Balance, Withheld from Municipalities		(33,975)
PTP Cash Balance on a Cash Basis as of September 30, 2008		<u>\$53,124,845</u>
PTP Fund Balance on Accrual Basis as of September 30, 2008	<u>\$169,678,978</u>	

Attachment 3 provides more detail, including footnotes to the differences between the amounts recognized on the accrual basis and the amounts recognized on the cash basis.

C. MDT PTP Sources and Uses

• Our examination concluded that MDT PTP expenditures for the six years ended September 30, 2008 were made in accordance with PTP legislation.

Table 5 MDT PTP Uses and PTP Legislation through September 30, 2008

Ordinance / Resolution Providing Spending Authority	Adoption Date	Amount <u>Expended</u>
Ordinance No. 02-116 addressed bus service improvements and rapid transit improvements.	July 9, 2002	\$785,345,000
Resolution R-1154-03 added a list of capital improvement projects into the PTP.	Oct. 9, 2003	109,911,000
Resolution R-1365-04 included Paratransit/Special Transportation Services (STS) as an eligible project for the PTP Surtax.	Nov. 30, 2004	32,862,000
Ordinance No. 05-148 provided for a loan of Surtax funds to fund those services existing as of November 5, 2002 (MDT Loan for Existing Services).	July 7, 2005	109,346,000
Total Amount of MDT PTP Expenditures		<u>\$1,037,464,000</u>

The bar chart in Figure 1, on the page 4, illustrates Surtax expenditures through September 30, 2008 by department and by legislative authority.

MDT PTP sources on accrual basis for the six years ended September 30, 2008 were as listed in Table 6.

Table 6
MDT PTP Sources on Accrual Basis through September 30, 2008

Ordinance / Resolution	MDT PTP Sources	Amount
R-846-04	Sunshine State Loan	\$ 97,140,000
Ord. No. 02-116	Surtax Transfers for Capital	59,248,000
Ord. No. 02-116	Surtax Transfers for Operations	423,862,000
Ord. No. 02-116,	Surtax Transfers for Golden Passport/Metromover	52,478,000
R-729-04		
Ord. No. 02-116	Surtax Transfers for Debt Service	61,782,000
Ord. No. 05-148	Loan for Existing Services	109,346,000
R-252-06	Series 2006 Bonds	130,000,000
R-319-08	Series 2008 Bonds	140,000,000
	Total MDT PTP Sources	<u>\$1,073,856,000</u>

MDT PTP expenditures on accrual basis for the six years ended September 30, 2008 were as listed in Table 7.

Table 7
MDT PTP Expenditures on Accrual Basis through September 30, 2008

MD1 P1P Expenditures on Accrual Basis through September 30, 2008			
Ordinance / Resolution	MDT PTP Operating Uses	<u>Amount</u>	
Ord. No. 02-116	Expanded Metrorail Service	\$ 69,222,000	
Ord. No. 02-116	Expanded Metrobus Service	301,664,000	
Ord. No. 05-148	Loan for Existing Service	109,346,000	
Ord. No. 02-116,	Golden Passport and Metromover	52,478,000	
R-729-04			
Ord. No. 02-116	Other Operating Uses	52,975,000	
	Total Operating Uses	585,685,000	
Ordinance / Resolution	MDT PTP Capital Uses	<u>Amount</u>	
Ord. No. 02-116	Debt Service Payments	\$ 61,785,000	
Ord. No. 02-116	Original PTP Projects - Bus Service	132,638,000	
	Improvements		
Ord. No. 02-116	Original PTP Projects - Rapid Transit		
	Improvements:		
	North Corridor	54,448,000	
	EH/MIC Corridor	62,895,000	
	East-West Corridor	15,936,000	
	Extension to Florida City	13,374,000	
	Other Corridors	792,000	
R-1154-03	Amended PTP Projects	<u>109,911,000</u>	
	Total Capital Uses	451,779,000	
	Total MDT PTP Uses	\$1,037,464,000	

Attachment 4 provides detailed amounts by fiscal year as of September 30, 2008 including the specific ordinance and/or resolution related to the PTP MDT expenditures.

D. PWD PTP Sources and Uses

• Our examination concluded that PWD PTP expenditures for the six years ended September 30, 2008 were made in accordance with PTP legislation.

Table 8 PWD PTP Uses and PTP Legislation through September 30, 2008

Ordinance / Resolution		Amount
Providing Spending Authority	Adoption Date	Expended
Ordinance No. 02-116 addressed major highway and	July 9, 2002	\$126,685,000
road improvements, neighborhoods improvements, and		
the attached site-specific board requested major		
roadway and neighborhood improvement projects for		
inclusion in the PTP.		
Total Amount of PWD PTP Expenditures		<u>\$126,685,000</u>

For the purposes of presenting the results of our audit, OCA included all PWD expenditures under the spending authority of Ordinance No. 02-116. Our examination concluded that other PWD related resolutions had either no separate identifiable fiscal impact, were already encompassed by Ordinance No. 02-116, or had no or minimal fiscal impact to the PTP taken as a whole. Attachment 6 identifies the specific ordinance and/or resolutions related to every PWD project. Figure 1, on page 4, illustrates fiscal impact of PTP legislation.

The PWD PTP sources on accrual basis for the six years ended September 30, 2008 were as listed in Table 9.

Table 9 PWD PTP Sources on Accrual Basis through September 30, 2008

Ordinance / Resolution	PWD PTP Sources	Amount
Ord. No. 02-116	Surtax Transfers for Administration	\$1,805,540
Ord. No. 02-116	Surtax Transfers for Bond Admin. Fee	18,007
Ord. No. 02-116	Surtax Transfers for Road Improvements	28,419,563
Ord. No. 02-116	Surtax Transfers for Traffic Improvements	6,041,733
R-252-06	Series 2006 Bonds	50,000,000
R-319-08	Series 2008 Bonds	50,000,000
	Total PWD PTP Sources	<u>\$145,144,282</u>

PWD PTP expenditures on accrual basis for the six years ended September 30, 2008 were as listed in Table 10.

Table 10 PWD PTP Expenditures on Accrual Basis through September 30, 2008

<u> </u>		
Ordinance / Resolution	PWD PTP Uses	<u>Amount</u>
Ord. No. 02-116	Site Specific Projects	\$56,904,000
Ord. No. 02-116, R-87-04, R-507-04	Traffic Signals & Signs-Operational Needs	9,085,000
Ord. No. 02-116, R-87-04	Resurfacing, Sidewalks, and Drainage on Arterial Roads	262,000
Ord. No. 02-116, R-87-04	A.D.A. Sidewalk Improvements	4,048,000
Ord. No. 02-116, R-87-04, R-507-04	Street Light Retrofit	3,123,000
Ord. No. 02-116, R-87-04	Administrative Cost	1,376,000
Ord. No. 02-116, R-87-04	Bonded Administrative Costs	451,000
Ord. No. 02-116, R-87-04, R-507-04	Neighborhood Improvements (non-site specific projects)	32,149,000
Ord. No. 02-116, R-87-04, R-507-04	ATMS	12,710,000
Ord. No. 02-116	Grade Separation	500,000
Ord. No. 02-116	Reversible flow lane	602,000
Ord. No. 02-116, R-87-04, R-1391-04	School Flashing Signals	5,475,000
	Total Amount of PWD PTP Expenditures	\$126,685,000
	·	

Attachment 5 provides detailed amounts by fiscal year through September 30, 2008 including the specific ordinance and/or resolution related to PWD expenditures.

E. Surtax Proceeds Transferred to the Municipalities

Ordinance No. 02-116 provided that twenty percent of Surtax proceeds shall be distributed annually to those cities existing as of November 5, 2002 that meet certain conditions outlined in the ordinance.

Our examination concluded that the Surtax transferred to the municipalities for the six years ended September 30, 2008 were made in accordance with PTP legislation as duly amended by the BCC, except for those amounts which were recommended for recapture by AMS subject to the final determination of the OCITT.

PTP Surtax proceeds transferred to the municipalities on accrual basis for the six years ended September 30, 2008 were \$200,772,646.

Attachment 6 provides detailed amounts by fiscal year through September 30, 2008.

F. Work Performed by Other Auditors on the Municipalities' Expenditures

As of June 24, 2009, AMS had conducted audits of 15 municipalities at the request of the CITT. We have relied upon the work of these other auditors in regards to these matters.

VI. PTP Accomplishments and Achievements

Our descriptions include both comments provided by the OCITT and other observations. We chose to rely upon, and did not independently audit, information on PTP accomplishments and achievements provided to us by the OCITT.⁴

At our request, the OCITT provided the following comments on PTP accomplishments and achievements.

Since the passage of the Plan [PTP] there have been significant improvements to our public transportation system and roadways.

These include the addition of millions of miles of new bus routes, the purchase of over 262 new buses and the funding of 21 municipal shuttle bus systems throughout the County. Over 171,000 senior citizens and veterans ride public transportation for free under the Golden Passport and Patriot Passport Programs.

⁴ The CITT has certain powers over the use and expenditure of the proceeds of the Charter County Transit System Surtax, as outlined in Ordinance No. 02-117. A core mission of the CITT is to "monitor, oversee, review, audit, and investigate implementation of the transportation and transit projects listed in any levy of the Surtax, and all other projects funded in whole or in part with surtax proceeds. OCITT provides staff support for the CITT and coordinates public outreach efforts to inform the community regarding the improvements that have been

implemented using Surtax funds. The OCITT is charged with exercising control and monitoring of the expenditure of the Surtax.

The first leg of the expansion of the Metrorail System broke ground on May 1, 2009. This \$526,000,000 project – the Miami Intermodal Center/Earlington Heights Connector [MIC/EH Connector] – will bring Metrorail to Miami International Airport [MIA]. A fleet of railcars and Metromover cars are being purchased.⁵

Over 390 miles of roadways have been improved. A new Advanced Traffic Management System that will ease traffic congestion throughout our community is currently being installed. Traffic circles have been constructed and school safety crossing zones have been constructed.

There is, however, much yet to be done. There has been great concern over the promises made and the ability to fund those projects. The Trust [CITT] shares these concerns. The Trust is also encouraged and applauds the candor, honesty and quality of the discussion occurring with Miami-Dade County and the community. Recent events and dialogue sponsored by Mayor Alvarez, Chairman Moss, Transportation Committee Chair Jordan and the entire County Commission and administration are all positive developments.

The OCITT also referred to the following other reports for additional information and from which we have extracted the below listed additional comments.

- The Transportation Trust Strategic Objectives, adopted by the CITT on March 24, 2009;
- The CITT's Quarterly Report to the BCC for the period ending March 31, 2009; and
- The CITT's Municipal Report dated March 2009.

MDT has increased the Metrobus fleet by 262 buses since the PTP was passed; the current Metrobus fleet is 967 buses, as follows:

Metrobus fleet	Status	Total
40-foot buses	Active	<i>759</i>
45-foot over-the-road buses	Active	13
30-foot minibuses	Active	121
Total active buses		893
Inactive buses	Inactive status	56
Retired buses	Contingency fleet	18
Total buses		967

MDT has hired 1,875 new employees since November 2002 to assist with implementing PTP projects.

Over 171,000 senior citizens and veterans ride public transportation for free under the Golden Passport and Patriot Passport Programs. Currently, there are 171,257 certified Golden Passport/Patriot Passport customer accounts.

_

⁵ Resolutions R-486-08 & R-488-08

Golden Passport and Patriot Passport Programs	Total
Golden Passport over 65 years of age	131,487
Golden Passport under 65 years of age	34,174
Patriot Passport customers	5,596
Total certified Golden Passport/Patriot Passport customer accounts	171,257

PWD has completed sixteen (16) of the major roadway projects listed in the PTP with 10 more under construction; among the projects completed are the Miami Gardens Drive Connector from US-1 to William Lehman Causeway, new access to Country Walk, Grand Avenue in Coconut Grove which featured various roadway and drainage improvements from SW 37th Avenue to SW 32nd Avenue, SW 97th Avenue from SW 40th Street to SW 72nd Street, South Miami Avenue from 15th Road to 25th Road and NW 62nd Avenue, including widening of the road from two to four lanes between NW 105th Avenue and NW 138th Avenue.

PWD has completed the implementation of over 540 Neighborhood Improvement Projects that include the following: roadway resurfacing, ADA sidewalk accessibility, drainage, traffic signals, traffic calming, arterial street lighting, illuminated street-name signs, and school-flashing signals. These improvements have enhanced safety and mobility throughout Miami-Dade County and have improved the quality of life within our neighborhoods. The PWD is working closely with each of the County Commissioner's Offices to discuss implementation of the Neighborhood Improvement Projects.

A new Advanced Traffic Management System (ATMS) that will ease traffic congestion through our community is currently being installed. PWD continues to upgrade traffic signals and transfer them to the new ATMS system. As of March 31, 2009, 1511 (58%) of the County's 2602 Signalized Intersections are running ATMS software.

PWD has installed illuminated street name signs at 973 intersections throughout the County, inclusive of 53 intersections accomplished under the Pilot Program. PWD, with assistance from FDOT and several municipalities, is working to implement a County-wide program to install LED signs on major intersections over the next three years.

PWD is also replacing faded street signs throughout the County at a rate of about 70 intersections a week, with more than 25,000 replaced so far.

School safety crossing zones have been constructed. The half-penny Surtax is funding the installation of more than one hundred new flashing signals in school zones to let drivers know they have to slow down. The PTP is also funding the Safe Routes to School improvements in a cooperative effort by the PWD, Miami-Dade Public Schools and the FDOT to improve safe access for children to walk or bike to school.

Other observations:

Metromover service is free.

The MIC/EH Connector is a 2.4-mile extension of the Metrorail system from the existing Earlington Heights Station at NW 22nd Avenue and NW 41st Street to the MIC near Miami International Airport (MIA). The MIC/EH Connector, one of the Exhibit 1 Rapid Transit Improvements projects, is funded exclusively with local and state dollars. The transportation surtax is contributing \$426, 000,000 of the \$526,000,000 total cost and the State of Florida is providing the remaining \$100,000,000. The MIC/EH Connector is scheduled to open for revenue service in 2012.

MDT added 4,125,000 miles of new bus routes for a total of 30,500,000 bus revenue miles as of June 2, 2009 as per Resolution R-676-09 over the 26,375,000 prior PTP bus miles, while eliminating less productive and duplicative bus service to improve the efficiency and effectiveness of the system.

Twenty percent (20%) of the annual Surtax proceeds are allocated to thirty-one municipalities eligible to receive PTP funds; each receives a pro rata share based on its population. While the specific accomplishments of the municipalities are too numerous to mention, the OCITT prepared a Municipal Transportation Program Report – March 2009, available from the OCITT, that covers the achievements of all the municipalities since the inception of the PTP.

VII. Other Significant Matters That Came To Our Attention

A significant matter that came to our attention as part of our audit, albeit outside the scope and objectives of this audit, concerns the recurring MDT Deficit and MDT's incurrence of a series of advances from the general fund and/or loans, including a loan from PTP funds totaling \$109.4 million as of September 30, 2008.

A review of MDT's Financial Report issued by external auditors and dated September 30, 2008 showed that the total Cash Deficit at September 30, 2008 was \$128.4 million.

- The portion of this deficit expected to be repaid within one year of September 30, 2008 was shown on MDT's Audited Financial Statements in Current Liabilities, and was netted in Due to Other Miami-Dade County Funds, in the amount of \$56.4 million.
- The remaining portion was reflected as a Long Term Advance from Miami-Dade County in the amount of \$72 million.
- These amounts do not include the Loans Payable to the CITT (MDT Loan for Existing Services), which had a net balance of \$102.4 million as of September 30, 2008.

Attachment 7 provides detailed amounts by fiscal year through September 30, 2008.

THIS PAGE INTENTIONALLY BLANK

Ordinance/			
Resolution	Date	Department	Name and Description
Ordinance 02-116	7/9/2002	MDT PWD OCITT	One-Half of One Percent Surtax for Transit: Ordinance levying and imposing a One Half of One Percent Charter County Transit System Surtax. Defines how the Surtax is to be spent for the Transportation and Transit projects set forth in Exhibit 1 to this Ordinance subject to amendments. The Exhibit 1 Transit and Transportation projects known as the People's Transportation Plan are categorized as Bus Service Improvements, Rapid Transit Improvements, Major Highway and Road Improvements, Neighborhoods Improvements, Municipal Improvements and the attached site-specific Board Requested Major Roadway and Neighborhood Improvement Projects for Inclusion in the People's Transportation Plan.
Ordinance 02-117	7/9/2002	OCITT	Citizens' Independent Transportation Trust: Ordinance creating a Citizens' Independent Transportation Trust with certain powers over the use and expenditure of proceeds of proposed Charter County Transit System Surtax.
Resolution R-966-03	9/9/2003	PWD	Amendment To The People's Transportation Plan : Deleting a street widening project described as "NW 170th street" which calls for the widening of this street from two lanes to four lanes.
Resolution R-965-03	9/9/2003	OPTM	Approval of Bus Service Improvements of the PTP : Incorporating the bus service improvements into the People's Transportation Plan.
Resolution R-1154-03	10/9/2003	MDT	Approval of Miscellaneous Capital Improvement Projects: Adding an attached to the Resolution list of capital improvement projects into the People's Transportation Plan.
Resolution R-64-04	1/20/2004	MDT	Amendment to People's Transportation Plan Bus Service Plan: Approves the amendment to the People's Transportation Plan Bus Service Plan to reflect the December 7, 2003 lineup.
Resolution R-87-04	1/20/2004	PWD	Resolution Approving a Two-Year Plan for the Public Works Department's People's Transportation Plan : Approves a two-year plan for the Public Works Department's People's Transportation Plan for Fiscal Years 2003-04 and 2004-05. The Two-Year Plan (Plan) includes projects from the two categories of the PTP Ordinance's Exhibit 1 that relate to the PWD.
Resolution R-421-04	4/13/2004	MDT	Discontinuation of Overnight Metrorail & Metromover Service : To amend the People's Transportation Plan (PTP) by discontinuing Metrorail and Metromover service between the hours of 1:00 a.m. to 5:00 a.m. and to substitute a new Metrobus route that would serve bus stops at or near Metrorail stations.
Resolution R-422-04	4/13/2004	MDT	Bus Service Improvement Five-Year Action Plan : To amend the PTP to revert to a Five-Year Implementation Bus Service Improvement Plan reverting to the Five-Year Bus Service Improvement Plan originally approved in the PTP Ordinance (Ordinance 02-116).

Ordinance/			
Resolution	Date	Department	Name and Description
Resolution R-507-04	4/27/2004	PWD	Neighborhood Improvements Section of The PTP : Amendment to the Neighborhood Improvements section of the People's Transportation Plan (PTP) to include roadway signage, roadway lighting, pavement markings, and traffic calming.
Resolution R-729-04	6/8/2004	MDT	Transit Fare Modification : Transit fare structure is modified to allow Miami-Dade County residents to use the transit system without paying a fare if they (1) are honorably discharged veterans, and (2) their household income does not exceed the standard threshold applied to determine eligibility for the low-income, senior citizen's additional homestead exemption.
Resolution R-730-04	6/8/2004	MDT	Amend PTP to create Patriot Passport : PTP amended to implement a Demonstration Program that creates Miami-Dade Transit's Patriot Passport Program.
Resolution R-846-04	7/13/2004	MDT	100 Million for Transit Sunshine State Gov. : Resolution Approving Loan in Aggregate Principal amount not to exceed \$100,000,000 from Sunshine State Governmental Financing Commission for purpose of paying or reimbursing cost of purchasing certain Capital Assets for Transit Department.
Resolution R-1240-04	10/19/2004	MDT	Procurement of 12 New Metromover Vehicles : Amendment to the People's Transportation Plan clarifying the Miscellaneous Capital Improvement Projects List to permit Procurement of 12 New Metromover Vehicles and the Retrofit and Modification of the 17 Remaining Vehicles.
Resolution R-1391-04	11/30/2004	PWD	Removing School Flashing Signals from District Commission: Public Works Department's adjustment to the People's Transportation Plan (PTP) PWD 2-Year Plan removing School Flashing Signals from the District Commission's yearly allocation and reassigning it within the Countywide Neighborhood Improvements Section.
Resolution R-1365-04	11/30/2004	MDT	Eligible Project For Charter County Transit Surtax Funds: People's Transportation Plan (PTP) be amended to include Paratransit/Special Transportation Services (STS) as an eligible project for Charter County Transit Surtax Funds in an amount not to exceed \$55.4 million and set to expire April 1, 2010.
Ordinance 05-148	7/7/2005	MDT	People's Transportation Plan Amendment : Provides for a loan of surtax funds (line of credit) at a 3% interest rate to fund those services existing as of November 5, 2002 (MDT Loan for Existing Services) contingent upon restoring the MOE to the pre-surtax level of \$123.171 million and annually increasing the MOE by 3.5% and the Capital Improvement Local Option Gas Tax (LOGT) by 1.5% and is exclusive of the \$23.9 million FY 2001-02 shortfall that existed prior to the passage of the Surtax.

Ordinance/			
Resolution	Date	Department	Name and Description
Resolution R-252-06	3/7/2006	MDT	Transit System Sales Surtax Revenue Bonds 2006 : Pursuant to Ordinance No. 05-48 enacted March 1, 2005 (the "Master Ordinance") Section 201, the Resolution provides for the issuance of not to exceed \$200,000,000 aggregate principal amount of Miami-Dade County, Florida Transit System Sales Surtax Revenue Bonds, Series 2006 (the "Series 2006 Bonds") for the purpose of paying costs of certain Transportation and Transit Projects (the "Series 2006 Project").
Resolution R-531-06	5/9/2006	PWD	PTP Amendment to Modify Scope For NW 74 St Project: People's Transportation Plan (PTP) Amendment to modify the scope for the NW 74 Street Project to six (6) new lanes from the Homestead Extension of the Florida Turnpike (HEFT) to the Palmetto Expressway (SR 826) and delete the NW 97 Avenue Project from NW 25 Street to NW 41 Street.
Resolution R-246-07	3/6/2007	PWD	Modify Scope For PTP Project Along S Bayshore Drive: People's Transportation Plan (PTP) Amendment to modify the scope for the PTP project along South Bayshore Drive, from McFarlane Road to Aviation Avenue, and change the limits of the project to Darwin Street to Mercy Way.
Resolution R-308-07	3/6/2007	COM	Public Schools Promoting Solutions to Alleviate Traffic : People's Transportation Plan (PTP) Amendment to include a public education campaign including Miami-Dade County Public Schools promoting short-term solutions to alleviate traffic congestion in an amount not to exceed \$350,000.
Resolution R-34-08	1/10/2008	PWD	Major Roadway and Neighborhood Improvement Projects List: Amendment to the Board Requested Major Roadway and Neighborhood Improvement Projects list in Exhibit 1 of the People's Transportation Plan to delete the SW 87 Avenue, from SW 216 Street to SW 168 Street Project and add the Old Cutler Road, from SW 97 Avenue to SW 87 Avenue and Caribbean Boulevard, from Coral Sea Road to SW 87 Avenue Projects.
Resolution R-320-08	4/8/2008	MDT	Amendment to PTP - Orange Line: Amendment to the People's Transportation Plan to allow for the use of Surtax funds for projects other than those related to the Orange Line only if each fiscal year an annual allocation is made specifically to projects related to the Orange Line.
Resolution R-319-08	4/8/2008	MDT	Transit System Sales Surtax Revenue Bonds Series 2008 : Pursuant to Ordinance No. 05-48 enacted March 1, 2005 (the "Master Ordinance") Section 201 and 208, the Resolution provides for the issuance of not to exceed \$300,000,000 aggregate principal amount of Miami-Dade County, Florida Transit System Sales Surtax Revenue Bonds, Series 2008 (the "Series 2008 Bonds"), as the second Series of Bonds under the provisions of the Master Ordinance, for the purpose of paying costs of certain Transportation and Transit Projects (the "Series 2008 Project") and refunding the R-846-04 Sunshine State Governmental Financing Commission Loan of which \$82,915,000 was outstanding.

Ordinance/			
Resolution	Date	Department	Name and Description
Resolution R-486-08	5/6/2008		PTP 17 New Metromover Replacement Vehicles : Amending the People's Transportation Plan's (PTP) Miscellaneous Capital Improvements Projects List to include the purchase of 17 new Metromover replacement vehicles.
Resolution R-488-08	5/6/2008		Amendment to (PTP) New Metrorail Vehicles : Amendment to the People's Transportation Plan (PTP) regarding the Purchase of New Metrorail Vehicles to include the procurement of 136 new Metrorail Vehicles, in lieu of their Rehabilitation (funding for the mid-life rehabilitation of the Metrorail and Metromover vehicles was approved by R-831-02 on 7/23/2002), in an amount not to exceed \$401,451,000.
Resolution R-222-09	3/3/2009		Amend Exhibit 1 to PTP - Create Capital Expansion Reserve Fund: Amends Exhibit 1 to the People's Transportation Plan. Surtax funds may be utilized for any costs related to capital and/or the operations and maintenance of the transit system. The transit projects listed in Exhibit 1 are illustrative examples but not exclusive uses for surtax funds. Said projects and prior amendments to Exhibit 1, with the exception of the Reinvestment Schedule identified in CITT Resolution No. 05-025, are subject to modification by the approval of the annual budget ordinance(s). Dedicates at least 10 percent of the County's annual share of surtax funds, excluding existing and future debt service, for capital expansion of the transit system.

People's Transportation Plan Sources and Transfers Schedule For the Six Years Ended September 30, 2008

	FY	FY	FY	FY	FY	FY	Total PTP
	2002 - 2003	2003 - 2004	2004 - 2005	2005 - 2006	2006 - 2007	2007 - 2008	2002 - 2008
People's Transportation Plan Sources	2002 - 2003	2003 - 2004	2004 - 2003	2003 - 2000	2000 - 2007	2007 - 2008	2002 - 2008
reopie's Transportation Fran Sources							
PTP Surtax Collections	\$105,273,940	\$161,307,471	\$169,932,719	\$189,517,618	\$191,330,659	\$186,500,770	\$1,003,863,177
Interest Earned on Surtax Collections	\$180,329	\$957,404	\$2,529,803	\$4,435,304	\$5,839,757	\$2,770,564	\$16,713,161
Interest - Loan for Existing Services - MDT	\$0	\$0	\$0	\$687,000	\$1,434,000	\$2,385,000	\$4,506,000
Sunshine Loan - 2004 - MDT	\$0	\$97,140,000	\$0	\$0	\$0	\$0	\$97,140,000
Series 2006 Bonds - MDT - PWD	\$0	\$0	\$0	\$180,000,000	\$0	\$0	\$180,000,000
Series 2008 Bonds - MDT - PWD	\$0	\$0	\$0	\$0	\$0	\$190,000,000	\$190,000,000
Total PTP Sources	\$105,454,269	\$259,404,875	\$172,462,522	\$374,639,921	\$198,604,416	\$381,656,334	\$1,492,222,338
		,		, ,	,		
People's Transportation Plan Transfers							
PTP Surtax Transfers - Municipalties	\$21,054,788	\$32,261,494	\$33,986,559	\$37,903,517	\$38,266,129	\$37,300,159	\$200,772,646
-							
PTP Surtax Transfers - MDT	\$68,208,540	\$26,134,489	\$116,189,447	\$116,410,891	\$150,937,421	\$119,491,477	\$597,372,265
Loan for Existing Services - MDT	\$0	\$0	\$22,900,000	\$26,069,000	\$34,068,000	\$26,309,000	\$109,346,000
Sunshine Loan - 2004 - MDT	\$0	\$97,140,000	\$0	\$0	\$0	\$0	\$97,140,000
Series 2006 Bonds - MDT	\$0	\$0	\$0	\$130,000,000	\$0	\$0	\$130,000,000
Series 2008 Bonds - MDT	\$0	\$0	\$0	\$0	\$0	\$140,000,000	\$140,000,000
Total MDT PTP Sources	\$68,208,540	\$123,274,489	\$139,089,447	\$272,479,891	\$185,005,421	\$285,800,477	\$1,073,858,265
PTP Surtax Transfers - PWD	\$0	\$509,694	\$18,975,741	\$2,018,967	\$18,014,872	\$5,625,008	\$45,144,282
Series 2006 Bonds - PWD	\$0	\$0	\$0	\$50,000,000	\$0	\$0	\$50,000,000
Series 2008 Bonds - PWD	\$0	\$0	\$0	\$0	\$0	\$50,000,000	\$50,000,000
Total PWD PTP Sources	\$0	\$509,694	\$18,975,741	\$52,018,967	\$18,014,872	\$55,625,008	\$145,144,282
PTP Surtax Transfers - OPTM	\$2,771,460	\$0	\$0	\$0	\$0	\$0	\$2,771,460
PTP Surtax Transfers - OCITT	\$0	\$2,160,781	\$1,961,471	\$1,668,719	\$1,660,281	\$1,565,756	\$9,017,008
PTP Surtax Transfers - Promotional	\$0	\$0	\$0	\$0	\$334,499	(\$8,800)	\$325,699
PTP Fund Balance Increase (Decrease)	\$13,419,481	\$101,198,417	\$1,349,304	\$36,637,827	(\$10,608,786)	\$27,682,734	
PTP Fund Balance	\$13,419,481	\$114,617,898	\$115,967,202	\$152,605,030	\$141,996,244	\$169,678,978	\$169,678,978

People's Transportation Plan Reconciliation between Fund Balance and Cash Balance As of September 30, 2008

	Accrual Basis	Cash Basis	Difference	Footnote #
People's Transportation Plan Sources				
PTP Surtax Collections	\$1,003,863,177	\$974,300,432	(\$29,562,745)	1
Interest Earned on Surtax Collections	\$16,713,161	\$16,713,161	\$0	
Interest - MDT Loan for Existing Services	\$4,506,000	\$0	(\$4,506,000)	2
Sunshine Loan - 2004	\$97,140,000	\$97,140,000	\$0	
Series 2006 Bonds	\$180,000,000	\$180,000,000	\$0	
Series 2008 Bonds	\$190,000,000	\$190,000,000	\$0	
Total PTP Sources	\$1,492,222,338	\$1,458,153,593	(\$34,068,745)	
People's Transportation Plan Transfers				
PTP Surtax Transfers - Municipalities	\$200,772,646	\$192,092,599	(\$8,680,047)	3
DTTD C TT . C . MDTT	Φ507.272.265	Φ507.272.265	Φ0	
PTP Surtax Transfers - MDT	\$597,372,265	\$597,372,265	\$0	
MDT Loan for Existing Services	\$0	\$109,346,000	\$109,346,000	2
Less: Repayments	\$0	(\$6,991,000)	(\$6,991,000)	2
Golden Passport	\$0	(\$6,660,117)	(\$6,660,117)	4
Interest - MDT Loan for Existing Services	\$0	(\$4,506,000)	(\$4,506,000)	2
Sunshine Loan - 2004	\$97,140,000	\$97,140,000	\$0	
Series 2006 Bonds	\$130,000,000	\$130,000,000	\$0	
Series 2008 Bonds	\$140,000,000	\$140,000,000	\$0	
Total MDT PTP Sources	\$964,512,265	\$1,055,701,148	\$91,188,883	
PTP Surtax Transfers - PWD	\$45,144,282	\$45,144,282	\$0	
Series 2006 Bonds	\$50,000,000	\$50,000,000	\$0	
Series 2008 Bonds	\$50,000,000	\$50,000,000	\$0	
Total PWD PTP Sources	\$145,144,282	\$145,144,282	\$0	
PTP Surtax Transfers - OPTM	\$2,771,460	\$2,771,460	\$0	
PTP Surtax Transfers - OCITT	\$9,017,008	\$8,959,585	(\$57,423)	5
PTP Surtax Transfers - CD	\$325,699	\$325,699	\$0	
PTP Cash Balance - Restricted	\$0	\$33,975	\$33,975	6
PTP Fund Balance / PTP Cash Balance - Unrestricted	\$169,678,978	\$53,124,845	(\$116,554,133)	
Footnotes:	7-27,2.2,270	722,-2.,010	(,,,,,,,,,,,,,,,,,,,,,,,,,,,,,,,,,,,,,,	

- 1. Difference represents amount of Surtax duly recognized (accrued) before and collected subsequent to September 30, 2008. Total amount was received between October 2008 (13,279,390) and November 2008 (16,283,355).
- 2. The Interest on the MDT Loan for Existing Services is recognized as revenue affecting the PTP Fund Balance and as such increases PTP Fund Balance as of September 30, 2008. The net effect of the MDT Loan for Existing Services reduces the PTP Cash Balance by the difference between the Loan Amount (109,346,000), the Repayments (6,991,000) and the Interest (4,506,000) as of September 30, 2008. Neither the Loan amount nor the Repayments affect the PTP Fund Balance as of September 30, 2008.
- 3. Difference represents amount duly recognized (accrued) before and transferred to the Municipalities subsequent to September 30, 2008. Total amount had been transferred by December 2008 except for \$33,975 withheld remaining in the Restricted Cash Balance as of September 30, 2008.
- 4. Difference represents amount payable to MDT related to the Golden Passport as of September 30, 2008.
- 5. Difference represents amount payable to OCITT as of September 30, 2008.
- 6. Difference represents amount withheld from the Municipalities remaining in the Restricted Cash Balance as of September 30, 2008.

ATTACHMENT 4
Miami-Dade Transit People's Transportation Plan Sources and Uses Schedule
Amount Received and Used for the six years ended September 30, 2008 (\$ in 000's)

Ordinance /		FY 2003	FY 2004		FY 2005	FY 2006	FY 2007	FY 2008	Total
Resolution	Sources of Revenue	\$ -	\$ 47,569	\$	64,129	\$ 27,116	\$ 46,958	\$ (20,888)	\$ 164,884
R-846-04	Sunshine State Loan Revenue	-	\$ 97,140	\$	-	\$ -	\$ -	\$ -	\$ 97,140
Ord. 02-116	Capital	47,569	(34,795))	20,931	992	24,058	493	59,248
Ord. 02-116	Operations	20,640	54,342		75,473	88,118	94,431	90,858	423,862
Ord. 02-116, R-729-04	Golden Passport/Metromover	-	6,587		9,718	11,081	12,357	12,735	52,478
Ord. 02-116	Debt Service	-	-		10,067	16,220	20,091	15,404	61,782
Ord. 05-148	Loan for Existing Services	-			22,900	26,069	34,068	26,309	109,346
R-252-06	Series 2006 Bond Revenue	-	-		-	130,000	-	-	130,000
R-319-08	Series 2008 Bond Revenue	-	-		-	-	-	140,000	140,000
	Sources of Revenues and Cash	\$ 68,209	\$ 123,274	\$	139,089	\$ 272,480	\$ 185,005	\$ 285,799	\$ 1,073,856
	Balance	\$ 68,209	\$ 170,843	\$	203,218	\$ 299,596	\$ 231,963	\$ 264,911	
	Operating Uses								
Ord. 02-116	Expanded Metrorail Service	\$ 3,512	\$ 15,102	\$	14,046	\$ 16,235	\$ 15,301	\$ 5,026	\$ 69,222
	Expanded Metrobus Service	12,839	36,505		53,811	64,384	69,331	64,794	301,664
Ord. 02-116	Overtime Expenses due to inefficient implementation	4,289	1,236		-	-	-	-	5,525
	Loan for Existing Services	-	-		22,900	26,069	34,068	26,309	109,346
Ord. 02-116	Payroll Support	-	1,500		890	834	1,277	(2,504)	1,997
R-1365-04	STS Support		-		6,726	4,696	-	21,440	32,862
Ord. 02-116		-	-		-	509	3,111	3,203	6,823
Ord. 02-116	Procurement Personnel	-	-		-	143	387	(113)	
Ord. 02-116	ETSD Funding Model	-	-		-	1,315	1,595	1,407	4,317
Ord. 02-116		-	-		-	-	3,429	(3,429)	
	Satellite Information Services	-	-		-	-	-	1,034	1,034
	Forgone Revenue								
Ord. 02-116,									
R-729-04	Golden Passport	-	5,612		7,774	10,860	11,084	11,377	46,707
Ord. 02-116	Metromover	-	975		1,944	221	1,272	1,359	5,771
	Total Operating Uses:	\$ 20,640	\$ 60,930	\$	108,091	\$ 125,266	\$ 140,855	\$ 129,903	\$ 585,685

Miami-Dade Transit People's Transportation Plan Sources and Uses Schedule Amount Received and Used for the six years ended September 30, 2008 (\$ in 000's)

	Capital Uses	1						
	Debt Service Payments							
Ord 02 116	Debt Service Payment - Penske Loan	\$ -	\$ -	\$ 2,714	\$ 2.495	\$ 2,495	\$ 2,495	\$ 10,199
	,	ъ - -		7,353	7	7		-
	Debt Service Payment - Sunshine State Loan	- -	-	7,333	10,379 3,347			27,281
	Debt Service Payment - SR2006 Bonds			-	3,347	8,072		20,690
Ora. 02-116	Debt Service Payment - SR2008 Bonds	-	-	-	-	-	3,615	3,615
	Original PTP Projects							
	Bus Service Improvements							
Ord. 02-116	Das Service improvements							
	Bus Purchase		\$ 37,070	\$ 27,541	\$ 42,074	\$ 22,659	\$ (268)	\$ 129,076
Ord. 02-116								
	Bus Bay	-	14	75	1,035	56	93	1,273
Ord. 02-116	Bus Stop Signage	-	-	186	1,894	138	71	2,289
	Rapid Transit Improvements							
Ord. 02-116								
	North Corridor	-	223	2,829	14,986	17,643	18,767	54,448
Ord. 02-116								
0.1.00.444	EH/MIC Corridor	-	53	5,796	18,894	12,421	25,731	62,895
Ord. 02-116	- ··· · · · · ·			400				4.5.00
0.1.00.116	East-West Corridor	-	39	190	6,367		4,756	15,936
	Bay Link Corridor	-	-	-	-	-	-	-
	Kendall Corridor MIS/AA	-	-	-	220	415	103	738
Ord. 02-116	South Florida East Coast Corridor Project (formerly known as			1.1		22	_	50
0.1.02.116	North-East Corridor)	-	2	14	6	23	5	50
Ord. 02-116	Establish to Elevido City			12 221	220	022		12 274
0-1 02 116	Extension to Florida City	-	-	12,321	220		-	13,374
Ora. 02-116	Douglas Road Corridor	-	-	-	3	1	-	4
D 1154 02	Amended PTP Projects (R-1154-03)		252	2(1	0.072	0.000	11 211	20.565
R-1154-03 R-1154-03	Mover Vehicle Rehab/Replacement	-	9	261 568	8,973			30,565
R-1154-03	Bus Washer & Vacuum Replacement Station Refurbishment	-	1,276				(6,122)	
R-1154-03		-	1,270	249				
R-1154-03	Station Refurbishment - Roof Replacement Replace Escalators & Canopies	- -	1	18			. ,	
R-1154-03	Replace Elevators	-	5	74			1,503	2,296
R-1154-03	Metrorail Piers Coating	-	_	1		299	1,043	2,290
R-1154-03	Metrorail Piers Coauling Metrorail Piers Grounding	-	3	46		-		49
R-1154-03	Bus Preventative Maintenance	-	2,164	25		1	-	2,671
	Bus Garage Lifts	-	2,104	-	401	531		
R-1154-03	Rail F&G Inspections	-	23	37	2,646			
R-1154-03	Replace Rail Vehicle Washer (Lehman Ctr)	-	- 23	- 3/	2,040		(229)	2,933
	Fare Collection	-	127	499				14,595
			64	350				
R-1154-03 R-1154-03	Upgrade Illumination Rail Vehicle Rehab/Replacement	-	2,717	1,844				1,455 19,084
R-1154-03	Test Track	-	2,717	1,044			169	
R-1154-03	Pedestrian Overpasses	-	168	132				1,170
R-1154-03	Bus Garage	-	(146					1,072
R-1154-03	Guideway Painting	-	(140)	-	29			82
	Metrorail Crossovers	-	-	1		-	-	1
R-1154-03	Paint Facilities	-	175	611				
R-1154-03	Central Control	-	-	142				
R-1154-03	Track & Guideway Rehab ²	-	-	70				
R-1154-03	General Overhead	_	1,545	1,306				
		r.		:	÷		:	
	Total Capital Uses:	· S -	\$ 45,784	\$ 68,011	13 17/377	\$ 111,996	1 3 9X 616	471//9

Ordinance / Resolution	Task	Phase	FY 2003 - 2004	FY 2004 - 2005	FY 2005 - 2006	FY 2006 - 2007	FY 2007 - 2008	Total
Ord. 02-116	NW 22 Ave/NW 135 St to SR9	Scope Development	-	-	-	-		
	Resurfacing and Remarking	ROW	-	-	-	-		
		Design	-	-	-	-		
	Tot	Const.	-	288 288	5 5	-	_	293
Ord. 02-116	Roads w/poor pavement	Scope Development		200			-	293
O10. 02 110	Resurfacing and Remarking	ROW	-	-	-	-		
	, ,	Design	-	-	-	-		
		Const.	151	837	2,503	2,288	110	
	Tot		151	837	2,503	2,288	110	5,889
Ord. 02-116	NW 22 Ave/NW 135 St to NW 62 St	Scope Development	-	-	-	-		
	Resurfacing and Remarking	ROW	-	-	-	-		
		Design Const.		1,448	20			
	Tot		_	1,448	20	-	_	1,468
Ord. 02-116	NW 37 Ave/N River Dr to NW 79 St	Scope Development	-		-	-		.,
	2 to 5 lanes	ROW	-	-	-	-		
		Design	-	31	151	306	520	
		Const.	-	-	-	-		
	Tot			31	151	306	520	1,007
Ord. 02-116	NW 62 St/NW 37 Ave to I-95	Scope Development	-	-	-	-		
	Resurfacing and Traffic Operational Improvements	ROW Design	-	-	-	-		
		Const.		7	12	2,204	359	
	Tot		-	7	12	2,204	359	2,582
Ord. 02-116	NE 2 Ave/NE 20 St to NE 36 St	Scope Development	-	-	-	-		,
	Street and Traffic Operational Improvements	ROW	-	-	-	-		
		Design		-	-	-		
		Const.	-	5	-	-		_
	Tot		-	5	•	-	-	5
Ord. 02-116	NE 2 Ave/NE 36 St to NE 43 St	Scope Development ROW	-	-	-	-		
	Street and Traffic Operational Improvements	Design						
		Const.	-	5	-	-		
	Tot		-	5	-	-	-	5
Ord. 02-116	NE 2 Ave/NE 43 St to NE 62 St	Scope Development	-	-	-	-		
	Street and Traffic Operational Improvements	ROW	-	-	-	-		
		Design	-	-	-	-		
		Const.	-	5	-	-		_
Ord. 02-116	Tot NE 2 Ave/NE 62 St to West Little River Canal		-	5	-	-	-	5
Old. 02-116	Street and Traffic Operational Improvements	Scope Development ROW		_		_		
	otteet and Traine Operational Improvements	Design	-	-	-	-		
		Const.	-	13	-	-		
	Tot	al	-	13	-	-	-	13
Ord. 02-116	NE 2 Ave/West Little River Canal to NE 91 St	Scope Development	-	-	-	-		
	Street and Traffic Operational Improvements	ROW	-	-	-	-		
		Design	8	92	150	50	0.400	
	Tot	Const.	- 8	92	150	81 131	2,486 2,486	2,866
Ord. 02-116	Miami Gardens Dr Connector/US1 to William Lehman Cswy.	Scope Development	-	- 32	130	131	2,400	2,000
010. 02 110	New 4-Lane Road (JPA-Aventura)	ROW	-	-	-	-		
		Design	-	5	-	-		
		Const.	-	-	-	810	375	
	Tot		-	5	-	810	375	1,190
	SW 1 Ave/SW 8 St to SW 1 St (Tunnel)	Scope Development	-	-	-	-		
R-87-04	4-Lane Tunnel Under Miami River	ROW	-	-	-	-		
		Design (Feasibility Study)	3	5	496	-		
	Tot	Const.	3	5	496	-		504
Ord. 02-116	NW 7 St/NW 72 Ave to NW 37 Ave	Scope Development	3	4	490	<u> </u>	-	504
Jiu. 02-110	Resurfacing and Traffic Operational Improvements	ROW		-	-	-		
	3	Design	3	7	141	-		
		Const.	-	-	7	41	346	
	Tot	al	3	10	148	41	346	549

Ord. 02-116	NW 82 Ave (NW 8 St)/NW 7 to 10 St/NW 87 to 79 Ave	Scope Development						
		ROW	-	-	-	-		
	,		-	-	-	-		
		Design	-	-		-		
		Const.	-	64	1,273	378		_
	Total		-	64	1,273	378	-	1,715
Ord. 02-116	SW 62 Ave/SW 24 St to NW 7 St	Scope Development	-	-	-			
	Street Improvements	ROW	-	-	-	-		
		Design	11	101	107	181	80	
		Const.	-	-	-	105		
	Total		11	101	107	286	80	585
Ord. 02-116	SW 72 Ave/SW 40 St to SW 20 St	Scope Development	_	4				
	Street and Traffic Operational Improvements	ROW	_		_	_		
	Otroct and Hamo Operational Improvements	Design	2	6	101			
		Const.	2	U	101	91	33	
	T-1-1		-	-	- 404			007
0 1 00 110	Total		2	11	101	91	33	237
	Grand Avenue/SW 37 Ave to SW 32 Ave	Scope Development	-	-	-	•		
R-87-04	4 to 2 Lanes	ROW	-	-	-	-		
		Design	-	-	-	-		
		Const.	2	5	2,026	-		
	Total		2	5	2,026	-	-	2,032
Ord. 02-116	Roads w/poor pavement	Scope Development	-	-	-	-		· · · · · · · · · · · · · · · · · · ·
	Resurfacing and Remarking	ROW		-	-	-		
		Design	-	_	_	_		
		Const.	142	1,647	756	5		
	₹-1-1					5 5		0.554
0 1 00 110	Total		142	1,647	756	5	-	2,551
	South Bayshore Dr/Darwin St to Mercy Way	Scope Development	-	4	-	-		
R-246-07		ROW	-	-	-	-		
		Design	2	8	2	0		
		Const.	-	-	-	-		
	Total		2	12	2	0	-	16
Ord. 02-116	South Miami Ave/SW 25 Rd to SW 15 Rd	Scope Development		-	-			
	Traffic Calming Measures, Curbs and Sidewalks	ROW			-			
		Design	_					
		Const.		7	4	4	5	
	Tatal		-	7			5	04
0 1 00 110	Total		-	,	4	4	3	21
		Scope Development	-	-	-	-		
	2 to 3 Lanes	ROW	-	-	-	-	94	
		Design	-	32	118	377	81	
		Const.	-	-	-	-		
	Total		-	32	118	377	175	703
Ord. 02-116	SW 62 Ave/SW 70 St to SW 64 St	Scope Development	-	-	-			
	5 to 2 Lanes	ROW			-			
	0.10.2.2.2.1.00	Design	8	75	44	2	31	
		Const.	-	10			01	
	Tatal		8	75	44	-	24	160
0 1 00 110	Total		8	75	44	2	31	160
		Scope Development	-	-	-	-		
		ROW	-	-	-	-		
		Design	-	-	-	-		
		Const.	-	30	78	1,444	4,128	
	Total		-	30	78	1,444	4,128	5,679
Ord. 02-116	SW 120 St/SW 137 Ave to SW 117 Ave	Scope Development (STUDY)		4	-	-	24	
	4 to 6 Lanes	ROW	2	-	-	-		
		Design	2	6	-	_		
		Const.	_	-	-	_		
	Total		4	10	_	-	24	37
0-4 00 440			4			-	24	31
		Scope Development	-	4	-	-		
		ROW	2	-	-	-		
		Design	1	8	-	11	83	
		Const.	-	-		-		
	Total		3	12	-	11	83	109
Ord. 02-116		Scope Development	-	4	-	-		
		ROW	3	7		-	35	
		Design	3	8	1	26	170	
		Const.			<u>'</u>	20	170	
			_	- 40		-	20.4	050
	Total		6	18	1	26	204	256

	SW 312 St/SW 187 Ave to SW 177 Ave	Scope Development		4				
	Widen to 5 Lanes	ROW	2	1	_	_		
	Wideli to 3 Lailes			6	-	-		
		Design	- 1	0	-	-		
	_	Const.	•	-	-	-		
	Total	1	3	11	-	-	-	14
	SW 87 Ave/SW 216 St to SW 168 St	Scope Development	-	4	-	-		
	2 to 3 or 4 Lanes	ROW	-	-	-	-		
	PTP AMENDED TO REPLACE PROJECT WITH	Design	1	7	1	-		
	OLD CUTLER and CARIBBEAN BLVD 1/11/08	Const.	-	-	-	-		
	Total		1	11	1		-	13
Ord. 02-116	Old Cutler Rd/ SW 97 Ave to SW 87 Ave	Scope Development			-			
	Curbs and Gutters, Traffic Operational Improvements	ROW		_	_			
11 04 00	Curbo and Cuttors, Traine Operational Improvements	Design				_		
		Const.				-		
			-	-	-	-		
	Total	1		-	-	-	-	
	Caribbean Blvd/ Coral Sea Rd to SW 87 Ave	Scope Development	-	-	-	-		
R-34-08	2 to 3 Lanes	ROW	-	-	-	-		
		Design	-	-	-	-		
		Const.	-	-	-	-		
	Total				-		-	
Ord. 02-116	SW 136 St/SW 154 Ave to SW 139 Ct.	Scope Development		4	_	_		
	2 to 4 Lanes	ROW		4		-		
	L 10 7 Lands		-	- 40	445	-	440	
		Design	2	18	115	268	110	
		Const.	-	-	-	-		
	Total	1	2	22	115	268	110	518
Ord. 02-116	SW 136 St/SW 127 Ave to HEFT(SR 874)	Scope Development	-	-	-	-		
	2 to 4 Lanes	ROW	-	-	-	-		
		Design	-	-		-		
		Const.	-	-	4			
	Total			_	4		_	4
Ord. 02-116	SW 157 Ave/SW 184 ST to SW 152 St	Scope Development		4				-
		ROW	-		-	-	F7	
	New 4 Lane Road			3	-	-	57	
		Design	1	21	47	418	119	
		Const.	-	-	-	-		
	Total	l l	1	28	47	418	177	670
Ord. 02-116	SW 160 St/SW 147 Ave to SW 137 Ave	Scope Development	1	28	- 47	418	177	670
		l l	1 - -	- -	- -	418 - -	177	670
	SW 160 St/SW 147 Ave to SW 137 Ave	Scope Development ROW	- - 10	- 28 83	-	418 - - 9	177 79	670
	SW 160 St/SW 147 Ave to SW 137 Ave	Scope Development ROW Design	-	-	47 - - 268	- - 9		670
	SW 160 St/SW 147 Ave to SW 137 Ave New 4 Lane Road	Scope Development ROW Design Const.	- 10	- - 83	- 268 -	- - 9 97	79	
	SW 160 St/SW 147 Ave to SW 137 Ave New 4 Lane Road Total	Scope Development ROW Design Const.	-	- - 83 - 83	-	- - 9		670 545
Ord. 02-116	SW 160 St/SW 147 Ave to SW 137 Ave New 4 Lane Road Total SW 176 St/US1 to SW 107 Ave	Scope Development ROW Design Const. Scope Development	- 10	- - 83	- 268 -	- - 9 97	79 79	
Ord. 02-116	SW 160 St/SW 147 Ave to SW 137 Ave New 4 Lane Road Total	Scope Development ROW Design Const. Scope Development ROW	10 - 10 -	83 83 4	268 - 268 -	9 97 106	79 79 93	
Ord. 02-116	SW 160 St/SW 147 Ave to SW 137 Ave New 4 Lane Road Total SW 176 St/US1 to SW 107 Ave	Scope Development ROW Design Const. Scope Development ROW Design	- 10	- - 83 - 83	- 268 -	- - 9 97	79 79	
Ord. 02-116	SW 160 St/SW 147 Ave to SW 137 Ave New 4 Lane Road Total SW 176 St/US1 to SW 107 Ave	Scope Development ROW Design Const. Scope Development ROW	10 - 10 -	83 83 4	268 - 268 -	9 97 106	79 79 93	
Ord. 02-116	SW 160 St/SW 147 Ave to SW 137 Ave New 4 Lane Road Total SW 176 St/US1 to SW 107 Ave Curbs and Gutters, Traffic Operational Improvements Total	Scope Development ROW Design Const. Scope Development ROW Design Const.	10 - 10 -	83 83 4	268 - 268 -	9 97 106	79 79 93	545
Ord. 02-116	SW 160 St/SW 147 Ave to SW 137 Ave New 4 Lane Road Total SW 176 St/US1 to SW 107 Ave Curbs and Gutters, Traffic Operational Improvements	Scope Development ROW Design Const. Scope Development ROW Design Const.	10 - 10 - 10 - -	83 - 83 4 - 20	268 268 268 268 -	9 97 106 - 291	79 79 93 21	545
Ord. 02-116 Ord. 02-116	SW 160 St/SW 147 Ave to SW 137 Ave New 4 Lane Road Total SW 176 St/US1 to SW 107 Ave Curbs and Gutters, Traffic Operational Improvements Total SW 180 St/SW 147 Ave to SW 137 Ave	Scope Development ROW Design Const. Scope Development ROW Design Const.	10 - 10 - 10 - -	- 83 - 83 4 - 20 -	268 268 268 268 -	9 97 106 - 291	79 79 93 21	545
Ord. 02-116 Ord. 02-116	SW 160 St/SW 147 Ave to SW 137 Ave New 4 Lane Road Total SW 176 St/US1 to SW 107 Ave Curbs and Gutters, Traffic Operational Improvements Total	Scope Development ROW Design Const. Scope Development ROW Design Const. Scope Development ROW Design Const. Scope Development ROW	10 - 10 - - - 1 1 -		268 268 268 - - - - 61 - -	9 97 106 - 291 -	79 79 93 21 114	545
Ord. 02-116 Ord. 02-116	SW 160 St/SW 147 Ave to SW 137 Ave New 4 Lane Road Total SW 176 St/US1 to SW 107 Ave Curbs and Gutters, Traffic Operational Improvements Total SW 180 St/SW 147 Ave to SW 137 Ave	Scope Development ROW Design Const. Scope Development ROW Design Const. Scope Development ROW Design Const.	10 - 10 - 10 - -	- 83 - 83 4 - 20 -	268 268 268 268 -	9 97 106 - 291	79 79 93 21	545
Ord. 02-116 Ord. 02-116	SW 160 St/SW 147 Ave to SW 137 Ave New 4 Lane Road Total SW 176 St/US1 to SW 107 Ave Curbs and Gutters, Traffic Operational Improvements Total SW 180 St/SW 147 Ave to SW 137 Ave Curbs and Gutters, Traffic Operational Improvements	Scope Development ROW Design Const.	10 10 10 - - - 1 1 - 1 - 3		- 268 - 268 - - - - 61 - - 61 - - - 61	9 97 106 - 291 - 291 - 107	79 79 93 21 114	545 491
Ord. 02-116 Ord. 02-116	SW 160 St/SW 147 Ave to SW 137 Ave New 4 Lane Road Total SW 176 St/US1 to SW 107 Ave Curbs and Gutters, Traffic Operational Improvements Total SW 180 St/SW 147 Ave to SW 137 Ave Curbs and Gutters, Traffic Operational Improvements Total	Scope Development ROW Design Const.	10 - 10 - - - 1 1 -		268 268 268 - - - - 61 - -	9 97 106 - 291 - 291	79 79 93 21 114	545
Ord. 02-116 Ord. 02-116 Ord. 02-116	SW 160 St/SW 147 Ave to SW 137 Ave New 4 Lane Road Total SW 176 St/US1 to SW 107 Ave Curbs and Gutters, Traffic Operational Improvements Total SW 180 St/SW 147 Ave to SW 137 Ave Curbs and Gutters, Traffic Operational Improvements Total SW 216 St/Florida Turnpike to SW 127 Ave	Scope Development ROW Design Const.	10 10 10 - - - 1 1 - 1 - 3		- 268 - 268 - - - - 61 - - 61 - - - 61	9 97 106 - 291 - 291 - 107	79 79 93 21 114	545 491
Ord. 02-116 Ord. 02-116 Ord. 02-116	SW 160 St/SW 147 Ave to SW 137 Ave New 4 Lane Road Total SW 176 St/US1 to SW 107 Ave Curbs and Gutters, Traffic Operational Improvements Total SW 180 St/SW 147 Ave to SW 137 Ave Curbs and Gutters, Traffic Operational Improvements Total	Scope Development ROW Design Const.	10 - 10 - - 1 1 - - 3 3 - 3		- 268 - 268 61 - 61 - 65 - 65	- 9 97 106 - 291 - 291 - 107 - 107	79 79 93 21 114 39	545 491
Ord. 02-116 Ord. 02-116 Ord. 02-116	SW 160 St/SW 147 Ave to SW 137 Ave New 4 Lane Road Total SW 176 St/US1 to SW 107 Ave Curbs and Gutters, Traffic Operational Improvements Total SW 180 St/SW 147 Ave to SW 137 Ave Curbs and Gutters, Traffic Operational Improvements Total SW 216 St/Florida Turnpike to SW 127 Ave	Scope Development ROW Design Const.	10 10 10 - - - 1 1 - 1 - 3		- 268 - 268 - - - - 61 - - 61 - - - 61	9 97 106 - 291 - 291 - 107	79 79 93 21 114	545 491
Ord. 02-116 Ord. 02-116 Ord. 02-116	SW 160 St/SW 147 Ave to SW 137 Ave New 4 Lane Road Total SW 176 St/US1 to SW 107 Ave Curbs and Gutters, Traffic Operational Improvements Total SW 180 St/SW 147 Ave to SW 137 Ave Curbs and Gutters, Traffic Operational Improvements Total SW 216 St/Florida Turnpike to SW 127 Ave	Scope Development ROW Design Const.	10 - 10 - - 1 1 - - 3 3 - 3		- 268 - 268	- 9 97 106 291 - 291 - 107 - 107 - 107 - 333	79 79 93 21 114 39	491
Ord. 02-116 Ord. 02-116 Ord. 02-116	SW 160 St/SW 147 Ave to SW 137 Ave New 4 Lane Road Total SW 176 St/US1 to SW 107 Ave Curbs and Gutters, Traffic Operational Improvements Total SW 180 St/SW 147 Ave to SW 137 Ave Curbs and Gutters, Traffic Operational Improvements Total SW 216 St/Florida Turnpike to SW 127 Ave Curbs and Gutters, Traffic Operational Improvements Total	Scope Development ROW Design Const.	10 - 10 - - 1 1 - - 3 3 - 3		- 268 - 268 61 - 61 - 65 - 65	- 9 97 106 - 291 - 291 - 107 - 107	79 79 93 21 114 39	545 491
Ord. 02-116 Ord. 02-116 Ord. 02-116	SW 160 St/SW 147 Ave to SW 137 Ave New 4 Lane Road Total SW 176 St/US1 to SW 107 Ave Curbs and Gutters, Traffic Operational Improvements Total SW 180 St/SW 147 Ave to SW 137 Ave Curbs and Gutters, Traffic Operational Improvements Total SW 216 St/Florida Turnpike to SW 127 Ave Curbs and Gutters, Traffic Operational Improvements Total	Scope Development ROW Design Const.	10 		- 268 - 268	- 9 97 106 291 - 291 - 107 - 107 - 107 - 333	79 79 93 21 114 39 39	491
Ord. 02-116 Ord. 02-116 Ord. 02-116 Ord. 02-116	SW 160 St/SW 147 Ave to SW 137 Ave New 4 Lane Road Total SW 176 St/US1 to SW 107 Ave Curbs and Gutters, Traffic Operational Improvements Total SW 180 St/SW 147 Ave to SW 137 Ave Curbs and Gutters, Traffic Operational Improvements Total SW 216 St/Florida Turnpike to SW 127 Ave Curbs and Gutters, Traffic Operational Improvements Total SW 264 St/US1 to SW 137 Ave	Scope Development ROW Design Const.	10 		- 268 - 268	- 9 97 106 291 - 291 - 107 - 107 - 107 - 333	79 79 93 21 114 39 39	491
Ord. 02-116 Ord. 02-116 Ord. 02-116 Ord. 02-116	SW 160 St/SW 147 Ave to SW 137 Ave New 4 Lane Road Total SW 176 St/US1 to SW 107 Ave Curbs and Gutters, Traffic Operational Improvements Total SW 180 St/SW 147 Ave to SW 137 Ave Curbs and Gutters, Traffic Operational Improvements Total SW 216 St/Florida Turnpike to SW 127 Ave Curbs and Gutters, Traffic Operational Improvements Total	Scope Development ROW Design Const.	10 		- 268 - 268 61 - 61 65 - 65 - 93 93	9 97 106 - 291 - 107 - 107 - 333 - 333	79 79 93 21 114 39 39 235	491
Ord. 02-116 Ord. 02-116 Ord. 02-116 Ord. 02-116	SW 160 St/SW 147 Ave to SW 137 Ave New 4 Lane Road Total SW 176 St/US1 to SW 107 Ave Curbs and Gutters, Traffic Operational Improvements Total SW 180 St/SW 147 Ave to SW 137 Ave Curbs and Gutters, Traffic Operational Improvements Total SW 216 St/Florida Turnpike to SW 127 Ave Curbs and Gutters, Traffic Operational Improvements Total SW 264 St/US1 to SW 137 Ave	Scope Development ROW Design Const.	10 		- 268 - 268	- 9 97 106 291 - 291 - 107 - 107 - 107 - 333	79 79 93 21 114 39 39	545 491 237
Ord. 02-116 Ord. 02-116 Ord. 02-116 Ord. 02-116	SW 160 St/SW 147 Ave to SW 137 Ave New 4 Lane Road Total SW 176 St/US1 to SW 107 Ave Curbs and Gutters, Traffic Operational Improvements Total SW 180 St/SW 147 Ave to SW 137 Ave Curbs and Gutters, Traffic Operational Improvements Total SW 216 St/Florida Turnpike to SW 127 Ave Curbs and Gutters, Traffic Operational Improvements Total SW 264 St/US1 to SW 137 Ave Curbs and Gutters, Traffic Operational Improvements	Scope Development ROW Design Const.	10 		- 268 - 268 268	9 97 106 - 291 - 291 - 107 - 333 - 197	79 79 93 21 114 39 39 235 235	491
Ord. 02-116 Ord. 02-116 Ord. 02-116 Ord. 02-116	SW 160 St/SW 147 Ave to SW 137 Ave New 4 Lane Road Total SW 176 St/US1 to SW 107 Ave Curbs and Gutters, Traffic Operational Improvements Total SW 180 St/SW 147 Ave to SW 137 Ave Curbs and Gutters, Traffic Operational Improvements Total SW 216 St/Florida Turnpike to SW 127 Ave Curbs and Gutters, Traffic Operational Improvements Total SW 264 St/US1 to SW 137 Ave Curbs and Gutters, Traffic Operational Improvements Total	Scope Development ROW Design Const.	10 		- 268 - 268 61 - 61 65 - 65 - 93 93	9 97 106 - 291 - 107 - 107 - 333 - 333	79 79 93 21 114 39 39 235	491
Ord. 02-116 Ord. 02-116 Ord. 02-116 Ord. 02-116	SW 160 St/SW 147 Ave to SW 137 Ave New 4 Lane Road Total SW 176 St/US1 to SW 107 Ave Curbs and Gutters, Traffic Operational Improvements Total SW 180 St/SW 147 Ave to SW 137 Ave Curbs and Gutters, Traffic Operational Improvements Total SW 216 St/Florida Turnpike to SW 127 Ave Curbs and Gutters, Traffic Operational Improvements Total SW 264 St/US1 to SW 137 Ave Curbs and Gutters, Traffic Operational Improvements Total SW 264 St/US1 to SW 137 Ave Curbs and Gutters, Traffic Operational Improvements Total SW 127 Ave/SW 120 St to SW 88 St	Scope Development ROW Design Const. Scope Development ROW Design Const.	10 		- 268 - 268 - 268 61 61 65 - 93 - 93 - 93 - 66 - 66	9 97 106 - 291 - 291 - 107 - 333 - 197 - 197	79 79 93 21 114 39 235 235 39	491
Ord. 02-116 Ord. 02-116 Ord. 02-116 Ord. 02-116	SW 160 St/SW 147 Ave to SW 137 Ave New 4 Lane Road Total SW 176 St/US1 to SW 107 Ave Curbs and Gutters, Traffic Operational Improvements Total SW 180 St/SW 147 Ave to SW 137 Ave Curbs and Gutters, Traffic Operational Improvements Total SW 216 St/Florida Turnpike to SW 127 Ave Curbs and Gutters, Traffic Operational Improvements Total SW 264 St/US1 to SW 137 Ave Curbs and Gutters, Traffic Operational Improvements Total	Scope Development ROW Design Const. Scope Development ROW Design Const.	10 		- 268 - 268 268	9 97 106 - 291 - 291 - 107 - 333 - 197	79 79 93 21 114 39 39 235 235	491
Ord. 02-116 Ord. 02-116 Ord. 02-116 Ord. 02-116	SW 160 St/SW 147 Ave to SW 137 Ave New 4 Lane Road Total SW 176 St/US1 to SW 107 Ave Curbs and Gutters, Traffic Operational Improvements Total SW 180 St/SW 147 Ave to SW 137 Ave Curbs and Gutters, Traffic Operational Improvements Total SW 216 St/Florida Turnpike to SW 127 Ave Curbs and Gutters, Traffic Operational Improvements Total SW 264 St/US1 to SW 137 Ave Curbs and Gutters, Traffic Operational Improvements Total SW 264 St/US1 to SW 137 Ave Curbs and Gutters, Traffic Operational Improvements Total SW 127 Ave/SW 120 St to SW 88 St	Scope Development ROW Design Const. Scope Development ROW Design Const.	10 		- 268 - 268 - 268 61 61 65 - 93 - 93 - 93 - 66 - 66	9 97 106 - 291 - 291 - 107 - 333 - 197 - 197	79 79 93 21 114 39 235 235 39	491
Ord. 02-116 Ord. 02-116 Ord. 02-116 Ord. 02-116	SW 160 St/SW 147 Ave to SW 137 Ave New 4 Lane Road Total SW 176 St/US1 to SW 107 Ave Curbs and Gutters, Traffic Operational Improvements Total SW 180 St/SW 147 Ave to SW 137 Ave Curbs and Gutters, Traffic Operational Improvements Total SW 216 St/Florida Turnpike to SW 127 Ave Curbs and Gutters, Traffic Operational Improvements Total SW 264 St/US1 to SW 137 Ave Curbs and Gutters, Traffic Operational Improvements Total SW 264 St/US1 to SW 137 Ave Curbs and Gutters, Traffic Operational Improvements Total SW 127 Ave/SW 120 St to SW 88 St	Scope Development ROW Design Const. Scope Development ROW Design Const.	10 		- 268 - 268 - 268 61 61 65 - 93 - 93 - 93 - 66 - 66	9 97 106 - 291 - 291 - 107 - 333 - 197 - 197	79 79 93 21 114 39 235 235 39	491

Ord. 02-116	SW 97 Ave/SW 56 St to SW 40 St	Scope Development	-	-	-	-		
	2 to 3 Lanes	ROW	-	-	-	-		
		Design	-	-	-	-		
		Const.	-	6	74	1,952	2,431	
	To			6	74	1,952	2,431	4,463
Ord. 02-116	New access to Country Walk	Scope Development	-	-	-	-,,,,,,		,,,,,,
010. 02 110	Land Acquisition and Extension of SW 143 Terrace from	ROW	508	-	-	-		
	Railroad Tracks to SW 136 Street	Design	-	44	6	-		
	Trained Tracks to 517 155 Strott	Const.	_	18	425	533	(5)	
	To		508	62	431	533	(5)	1,529
Ord. 02-116	SW 157 Ave/SW 120 St to SW 136 St	Scope Development	-		- 101	-	(0)	1,020
O10. 02 110	New 4 Lane Road	ROW	22	65	_	_		
	New + Lane Noau	Design		24	_	485	699	
		Const.		24	_	400	033	
	To		22	89	_	485	699	1,295
Ord. 02-116	SW 157 Ave/SW 112 St to SW 120 St	Scope Development	22	03	_	403	099	1,293
Old. 02-110	New 4 Lane Road	ROW	-	_	_	_		
	New 4 Lane Noau	Design	-		353	67		
		Const.	-	_	333	07		
	To		-	-	353	67		420
Ord 00 116	NW 138 St Bridge/Bridge over Miami River Canal at NW 138 St		-	-	333	07	_	420
	NW 138 St Bridge/Bridge over Miami River Canal at NW 138 St Bridge Construction	Scope Development ROW	-	_	-	-		
	Driage Constitution	Design	8	76	85	165	37	
			•	70	00	100	31	
	To	Const.	8	76	85	165	37	370
0-1-00-440			8	/6	85	165	3/	3/0
	NW 74 St/H.E.F.T. to NW 82 Ave State Road 826 (Palmetto)	Scope Development	-	-	-		07	
R-531-06	New 4 Lane Road	ROW	7	48	573	5,411	67	
		Design	1	868	-	1,324	269	
		Const.	-	-	-	162		
	-	Reimbursement from FDOT (JPA)		- 047	-	- 0.007	-	0.700
0 1 00 110		tal	8	917	573	6,897	336	8,730
	NW 97 Ave/NW 41 St to NW 25 St	Scope Development	-	4	-	-		
	2 to 4 Lanes	ROW	6	59	13	-		
	PROJECT BEING TRANSFERRED TO ALTERNATE	Design	3	14	-	1		
	FUNDING SOURCE VIA PTP AMENDMENT	Const.	5		-	-		
		tal	14	76	13	1	-	104
	NW 62 Ave (W 8 Ave)/NW 138 St to NW 105 St	Scope Development	-	-	-	-		
R-507-04	2 to 3 Lanes	ROW	-	-	-	-		
		Design	-	-	-	-		
		Const.	1,164	4,128	221	-		
		Reimbursement from RIF	-	(600)	(600)	(600)	(600)	
	To		1,164	3,528	(379)	(600)	(600)	3,113
	NW 87 Ave/NW 186 St to NW 154 St	Scope Development	-	-	-	-		
	2 to 4 Lanes	ROW	-	-	-	-		
		Design	4	32	111	5	137	
		Const.	-	-	-	-		
		tal	4	32	111	5	137	289
	Traffic Signals & Signs-Operational Needs	Timing	-	-	44	172	243	
R-87-04		Vehicles and Equipment	170	30	-	-	-	
R-507-04		Sign Installation and Repair	-	959	1,028	1,169	1,092	
		Traffic Signals Repair	-	180	-	-		
		Illuminated Signs	-	97	161	-	1,218	
		Vehicle Loop Detectors	-	-	0	77	82	
		Pavement Markings (Re-stripe)	8	600	289	1,127	338	
	To	tal	178	1,866	1,523	2,545	2,973	9,085
	Resurfacing, Sidewalks, and Drainage on Arterial Roads			262	-	-	0	
R-87-04	To	tal	-	262	-	-	0	262
	A.D.A. Sidewalk Improvements		48	1,260	840	1,413	487	
R-87-04	To	tal	48	1,260	840	1,413	487	4,048
	Street Light Retrofit		-	93	34	3,013	(17)	
R-87-04, R-	To	tal		93	34	2.042	(47)	2 422
507-04		lai	<u> </u>		34	3,013	(17)	3,123
301-04						070	284	
Ord. 02-116	Administrative Cost	Personnel (cross index)	296	254	259	272	204	
	Administrative Cost	Vehicles	296 205	254 (205)	259	- 2/2	204	
Ord. 02-116	Administrative Cost				259	- 8	204	1,376

Ord. 02-116	Bonded Administrative Costs	Personnel	603	(274)	-	-	1	
R-87-04		Computer Equipment	27	17	-	-		
		Furniture/workstations	16	27		-		
		Other	10	25	-	-		
	Total	* * *	656	(205)	_	_	1	451
Ord. 02-116	Neighborhood Improvements (non-site specific projects) **	Resurfacing	305	969	2,746	2,584	2,650	401
R-87-04	Troighborhood improvements (non-site apositio projecto)	Guardrail	5	16	452	939	391	
R-507-04		Sidewalk	20	187	1,068	902	180	
1007 04		Traffic Signals	13	511	919	1,663	2,477	
		Drainage	24	273	740	434	66	
		Intersections & Neigh. Improv.	7	198	579	694	1,615	
		Street Lights	,	77	182	2,317	1,156	
		Traffic Calming		2	274	923	1,215	
		Road Widening		4	1,027	281	387	
		Bikeways	_	-	46	246	386	
		Pavement (to correct wrong chg)		(2)		240	300	
	Total	avenient (to concer wrong eng)	374	2,235	8,033	10,984	10,523	32,149
Ord. 02-116	ATMS	Design	374	25	0,033	10,304	10,323	32,143
R-87-04	ATMS	Construction	-	20	4,782	2,602	5,300	
R-507-04	Total	Construction	•	25	4,782	2,602	5,300	12,710
		NW 72 Ave and NW 36 St		23	4,702	2,002	250	12,710
Ord. 02-116	Grade Separation	SW 8 St and SW 87 Ave	-	-	-	-	250	
		SW 8 St and SW 107 Ave	-	-	-	-	250	
		SW 88 St and SW 127 Ave	-	-	•	-		
		SW 152 St and SW 127 Ave	-	-	-	-		
		US-1 and SW 27 Ave	-	-	-	-		
	Total	US-1 and SW 27 Ave	•	-	-	-	500	500
Ord. 02-116	Reversible flow lane	NW 7 Ave (NW 6 - 119 St)	•	-	-	175	300 421	500
Olu. 02-116	Reversible flow latte		-	-	-	1/5	421	
		Flagler St NW 199 St	-	-	-	-		
	Total	NW 199 St	-	-	6	475	404	
0 1 00 110	Total	0 1 1	-	-	6	175	421	602
	School Flashing Signals	Construction	71	613	484	2,412	1,894	,
R-87-04, R- 1391-04	Total		71	613	484	2,412	1,894	5,475
Ord. 02-116	Safe Routes to School	Construction				-		
		Reimbursement from FDOT (LAP)				-		
				-	-	-	-	
Note: Public Works Projects are addressed in Ordinance 02-116 in the Exhibit 1		SUBTOTAL PAY AS YOU GO	510	650	214	1,057	1,440	3,871
	nce as Major Highway and Road Improvements, Neighborhoods	SUBTOTAL BOND	3,434	15,428	25,757	42,035	36,160	122,815
		2% FINANCE-BOND COST	-					·
-	, and the attached site-specific Board Requested Major Roadway	PTP REIMB FROM PAY AS YOU GO		(18,829)		(13,586)		(32,415
and Neighbort	hood Improvement Projects for Inclusion in the People's	SALES TAX REVENUE		(:,==0)	3,372	(:,===)		3,372
Transportation	Plan. Also, Resolution R-87-04 implements the Two-Year Plan	SERIES 08 COST OF ISSUANCE			-,•		1,666	1,666
-	n R-507-04 adds language to include roadway signage, roadway	TOTAL BOND	3,434	(3,401)	29,129	28,449	36,160	93,772
		INTEREST EARNED FROM BONDS	0,704	(0,701)	25,125	(1,269)	30,100	(1,269
~ ~ .	nent markings, and traffic calming. Other PWD amendments include	INTENED I LANNED I NOW BONDS				(1,209)		(1,203
R-966-03, R-	1391-04, R-531-06, R-246-07, and R-34-08.	*TOTAL WITHOUT FINANCE CHARGE	3,944	16,078	25,972	43,092	37,600	126,685

ATTACHMENT 6 People's Transportation Plan Municipal Surtax Proceeds for the six years ended September 30, 2008

	FY	FY	FY	FY	FY	FY	Total PTP
Municipality	2002 - 2003	2003 - 2004	2004 - 2005	2005 - 2006	2006 - 2007	2007 - 2008	2002 - 2008
Aventura	\$495,408	\$759,096	\$818,788	\$933,610	\$947,021	\$946,296	\$4,900,219
Bal Harbour Village	\$62,708	\$96,085	\$99,549	\$112,833	\$105,834	\$95,526	\$572,535
Bay Harbor Islands	\$96,989	\$148,613	\$155,937	\$172,145	\$173,190	\$167,339	\$914,213
Biscayne Park	\$62,044	\$95,068	\$104,749	\$117,665	\$110,586	\$106,676	\$596,788
Coral Gables	\$810,008	\$1,241,146	\$1,298,952	\$1,467,754	\$1,480,710	\$1,426,754	\$7,725,324
El Portal	\$47,794	\$73,232	\$76,045	\$84,401	\$84,367	\$82,000	\$447,839
Florida City	\$153,747	\$235,581	\$254,464	\$288,454	\$291,983	\$295,447	\$1,519,676
Golden Beach	\$17,510	\$26,831	\$27,953	\$32,999	\$24,732	\$7,016	\$137,041
Hialeah	\$4,382,719	\$6,715,482	\$7,014,989	\$7,730,687	\$7,656,151	\$7,336,976	\$40,837,004
Hialeah Gardens	\$373,802	\$572,763	\$604,330	\$676,567	\$681,956	\$657,921	\$3,567,339
Homestead	\$621,790	\$952,747	\$1,051,671	\$1,208,129	\$1,275,853	\$1,387,011	\$6,497,201
Key Biscayne	\$202,734	\$310,642	\$333,635	\$369,379	\$379,639	\$368,354	\$1,964,383
Indian Creek Village	\$625	\$958	\$932	\$1,092			\$3,607
Medley	\$21,187	\$32,464	\$33,965	\$37,170	\$37,616	\$41,385	\$203,787
Miami	\$6,905,412	\$10,580,914	\$11,208,930	\$12,562,541	\$12,855,629	\$12,574,719	\$66,688,145
Miami Beach	\$1,686,078	\$2,583,517	\$2,719,755	\$3,029,838	\$3,108,056	\$2,960,734	\$16,087,978
Miami Lakes	\$460,330	\$705,348	\$737,093	\$822,002	\$822,114	\$876,926	\$4,423,813
Miami Shores	\$197,655	\$302,860	\$313,827	\$346,277	\$348,437	\$335,963	\$1,845,019
Miami Springs	\$259,738	\$397,987	\$412,535	\$456,197	\$459,353	\$440,937	\$2,426,747
North Bay Village	\$126,761	\$194,231	\$198,768	\$218,914	\$215,921	\$186,169	\$1,140,764
North Miami	\$1,136,964	\$1,742,129	\$1,805,506	\$1,989,254	\$2,004,095	\$1,919,328	\$10,597,276
North Miami Beach	\$799,301	\$1,224,740	\$1,267,422	\$1,402,020	\$1,366,735	\$1,307,355	\$7,367,573
Opa-Locka	\$291,101	\$446,044	\$468,652	\$533,416	\$513,020	\$497,615	\$2,749,848
Palmetto Bay	\$459,610	\$704,244	\$745,088	\$824,252	\$823,908	\$807,842	\$4,364,944
Pinecrest	\$361,541	\$553,976	\$579,683	\$639,364	\$646,631	\$627,523	\$3,408,718
South Miami	\$203,890	\$312,414	\$323,656	\$360,476	\$351,494	\$338,279	\$1,890,209
Sunny Isles Beach	\$293,299	\$449,412	\$486,866	\$548,773	\$555,020	\$582,250	\$2,915,620
Surfside	\$95,909	\$146,958	\$157,800	\$184,160	\$186,546	\$181,058	\$952,431
Sweetwater	\$270,236	\$414,073	\$429,217	\$472,216	\$477,595	\$458,867	\$2,522,204
Virginia Gardens	\$44,591	\$68,325	\$70,574	\$77,980	\$78,619	\$76,184	\$416,273
West Miami	\$113,306	\$173,615	\$185,212	\$202,960	\$194,190	\$184,561	\$1,053,844
Rounding Differences	\$1	(\$1)	\$16	(\$8)			\$8
Amounts Transferred	\$21,054,788	\$32,261,494	\$33,986,559	\$37,903,517	\$38,257,001	\$37,275,011	\$200,738,370
Amounts withheld:							
Golden Beach					\$7,267	\$23,251	\$30,518
Indian Creek Village					\$1,861	\$1,897	\$3,758
Total Proceeds	\$21,054,788	\$32,261,494	\$33,986,559	\$37,903,517	\$38,266,129	\$37,300,159	\$200,772,646

Miami-Dade Transit Summary of the Statements of Revenue, Expenses and Changes in Net Assets, Total Net Assets Including Unrestricted Deficits and Total Cash Deficits for the years ended September 30, 2001 through 2008

	FY	Total							
	2000 - 2001	2001 - 2002	2002 - 2003	2003 - 2004	2004 - 2005	2005 - 2006	2006 - 2007	2007 - 2008	2001-2008
Operating Revenue	\$83,444,000	\$80,309,000	\$77,552,000	\$80,502,000	\$94,737,000	\$100,939,000	\$106,387,000	\$97,560,000	\$721,430,000
Operating Expenses	(341,906,000)	(343,619,000)	(408,521,000)	(454,751,000)	(496,185,000)	(568,314,000)	(551,137,000)	(582,189,000)	(3,746,622,000)
Operating loss	(258,462,000)	(263,310,000)	(330,969,000)	(374,249,000)	(401,448,000)	(467,375,000)	(444,750,000)	(484,629,000)	(3,025,192,000)
Nonoperating income	76,675,000	96,969,000	119,317,000	102,251,000	117,593,000	121,308,000	129,754,000	131,853,000	895,720,000
MOE Miami-Dade County	110,000,000	110,650,000	118,544,000	118,620,000	128,047,000	132,425,000	138,773,000	140,964,000	998,023,000
Capital contributions	36,188,000	16,867,000	0	0	0	0	0	0	53,055,000
CITT Transfers	0	0	70,980,000	28,295,000	118,151,000	118,080,000	152,598,000	121,057,000	609,161,000
OCED Transfers	0	0	0	0	0	0	0	1,078,000	1,078,000
Change in net assets	(\$35,599,000)	(\$38,824,000)	(\$22,128,000)	(\$125,083,000)	(\$37,657,000)	(\$95,562,000)	(\$23,625,000)	(\$89,677,000)	(\$468,155,000)
Capital Assets, net of related debt	\$1,360,139,000	\$1,281,884,000	\$1,267,445,000	\$1,175,033,000	\$1,181,312,000	\$1,101,808,000	\$1,060,914,000	\$997,859,000	\$997,859,000
Restricted net assets	0	0	0	11,305,000	25,078,000	80,675,000	15,559,000	0	\$0
Unrestricted Deficit	(101,512,000)	(62,081,000)	(69,770,000)	(113,746,000)	(171,455,000)	(243,110,000)	(160,725,000)	(171,788,000)	(171,788,000)
Total Net Assets	\$1,258,627,000	\$1,219,803,000	\$1,197,675,000	\$1,072,592,000	\$1,034,935,000	\$939,373,000	\$915,748,000	\$826,071,000	\$826,071,000
Operating Cash Deficit	(\$17,100,000)	(\$6,800,000)	(\$33,700,000)	(\$50,800,000)	(\$64,300,000)	(\$36,900,000)	(\$57,200,000)	(\$74,800,000)	(\$74,800,000)
Capital Cash Deficit	(17,200,000)	(47,000,000)	(42,000,000)	(72,400,000)	(63,200,000)	(112,400,000)	(71,100,000)	(53,600,000)	(53,600,000)
Total Cash Deficit	(\$34,300,000)	(\$53,800,000)	(\$75,700,000)	(\$123,200,000)	(\$127,500,000)	(\$149,300,000)	(\$128,300,000)	(\$128,400,000)	(\$128,400,000)

Note: The total MDT Cash Deficit at September 30, 2008 was \$128.4 million. The portion of these deficits expected to be repaid within one year are shown on the financial statements as current liabilities and netted in the due to other Miami-Dade County funds in the amount of \$56.4 million. The remaining portion is reflected as a long-term advance from Miami-Dade County in the amount of \$72 million. These amounts do not include the Loans payable to CITT which balance was \$102.4 million as of September 30, 2008.

THIS PAGE INTENTIONALLY BLANK

Memorandum



Date:

November 9, 2009

To:

Charles Anderson, CPA

Commission Auditor

From:

Harpal S. Kapoor, Direct

Miami-Dade Transit

Subject:

Review of PTP Surtax Revenue

I would like to thank you and your staff for conducting a thorough People's Transportation Plan (PTP) Surtax Revenue audit. The audit concluded that Miami-Dade Transit (MDT) expended their share of the Surtax funds in accordance with Ordinance No. 02-116. While there were no findings, significant matters were noted concerning the recurring MDT cash deficit and the PTP loan for existing services. MDT has been continuously addressing its long standing financial issues through operating efficiencies.

I also would like to highlight some of the department's most notable accomplishments. Since 2007, we have moved the needle on key PTP projects and the overall improvement of Metrobus, Metromover and Metrorail performance. Most notably, Metrobus on-time performance improved from 70 to 79.2 percent. This is largely attributable to an improvement in how we maintain our buses. The key measure for us is Mean Distance Between Failures (MDBF) – which essentially is defined by a 5 minute or more interruption in service to our customers. Since 2007, our MDBF on bus has gone from 2,956 miles to 3,951 miles, which represents a 75 percent improvement. Similar improvements have been achieved on rail and mover, improving from 4,897 miles to 6,359, and 38,599 to 45,475 MDBF respectively.

On May 1, 2009, MDT also celebrated the groundbreaking of its 2.4-mile Metrorail extensions to the Miami Intermodal Center, which is scheduled for completion in 2012. We are purchasing new Metromover and Metrorail cars to replace the original fleet, with 12 of the 29 Metromover cars already delivered and in operation. Finally, on October 1, 2009, MDT officially launched its EASY Card Automated Fare Collection System in a record-setting 15 months. We are proud to have successfully completed Florida's first transit smart card system, ushering in a new era of customer convenience.

Should you have any questions, please feel free to contact me at (786) 469-5410.

c: Abigail Price-Williams, Assistant County Attorney Charles Scurr, Executive Director Office of the Citizen's Independent Transportation Trust Marjan Mazza, MDT Assistant Director, Financial Services Joelle Janvier, MDT Controller

From: Calas, Esther (PWD)

Sent: Monday, November 30, 2009 12:00 PM

To: Collins, Gary R. (OCA)

Cc: Carrazana, Luis (OCA); Aira, Frank (PWD); Melean, Sandra (PWD)

Subject: FW: Responses to our PTP Review Final Draft

Thank you for the comments provided in the audit as the Public Works Department has worked diligently to deliver on the commitments of the People Transportation Plan (PTP). From the inception of the PTP, Public Works made bold decisions to reduce the use of consultants in order to utilize our professional staff to oversee the projects. In addition, internal controls were established and strictly enforced in the oversight and management of the PTP program. Through these efforts, the Public Works PTP projects are currently estimated to cost \$504 million, a 5.5% increase over the 2002 estimates. Considering that the estimates were developed over six years ago, it is with great pride to report that Public Works will complete the promised PTP Projects on schedule and on budget.

Esther Calas, P.E., Director Public Works Department

111 NW First Street, Suite 1610 Miami, Florida 33128 Phone: (305) 375-2960

Fax: (305) 375-3070 ecalas@miamidade.gov

"Delivering Excellence Every Day"

From: Scurr, Charles (CITT)

Sent: Tuesday, November 17, 2009 11:01 AM

To: Collins, Gary R. (OCA)

Subject: RE: Responses to our PTP Review Final Draft

The CITT accepts and has no comments regarding the Audit. Thank you for your excellent work.

Charles Scurr Executive Director