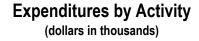
Regulatory and Economic Resources

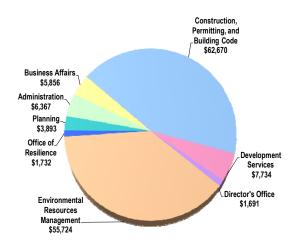
The Regulatory and Economic Resources (RER) Department mission is to enable sustainable economic development through smart regulatory, planning, and resiliency strategies and business expansion initiatives. In fulfilling this mission, the Department is challenged to weigh regulatory efforts and policies, planning, economic development, and resilience objectives, in order to ensure overall health of the community now and in the future. RER provides a broad portfolio of services in order to support its mission, including: permitting, licensing, and code enforcement activities related to compliance with applicable building, zoning, planning, environmental, platting, traffic, and industry-specific codes and regulations; resilience planning and countywide initiative coordination and implementation; land use and community planning and policy; environmental, historic resource, and consumer protection and education; economic research; and the development and implementation of countywide and industry/neighborhood-specific economic development strategies.

RER performs activities that are related to both the Neighborhood and Infrastructure and Economic Development strategic areas. As part of the Neighborhood and Infrastructure strategic area, RER provides services related to contractor licensing, construction products evaluation, training, education, and certification of building code enforcement personnel countywide; reviews applications, issues building permits, and performs inspections to verify compliance with the applicable construction codes and regulations; investigates complaints, enforces the correction of building code violations related to new and existing buildings, enforces local regulations related to unsafe buildings and structures, and provides code compliance services; and provides administrative and technical support to boards and panels. The Department oversees protection of our air, water, and soil resources, including protection of the Biscayne Aquifer, our sole source of drinking water; responds to complaints regarding pollution; oversees clean-up of contaminated soil; protects, restores, and enhances natural areas and monitors environmental resources; and manages capital programs, including beach renourishment, as well as acquisition and protection of environmentally endangered lands. RER prepares zoning recommendations, coordinates all concurrency management activities, reviews development plans for compliance with zoning regulations, issues certificates of use, administers impact fee programs, and provides technical support at zoning meetings of the Board of County Commissioners (BCC) and Community Zoning Appeals Board meetings. RER administers and enforces growth management through the Comprehensive Development Master Plan (CDMP) and the Historic Preservation ordinance. Finally, the Department is responsible for proactively engaging all County departments, as well as other jurisdictions and stakeholders, to plan and execute strategies to address the most pressing threats to the resiliency of Miami-Dade County.

As part of the Economic Development strategic area, RER promotes film and television related industries; promotes economic growth through administration of local economic development programs including the Qualified Target Industry (QTI) and the Targeted Jobs Incentive Fund (TJIF) programs; and enforces consumer laws and licensing requirements that protect purchasers of goods and services. Other functions include international trade coordination, and coordination with the County's agricultural industry.

FY 2016-17 Adopted Budget





Revenues by Source (dollars in thousands)

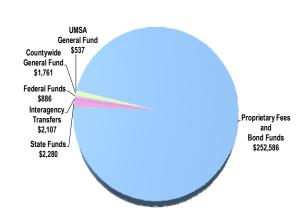


TABLE OF ORGANIZATION

OFFICE OF	THE DIRECTOR
 Provides overall direction for de departmental policy 	epartment operations and formulates
<u>FY 15-16</u> 11	<u>FY 16-17</u> 11
ADMINISTRATION	BUSINESS AFFAIRS
Provides administrative support for finance and budgeting, billing and collection, human resources, procurement, asset management, information technology shared services, business plan development, performance management reporting and departmental safety coordination	Regulates various industries; coordinates activities to increase international trade and promotes the County as a global gateway; coordinates film activities and permitting State 10 State
<u>FY 15-16</u> <u>FY 16-17</u> 59 61	<u>FY 15-16</u> <u>FY 16-17</u> 46 44
CONSTRUCTION, PERMITTING AND BUILDING CODE Serves as the Building Official for Miami-Dade County; processes Florida Building Code and unsafe structures violations; manages and enforces local contractor licensing as part of Chapter 10 of the County Code; ensures compliance with the Florida Building Code	ENVIRONMENTAL RESOURCES MANAGEMENT Conducts environmental resources permitting, monitoring, and restoration; facilitates contaminated site remediation to ensure that environmental laws are followed; regulates sources of pollution and monitors air quality; regulates water supply protection; administers
and other applicable regulations through review of plans, inspection of construction, and enforcement activities; administers licensing of local contractors; reviews and recommends construction products and components; manages the preparation, legal review, and certification of documents related to planning, zoning and development; processes construction permit applications, inspection requests and results; processes Certificates of Occupancy; directs records management and public	the Stormwater Utility and flood control programs FY 15-16 FY 15-17 405 364
information; provides residential and commercial zoning code enforcement, and assesses impact fees	PLANNING PLANNING
<u>FY 15-16</u> <u>FY 16-17</u> 318 390	Manages and administers the CDMP; prepares population projections and economic, demographic, and growth alternatives
DEVELOPMENT SERVICES	<u>FY 15-16</u> <u>FY 16-17</u> 34 30
 Maintains zoning data for properties in unincorporated Miami-Dade County; ensures all commercial, office, residential, industrial, and agricultural developments conform to all land use regulations and codes 	OFFICE OF RESILIENCE
<u>FY 15-16</u> <u>FY 16-17</u> 56 48	Assesses and prioritizes the greatest threats to Miami-Dade County resilience and long-term sustainability; develops a comprehensive and cohesive resilience plan
	<u>FY 15-16</u> <u>FY 16-17</u> 0 9

The FY 2016-17 total number of full-time equivalent positions is 968.25

FINANCIAL SUMMARY

	Actual	Actual	Budget	Adopted
(dollars in thousands)	FY 13-14	FY 14-15		FY 16-17
Revenue Summary				
General Fund Countywide	2,082	1,383	1,781	1,761
		486		
General Fund UMSA	553		537	537
Auto Tag Fees	1,739	1,889	1,600	1,800
Building Administrative Fees	551	626	630	779
Carryover	63,057	79,814	100,959	111,388
Code Compliance Fees	3,045	3,735	2,477	3,556
Code Fines / Lien Collections	9,304	9,848	7,011	7,369
Construction / Plat Fees	2,712	2,751	2,054	2,286
Contract Monitoring Fees	-165	0	0	0
Contractor's Licensing and	1,620	1,459	1,293	1,269
Enforcement Fees	1,020	1,400	1,200	1,200
Environmentally Endangered	592	601	650	650
Land Fees	332	001	030	030
Fees and Charges	7,888	7,701	2,600	2,571
Foreclosure Registry	1,999	1,580	1,900	1,126
Impact Fee Administration	2,680	3,573	1,802	2,175
Local Business Tax Receipt	471	471	471	471
Miscellaneous Revenues	221	231	210	213
Operating Permit Fee	7,725	8,085	7,502	7,522
Other Revenues	2,199	2,033	2,007	2,089
Permitting Trades Fees	26,954	31,489	25,011	27,898
Plan Review Fee	9,262	9,654	8,265	8,817
Planning Revenue	812	1,924	713	749
Product Control Certification	012	1,324	713	143
Fees	2,701	2,889	2,483	2,279
	٥	0	20.202	24 000
Stormwater Utility Fees (County)	07.000	0	30,392	31,900
Utility Service Fee	27,262	28,249	26,840	28,500
Zoning Revenue	8,118	8,310	6,934	7,179
State Grants	3,812	2,108	1,849	2,280
Federal Grants	765	780	890	886
Airport Project Fees	428	386	560	500
Interagency Transfers	1,401	675	61	1,607
Transfer From Other Funds	1,336	1,294	0	0
Total Revenues	191,124	214,024	239,482	260,157
Operating Expenditures				
Summary				
Salary	59,240	63,099	64,801	70,287
Fringe Benefits	16,082	18,229	20,017	23,455
Court Costs	10,002	3	59	53
Contractual Services	2,826	3,537	10,265	10,671
Other Operating	11,702	10,514	11,988	12,265
Charges for County Services	19,274	19,577	20,241	24,609
Grants to Outside Organizations	406	414	430	430
Capital	1,762	412	1,329	4,126
Total Operating Expenditures	111,310	115,785	129,130	145,896
Non-Operating Expenditures				
Summary				
Transfers	0	0	28,221	26,853
Distribution of Funds In Trust	0	0	0	0
Debt Service	0	0	7,232	7,252
Depreciation, Amortizations and	0	0	0	0
Depletion	J	J	J	J
Reserve	0	0	74,899	80,156
Total Non-Operating Expenditures	0	0	110,352	114,261
Total Non-Operating Expenditures	U	U	110,002	117,201

	Total F	unding	Total Pos	sitions
(dollars in thousands)	Budget	Adopted	Budget	Adopted
Expenditure By Program	FY 15-16	FY 16-17	FY 15-16	FY 16-17
Strategic Area: Neighborhood ar	nd Infrastruc	ture		
Administration	7,039	6,367	59	61
Construction, Permitting, and	47,955	62,844	318	390
Building Code				
Development Services	7,823	7,734	56	48
Director's Office	1,534	1,691	11	11
Environmental Resources	55,128	55,779	405	364
Management				
Office of Resilience	0	1,732	0	9
Planning	4,570	3,893	34	30
Strategic Area: Economic Develo	pment			
Business Affairs	5,081	5,856	46	44
Total Operating Expenditures	129,130	145,896	929	957

SELECTED ITEM HIGHLIGHTS AND DETAILS

		(do	llars in thousand	ds)	
Line Item Highlights	Actual	Actual	Budget	Actual	Budget
	FY 13-14	FY 14-15	FY 15-16	FY 15-16	FY 16-17
Advertising	306	308	295	274	332
Fuel	380	291	370	256	286
Overtime	428	804	613	1,036	975
Rent	7,939	8,000	8,444	7,687	8,489
Security Services	17	21	34	25	36
Temporary Services	269	500	232	188	421
Travel and Registration	132	145	172	150	182
Utilities	964	914	1,108	834	1,125

DIVISION: DIRECTOR'S OFFICE

The Office of the Director is responsible for overseeing policies and procedures; coordinating intergovernmental and communications activities, providing long-term vision and overall direction and coordination for all divisions; and representing the interests of the Department at the local, national and international levels.

DIVISION COMMENTS

• The FY 2016-17 Adopted Budget includes the addition of one position (\$100,000) for the Director's Office to assist with intergovernmental and communications activities, and the transfer of one Graphic Designer position to the Communications Department

DIVISION: CONSTRUCTION, PERMITTING, AND BUILDING CODE

The Construction, Permitting, and Building Code Division serves as the Building Official for Miami-Dade County and enforces the Florida Building Code (FBC) and other applicable construction regulations through the review of plans, inspection of construction, and other enforcement activities.

- Processes construction permit applications
- Inspects structures to ensure building compliance with the Florida Building Code (FBC) and issues permits
- Provides support to inspections and plans processing activities
- Processes violations of the FBC, Chapters 8 and 10 of the County Code, and unsafe structures regulations; directs all enforcement activities
- Provides residential and commercial code enforcement to enhance the safety and aesthetics of the community through residential education and promotion of voluntary compliance
- Oversees nuisance abatement, zoning violations, and other maintenance regulations
- Provides administrative and clerical support for the Board of Rules and Appeals, the Construction Trades Qualifying Board, and the Unsafe Structures Board
- Provides technical information and assistance to 36 unincorporated and municipal building departments to ensure uniformity in the
 enforcement and interpretation of the Florida Building Code
- Reviews and makes recommendations on construction products and components to be used throughout Miami-Dade County
- Issues contractor licenses

 NI4-1: Ensure bu 	lidings are safer							
Objectives	Measures		FY 13-14	FY 14-15	FY 15-16	FY 15-16	FY 16-17	
•		1		Actual	Actual	Budget	Actual	Target
Receive and process construction permit applications and provide support to inspections and plans processing	Permits issued	OP	\leftrightarrow	46,524	49,466	48,000	48,961	48,000
Ensure building compliance with the	Percentage of field inspections rejected	EF	↓	20%	18%	25%	14%	25%
FBC and other codes through inspections, plans processing, enforcement, and educational outreach	Average business days to process residential permit applications*	EF	↓	9	12	12	12	15
	Average business days to process commercial permit applications*	EF	↓	18	23	20	23	25
	Average calendar days from zoning complaint to first inspection**	EF	↓	46	47	15	5	5
Improve response time	Average calendar days from first zoning (Chapter 33) inspection to compliance with warning letter*	EF	↓	63	65	60	N/A	N/A
Improve response time for reviewing property maintenance and zoning complaints	Average calendar days from receipt of exterior property maintenance (Chapter 19) complaint to first inspection**	EF	↓	56	43	10	5	5
	Average calendar days from property maintenance (Chapter 19) inspection to compliance with warning letter*	EF	↓	51	55	40	N/A	N/A

^{*} These measures capture timeframes for plans reviewed concurrently by all disciplines.

DIVISION COMMENTS

- The FY 2016-17 Adopted Budget includes the addition of 18 positions (\$1,659,000), the transfer of six positions from the Development Services Division to meet the increased demand of permitting activities and to implement permit customer improvement efforts, and the transfer of one position from Business Affairs Division
- The FY 2016-17 Adopted Budget includes the transfer of 47 positions from the Environmental Resources Management Division to consolidate plan review and construction permitting functions and to better reflect the organizational reporting structure and enhance the focus on resilience

^{**} Performance for these measures is no longer tracked in this manner by the department. The FY 2017-18 Proposed Budget will include measures replacing these.

DIVISION: ENVIRONMENTAL RESOURCES MANAGEMENT

The Environmental Resources Management Division protects air, water, soils, and natural systems that are vital to human health and safety and provide habitat for unique plant and animal communities that occur nowhere else in the world.

- Oversees countywide environmental regulatory functions including air and water quality monitoring, endangered lands acquisition, restoration and remediation of contaminated sites
- Manages, coordinates, and administers environmental education programs
- Enforces federal, state, and local laws to prevent water and air pollution, protects vulnerable drinking water supply and water infrastructure, and minimizes flooding
- Investigates complaints received from the public
- Administers the Stormwater Utility and flood control programs
- Supports the Environmental Quality Control Board in review and action upon appeals or requests for variances

Strategic Objectives - Mea	Strategic Objectives - Measures										
NI3-1: Maintain air quality											
Objectives	Measures	M			FY 14-15	FY 15-16	FY 15-16	FY 16-17			
Objectives	Weasures			Actual	Actual	Budget	Actual	Target			
Ensure timely processing of air quality	Percentage of state air quality permits issued on time	EF	1	100%	100%	100%	91%	100%			
inspections and permits	Percentage of County air quality permits issued on time	EF	1	98%	99%	100%	99%	100%			

Objectives	Measures -			FY 13-14 Actual	FY 14-15 Actual	FY 15-16 Budget	FY 15-16 Actual	FY 16-17 Target
Ensure, through efficient review of plans, that land use and development within Miami-Dade County is in accordance with the Miami-Dade County Environmental Protection Code (EPC)	riew of plans, that d use and velopment within ami-Dade County is in cordance with the ami-Dade County vironmental otection Code (EPC) Percentage of building permit plans reviewed within four to eight business days*	1	86%	78%	95%	93%	95%	
Facilitate prompt resolution of citizen environmental complaints	Percentage of sanitary nuisance complaints responded to within 24 hours	EF	1	94%	92%	92%	91%	90%
Minimize the impact of development on	Percentage of Resource Protection Permit applications reviewed on time (Class I - VI Permits)	EF	1	99%	99%	95%	100%	95%
environmental resources	Percentage of wetland acres reviewed for unauthorized impacts	EF	↑	50%	46%	50%	52%	50%

^{*}FY 2013-14 Actual and FY 2014-15 Actual is below current figures due to increased volume of permit applications received overall, and a large influx of applications received prior to the change to the Florida Building Code effective July 1, 2015.

Objectives	Measures			FY 13-14	FY 14-15	FY 15-16	FY 15-16	FY 16-17
Objectives	ivieasui es			Actual	Actual	Budget	Actual	Target
Conduct long-term groundwater sampling to document the environmental health	Percentage of samples from Biscayne Bay surface water in compliance with County bacterial standard	ОС	↑	100%	97%	97%	98%	95%
and status of the Biscayne Aquifer	Percentage of surface water monitoring samples collected on schedule	EF	↑	99%	100%	97%	100%	97%
Conduct long-term surface and groundwater sampling to document the	Percentage of contaminated site rehabilitation documents reviewed on-time	EF	↑	97%	96%	90%	91%	90%
environmental health and status of Biscayne Bay, its tributaries, and he Biscayne Aguifer	Percentage of wellfield monitoring samples collected on schedule	EF	↑	99%	99%	95%	99%	95%

DIVISION COMMENTS

- The FY 2016-17 Adopted Budget includes budgeted reimbursements of \$500,000 from the Miami-Dade Aviation Department for personnel and operating expenses; activities include the oversight of environmental aspects of construction activities, assessment and oversight of the cleanup of contaminated sites, and inspections of permitted facilities
- In FY 2016-17, the Parks, Recreation and Open Spaces Department will continue land management for the Environmentally Endangered Lands (EEL) Program, with funding support from the EEL Program (\$3 million)
- In FY 2016-17, the Environmental Resources Management Division will continue to support a sustainable environment by offering free trees to plant in the community through the Adopt-a-Tree Program funded by donations and operating funds (\$208,000)
- In FY 2016-17, the Environmental Resources Management Division will provide funding for Environment Protection and Education grant programs administered by the Office of Management and Budget's Grants Coordination Division (\$430,000)
- In FY 2015-16, as part of the Department's ongoing reorganization efforts, 35 positions were transferred from the Department of Transportation and Public Works to the Environmental Resources Management Division to administer County stormwater management activities
- The FY 2016-17 Adopted Budget includes the addition of three positions (\$254,000) for the Environmental Resources Management Division
 to meet increased demand for environmental activities, the converting of three part-time to full-time positions, and the transfer of 47
 permitting positions to the Construction, Permitting, and Building Code Division to consolidate plan review and construction permitting
 functions and to better reflect the organizational reporting structure and enhance the focus on resilience

DIVISION: PLANNING

The Planning Division provides policies for sound growth management, historic preservation, urban planning, and transportation development through the Comprehensive Development Master Plan (CDMP) and related activities.

- Conducts long and short range planning activities relating to the social, economic and physical development, and growth management of the County
- Administers and implements the County's CDMP and its policies
- Conducts studies promoting smart growth
- Conducts demographic, economic, and geographic research
- Provides support to County departments, the Board of County Commissioners, and advisory committees and boards, and outside local
 agencies and governments
- Administers the Concurrency Management Program, Agricultural Practices Board and Historic Preservation Board
- Coordinates countywide historic preservation activities and implements the requirements of Miami-Dade County's Historic Preservation ordinance
- Conducts economic analysis to assist the administration and the BCC in evaluating policy options, and administers state and local economic incentives, including the Qualified Target Industry (QTI) and County Targeted Jobs Incentive Fund (TJIF)

DIVISION COMMENTS

- The FY 2016-17 Adopted Budget includes the addition of two positions for the Planning Division to assist with historical preservation functions (\$73,000) and to reestablish the Chief of Metropolitan Planning (\$75,000)
- The FY 2016-17 Adopted Budget includes budget reimbursements of \$70,000 from the Metropolitan Planning Organization for personnel and operating expenses

DIVISION: DEVELOPMENT SERVICES

The Development Services Division maintains zoning data and implements the zoning code, including the permitted uses, for properties in unincorporated Miami-Dade County.

- Reviews and evaluates zoning public hearing applications and land platting
- Prepares community-based development plans and implementing ordinances
- Provides technical assistance to developers and the public
- Provides support to various boards and committees including the Development Impact Committee (DIC) Executive Council, Community
 Zoning Appeals Board, and the Board of County Commissioners

DIVISION COMMENTS

 As a result of process improvements, the FY 2016-17 Adopted Budget includes the transfer of eight positions from the Development Services Division, including six positions to the Construction, Permitting, and Building Code Division, one position to the Administration Division, and one position to the Department of Transportation and Public Works

DIVISION: ADMINISTRATION

The Administration Division provides coordination of personnel, finance, budget, planning, procurement, information systems, and customer service functions department-wide.

- Prepares and monitors the Department's operating and capital budgets
- Coordinates the departmental business plan and performance management reports
- Oversees revenue collection, billing, grant management, accounts payable, financial reporting, procurement, capital and material inventory control, and fleet management
- Coordinates information technology shared services for the Department
- Manages personnel functions including payroll, labor management, recruitment, compensation, personnel reporting, employee safety, emergency management, and performance evaluation
- Pursues opportunities for technology improvements to improve customer service, increase efficiency, and provide greater information access and exchange department-wide

DIVISION COMMENTS

- The FY 2016-17 Adopted Budget includes \$6 million to replace the Permitting/Code Enforcement and Content Management systems of the
 Department, which have reached the end of their life cycle, and to transition to newer solutions that should improve the customer
 experience and reduce regulatory complexities
- In FY 2015-16, as part of the Department's ongoing reorganization efforts, five positions were transferred to the Administration Division from the Department of Transportation and Public Works to manage fiscal functions for County stormwater management activities; the FY 2016-17 Adopted Budget includes the transfer of two positions from other divisions

DIVISION: BUSINESS AFFAIRS

The Business Affairs Division incorporates functions related to regulation, agriculture, consumer protection, economic development, international trade and film and entertainment activities.

- Licenses and regulates the locksmith, towing, motor vehicle, moving, vehicle immobilization, motor vehicle title loan and water re-metering industries; registers telecommunication companies; and issues domestic partnership certificates
- Promotes international trade through various initiatives, including trade missions, local workshops, protocol support, and administration of the Sister City program
- Promotes the film and entertainment industry through various initiatives, including business attraction and industry development, policy formation efforts at the state and local levels, the issuing of film permits, and coordination of support between production companies and County departments

Strategic Objectives - Mea	Strategic Objectives - Measures									
ED1-1: Reduce income disparity by increasing per capita income										
Obiectives	Objectives Measures				FY 14-15	FY 15-16	FY 15-16	FY 16-17		
Objectives	Weasures	Measures			Actual	Budget	Actual	Target		
Identify opportunities for film industry growth	Film Industry Jobs created	ОС	↑	11,869	16,816	13,000	11,803	12,500		

 ED3-1: Attract ar 	ED3-1: Attract and increase foreign direct investments and international trade from targeted countries										
Objectives	Measures			FY 13-14	FY 14-15	FY 15-16	FY 15-16	FY 16-17			
Objectives	Weasures			Actual	Actual	Budget	Actual	Target			
Business matchmaking meetings arranged		OP	\leftrightarrow	200	165	200	200	165			
for international trade	Inbound missions supported	OP	\leftrightarrow	6	14	6	58	10			

DIVISION COMMENTS

- The FY 2016-17 Adopted Budget includes support from the Greater Miami Convention and Visitors Bureau (\$175,000) towards economic
 development and film and entertainment activities
- In FY 2015-16, as a part of the Department's ongoing reorganization efforts, all Passenger Transportation activities and 43 positions in the Business Affairs Division were transferred to the Department of Transportation and Public Works
- The FY 2016-17 Adopted Budget includes the transfer of one position from the Business Affairs Division to the Administration Division and
 the transfer of one position to the Construction, Permitting, and Building Code Division due to consolidation of collection efforts within the
 Department
- The Department is formalizing grant agreements based on the \$90 million in Economic Development Fund (EDF) allocations approved by the Board of County Commission (BCC); to date, grant agreements valued at \$15.5 million have been approved, and subsequent agreements valued at \$1.1 million are currently under consideration for BCC approval
- To address the continuing Laurel Wilt epidemic in South Dade, \$150,000 of new funding from the General Fund will be provided in FY 2016-

DIVISION: OFFICE OF RESILIENCE

The Office of Resilience is responsible for assessing and prioritizing the greatest threats to Miami-Dade County's resilience and long-term sustainability, and developing a comprehensive and cohesive Resilience Plan.

- Engages and works with diverse leaders and stakeholders from within County government and throughout the community to insure inclusive input in determining and addressing the most pressing threats to Miami-Dade County
- Works closely with Rockefeller 100 Resilient Cities and partners to develop a Resilience Plan that ensures resilience strategies are integrated within all of the County's planning and operations
- Develops, coordinates, and facilitates an enhanced capital plan to begin preparing existing and future infrastructure for current and future impacts of flooding, sea level rise, storm surge and other climate change related threats and impacts
- Implements the Sustainable Buildings Program, and facilitates other efforts to decrease greenhouse gas emissions by increasing the use of renewables and improving fuel and energy efficiency, both County and community-wide
- Facilitates education and outreach on climate change, sea level rise, energy and water efficiency and other resilience issues, and efforts being undertaken by the County and its local and regional partners, to internal and external entities
- Works with strategic partners to utilize innovative research and solutions to create jobs and economic opportunities in the community while building resilience

Strategic Objectives - Me	easures							
GG6-2: Lead co	ommunity sustainability efforts							
Objectives	Objectives Measures			FY 13-14 Actual	FY 14-15 Actual	FY 15-16 Budget	FY 15-16 Actual	FY 16-17 Target
	Number of activities implemented to decrease Countywide energy consumption	OP	1	29	30	22	33	31
Coordinate internal County sustainability initiatives	Number of GreenPrint initiatives in progress or completed	OP	1	110	110	85	110	50
	Number of adaptation/resiliency activities in progress or completed	OP	1	N/A	N/A	N/A	14	2

DIVISION COMMENTS

- In FY 2015-16, the Office of Sustainability was restructured into the Office of Resilience, including the transfer of six positions from the Planning Division; the Office was charged with an expanded role and will coordinate with all County departments and community stakeholders to address climate change, sea level rise, and a variety of resiliency issues
- The FY 2016-17 Adopted Budget continues the Internal Revolving Energy and Water Investment Fund, which funds energy and efficiency projects in several Miami-Dade County Departments and reinvests those savings for similar projects in future years
- The FY 2015-16 Budget includes \$300,000 funded by the General Fund to implement enhanced resiliency planning for current County capital projects
- The FY 2016-17 Adopted Budget includes the addition of three positions (\$280,000) to enhance resiliency planning, policy development, coordination, measurement, and implementation

ADDITIONAL INFORMATION

- In FY 2016-17, the Department will continue to review its staffing and organizational structure to identify opportunities for streamlining operations in the near-term and long-term
- The FY 2016-17 Adopted Budget includes payments in the amount of \$125,000 for services provided to: Audit and Management Services (\$75,000); Human Resources (\$42,000) and Finance (\$8,000) for Purchase Card Industry (PCI) compliance

CAPITAL BUDGET SUMMARY

(dollars in thousands)		PRIOR	FY 16-17	FY 17-18	FY 18-19	FY 19-20	FY 20-21	FY 21-22	FUTURE	TOTAL
Revenue										
BBC GOB Series 2005A		19,138	0	0	0	0	0	0	0	19,138
BBC GOB Series 2008B		7,740	0	0	0	0	0	0	0	7,740
Comm. Dev. Block Grant		430	90	0	0	0	0	0	0	520
Capital Outlay Reserve		0	710	0	0	0	0	0	0	710
Endangered Lands Voted Millage		64,246	0	0	0	0	0	0	0	64,246
Florida Inland Navigational District		100	200	0	0	0	0	0	0	300
BBC GOB Series 2008B-1		2,088	0	0	0	0	0	0	0	2,088
BBC GOB Financing		7,700	16,807	23,155	21,489	10,000	15,000	15,000	12,000	121,151
US Department of Agriculture		2,190	0	0	0	0	0	0	0	2,190
BBC GOB Series 2014A		5,560	0	0	0	0	0	0	0	5,560
Biscayne Bay Envir. Trust Fund		1,050	1,250	0	0	0	0	0	0	2,300
Army Corps of Engineers		10,000	6,400	2,500	0	0	0	0	0	18,900
Florida Department of Environmental		18,563	2,400	1,400	1,200	200	200	200	1,000	25,163
Protection										
Future Financing		0	0	0	0	0	0	0	10,000	10,000
BBC GOB Series 2013A		70	0	0	0	0	0	0	0	70
	Total:	138,875	27,857	27,055	22,689	10,200	15,200	15,200	23,000	280,076
Expenditures										
Strategic Area: RC										
Historic Preservation		430	90	0	0	0	0	0	0	520
Strategic Area: NI										
Beach Projects		20,000	11,000	5,000	2,100	0	0	0	0	38,100
Environmental Projects		10,198	4,450	3,000	2,889	0	0	0	10,000	30,537
Environmentally Endangered Lands		102,947	5,407	6,355	500	1,000	1,000	1,000	2,000	120,209
Projects										
Nuisance Control		0	710	0	0	0	0	0	0	710
Strategic Area: ED										
Community Development Projects		1,000	6,500	13,000	17,500	10,000	15,000	15,000	12,000	90,000
	Total:	134,575	28,157	27,355	22,989	11,000	16,000	16,000	24,000	280,076

CAPITAL HIGHLIGHTS AND OPERATIONAL IMPACTS

- The Department's FY 2016-17 Adopted Budget and Multi-Year Capital Plan includes the continuation of unsafe structures inspections and demolitions funded from the Capital Outlay Reserve (COR) (\$500,000)
- In FY 2016-17, unsafe structures board-up will continue to be funded from COR to board-up abandoned buildings that facilitate potential criminal activity (\$200,000); the Department will continue to contract board-up services with the Greater Miami Service Corps
- In FY 2016-17, the Department will ensure that environmentally endangered lands are protected and continue to thrive as native habitats through the Environmentally Endangered Lands (EEL) Program by purchasing land (\$5.407 million); funding will be provided from Building Better Communities General Obligation Bond proceeds (\$4.907 million), EEL voted millage (\$300,000), and state grants (\$200,000)
- In FY 2016-17, the Department will continue restoring and stabilizing the wetlands, shoreline, and islands in and adjacent to Biscayne Bay and its tributaries (\$1.45 million), funded from the Biscayne Bay Environmental Trust Fund (\$1.25 million) and Florida Inland Navigational District grant proceeds (\$200.000)
- In FY 2016-17, the Department will maintain and improve beaches, which will enhance quality of life and increase tourism through the Miami-Dade County Beach Erosion and Renourishment Program (\$11 million), funded from the Army Corps of Engineers (\$6.4 million), State Beach Erosion Control Funds (\$2.2 million) and Building Better Communities General Obligation proceeds (\$2.4 million)

FUNDED CAPITAL PROJECTS

(dollars in thousands)

DESCRIPTION:

HISTORIC PRESERVATION FOR CDBG ELIGIBLE PROJECTS

PROJECT #: 434340 Restore local and national designated historic properties including Cauley Square, Minderman House, and the McFarlane

Houses

LOCATION: Various Sites

Throughout Miami-Dade County

District Located: Countywide District(s) Served: Countywide

REVENUE SCHEDULE:	PRIOR	2016-17	2017-18	2018-19	2019-20	2020-21	2021-22	FUTURE	TOTAL
Comm. Dev. Block Grant	430	90	0	0	0	0	0	0	520
TOTAL REVENUES:	430	90	0	0	0	0	0	0	520
EXPENDITURE SCHEDULE:	PRIOR	2016-17	2017-18	2018-19	2019-20	2020-21	2021-22	FUTURE	TOTAL
Construction	430	90	0	0	0	0	0	0	520
TOTAL EXPENDITURES:	430	90	0	0	0	0	0	0	520

ECONOMIC DEVELOPMENT IN TARGETED URBAN AREAS (TUA) - BUILDING BETTER COMMUNITIES BOND PROGRAM

PROJECT #: 981999

DESCRIPTION:

Provide funding for economic development in TUAs from Building Better Communities General Obligation Bond Program

Project Number 320

LOCATION: Countywide

Various Sites

District Located: District(s) Served: Countywide Countywide

REVENUE SCHEDULE:	PRIOR	2016-17	2017-18	2018-19	2019-20	2020-21	2021-22	FUTURE	TOTAL
BBC GOB Financing	0	2,000	5,000	7,500	0	0	0	0	14,500
BBC GOB Series 2014A	500	0	0	0	0	0	0	0	500
TOTAL REVENUES:	500	2,000	5,000	7,500	0	0	0	0	15,000
EXPENDITURE SCHEDULE:	PRIOR	2016-17	2017-18	2018-19	2019-20	2020-21	2021-22	FUTURE	TOTAL
Construction	500	2,000	5,000	7,500	0	0	0	0	15,000
TOTAL EXPENDITURES:	500	2,000	5.000	7.500	0	0	0	0	15.000

PURCHASE DEVELOPMENT RIGHTS FUND - BUILDING BETTER COMMUNITIES BOND **PROGRAM**

PROJECT #: 986940

988925

1003970

Countywide

PROJECT #:

DESCRIPTION: Provide funding for a program to purchase development rights of appropriate properties

LOCATION: District Located: Countywide

Countywide Throughout Miami-Dade County District(s) Served: Countywide

REVENUE SCHEDULE:	PRIOR	2016-17	2017-18	2018-19	2019-20	2020-21	2021-22	FUTURE	TOTAL
BBC GOB Financing	0	3,000	3,000	2,889	0	0	0	0	8,889
BBC GOB Series 2005A	9	0	0	0	0	0	0	0	9
BBC GOB Series 2008B	20	0	0	0	0	0	0	0	20
BBC GOB Series 2008B-1	2,043	0	0	0	0	0	0	0	2,043
BBC GOB Series 2013A	70	0	0	0	0	0	0	0	70
BBC GOB Series 2014A	4,716	0	0	0	0	0	0	0	4,716
Future Financing	0	0	0	0	0	0	0	10,000	10,000
US Department of Agriculture	2,190	0	0	0	0	0	0	0	2,190
TOTAL REVENUES:	9,048	3,000	3,000	2,889	0	0	0	10,000	27,937
EXPENDITURE SCHEDULE:	PRIOR	2016-17	2017-18	2018-19	2019-20	2020-21	2021-22	FUTURE	TOTAL
Land Acquisition/Improvements	9,048	3,000	3,000	2,889	0	0	0	10,000	27,937
TOTAL EXPENDITURES:	9,048	3,000	3,000	2,889	0	0	0	10,000	27,937

ECONOMIC DEVELOPMENT FUND - BUILDING BETTER COMMUNITIES BOND PROGRAM PROJECT #:

DESCRIPTION: Provide funding for a Countywide economic development fund from Building Better Communities General Obligation Bond

Program Project Number 124

LOCATION: Countywide

Throughout Miami-Dade County District(s) Served: Countywide

REVENUE SCHEDULE:	PRIOR	2016-17	2017-18	2018-19	2019-20	2020-21	2021-22	FUTURE	TOTAL
BBC GOB Financing	500	4,500	8,000	10,000	10,000	15,000	15,000	12,000	75,000
TOTAL REVENUES:	500	4,500	8,000	10,000	10,000	15,000	15,000	12,000	75,000
EXPENDITURE SCHEDULE:	PRIOR	2016-17	2017-18	2018-19	2019-20	2020-21	2021-22	FUTURE	TOTAL
Construction	500	4,500	8,000	10,000	10,000	15,000	15,000	12,000	75,000
TOTAL EXPENDITURES:	500	4,500	8,000	10,000	10,000	15,000	15,000	12,000	75,000

District Located:

ABANDONED VEHICLE REMOVAL IN THE UNINCORPORATED MUNICIPAL SERVICE AREA

DESCRIPTION: Remove abandoned vehicles from private and public properties

LOCATION: Unincorporated Miami-Dade County District Located: Unincorporated Municipal Service Area

Unincorporated Miami-Dade County District(s) Served: Unincorporated Municipal Service Area

REVENUE SCHEDULE: Capital Outlay Reserve	PRIOR 0	2016-17 10	2017-18 0	2018-19 0	2019-20 0	2020-21 0	2021-22 0	FUTURE 0	TOTAL 10
TOTAL REVENUES:	0	10	0	0	0	0	0	0	10
EXPENDITURE SCHEDULE:	PRIOR	2016-17	2017-18	2018-19	2019-20	2020-21	2021-22	FUTURE	TOTAL
Project Administration	0	10	0	0	0	0	0	0	10
TOTAL EXPENDITURES:	0	10	0	0	0	0	0	0	10

UNSAFE STRUCTURES BOARD-UP

PROJECT #: 1008920

DESCRIPTION: Brick-up abandoned buildings that facilitate unsafe environments

LOCATION: Unincorporated Miami-Dade County Unincorporated Miami-Dade County

District Located: District(s) Served: Unincorporated Municipal Service Area Unincorporated Municipal Service Area

REVENUE SCHEDULE: Capital Outlay Reserve	PRIOR 0	2016-17 200	2017-18 0	2018-19 0	2019-20 0	2020-21 0	2021-22 0	FUTURE 0	TOTAL 200
TOTAL REVENUES:	0	200	0	0	0	0	0	0	200
EXPENDITURE SCHEDULE:	PRIOR	2016-17	2017-18	2018-19	2019-20	2020-21	2021-22	FUTURE	TOTAL
Construction	0	200	0	0	0	0	0	0	200
TOTAL EXPENDITURES:	0	200	0	0	0	0	0	0	200

ENVIRONMENTALLY ENDANGERED LANDS PROGRAM

PROJECT #:

5555621



DESCRIPTION: Acquire and manage environmentally sensitive and endangered lands

LOCATION: Various Sites Various Sites

District Located: District(s) Served: Countywide Countywide

REVENUE SCHEDULE:	PRIOR	2016-17	2017-18	2018-19	2019-20	2020-21	2021-22	FUTURE	TOTAL
BBC GOB Financing	2,000	4,907	5,855	0	0	0	0	0	12,762
BBC GOB Series 2005A	19,129	0	0	0	0	0	0	0	19,129
BBC GOB Series 2008B	7,720	0	0	0	0	0	0	0	7,720
BBC GOB Series 2008B-1	45	0	0	0	0	0	0	0	45
BBC GOB Series 2014A	344	0	0	0	0	0	0	0	344
Endangered Lands Voted Millage	64,246	0	0	0	0	0	0	0	64,246
Florida Department of Environmental	13,763	200	200	200	200	200	200	1,000	15,963
Protection									
TOTAL REVENUES:	107,247	5,107	6,055	200	200	200	200	1,000	120,209
EXPENDITURE SCHEDULE:	PRIOR	2016-17	2017-18	2018-19	2019-20	2020-21	2021-22	FUTURE	TOTAL
Land Acquisition/Improvements	102,947	5,407	6,355	500	1,000	1,000	1,000	2,000	120,209
TOTAL EXPENDITURES:	102,947	5,407	6,355	500	1,000	1,000	1,000	2,000	120,209

BISCAYNE BAY RESTORATION AND SHORELINE STABILIZATION

PROJECT #:

5555691

DESCRIPTION: Restore, enhance, and stabilize wetlands, shoreline, and islands in and adjacent to Biscayne Bay and its tributaries

LOCATION: Biscayne Bay and Tributaries

Various Sites

District Located: District(s) Served:

4, 5, 7, 8 5, 7, 8

REVENUE SCHEDULE: PRIOR 2021-22 **FUTURE TOTAL** 2016-17 2017-18 2018-19 2019-20 2020-21 Biscayne Bay Envir. Trust Fund 1.050 1.250 0 0 0 0 2.300 0 0 Florida Inland Navigational District 100 200 0 0 0 0 0 0 300 **TOTAL REVENUES:** 1,150 1,450 0 0 0 0 0 2,600 0 **EXPENDITURE SCHEDULE: PRIOR** 2021-22 **FUTURE** TOTAL 2016-17 2017-18 2018-19 2019-20 2020-21 1,450 2,600 Construction 1,150 0 0 n 0 0 0 1,450 **TOTAL EXPENDITURES:** 1,150 0 0 0 0 0 0 2,600

UNSAFE STRUCTURES DEMOLITION

PROJECT #: 10022210

Demolish abandoned buildings that create physical and health threats to the community DESCRIPTION: LOCATION: Unincorporated Miami-Dade County

Unincorporated Miami-Dade County

District Located: District(s) Served: Unincorporated Municipal Service Area Unincorporated Municipal Service Area

REVENUE SCHEDULE: Capital Outlay Reserve	PRIOR 0	2016-17 500	2017-18 0	2018-19 0	2019-20 0	2020-21 0	2021-22 0	FUTURE 0	TOTAL 500
TOTAL REVENUES:	0	500	0	0	0	0	0	0	500
EXPENDITURE SCHEDULE:	PRIOR	2016-17	2017-18	2018-19	2019-20	2020-21	2021-22	FUTURE	TOTAL
Construction	0	500	0	0	0	0	0	0	500
TOTAL EXPENDITURES:	0	500	0	0	0	0	0	0	500

BEACH EROSION MITIGATION AND RENOURISHMENT

PROJECT #: 2000000344

DESCRIPTION: Complete beach renourishment projects for eroded portions of Miami-Dade County beaches in cooperation with the U.S.

Army Corps of Engineers

LOCATION: Miami-Dade County Beaches

Various Sites

District Located: District(s) Served: 4, 5 Countywide

REVENUE SCHEDULE:	PRIOR	2016-17	2017-18	2018-19	2019-20	2020-21	2021-22	FUTURE	TOTAL
Army Corps of Engineers	10,000	6,400	2,500	0	0	0	0	0	18,900
BBC GOB Financing	5,200	2,400	1,300	1,100	0	0	0	0	10,000
Florida Department of Environmental	4,800	2,200	1,200	1,000	0	0	0	0	9,200
Protection									
TOTAL REVENUES:	20,000	11,000	5,000	2,100	0	0	0	0	38,100
EXPENDITURE SCHEDULE:	PRIOR	2016-17	2017-18	2018-19	2019-20	2020-21	2021-22	FUTURE	TOTAL
Construction	20,000	11,000	5,000	2,100	0	0	0	0	38,100
TOTAL EXPENDITURES:	20.000	11.000	5.000	2.100	0	0	0	0	38,100

UNFUNDED CAPITAL PROJECTS

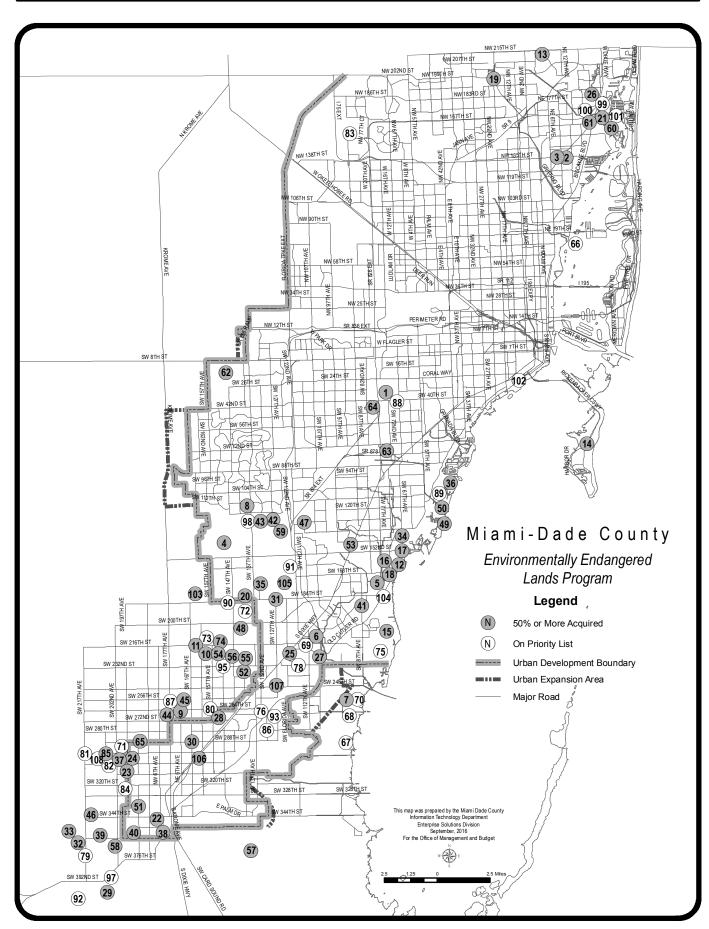
PROJECT NAME BEACH EROSION AND RENOURISHMENT LOCATION

135

Miami-Dade County Beaches **UNFUNDED TOTAL**

(dollars in thousands) **ESTIMATED PROJECT COST** 20,800

20,800



Acquisition Projects: Environmentally Endangered Lands Program

		Acquired Projects				No	Site Name	Location	Туре	Acres	Priority
No	Site Name	Location	Туре	Acres	Priority	55	Silver Palm Groves	SW 232 St & SW 142 Ave	Rockridge Pinelands	20.4	•
1	A. D. Barnes Park	3775 SW 74 Ave	Natural Areas	24	•	56	Silver Palm Hammock	SW 228 St & SW 149 Ave	Tropical Hammocks	10	•
2	Arch Creek Addition	NE 135 St & US 1	Buffer	1.2	•	57	South Dade Wetlands	South Dade County	Wetlands	20,368	•
3	Arch Creek Park	NE 135 St & US-1	Natural Areas	8.5	•	58	Sunny Palms (Navy Wells #42)	SW 368 St & SW 202 Ave	Rockridge Pinelands	40.8	•
4	Big George & Little George	SW 150 St & SW 152 Ave	Tropical Hammocks	20.1	•	59	Tamiami Complex Addition	SW 134 St & SW 122 Ave	Rockridge	25.6	•
5	Bill Sadowski Park	17555 SW 79 Ave	Natural Areas	23	•	60	Terama Tract in Oleta Preserve	Oleta Preserve	Pinelands Coastal	29.7	•
6	Black Creek Forest	SW 214 St & SW 112 Ave	Pineland	7		61	OletaTract C	NE 163 St & US-1	Wetlands Coastal	2.5	•
7	Black Point Wetlands	SW 248 St & SW 112 Ave	Coastal	78.9		62	Tree Island Park	SW 10 St & SW 147 Ave	Wetlands Wetlands	120	
8	(Boystown) Camp Matecumbe	SW 112 St & SW 137 Ave	Wetlands Rockridge	76.7		63	Trinity	SW 76 St & SW 74 Ave	Rockridge	10	
9	Camp Owaissa Bauer	SW 264 St & SW 170 Ave	Pinelands Natural Areas	80	•	64	Tropical Park	7900 Bird Rd	Pinelands Natural Areas	5	•
10	Castellow Additions	SW 226 St & SW 157 Ave	Tropical	34.9	•	65	West Biscayne	SW 288 St & SW 190 Ave	Rockridge	15.1	•
11	Castellow Hammock Park	22301 SW 162 Ave	Hammocks Natural Areas	55	•	74	Chernoff Hammock	SW 218 St & SW 154 Ave	Pinelands Tropical	4.5	•
12	Charles Deering Estate	16701 SW 72 Ave	Natural Areas	332	•	85	Northrop Pineland	SW 296 St & SW 207th Ave	Hammocks Rockridge	12.8	•
13	County Line Scrub	NE 215 St & NE 4 Ave	Xeric Coastal	15	•	103	Wilkins Pierson	SW 184 St & SW 164 Ave	Pinelands Rockridge	10	•
	•		Scrub			105			Pinelands Rockridge		
14	Crandon Park	7200 Crandon Blvd	Natural Areas Coastal	444	•		Metrozoo Pinelands	12400 SW 152 St	Pinelands Rockridge	142.4	•
15	Cutler Wetlands & Addition	SW 210 St & SW 85 Ave	Wetlands	454.1	•	106	Seminole Wayside Park Addition	SW 300 St & US-1	Pinelands Rockridge	4.3	•
16	Deering Glade Parcel	SW 158 St & Old Cutler Rd	Buffer Coastal	9.7	•	107	Andrew Dodge New Pines Preserve	SW 248 St & SW 127 Ave	Pinelands	3.5	•
17	Deering North Addition	SW 152 St & SW 67 Ave	Wetlands	40.7	•			Unacquired Projects			
18	Deering South Addition	SW 168 St & SW 72 Ave	Pineland Xeric Coastal	32	•	No	Site Name	Location	Туре	Acres	Priority
19	Dolphin Center Addition	NW 196 St & NW 17 Ave	Scrub Rockridge	3.9	•	57	South Dade Wetlands	South Dade County	Wetlands	14,630	Α
20	Eachus Pineland	SW 184 St & SW 142 Ave	Pinelands	17.2	•	66	Bird Key	NW 79 St & Biscayne Bay	Mangrove	37.5	Α
21	East & East East Greynolds Park	17530 W Dixie Hwy	Natural Areas	33	•	67	Biscayne Wetlands	SW 280 St & SW 107 Ave	Coastal Wetlands	864.1	Α
22	Florida City	SW 344 St & SW 185 Ave	Rockridge Pinelands	23.5	•	68	Biscayne Wetlands North Addition	SW 270 St & SW 107 Ave	Coastal Wetlands	300	В
23	Fuchs Hammock	SW 304 St & SW 198 Ave	Natural Areas	24	•	69	Black Creek Forest	SW 216 St & SW 112 Ave	Pineland	45.5	Α
24	Fuchs Hammock Addition	SW 304 St & SW 198 Ave	Rockridge Pinelands	14.8	•	70	Black Point Wetlands	SW 248 St & SW 97 Ave	Coastal Wetlands	191.8	Α
25	Goulds	SW 224 St & SW 120 Ave	Rockridge Pinelands	40.5	•	71	Bowers Pineland	SW 296 St & SW 197 Ave	Rockridge Pinelands	9.8	Α
26	Greynolds Park	17530 W Dixie Hwy	Natural Areas	53	•	72	Calderon Pineland	SW 192 St & SW 140 Ave	Rockridge Pinelands	15.2	Α
27	Harden Hammock	SW 226 St & SW 107 Ave	Tropical Hammocks	12.4	•	73	Castellow #31	SW 218 St & SW 157 Ave	Tropical Hammocks	14.1	Α
28	Hattie Bauer Hammock	SW 267 St & SW 157 Ave	Tropical Hammocks	14	•	75	Cutler Wetlands	SW 196 St & SW 232 St	Coastal Wetlands	794.4	Α
29	Holiday Hammock	SW 400 St & SW 207 Ave	Tropical Hammocks	29.8	•	76	Dixie Heights Pineland	SW 268 St & SW 132 Ave	Rockridge Pinelands	29	В
30	Ingram	SW 288 St & SW 167 Ave	Rockridge Pinelands	9.9	•	78	Goulds Addition	SW 232 St & SW 117 Ave	Rockridge Pinelands	35.8	Α
31	Larry & Penny Thompson Park	SW 184 St & SW 127 Ave	Natural Areas	193	•	79	Hammock Island	SW 360 St & SW 217 Ave	Tropical Hammocks	64.7	В
32	Loveland Hammock	SW 360 St & SW 222 Ave	Tropical Hammocks	15.1	•	80	Hattie Bauer Pineland	SW 266 St & SW 157 Ave	Rockridge Pinelands	5	Α
33	Lucille Hammock	SW 352 St & SW 222 Ave	Tropical Hammocks	20.8	•	81	Homestead General Airport Hammock	SW 296 St & SW 217 Ave	Tropical Hammocks	4	Α
34	Ludlam	SW 143 St & SW 67 Ave	Rockridge Pinelands	10.2	•	82	Kings Highway	SW 304 St & SW 202 Ave	Rockridge Pinelands	31.1	В
35	Martinez (Richmond Complex)	SW 152 St & SW 130 Ave	Rockridge Pinelands	142	•	83	Maddens Hammock	NW 164 St & SW 87 Ave	Tropical Hammocks	15.6	В
36	Matheson Hammock Park	SW 96 St & Old Cutler Rd	Natural Areas	381	•	84	Navy Wells #2	SW 328 St & SW 197 Ave	Rockridge Pinelands	20	Α
37	Meissner Hammock	SW 302 St & SW 212 Ave	Tropical Hammocks	10.3	•	86	Notre Dame Pineland	SW 280 St & SW 132 Ave	Rockridge Pinelands	46.8	В
38	Navy Wells #23	SW 352 St & SW 182 Ave	Rockridge Pinelands	19.9	•	87	Owaissa Bauer Addition #2	SW 264 St & SW 175 Ave	Rockridge Pinelands	10	Α
39	Navy Wells #39	SW 360 St & SW 210 Ave	Rockridge Pinelands	13.1	•	88	Pino Pineland	SW 39 St & SW 69 Ave	Rockridge Pinelands	3.8	Α
40	Navy Wells Preserve	SW 356 St & SW 192 Ave	Natural Areas	239	•	89	R. Hardy Matheson Addition	Old Cutler Rd & SW 108 St	Coastal Wetlands	21.5	Α
41	Ned Glenn Preserve (Whispering Pines)	SW 188 St & SW 87 Ave	Rockridge Pinelands	20	•	90	Railroad Pineland	SW 184 St & SW 147 Ave	Rockridge Pinelands	18.2	В
42	Nixon Smiley Addition (Tamiami #8)	SW 128 St & SW 127 Ave	Rockridge Pinelands	63	•	91	Richmond Complex	SW 152 St & SW 130 Ave	Rockridge Pinelands	210.8	Α
43	Nixon Smiley Pineland	SW 128 St & SW 133 Ave	Natural Areas	59	•	92	Round Hammock	SW 408 St & SW 220 Ave	Tropical	31.1	Α
44	Owaissa Bauer Addition #1	SW 264 St & SW 177 Ave	Rockridge	9.4	•	93	School Board	SW 268 St & SW 129 Ave	Hammocks Rockridge	18.7	Α
45	Owaissa Bauer Addition #3	SW 262 St & SW 170 Ave	Pinelands Tropical	1.2	•	95	Silver Palm Addition	SW 232 St & SW 152 Ave	Pinelands Rockridge	20	Α
46	Palm Drive	SW 344 St & SW 212 Ave	Hammocks Rockridge	20	•	97	SW Island Hammock	SW 392 St & SW 207 Ave	Pinelands Tropical	12.4	A
47	Pineshore Park	SW 128 St & SW 112 Ave	Pinelands Natural Areas	7.8	•	98	Tamiami #15	SW 124 St & SW 137 Ave	Hammocks Rockridge	35	В
48	Quail Roost	SW 200 St & SW 144 Ave	Rockridge	48.5	•	99	Oleta Tract A	NE 171 St & US-1	Pinelands Coastal	2.1	A
49	R. Hardy Matheson Addition	Old Cutler Rd & SW 108 St	Pinelands Coastal	19.9	•	100	Oleta Tract B	NE 165 St & US-1	Wetlands Coastal	3.5	A
50	R. Hardy Matheson Preserve	SW 112 St & Old Cutler Rd	Wetlands Natural Areas	692	•	101	Oleta Tract B Oleta Tract D	NE 191 St & US-1	Wetlands Coastal	7.4	A
51	Rock Pit #39		Rockridge	8.7	•	101			Wetlands Tropical	2	A
		SW 336 St & SW 192 Ave	Pinelands Rockridge		•		Vizcaya Hammock Addition Cutler Wetlands North Addition	3300 South Miami Ave	Hammocks Tropical	37	В
52	Rock Pit #46	SW 232 St & SW 142 Ave	Pinelands Rockridge	5	•	104	Hammock	SW 184 St & Old Cutler Rd	Hammocks Rockridge		
53	Rockdale & Addition	SW 144 St & US-1	Pinelands Tropical	37.1	•	108	Pine Ridge Sanctuary	SW 300 St & SW 211 Ave	Pinelands	14	Α
54	Ross Hammock	SW 223 St & SW 157 Ave	Hammocks	19.2	•	1					