Department
of Regulatory and
Economic Resources
(RER)





Guide on How to Use Microsoft Teams for Virtual Meetings









Procedures for Virtual Meetings

Install Microsoft Teams application



To attend the Virtual Appointment, open the meeting invitation

Join Microsoft Teams Meeting

Learn more about Teams | Meeting options

MIAMI-DADE
COUNTY

Ensure minor reworks have been submitted through the portal 48 hours prior The Plans Reviewer will go over any pending items

Be ready to discuss correction comments entered by the Plan Reviewer

Begin the 20 minute plans review with the customer sharing their screen

> Test Audio & Video

The plans review will be conducted following the Mainframe Disapproval Comments

Take screenshots as needed.

When the Virtual Appointment is over select

The plans review disposition will be available on the <u>Tracking Applications & Plans</u>
Portal.



Procedures for Virtual Meetings

- ➤ The appointment will be performed using Microsoft Teams, please make sure you have the Microsoft Teams App downloaded on your device and familiarize yourself with these Guidelines for using Microsoft Teams.
- > Join the meeting 5 minutes prior to the scheduled time.
- > At the time of the appointment please ensure you have the following:
 - A broadband internet connection, as well as, audio and microphone capabilities.
 - Familiarize yourself with sharing your screen on Microsoft Teams
 - > Be ready to accept a video call.
 - ➤ Be prepared to discuss the <u>pending correction comments</u> with the Plans Examiner.
 - Make sure any minor rework being discussed have been uploaded via the submission <u>portal</u> and available before the appointment.





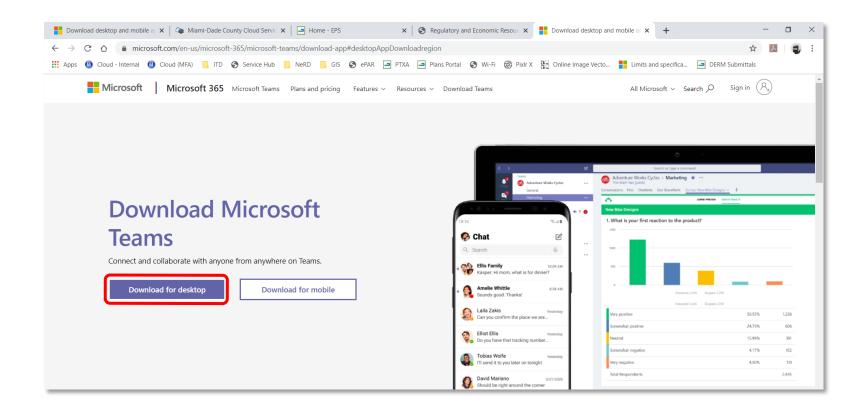


Joining a Microsoft Teams Meeting



Install Microsoft Teams applications



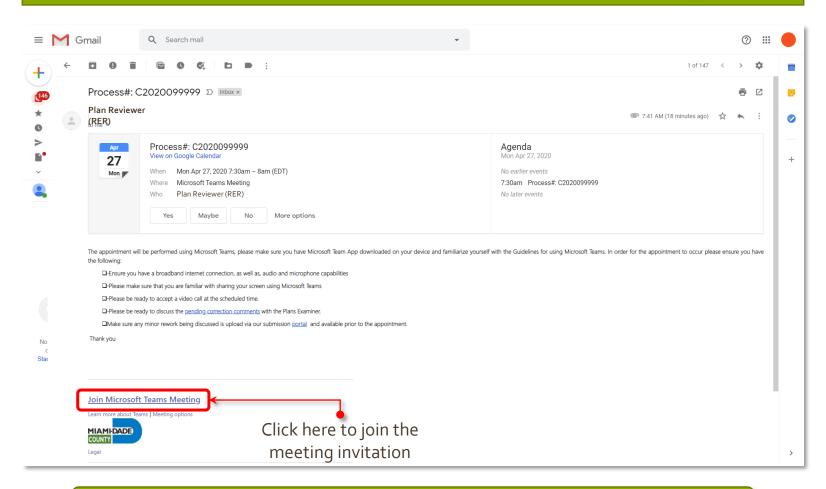


Click "Download for Desktop" to Download Microsoft Teams



Joining a Virtual Meeting



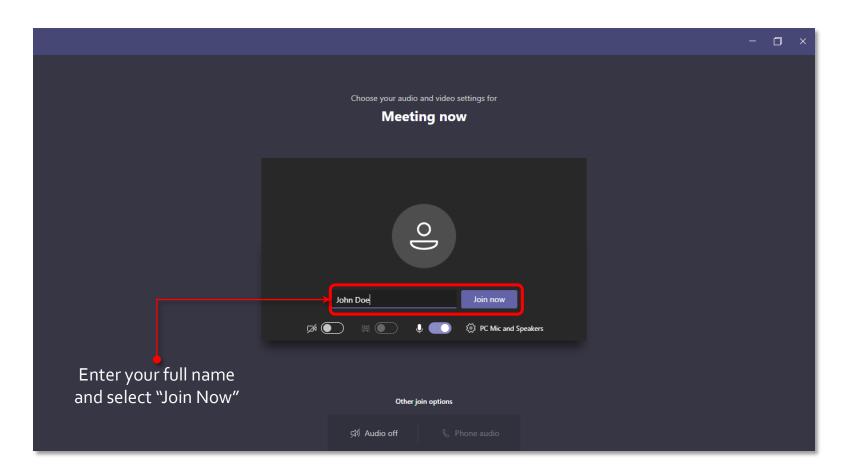


Open your Email



Joining a Virtual Meeting



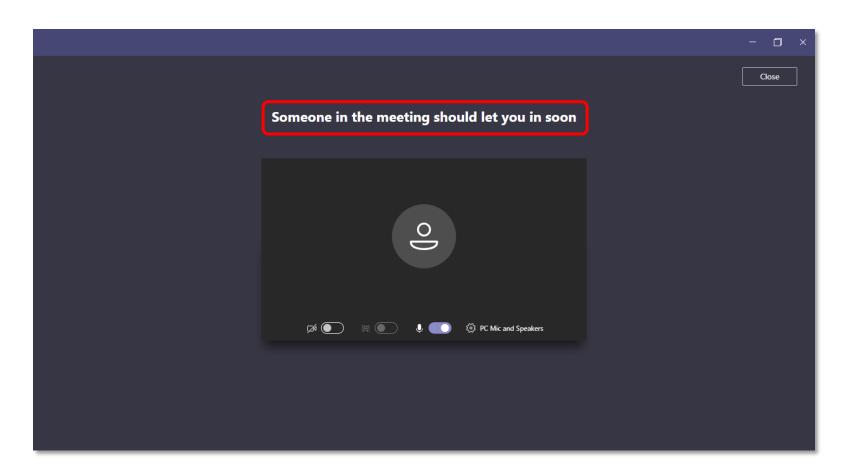


Join as a Guest



Joining a Virtual Meeting





Wait in the Lobby







Meeting/Call Screen







