

AFFAIRS (PERA)

## MIAMI-DADE COUNTY PRODUCT CONTROL SECTION

11805 SW 26 Street, Room 208 Miami, Florida 33175-2474 T (786)315-2590 F (786) 31525-99 www.miamidade.gov/pera

## BOARD AND CODE ADMINISTRATION DIVISION NOTICE OF ACCEPTANCE (NOA)

GenFlex Roofing Systems A Division of Firestone Building Products Company, LLC 250 West 96<sup>th</sup> Street Indianapolis, IN 46260

DEPARTMENT OF PERMITTING, ENVIRONMENT, AND REGULATORY

#### **SCOPE:**

This NOA is being issued under the applicable rules and regulations governing the use of construction materials. The documentation submitted has been reviewed and accepted by Miami-Dade County PERA - Product Control Section to be used in Miami Dade County and other areas where allowed by the Authority Having Jurisdiction (AHJ).

This NOA shall not be valid after the expiration date stated below. The Miami-Dade County Product Control Section (In Miami Dade County) and/or the AHJ (in areas other than Miami Dade County) reserve the right to have this product or material tested for quality assurance purposes. If this product or material fails to perform in the accepted manner, the manufacturer will incur the expense of such testing and the AHJ may immediately revoke, modify, or suspend the use of such product or material within their jurisdiction. PERA reserves the right to revoke this acceptance, if it is determined by Miami-Dade County Product Control Section that this product or material fails to meet the requirements of the applicable building code.

This product is approved as described herein, and has been designed to comply with the Florida Building Code including the High Velocity Hurricane Zone of the Florida Building Code.

## **DESCRIPTION:** TPO Single Ply Roof Systems over Recover Deck.

**LABELING:** Each unit shall bear a permanent label with the manufacturer's name or logo, city, state and following statement: "Miami-Dade County Product Control Approved", unless otherwise noted herein.

**RENEWAL** of this NOA shall be considered after a renewal application has been filed and there has been no change in the applicable building code negatively affecting the performance of this product.

**TERMINATION** of this NOA will occur after the expiration date or if there has been a revision or change in the materials, use, and/or manufacture of the product or process. Misuse of this NOA as an endorsement of any product, for sales, advertising or any other purposes shall automatically terminate this NOA. Failure to comply with any section of this NOA shall be cause for termination and removal of NOA.

**ADVERTISEMENT:** The NOA number preceded by the words Miami-Dade County, Florida, and followed by the expiration date may be displayed in advertising literature. If any portion of the NOA is displayed, then it shall be done in its entirety.

**INSPECTION:** A copy of this entire NOA shall be provided to the user by the manufacturer or its distributors and shall be available for inspection at the job site at the request of the Building Official.

This NOA renews and revises NOA No. 09-0723.02 and consists of pages 1 through 35. The submitted documentation was reviewed by Jorge L. Acebo.



And W

NOA No.: 11-0330.19 Expiration Date: 07/17/13 Approval Date: 06/28/12 Page 1 of 35

## **ROOFING SYSTEM APPROVAL**

**Category:** Roofing

**Sub-Category:** Single Ply Roofing

Material: TPO
Deck Type: Recover

Maximum Design Pressure: See Specific Deck Type

# TRADE NAMES OF PRODUCTS MANUFACTURED OR LABELED BY APPLICANT: TABLE 1

		1.1222		
Test				
Product Name	<b>Dimensions</b>	<b>Specifications</b>	<b>Product Description</b>	
GenFlex TPO	45", 75", 96", 120" or	TAS 131	Polyester reinforced Thermo Plastic	
	148" wide x 100' long x 45 or 60 mils thick	ASTM D 6878	Olefin single ply membrane.	
GenFlex TPO Plus	48" or 96" wide by 100'	TAS 131	Polyester reinforced Thermo Plastic	
	long x 70 or 80 mils thick	ASTM D 6878	Olefin single ply membrane.	
GenFlex TPO Peel	18.75", 37.5", 75", 120"	TAS 131	Polyester reinforced Thermo Plastic	
& Stick HW	wide x 100' long x 45 or 60 mils thick	ASTM D 6878	Olefin single ply membrane with a self-adhered backing and heat weld laps.	
GenFlex TPO Peel	18.75", 37.5", 75" wide x	TAS 131	Fiberglass scrim reinforced Thermo	
& Stick SA	100' long x 45 or 60 mils	ASTM D 6878	Plastic Olefin single ply membrane	
	thick		with a self-adhered backing, and self-adhering laps.	
GenFlex TPO	5 gallon pails	Proprietary	Solvent based, contact adhesives for	
Bonding Adhesive	•	_ •	bonding of roof membrane to substrate.	

## **APPROVED INSULATIONS:**

#### TABLE 2

<b>Product</b>	<b>Product Description</b>	<u>Manufacturer</u> (With current NOA)
ACFoam II	Isocyanurate insulation	Atlas Roofing Corp.
ACFoam III	Isocyanurate insulation	Atlas Roofing Corp.
ACFoam composite	Isocyanurate insulation with perlite facer	Atlas Roofing Corp.
ISO 95+ GL	Isocyanurate Insulation	Firestone Building Products
H-Shield	Isocyanurate insulation	Hunter Panels
H-Shield-WF	Isocyanurate insulation with wood fiberboard facer	Hunter Panels
ENRGY3	Isocyanurate insulation	Johns Manville
ENRGY 3 Plus	Isocyanurate insulation with wood fiberboard facer	Johns Manville
Multi-Max FA-3	Isocyanurate insulation	R-Max, Inc
Thermaroof Composite-3	Isocyanurate insulation with perlite facer	R-Max, Inc
Structodek High Density Fiberboard Roof Insulation	Wood fiberboard insulation	Blue Ridge Fiberboard, Inc.
DensDeck, DensDeck Prime	Silicon treated gypsum	G-P Products



NOA No.: 11-0330.19 Expiration Date: 07/17/13 Approval Date: 06/28/12 Page 2 of 35

## **APPROVED INSULATIONS: (CONTINUED)**

## TABLE 2

ISO 95+ GL	Isocyanurate insulation	Firestone Building Products
GenFlex ISO 3	Polyisocyanurate foam core insulation	GenFlex Roofing Systems
XPS	Type IV Extruded polystyrene with a minimum density of 1.6 pcf	Generic
EPS	Type IX Expanded polystyrene with a minimum density of 1.8 pcf	Generic
High Density Fiberboard	Wood fiberboard insulation	Generic

## **APPROVED FASTENERS:**

## TABLE 3

Fastener Number	Product Name	Product Description	Manufacturer (With Current NOA)
		-	` '
1.	GenFast 3" Round Insulation Plate	Stress Plate	GenFlex Roofing Systems
2.	GenFlex Metal Anchor Bar	Batten Bar	GenFlex Roofing Systems
3.	GenFast Polymer Batten Strip	Batten Bar	GenFlex Roofing Systems
4.	GenFast (WH) 2-3/8" Seam Plates	Stress Plate	GenFlex Roofing Systems
5.	GenFast #14 Fastener	Insulation and membrane fasteners	GenFlex Roofing Systems
6.	GenFlex 2-3/8" Barbed Seam Plates	Stress Plates	GenFlex Roofing Systems
7.	GenFlex #15 XHD Screws	Insulation and membrane fasteners	GenFlex Roofing Systems
8.	GenFast #15 (WH) Fasteners	Insulation and membrane fasteners	GenFlex Roofing Systems
9.	GenFast 3" Max Seam Plate	Stress Plate	GenFlex Roofing Systems
10.	GenFast #16 Max Fastener	Insulation and membrane fasteners	GenFlex Roofing Systems
11.	#15 SPM Screw	Insulation and membrane fasteners	OMG, Inc.
12.	OMG XHD Plate	Stress Plate	OMG, Inc.
13.	OMG XHD Screw	Insulation and membrane fasteners	OMG, Inc.
14.	#15 Roofgrip	Insulation and membrane fasteners	OMG, Inc.
15.	TruFast HD (#14) Fastener	Insulation and membrane fasteners	Tru-Fast Corp.
16.	TruFast SS HD (#14) Fastener	Insulation and membrane fasteners	Tru-Fast Corp.
17.	Dekfast 14	Insulation and membrane fasteners	SFS Intec, Inc.
18.	Dekfast 15 HS & Dekfast 15 Belted	Insulation and membrane fasteners	SFS Intec, Inc.



NOA No.: 11-0330.19 Expiration Date: 07/17/13 Approval Date: 06/28/12 Page 3 of 35

## **EVIDENCE SUBMITTED:**

<b>Test Agency</b>	<b>Test Identifier</b>	<b>Description</b>	<b>Date</b>
Factory Mutual Research	3009797	FM 4470	02/04/02
	3007119	FM 4470	01/02/02
	3005794	FM 4470	12/13/01
	3002357	FM 4470	05/16/00
	3005415	FM 4470	02/08/00
	3002775	FM 4470	09/16/99
	3000919	FM 4470	04/07/99
	3003690	FM 4470	03/29/99
	3B9A2.AM	FM 4470	01/25/99
	4B1A9.AM	FM 4470	09/09/98
	1D9A7.AM	FM 4470	07/31/98
	1D9A0.AM	FM 4470	07/30/98
	1D0A3.AM	FM 4470	09/24/97
	1B0A9.AM	FM 4470	05/09/97
	3012149	FM 4470	08/28/02
	3015927	FM 4470	01/26/04
	3023988	FM 4470	09/29/05
	3019052	FM 4470	01/28/06
	3025484	FM 4470	05/31/06
	3026594	FM 4470	06/01/06
	3025659	FM 4470	06/02/06
	3027476	FM 4470	08/11/06
Exterior Research & Design LLC.	8054.02.02-1	TAS 131	02/22/02
Underwriters Laboratories, Inc.	01NK14490	Fire Classification	06/01/01
	96NK22037	TAS 114, (UL 790)	03/10/97
	01NK25823	TAS 114, (UL 1897)	07/02/01
Trinity ERD	F8300.11.08-2-R1	ASTM D6878	11/24/08



NOA No.: 11-0330.19 Expiration Date: 07/17/13 Approval Date: 06/28/12 Page 4 of 35

## **APPROVED ASSEMBLIES:**

**Membrane Type:** Single Ply, TPO Deck Type 7I: Recover, Insulated

**Deck Description:** Steel/Concrete/Lightweight Concrete/Cementitious Wood Fiber/Gypsum

One or more layers of insulation adhered to existing roof surface with approved **System Type A(1):** 

asphalt or adhesive

All General and System Limitations apply.

Optional base layer(s) of maximum 4 x 4 ft (1.2 x 1.2 m) GenFlex ISO 3 or **Insulation** ACFoam II adhered to the existing roof surface or to each other with GenFlex Option #1:

> Insulation Adhesive applied in approximate 0.75 in. (19 mm) wide ribbons spaced 12 in (305 mm). One layer of maximum 4 x 4 ft (1.2 x 1.2 m) ENRGY 3 Plus adhered to existing roof surface or to the base insulation layer with GenFlex Insulation Adhesive Insulation layer with GenFlex Insulation Adhesive applied in approximate 0.75 in (19 mm) wide ribbons spaced 12 in (305 mm). Membrane

applied as noted below.

Maximum Design Pressure: -45 psf

One or more layers of maximum 4 x 4 ft (1.2 x 1.2 m) GenFlex ISO 3 or ACFoam Insulation

II adhered to the existing roof surface or to each other with GenFlex Insulation Option #2:

Adhesive applied approximate 0.75 in (19 mm) wide ribbons spaced 12 in (305

mm). Membrane applied as noted below.

Maximum Design Pressure: -75 psf

Existing roof surface shall be primed with ASTM D41 asphalt primer and Insulation

allowed to dry. One or more layers of maximum 4 x 4 ft (1.2 x 1.2m) GenFlex Option #3: ISO 3 or ACFoam II adhered to the existing roof surface or to each other with hot

asphalt applied within the EVT range and at a rate of 20-40 lbs/100 ft<sup>2</sup>.

Membrane applied as noted below.

Maximum Design Pressure: -112.5 psf

GenFlex TPO or GenFlex TPO Plus, adhered to insulation using GenFlex TPO Membrane:

Bonding Adhesive applied at 30 ft<sup>2</sup>/gal (0.7 m<sup>2</sup>/L) to both the substrate and the

bottom side of the roof cover for a combined rate of 60 ft<sup>2</sup>/gal (1.5 m<sup>2</sup>/L).

**Pressure: See insulation options above** (See General Limitation #9)

> NOA No.: 11-0330.19 **Expiration Date: 07/17/13** Approval Date: 06/28/12

Page 5 of 35



**Maximum Design** 

**Deck Type 7I:** Recover, Insulated

**Deck Description:** Min. 2500 psi structural concrete or concrete plank

**System Type A(2):** One or more layers of insulation adhered with approved <u>adhesive</u>, membrane

fully adhered

## All General and System Limitations apply.

One or more layers of the following insulations:

<b>Base Insulation Layer</b>	Fastener Density/ft <sup>2</sup>	<b>Fastener Type</b>
ACFoam II, H-Shield, ENRGY 3		
Minimum 1.0" thick	N/A	N/A
DensDeck, DensDeck Prime		
Minimum 0.25" thick	N/A	N/A
<b>Top Insulation Layer</b>	Fastener Density/ft <sup>2</sup>	Fastener Type
DensDeck, DensDeck Prime		
Minimum 0.25" thick	N/A	N/A

Note: All insulation shall be adhered to the deck in full coating of OlyBond Adhesive Fastener at a rate of 1 gal/sq. Please refer to Roofing Application Standard RAS 117 for insulation attachment. Insulation listed as base layer only shall be used only as base layers with a second layer of approved top layer insulation installed as the final membrane substrate.

**Membrane:** GenFlex TPO or GenFlex TPO Plus, adhered to insulation using GenFlex TPO

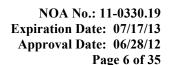
Bonding Adhesive applied to both the substrate and the bottom side of the roof

cover for a combined rate of 65 ft<sup>2</sup>/gal (1.6 m<sup>2</sup>/L)

Maximum Design

**Pressure:** 

-150.0 psf (See General Limitation #9)





Single Ply, TPO **Membrane Type:** 

Deck Type 7I: Recover, Insulated

**Deck Description:** Steel / concrete / cementitious wood fiber / lightweight concrete / gypsum / wood

System Type A(3): One or more layers of insulation adhered with approved <u>adhesive</u>, membrane fully

adhered.

All General and System Limitations apply.

Insulation Layer	Fastener Density/ft <sup>2</sup>	<b>Fastener Type</b>
ACFoam II, ISO 95+GL, ENRGY3		
Maximum 1" thick	N/A	N/A
<b>DensDeck, DensDeck Prime</b> Minimum 5/8" thick	N/A	N/A

Note: Insulation shall be adhered to the deck in full coating of OlyBond Adhesive Fastener at a rate of 1 gal/sq. Please refer to Roofing Application Standard RAS 117 for insulation attachment. Insulation listed as base layer only shall be used only as base layers with a second layer of approved top layer insulation installed as the final membrane substrate

Membrane: GenFlex TPO or GenFlex TPO Plus adhered to insulation using GenFlex Bonding

TPO Adhesive applied at 30  $ft^2/gal$  (0.7 m<sup>2</sup>/L) to both the substrate and the bottom

side of the roof cover for a combined rate of 60  $\text{ft}^2/\text{gal}$  (1.5  $\text{m}^2/\text{L}$ )

GenFlex TPO Peel & Stick HW, self-adhered to insulation with 3" wide laps sealed with a minimum 1.5" wide heat weld or primed with GenFlex Clear Primer

and sealed with GenFlex 3" White TPO Seam Tape

Or

GenFlex TPO Peel & Stick SA, self adhered to insulation with minimum 3" wide

laps, primed with GenFlex Clear Primer and hand rolled.

**Maximum Design** 

-45 psf. (See General Limitation #9)

**Pressures:** 



NOA No.: 11-0330.19 **Expiration Date: 07/17/13** Approval Date: 06/28/12

Page 7 of 35

**Deck Type 7I:** Recover, Insulated

**Deck Description:** Steel/concrete/lwc/cwf/gypsum/wood

System Type A(4): One or more layers of insulation adhered with approved <u>adhesive</u>, membrane

fully adhered

## All General and System Limitations apply.

One or more layers of the following insulations:

Base Insulation Layer (Optional)	Fastener Density/ft <sup>2</sup>	<b>Fastener Type</b>
<b>Approved EPS Insulation Boards</b> Minimum 2.0" thick	N/A	N/A
<b>Top Insulation Layer</b>	Fastener Density/ft <sup>2</sup>	Fastener Type
<b>Structodek High Density Fiberboard Roof Insulation</b> Minimum 1.0" thick	N/A	N/A
<b>DensDeck, DensDeck Prime</b> Minimum 0.25" thick	N/A	N/A

Note: All insulation shall be adhered to the deck in  $\frac{3}{4}$ " – 1" wide beads 12" o.c. of OlyBond 500 Adhesive Fastener. Please refer to Roofing Application Standard RAS 117 for insulation attachment. Insulation listed as base layer only shall be used only as base layers with a second layer of approved top layer insulation installed as the final membrane substrate.

**Membrane:** GenFlex TPO or GenFlex TPO Plus, adhered to insulation using GenFlex TPO

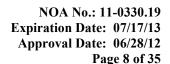
Bonding Adhesive applied to both the substrate and the bottom side of the roof

cover for a combined rate of 65 ft<sup>2</sup>/gal (1.6 m<sup>2</sup>/L)

Maximum Design

**Pressure:** 

**-120.0 psf** (See General Limitation #9)





**Deck Type 7I:** Recover, Insulated

**Deck Description:** Steel/concrete/lwc/cwf/gypsum/wood

**System Type A(5):** One or more layers of insulation adhered with approved <u>adhesive</u>, membrane

fully adhered

All General and System Limitations apply.

One or more layers of the following insulations:

<u>Insulation Layer</u> <u>Fastener Density/ft<sup>2</sup></u> <u>Fastener Type</u>

ACFoam II, H-Shield, ISO 95+GL

Minimum 1.5" thick N/A N/A

Note: All insulation shall be adhered to the deck in  $\frac{3}{4}$ " – 1" wide beads 12" o.c. of OlyBond 500 Adhesive Fastener. Please refer to Roofing Application Standard RAS 117 for insulation attachment. Insulation listed as base layer only shall be used only as base layers with a second layer of approved top layer insulation installed as the final membrane substrate.

**Membrane:** GenFlex TPO or GenFlex TPO Plus, adhered to insulation using GenFlex TPO

Bonding Adhesive applied to both the substrate and the bottom side of the roof

cover for a combined rate of 65 ft<sup>2</sup>/gal (1.6 m<sup>2</sup>/L)

**Maximum Design** 

**-120.0 psf** (See General Limitation #9)

**Pressure:** 

MIAMI-DADE COUNTY
APPROVED

NOA No.: 11-0330.19 Expiration Date: 07/17/13 Approval Date: 06/28/12 Page 9 of 35

**Deck Type 7I:** Recover, Insulated

**Deck Description:** Steel/concrete/lwc/cwf/gypsum/wood

**System Type A(6):** One or more layers of insulation adhered with approved <u>adhesive</u>, membrane

fully adhered

All General and System Limitations apply.

One or more layers of the following insulations:

<u>Base Insulation Layer (Optional)</u> <u>Fastener Density/ft<sup>2</sup></u> <u>Fastener Type</u>

ACFoam II, H-Shield, ISO 95+GL

Minimum 1.5" thick N/A N/A

Top Insulation Layer Fastener Density/ft<sup>2</sup> Fastener Type

DensDeck, DensDeck Prime

Minimum 0.25" thick N/A N/A

Note: All insulation shall be adhered to the deck in  $\frac{3}{4}$ " – 1" wide beads 12" o.c. of OlyBond 500 Adhesive Fastener. Please refer to Roofing Application Standard RAS 117 for insulation attachment. Insulation listed as base layer only shall be used only as base layers with a second layer of approved top layer insulation installed as the final membrane substrate.

**Membrane:** GenFlex TPO or GenFlex TPO Plus, adhered to insulation using GenFlex TPO

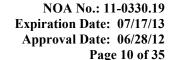
Bonding Adhesive applied to both the substrate and the bottom side of the roof

cover for a combined rate of 65 ft<sup>2</sup>/gal (1.6 m<sup>2</sup>/L)

**Maximum Design** 

**Pressure:** 

-120.0 psf (See General Limitation #9)





**Deck Type 7I:** Recover, Insulated

**Deck Description:** Steel/concrete/lwc/cwf/gypsum/wood

System Type A(7): One or more layers of insulation adhered with approved <u>adhesive</u>, membrane

fully adhered

All General and System Limitations apply.

One or more layers of the following insulations:

Base Insulation Layer Fastener Density/ft<sup>2</sup> Fastener Type

**ENRGY 3** 

Minimum 1.5" thick N/A N/A

Top Insulation Layer Fastener Density/ft<sup>2</sup> Fastener Type

DensDeck, DensDeck Prime

Minimum 0.25" thick N/A N/A

Note: All insulation shall be adhered to the deck in  $\frac{3}{4}$ " – 1" wide beads 12" o.c. of OlyBond 500 Adhesive Fastener. Please refer to Roofing Application Standard RAS 117 for insulation attachment. Insulation listed as base layer only shall be used only as base layers with a second layer of approved top layer insulation installed as the final membrane substrate.

**Membrane:** GenFlex TPO or GenFlex TPO Plus, adhered to insulation using GenFlex TPO

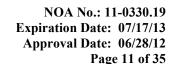
Bonding Adhesive applied to both the substrate and the bottom side of the roof

cover for a combined rate of 65 ft<sup>2</sup>/gal (1.6 m<sup>2</sup>/L)

**Maximum Design** 

**Pressure:** 

-120.0 psf (See General Limitation #9)



MIAMI-DADE COUNTY
APPROVED

**Deck Type 7I:** Recover, Insulated

**Deck Description:** Steel/concrete/lwc/cwf/gypsum/wood

**System Type A(8):** One or more layers of insulation adhered with approved <u>adhesive</u>, membrane

fully adhered

All General and System Limitations apply.

One or more layers of the following insulations:

Base Insulation Layer Fastener Density/ft<sup>2</sup> Fastener Type

ISO 95+ GL

Minimum 1.5" thick N/A N/A

<u>Top Insulation Layer</u> <u>Fastener Density/ft<sup>2</sup></u> <u>Fastener Type</u>

**Structodek High Density Fiberboard Roof Insulation** 

Minimum 0.5" thick N/A N/A

Note: All insulation shall be adhered to the deck in  $\frac{3}{4}$ " – 1" wide beads 12" o.c. of OlyBond 500 Adhesive Fastener. Please refer to Roofing Application Standard RAS 117 for insulation attachment. Insulation listed as base layer only shall be used only as base layers with a second layer of approved top layer insulation installed as the final membrane substrate.

**Membrane:** GenFlex TPO or GenFlex TPO Plus, adhered to insulation using GenFlex TPO

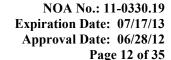
Bonding Adhesive applied to both the substrate and the bottom side of the roof

cover for a combined rate of 65 ft<sup>2</sup>/gal (1.6 m<sup>2</sup>/L)

**Maximum Design** 

**Pressure:** 

-120.0 psf (See General Limitation #9)





**Deck Type 7I:** Recover, Insulated

**Deck Description:** Steel/concrete/lwc/cwf/gypsum/wood

System Type A(9): One or more layers of insulation adhered with approved <u>adhesive</u>, membrane

fully adhered

All General and System Limitations apply.

One or more layers of the following insulations:

Base Insulation Layer Fastener Density/ft<sup>2</sup> Fastener Type

**Approved XPS Insulation Boards** 

Minimum 1.0" thick N/A N/A

Top Insulation Layer Fastener Density/ft<sup>2</sup> Fastener Type

DensDeck, DensDeck Prime

Minimum 0.25" thick N/A N/A

Note: All insulation shall be adhered to the deck in  $\frac{3}{4}$ " – 1" wide beads 12" o.c. of OlyBond 500 Adhesive Fastener. Please refer to Roofing Application Standard RAS 117 for insulation attachment. Insulation listed as base layer only shall be used only as base layers with a second layer of approved top layer insulation installed as the final membrane substrate.

**Membrane:** GenFlex TPO or GenFlex TPO Plus, adhered to insulation using GenFlex TPO

Bonding Adhesive applied to both the substrate and the bottom side of the roof

cover for a combined rate of 65 ft<sup>2</sup>/gal (1.6 m<sup>2</sup>/L)

**Maximum Design** 

-120.0 psf (See General Limitation #9)

**Pressure:** 



NOA No.: 11-0330.19 Expiration Date: 07/17/13 Approval Date: 06/28/12 Page 13 of 35

**Deck Type 7I:** Recover, Insulated

**Deck Description:** Steel/concrete/lwc/cwf/gypsum/wood

System Type A(10): One or more layers of insulation adhered with approved <u>adhesive</u>, membrane

fully adhered

## All General and System Limitations apply.

One or more layers of the following insulations:

<b>Insulation Layer</b>	Fastener Density/ft <sup>2</sup>	<b>Fastener Type</b>
ACFoam II, H-Shield, ISO 95+GL Minimum 1.5" thick	N/A	N/A
<b>Structodek High Density Fiberboard Roof Insulation</b> Minimum 0.5" thick	N/A	N/A
DensDeck, DensDeck Prime Minimum 0.25" thick	N/A	N/A

Note: All insulation shall be adhered to the deck in  $\frac{3}{4}$ " – 1" wide beads 12" o.c. of OlyBond 500 Adhesive Fastener. Please refer to Roofing Application Standard RAS 117 for insulation attachment. Insulation listed as base layer only shall be used only as base layers with a second layer of approved top layer insulation installed as the final membrane substrate.

**Membrane:** GenFlex TPO or GenFlex TPO Plus, adhered to insulation using GenFlex TPO

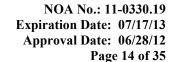
Bonding Adhesive applied to both the substrate and the bottom side of the roof

cover for a combined rate of 65 ft<sup>2</sup>/gal (1.6 m<sup>2</sup>/L)

**Maximum Design** 

**Pressure:** 

-120.0 psf (See General Limitation #9)





Single Ply, TPO **Membrane Type:** 

**Deck Type 7I:** Recover, Insulated

**Deck Description:** Steel/concrete/lwc/cwf/gypsum/wood

System Type A(11): One or more layers of insulation adhered with approved <u>adhesive</u>, membrane

fully adhered

All General and System Limitations apply.

One or more layers of the following insulations:

**Insulation Fasteners Insulation Layer Fastener** (Table 3) Density/ft<sup>2</sup> **ACFoam II, ENRGY 3** Minimum 1.5" thick N/A N/A

Note: All insulation shall be adhered to the deck in ½" to ¾" wide beads 12" o.c. of Millennium One Step Foamable Adhesive. Please refer to Roofing Application Standard RAS 117 for insulation attachment. Insulation listed as base layer only shall be used only as base layers with a second layer of approved top layer insulation installed as the final membrane substrate.

(Optional) Any UL or FM approved asphaltic vapor retarder may be installed **Vapor Retarders:** 

over the deck or the base layer of insulation

Membrane: GenFlex TPO or GenFlex TPO Plus adhered to insulation using GenFlex TPO

Bonding Adhesive applied to both the substrate and the bottom side of the roof

cover for a combined rate of 65 ft<sup>2</sup>/gal (1.6 m<sup>2</sup>/L)

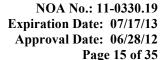
**Maximum Design** 

MIAMI-DADE COUNTY

APPROVED

Pressure:

-135.0 psf (See General Limitation #9)



**Expiration Date: 07/17/13** Approval Date: 06/28/12

**Deck Type 7I:** Recover, Insulated

**Deck Description:** Steel/concrete/lwc/cwf/gypsum/wood

**System Type A(12):** One or more layers of insulation adhered with approved <u>adhesive</u>, membrane

fully adhered

All General and System Limitations apply.

One or more layers of the following insulations:

Insulation Layer	<b>Insulation Fasteners</b>	<u>Fastener</u>
	(Table 3)	Density/ft <sup>2</sup>
ACFoam II, ENRGY 3		
Minimum 1.5" thick	N/A	N/A

Note: All insulation shall be adhered to the deck in ½" to ¾" wide beads 12" o.c. of Millennium One Step Foamable Adhesive. Please refer to Roofing Application Standard RAS 117 for insulation attachment. Insulation listed as base layer only shall be used only as base layers with a second layer of approved top layer insulation installed as the final membrane substrate.

**Vapor Retarders:** (Optional) Any UL or FM approved asphaltic vapor retarder may be installed

over the deck or the base layer of insulation

Membrane: GenFlex TPO Peel & Stick HW, self-adhered to insulation with 3" wide laps

sealed with a minimum 1.5" wide heat weld or primed with GenFlex Clear

Primer and sealed with GenFlex 3" White TPO Seam Tape

Or

GenFlex TPO Peel & Stick SA, self adhered to insulation with minimum 3"

wide laps, primed with GenFlex Clear Primer and hand rolled.

**Maximum Design** 

**Pressure:** 

**-45.0 psf** (See General Limitation #9)



NOA No.: 11-0330.19 Expiration Date: 07/17/13 Approval Date: 06/28/12 Page 16 of 35

**Deck Type 7I:** Recover, Insulated

**Deck Description:** Steel/concrete/lwc/cwf/gypsum/wood

**System Type A(13):** One or more layers of insulation adhered with approved <u>adhesive</u>, membrane

fully adhered

## All General and System Limitations apply.

One or more layers of the following insulations:

Insulation Layer	Insulation Fasteners (Table 3)	Fastener Density/ft <sup>2</sup>
ACFoam II, Multi-Max-3, ENRGY 3, H-Shield Minimum 1.5" thick	N/A	N/A
DensDeck, DensDeck Prime Minimum 0 25" thick	N/A	N/A

Note: All insulation shall be adhered to the deck in ½" to ¾" wide beads 12" o.c. of Millennium One Step Foamable Adhesive. Please refer to Roofing Application Standard RAS 117 for insulation attachment. Insulation listed as base layer only shall be used only as base layers with a second layer of approved top layer insulation installed as the final membrane substrate.

**Vapor Retarders:** (Optional) Any UL or FM approved asphaltic vapor retarder may be installed

over the deck or the base layer of insulation

**Membrane:** GenFlex TPO or GenFlex TPO Plus adhered to insulation using GenFlex TPO

Bonding Adhesive applied to both the substrate and the bottom side of the roof

cover for a combined rate of 65 ft<sup>2</sup>/gal (1.6 m<sup>2</sup>/L)

**Maximum Design** 

**Pressure:** 

-157.5 psf (See General Limitation #9)

NOA No.: 11-0330.19 Expiration Date: 07/17/13 Approval Date: 06/28/12

Page 17 of 35



**Deck Type 7I:** Recover, Insulated

**Deck Description:** Steel/concrete/lwc/cwf/gypsum/wood

System Type A(14): One or more layers of insulation adhered with approved <u>adhesive</u>, membrane

fully adhered

All General and System Limitations apply.

One or more layers of the following insulations:

Base Insulation Layer	<b>Insulation Fasteners</b>	<b>Fastener</b>
	<u>(Table 3)</u>	Density/ft <sup>2</sup>
ACFoam II, Multi-Max-3, ENRGY 3, H-Shield, ISO 95+GL		
Minimum 1.5" thick	N/A	N/A

Top Insulation Layer

Insulation Fasteners
(Table 3)

Structodek High Density Fiberboard Roof Insulation

Minimum 0.5" thick

N/A

N/A

Note: All insulation shall be adhered to the deck in ½" to ¾" wide beads 12" o.c. of Millennium One Step Foamable Adhesive. Please refer to Roofing Application Standard RAS 117 for insulation attachment. Insulation listed as base layer only shall be used only as base layers with a second layer of approved top layer insulation installed as the final membrane substrate.

Vapor Retarders: (Optional) Any UL or FM approved asphaltic vapor retarder may be installed

over the deck or the base layer of insulation

**Membrane:** GenFlex TPO or GenFlex TPO Plus adhered to insulation using GenFlex TPO

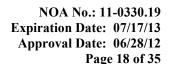
Bonding Adhesive applied to both the substrate and the bottom side of the roof

cover for a combined rate of 65 ft<sup>2</sup>/gal (1.6 m<sup>2</sup>/L)

**Maximum Design** 

**Pressure:** 

-127.5 psf (See General Limitation #9)





**Deck Type 7I:** Recover, Insulated

**Deck Description:** Concrete

**System Type A(15):** One or more layers of insulation adhered with approved <u>adhesive</u>, membrane

fully adhered

All General and System Limitations apply.

One or more layers of the following insulations:

Insulation Layer (Optional)	Fastener Density/ft <sup>2</sup>	<b>Fastener Type</b>
ACFoam II, ACFoam III, ISO 95+GL, Multi-Max FA-3		
Minimum 1.5" thick	N/A	N/A
DensDeck, DensDeck Prime		
Minimum 0.5" thick	N/A	N/A

Note: All insulation shall be adhered to the deck in 3"-3.5" wide ribbons of TITESET Roofing Adhesive, 3M Polyurethane Foam Insulation Adhesive CR-20, spaced 12" o.c. Please refer to Roofing Application Standard RAS 117 for insulation attachment. Insulation listed as base layer only shall be used only as base layers with a second layer of approved top layer insulation installed as the final membrane substrate.

**Membrane:** GenFlex TPO or GenFlex TPO Plus adhered to insulation using GenFlex TPO

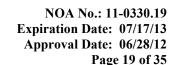
Bonding Adhesive applied to both the substrate and the bottom side of the roof

cover for a combined rate of 65 ft<sup>2</sup>/gal (1.6 m<sup>2</sup>/L)

**Maximum Design** 

**Pressure:** 

**-202.5 psf** (See General Limitation #9)





Single Ply, TPO **Membrane Type:** Deck Type 7I Recover, Insulated

**Deck Description** Steel/Concrete

System Type C(1): Membrane fully adhered over mechanically fastened insulation.

All General and System Limitations apply.

Fastener Type **Insulation Base Layer (Optional)** Fastener Density ft<sup>2</sup>

GenFlex ISO 3 (flat or tapered), ACFoam II (flat or tapered)

Minimum: 1.3" thick N/A N/A

ACFoam Composite (flat or tapered), Multi-Max FA-3, Thermaroof Composite-3

Minimum: 1.5" thick N/A N/A

Approved High Density Fiberboard, Structodek High Density Fiberboard Roof Insulation

Minimum: ½" thick N/A N/A

Fastener Density ft<sup>2</sup> **Insulation Top Layer Fastener Type** GenFlex ISO 3 or ACFoam II Minimum: 1.5" thick 1:2 See approved fasteners in table 3 Minimum: 2.0" thick 1:4 See approved fasteners in table 3 **DensDeck, DensDeck Prime** Minimum: 1/4" thick 1:1.8 See approved fasteners in table 3

Membrane: GenFlex TPO or GenFlex TPO Plus, adhered to insulation using GenFlex TPO

Bonding Adhesive applied at 30 ft<sup>2</sup>/gal (0.7 m<sup>2</sup>/L) to both the substrate and the

bottom side of the roof cover for a combined rate of 60 ft<sup>2</sup>/gal (1.5 m<sup>2</sup>/L)

**Maximum Design** 

**Pressure: -45 psf**; (See General Limitation #9)



NOA No.: 11-0330.19 **Expiration Date: 07/17/13** Approval Date: 06/28/12

Page 20 of 35

**Deck Type 7I:** Recover, Insulated

**Deck Description:** Concrete

**System Type C(2):** Membrane fully adhered over mechanically fastened insulation.

All General and System Limitations apply.

<u>Insulation Base Layer (Optional)</u> <u>Fastener Density ft<sup>2</sup></u> <u>Fastener Type</u>

**GenFlex ISO 3** 

Minimum: 1.5" thick N/A

<u>Insulation Top Layer</u> <u>Fastener Density ft<sup>2</sup></u> <u>Fastener Type</u>

**GenFlex ISO 3** 

Minimum: 1.5" thick 1:2 GenFast #14 Fasteners with plates

Membrane: GenFlex TPO Peel & Stick HW, self-adhered to insulation with 3" wide laps

sealed with a minimum 1.5" wide heat weld or primed with GenFlex Clear Primer

and sealed with GenFlex 3" White TPO Seam Tape

Or

GenFlex TPO Peel & Stick SA, self adhered to insulation with minimum 3" wide

laps, primed with GenFlex Clear Primer and hand rolled.

**Maximum Design** 

**Pressure:** -45.0 psf; (See General Limitation #9)

MIAMI-DADE COUNTY
APPROVED

NOA No.: 11-0330.19 Expiration Date: 07/17/13 Approval Date: 06/28/12 Page 21 of 35

**Deck Type 7I:** Recover, Insulated

**Deck Description:** Concrete

**System Type C(3):** Membrane fully adhered over mechanically fastened insulation.

All General and System Limitations apply.

<u>Insulation Base Layer (Optional)</u> <u>Fastener Density ft<sup>2</sup></u> <u>Fastener Type</u>

Any Approved insulation listed in Table 2

Minimum: 0.25" thick N/A

<u>Insulation Top Layer</u> <u>Fastener Density ft<sup>2</sup></u> <u>Fastener Type</u>

**Approved High Density Fiberboard** 

Minimum: 1.0" thick 1:2 GenFast #14 Fasteners with plates

Membrane: GenFlex TPO Peel & Stick HW, self-adhered to insulation with 3" wide laps

sealed with a minimum 1.5" wide heat weld or primed with GenFlex Clear Primer

and sealed with GenFlex 3" White TPO Seam Tape

Or

GenFlex TPO Peel & Stick SA, self adhered to insulation with minimum 3" wide

laps, primed with GenFlex Clear Primer and hand rolled.

**Maximum Design** 

**Pressure:** -45 psf; (See General Limitation #9)

MIAMI-DADE COUNTY
APPROVED

NOA No.: 11-0330.19 Expiration Date: 07/17/13 Approval Date: 06/28/12 Page 22 of 35

Single Ply, TPO **Membrane Type:** 

Recover, Insulated, Deck Type 7I:

**Deck Description:** Concrete

System Type C(4): Membrane fully adhered over mechanically fastened insulation.

All General and System Limitations apply.

One of the following insulations.

**Insulation Bottom Layer** Fastener Density ft<sup>2</sup> **Fastener Type** 

Any approved insulation listed in Table 2

Minimum: 0.25" thick N/A N/A

**Insulation Top Layer** Fastener Density ft<sup>2</sup> **Fastener Type** GenFlex ISO 3, ACFoam II Minimum: 1.5" thick 1:1.78 GenFast #14 Fasteners, GenFast 3" Round **Insulation Plates** GenFlex ISO 3, ACFoam II Minimum: 2.0" thick 1:1.78 GenFast #14 Fasteners, GenFast 3" Round **Insulation Plates** 

Note: All layers shall be simultaneously fastened; see top or base layer for fasteners and density. Insulation panels listed are minimum sizes and dimensions; if larger panels are used, the number of fasteners shall be increased maintaining the same fastener density. Please refer to Roofing Application Standard RAS 117 for insulation attachment.

Membrane: GenFlex TPO or GenFlex TPO Plus, adhered to insulation using GenFlex TPO

Bonding Adhesive applied to both the substrate and the bottom side of the roof

cover for a combined rate of 65 ft<sup>2</sup>/gal (1.6 m<sup>2</sup>/L)

-52.5 psf; {for 1.5" insulation} (See General Limitation #7) **Maximum Design Pressure: -60.0 psf; {for 2" insulation}** (See General Limitation #7)



NOA No.: 11-0330.19 **Expiration Date: 07/17/13** Approval Date: 06/28/12

Page 23 of 35

**Deck Type 7I:** Recover, Insulated

**Deck Description:** Concrete

**System Type C(5):** Membrane fully adhered over mechanically fastened insulation.

All General and System Limitations apply.

<u>Insulation Base Layer</u> <u>Fastener Density ft<sup>2</sup></u> <u>Fastener Type</u>

Any approved insulation listed in Table 2

Minimum: 0.25" thick N/A

<u>Insulation Top Layer</u> <u>Fastener Density ft<sup>2</sup></u> <u>Fastener Type</u>

**ACFoam III** 

Minimum: 2" thick 1:1.79 GenFast #14 Fasteners with plates

Note: All layers shall be simultaneously fastened; see top layer below for fasteners and density. Insulation panels listed are minimum sizes and dimensions; if larger panels are used, the number of fasteners shall be increased maintaining the same fastener density. Please refer to Roofing Application Standard RAS 117 for insulation attachment.

**Membrane:** GenFlex TPO Peel & Stick HW, self-adhered to insulation with 3" wide laps

sealed with a minimum 1.5" wide heat weld or primed with GenFlex Clear Primer

and sealed with GenFlex 3" White TPO Seam Tape

Or

GenFlex TPO Peel & Stick SA, self-adhered to insulation with minimum 3" wide

laps, primed with GenFlex Clear Primer and hand rolled.

**Maximum Design** 

**Pressure:** -67.5 psf; (See General Limitation #7)



NOA No.: 11-0330.19 Expiration Date: 07/17/13 Approval Date: 06/28/12 Page 24 of 35 Membrane Type: Single Ply, TPO

Deck Type 7I Recover, Insulated

**Deck Description** Steel/Concrete/Lightweight Concrete/ Cementitious Wood Fiber/Gypsum

System Type D(1): Membrane attached over preliminary fastened insulation

All General and System Limitations apply.

Insulation Layer Fastener Density ft<sup>2</sup> Fastener Type

GenFlex ISO 3 (flat or tapered), ACFoam II (flat or tapered)

Minimum: 1.3" thick N/A

ACFoam Composite (flat or tapered), Multi-Max FA-3, Thermaroof Composite-3

Minimum: 1.5" thick N/A N/A

Approved High Density Fiberboard, Structodek High Density Fiberboard Roof Insulation

Minimum: ½" thick N/A

Note: All insulation shall have preliminary attachment prior to installation of the roofing membrane at a minimum application of two fasteners per board for insulation boards having no dimension greater than 4 ft, and four fasteners for any insulation having no dimension greater than 8 ft.

**Membrane:** GenFlex TPO or GenFlex TPO Plus, attached to deck as follows:

**Fastening #1:** Minimum Grade 80 Steel Deck only: GenFlex 2-3/8" Barbed Seam Plates and

GenFlex #15 XHD Screws or #15 SPM Screws or OMG XHD Plates and OMG XHD Screws spaced at 12 in. (305 mm) o.c. within the minimum 4.5 in (114 mm) wide laps, which are spaced at 70 in. (1778 mm) o.c. and sealed with a minimum

1.5 in (38 mm) heat weld.

Maximum Design Pressure: - 45psf

**Fastening #2:** Minimum Grade 80 Steel Deck Only: GenFast #15 (WH) Fasteners and

GenFast (WH) 2-3/8" Seam Plates or GenFlex #15 XHD Screws and GenFlex 2-3/8" Barbed Seam Plates or OMG XHD Screws and XHD Plates spaced at maximum 12 in. (352 mm) o.c. within the minimum 6 in (150 mm) wide laps, which are spaced at maximum 90 in (2285 mm) o.c. and sealed with a minimum

1.75 in (45 mm) heat weld placed on the outside edge of the lap.

Maximum Design Pressure: -45 psf

**Fastening #3:** Minimum Grade 33 Steel Deck Only: GenFast #15 (WH) Fasteners and

GenFast (WH) 2-3/8" Seam Plates or GenFlex #15 XHD Screws and GenFlex 2-3/8" Barbed Seam Plates or OMG XHD Screws and XHD Plates spaced at maximum 6 in. (150 mm) o.c. within the minimum 6 in (150 mm) wide laps, which are spaced at maximum 114 in. (2895 mm) o.c. and sealed with a minimum

1.75 in (45 mm) heat weld placed on the outside edge of the lap.

Maximum Design Pressure: -45 psf



NOA No.: 11-0330.19 Expiration Date: 07/17/13 Approval Date: 06/28/12

Page 25 of 35

**Fastening #4:** 

Minimum Grade 80 Steel Deck Only: GenFast #15 (WH) Fasteners and GenFast (WH) 2-3/8" Seam Plates or OMG XHD screws and XHD Plates spaced at 12 in. (305 mm) o.c. within the minimum 5 in (127 mm) wide laps, which are spaced at 70 in (1778 mm) o.c. and sealed with a minimum 2 in (51 mm) wide heat weld placed on the outside edge of the lap.

Maximum Design Pressure: -45 psf

**Fastening #5:** 

Minimum Grade 33 Steel Deck Only: GenFast #15 (WH) Fasteners and GenFlex Polymer Batten Bar. Screws are spaced at maximum 12 in (305 mm) o.c. within the minimum 4.5 in (114 mm) wide laps, which are spaced at maximum 140.5 in (3,568 mm) o.c. and sealed with a minimum 1.5 in (40 mm) wide heat weld placed on the outside edge of the batten strip and a minimum 1.0 in (25 mm) wide heat weld placed on the inside edge of the batten strip.

Maximum Design Pressure: -45 psf

**Fastening #6:** 

Minimum Grade 80 Steel Deck Only: GenFlex #15 XHD Screws spaced max 6 in. (152 mm) o.c. through GenFlex Metal Anchor Bars. The bars and fasteners are placed within the min 4.5 in. (114 mm) wide laps, which are spaced at max 70.25 in (1784 mm) o.c. and sealed with a min. 0.75 in (19 mm) wide heat weld on the inside of the lap and a min 1 in. (25 mm) wide heat weld on the outside of the lap.

**Maximum Design Pressure: -75 psf** 

**Fastening #7:** 

**Minimum Grade 80 Steel Deck Only:** GenFlex #15 XHD Screws spaced max 12 in. (305 mm) o.c. through GenFlex Metal Anchor Bars. The bars and fasteners are placed within the min 4.5 in. (114 mm) wide laps, which are spaced at max 70.25 in (1784 mm) o.c. and sealed with a min. 0.75 in (19 mm) wide heat weld on the inside of the lap and a min 1 in. (25 mm) wide heat weld on the outside of the lap.

Maximum Design Pressure: -52.5 psf.

**Fastening #8:** 

**Minimum Grade 80 Steel Deck Only:** GenFlex #15 XHD Screws spaced max 6 in. (152 mm) o.c. through GenFlex Metal Anchor Bars. The bars and fasteners are placed within the min. 4.5 in. (114 mm) wide laps, which are spaced at max 142.5 in. (3620 mm) o.c. and sealed with a min.1 in. (25 mm) wide heat weld on the inside of the lap and a min 1 in. (25 mm) wide heat weld on the outside of the lap.

Maximum Design Pressure: -52.5 psf.

**Fastening #9:** 

**Minimum Grade 80 Steel Deck Only**: GenFast #15 (WH) Fasteners and GenFlex Polymer Batten Bar. Screws are spaced at maximum 6 in (152 mm) o.c. within the minimum 5 in (127 mm) wide laps, which are spaced at maximum 144 in (3658 mm) o.c. and sealed with a minimum 1.5 in (40 mm) wide heat weld placed on the outside edge of the batten strip.

Maximum Design Pressure: -52.5 psf.

**Fastening #10:** 

Min. 2,500 psi Concrete Deck Only: GenFast #15 (WH) Fasteners and GenFlex Polymer Batten Bar. Screws are spaced at maximum 12 in (305 mm) o.c. within the minimum 4.5 in (114 mm) wide laps, which are spaced at maximum 144 in (3658 mm) o.c. and sealed with a minimum 1.25 in (32 mm) wide heat weld placed on each side of the batten strip.

Maximum Design Pressure: -45 psf



NOA No.: 11-0330.19 Expiration Date: 07/17/13 Approval Date: 06/28/12 Page 26 of 35 Fastening #11: Min. 2,500 psi Concrete Deck Only. GenFast #15 (WH) Fasteners and

GenFlex Polymer Batten Bar. Screws are spaced at maximum 6 in (152 mm) o.c. within the minimum 5 in (127 mm) wide laps, which are spaced at maximum 144 in (3,658 mm) o.c. and sealed with a minimum 1.5 in (40 mm) wide heat

weld placed on the outside edge of the batten strip.

Maximum Design Pressure: -60 psf

**Fastening #12:** Approved Lightweight concrete Deck cast over Steel or Concrete Only:

Fasteners installed through lightweight concrete to steel deck. GenFlex TPO membrane secured with GenFlex #15 Roofgrip (WH) Fasteners spaced max 6" o.c. through the GenFlex Polymer Batten Bar. The batten bar and fasteners are placed within the min. 4.5" wide laps are spaced at max 143.5" o.c. and sealed with a min 0.75" wide heat weld on the inside of the lap and a min. 1" wide heat

weld on the outside of the lap.

**Maximum Design Pressure: -90 psf** 

**Fastening #13:** Cementitious wood Fiber or Poured Gypsum Deck Only: N.T.B Magnum

Fasteners with 2 in (51 mm) head spaced at max 6 in (1152 mm) o.c. within the minimum 4.5 in (114 mm) wide laps, which are spaced at max 57 in (1448 mm) o.c. and sealed with a minimum 1.5 in (38 mm) heat weld. Fasteners shall have

minimum 2 in (51 mm) embedment.

Maximum Design Pressure: -45 psf.

**Maximum Design** 

**Pressure:** See Fastening Options for Specific Deck Type



NOA No.: 11-0330.19 Expiration Date: 07/17/13 Approval Date: 06/28/12

Page 27 of 35

**Deck Type 7I:** Recover, Insulated

**Deck Description:** Steel

**System Type D(2):** Membrane attached over preliminary fastened insulation

All General and System Limitations apply.

**Deck:** 18-22 ga., 1.5 in (38mm) deep, ASTM A653 or A1008 Grade 80 steel deck

secured to 0.25 in (6mm) structural supports spaced a maximum 6 ft o.c. with

Buildex Teks 4 or Teks 5 fasteners spaced max. 6 in o.c.

**Barrier:** (Optional) Minimum <sup>5</sup>/<sub>8</sub>" gypsum board or <sup>1</sup>/<sub>4</sub>" DensDeck, loose laid

One or more layers of any of the following insulation:

Insulation Layer Fastener Density ft<sup>2</sup> Fastener Type

Any approve polyisocyanurate listed in Table 2

Minimum: 1.0" thick N/A

Note: All insulation shall be preliminary attachment prior to the installation of the roofing membrane at a minimum application rate of two fasteners per board for insulation boards having no dimensions greater than 4 ft., and four fasteners for any insulation having no dimension greater than 8 ft.

**Membrane:** GenFlex TPO or GenFlex TPO Plus, attached to deck as follows:

**Fastening #1:** GenFast Polymer Batten Strips and GenFast #16 Max Fasteners spaced

maximum 6 in. o.c. within min. 4.5 in. wide laps. Laps are spaced at maximum 115 in. o.c. and sealed with a minimum 1.5 in. wide heat weld on the inside and

outside edge of the lap.

Maximum Design Pressure: -52.5 psf (See General Limitation #7)

**Fastening #2:** GenFast (WH) 2-3/8" Seam Plates and #15 Roofgrip Screws spaced maximum

6 in. o.c. within minimum 6 in. wide lap. Laps are spaced at maximum 144 in. o.c. and sealed with minimum 1.75 in. wide heat weld on the outside edge of

he lap.

Maximum Design Pressure: -45.0 psf (See General Limitation #7)

**Fastening #3:** GenFast 3" Max Seam Plates and GenFast #16 Max Fasteners spaced

maximum 12 in. o.c. within minimum 6 in. wide laps. Laps are spaced

maximum 114 in. o.c. and sealed with minimum 1.75 in. wide heat weld on the

outside edge of the lap.

Maximum Design Pressure: -45.0 psf (See General Limitation #7)

**Maximum Design** 

**Pressure:** See Membrane Fastening Options Above

MIAMI-DADE COUNTY
APPROVED

NOA No.: 11-0330.19 Expiration Date: 07/17/13 Approval Date: 06/28/12 Page 28 of 35

Single Ply, TPO **Membrane Type: Deck Type 7I:** Recover, Insulated

Steel **Deck Description:** 

System Type D(3): Membrane attached over preliminary fastened insulation

All General and System Limitations apply.

(Optional) Minimum <sup>5</sup>/<sub>8</sub>" gypsum board or <sup>1</sup>/<sub>4</sub>" DensDeck, loose laid **Barrier:** 

One or more layers of any of the following insulation:

**Insulation Layer Fastener Type** 

Any approve polyisocyanurate listed in Table 2

Minimum: 1.0" thick N/A N/A

Note: All insulation shall be preliminary attachment prior to the installation of the roofing membrane at a minimum application rate of two fasteners per board for insulation boards having no dimensions greater than 4 ft., and four fasteners for any insulation having no dimension greater than 8 ft.

Membrane: GenFlex TPO or GenFlex TPO Plus, attached to deck as follows:

**Fastening #1:** GenFast 3" Max Seam Plate and GenFast #16 Max Fasteners spaced maximum

> 6 in. o.c. within minimum 6 in. wide laps. Laps are spaced maximum 144 in. o.c. and sealed with a minimum 1.75 in. wide heat weld located on the outside

edge of the lap.

Maximum Design Pressure: -45.0 psf (See General Limitation #7)

GenFast 3" Max Seam Plate and GenFast #16 Max Fasteners spaced maximum **Fastening #2:** 

> 12 in. o.c. within minimum 6 in. wide laps. Laps are spaced maximum 90 in. o.c. and sealed with a minimum 1.75 in. wide heat weld located on the outside

edge of the lap.

Maximum Design Pressure: -45.0 psf (See General Limitation #7)

**Maximum Design** 

**Pressure: See Membrane Fastening Options Above** 



NOA No.: 11-0330.19 **Expiration Date: 07/17/13** Approval Date: 06/28/12

Page 29 of 35

Membrane Type: Single Ply, TPO

Deck Type 7I: Recover, Insulated

**Deck Description:** steel

System Type D(4): Membrane attached over preliminary fastened insulation

All General and System Limitations apply.

**Deck:** 18-22 ga., 1.5 in (38mm) deep, ASTM A653 or A1008 Grade 80 steel deck

secured to 0.25 in (6mm) structural supports spaced a maximum 6 ft o.c. with

Buildex Teks 4 or Teks 5 fasteners spaced max. 6 in o.c.

**Barrier:** (Optional) Minimum <sup>5</sup>/<sub>8</sub>" gypsum board or <sup>1</sup>/<sub>4</sub>" DensDeck, loose laid

One or more layers of any of the following insulation:

<u>Insulation Layer</u> <u>Fastener Density ft<sup>2</sup></u> <u>Fastener Type</u>

Any approved polyisocyanurate listed in Table 2

Minimum: 1.0" thick N/A N/A

Note: All insulation shall be preliminary attachment prior to the installation of the roofing membrane at a minimum application rate of two fasteners per board for insulation boards having no dimensions greater than 4 ft., and four fasteners for any insulation having no dimension greater than 8 ft.

**Membrane:** GenFlex TPO or TPO Plus attached to deck as follows:

**Fastening #1:** GenFast Polymer Batten Strips and GenFast #15 (WH) Fasteners spaced

maximum 6 in. o.c. within minimum 4.5 in. wide laps. Laps are spaced

maximum 69.5 in. o.c. and sealed with a min 1.0 in. wide inside edge heat weld

and a min. 1.25 in. wide outside edge heat weld.

Maximum Design Pressure: -90.0 psf (See General Limitation #7)

**Fastening #2:** GenFast Polymer Batten Strips and GenFast #15 (WH) Fasteners spaced

maximum 6 in. o.c. within minimum 6 in. wide laps. Laps are spaced

maximum 114 in. o.c. and sealed with a min 1.0 in. wide inside edge heat weld

and a min. 1.25 in. wide outside edge heat weld.

Maximum Design Pressure: -60.0 psf (See General Limitation #7)

**Maximum Design** 

Pressure: See Membrane Fastening Options Above



NOA No.: 11-0330.19 Expiration Date: 07/17/13 Approval Date: 06/28/12 Page 30 of 35

**Deck Type7I:** Recover, Insulated

**Deck Description:** Steel

**System Type D(5):** Membrane attached over preliminary fastened insulation

All General and System Limitations apply.

**Barrier:** (Optional) Minimum <sup>5</sup>/<sub>8</sub>" gypsum board or <sup>1</sup>/<sub>4</sub>" Dens-Deck, loose laid

One or more layers of any of the following insulation:

Insulation Layer Fastener Density ft<sup>2</sup> Fastener Type

Any approve insulation listed in Table 2

Minimum: 0.25" thick N/A N/A

Note: All insulation shall be preliminary attachment prior to the installation of the roofing membrane at a minimum application rate of two fasteners per board for insulation boards having no dimensions greater than 4 ft., and four fasteners for any insulation having no dimension greater than 8 ft.

**Membrane:** Min. 0.070 thick GenFlex TPO Plus attached to deck as follows:

**Fastening #1:** GenFast Polymer Batten Strips and GenFast #15 (WH) Fasteners spaced

maximum 6 in. o.c. within min. 6 in. wide laps. Laps are spaced at maximum 69 in. o.c. and sealed with a minimum 1.0 in. wide inside edge heat weld and a

minimum 1.5 in. wide outside edge heat weld.

Maximum Design Pressure: -75.0 psf (See General Limitation #7)

**Fastening #2:** GenFast (WH) 2-3/8" Seam Plates and GenFast #15 (WH) Fasteners spaced

maximum 6 in. o.c. within minimum 6 in. wide lap. Laps are spaced at maximum 90 in. o.c. and sealed with minimum 1.5 in. wide heat weld on the outside edge of the lap. An intermediate row GenFast Polymer Batten Strips and GenFast #15 (WH) Fasteners spaced maximum 6 in. o.c. Intermediate row is centered between lap rows and covered with a 5 in. wide cover strip with

minimum 1.5 in. wide heat welds on each side.

Maximum Design Pressure: -97.5 psf (See General Limitation #7)

**Fastening #3:** GenFast (WH) 2-3/8" Seam Plates and GenFast #15 (WH) Fasteners spaced

maximum 6 in. o.c. within minimum 6 in. wide lap. Laps are spaced at maximum 69 in. o.c. and sealed with minimum 1.5 in. wide heat weld on the

outside edge of the lap.

Maximum Design Pressure: -82.5 psf (See General Limitation #7)

**Maximum Design** 

**Pressure:** See Membrane Fastening Options Above

MIAMI-DADE COUNTY
APPROVED

NOA No.: 11-0330.19 Expiration Date: 07/17/13 Approval Date: 06/28/12 Page 31 of 35 Membrane Type: Single Ply, TPO

Deck Type 71: Recover, Insulated

**Deck Description:** Steel

**System Type D(6):** Membrane attached over preliminary fastened insulation

All General and System Limitations apply.

**Barrier:** (Optional) Minimum <sup>5</sup>/<sub>8</sub>" gypsum board or <sup>1</sup>/<sub>4</sub>" DensDeck, loose laid

One or more layers of any of the following insulation:

<u>Insulation Layer</u> <u>Fastener Density ft<sup>2</sup></u> <u>Fastener Type</u>

Any approve insulation listed in Table 2

Minimum: 0.25" thick N/A

Note: All insulation shall be preliminary attachment prior to the installation of the roofing membrane at a minimum application rate of two fasteners per board for insulation boards having no dimensions greater than 4 ft., and four fasteners for any insulation having no dimension greater than 8 ft.

**Membrane:** GenFlex TPO or GenFlex TPO Plus, attached to deck as follows:

**Fastening #1:** GenFast 3" Max Seam Plates and GenFast #16 Max Fasteners spaced

maximum 6 in. o.c. within min. 6 in. wide laps. Laps are spaced at maximum 90 in. o.c. and sealed with a minimum 1.5 in. wide heat weld on outside edge.

**Maximum Design** 

**Pressure:** -67.5 psf (See General Limitation #7)



NOA No.: 11-0330.19 Expiration Date: 07/17/13 Approval Date: 06/28/12 Page 32 of 35 Membrane Type: Single Ply, TPO

Deck Type 7I: Recover, Insulated

**Deck Description:** steel

System Type D(7): Membrane attached over preliminary fastened insulation

All General and System Limitations apply.

**Deck:** 18-22 ga., 1.5 in (38mm) deep, ASTM A653 or A1008 Grade 80 steel deck

secured to 0.25 in (6mm) structural supports spaced a maximum 6 ft o.c. with

Buildex Teks 4 or Teks 5 fasteners spaced max. 6 in o.c.

**Barrier:** (Optional) Minimum <sup>5</sup>/<sub>8</sub>" gypsum board or <sup>1</sup>/<sub>4</sub>" DensDeck, loose laid

One or more layers of any of the following insulation:

<u>Insulation Layer</u> Fastener Density ft<sup>2</sup> Fastener Type

Any approved insulation listed in Table 2

Minimum: 0.25" thick N/A

Note: All insulation shall be preliminary attachment prior to the installation of the roofing membrane at a minimum application rate of two fasteners per board for insulation boards having no dimensions greater than 4 ft., and four fasteners for any insulation having no dimension greater than 8 ft.

**Membrane:** Min. 0.070 in. thick GenFlex TPO Plus attached to deck as follows:

**Fastening #1:** GenFast 3" Max Seam Plates and GenFast #16 Max Fasteners spaced

maximum 12 in. o.c. within minimum 6 in. wide lap. Laps are spaced

maximum 69.75 in. o.c. and sealed with a minimum 1.5 in. wide heat weld on

outside edge of lap.

Maximum Design Pressure: -52.5 psf (See General Limitation #7)

**Fastening #2:** GenFast (WH) 2-3/8" Seam Plate and GenFast #15 (WH) Fasteners or GenFast

3" Max Seam Plates and GenFast #16 Max Fasteners spaced maximum 6 in. o.c. within minimum 6 in. wide laps. Laps are spaced maximum 69.75 in. o.c.

and sealed with minimum 1.5 in. heat weld on outside edge of lap.

Maximum Design Pressure: -75.0 psf (See General Limitation #7)

**Fastening #3:** GenFast (WH) 2-3/8" Seam Plate and GenFast #15 (WH) Fasteners spaced

maximum 6 in. o.c. within minimum 6 in. wide laps. Laps are spaced maximum 42 in. o.c. and sealed with minimum 1.5 in. heat weld on outside

edge of lap.

Maximum Design Pressure: -45.0 psf (See General Limitation #7)

**Fastening #4:** GenFast (WH) 2-3/8" Seam Plates and GenFast #16 Max Fasteners spaced

maximum 6 in. o.c. within minimum 6 in. wide laps. Laps are spaced maximum 90 in. o.c. and sealed with minimum 1.5 in. heat weld on outside

edge of lap.

Maximum Design Pressure: -82.5 psf (See General Limitation #7)

**Maximum Design** 

Pressure: See Membrane Fastening Options Above



NOA No.: 11-0330.19 Expiration Date: 07/17/13 Approval Date: 06/28/12 Page 33 of 35 Membrane Type: Single Ply, TPO

Deck Type 7I: Recover, Insulated

**Deck Description:** steel

**System Type D(8):** Membrane attached over preliminary fastened insulation

All General and System Limitations apply.

**Deck:** 18-22 ga., 1.5 in (38mm) deep, ASTM A653 or A1008 Grade 80 steel deck

secured to 0.25 in (6mm) structural supports spaced a maximum 6 ft o.c. with

Buildex Teks 4 or Teks 5 fasteners spaced max. 6 in o.c.

**Barrier:** (Optional) Minimum <sup>5</sup>/<sub>8</sub>" gypsum board or <sup>1</sup>/<sub>4</sub>" Dens-Deck, loose laid

One or more layers of any of the following insulation:

<u>Insulation Layer</u> <u>Fastener Density ft<sup>2</sup></u> <u>Fastener Type</u>

Any approved insulation listed in Table 2

Minimum: 0.25" thick N/A

Note: All insulation shall be preliminary attachment prior to the installation of the roofing membrane at a minimum application rate of two fasteners per board for insulation boards having no dimensions greater than 4 ft., and four fasteners for any insulation having no dimension greater than 8 ft.

**Membrane:** Min. 0.045 in. thick GenFlex TPO or GenFlex TPO Plus, attached to deck as

follows:

GenFast 3" Max Seam Plates and GenFast #16 Max Fasteners spaced

maximum 6 in. o.c. within minimum 6 in. wide lap. Laps are spaced maximum 90 in. o.c. and sealed with a minimum 1.5 in. wide heat weld on outside edge of

lap.

**Maximum Design** 

**Pressure:** -67.5 psf (See General Limitation #7)



NOA No.: 11-0330.19 Expiration Date: 07/17/13 Approval Date: 06/28/12

Page 34 of 35

#### **RECOVER SYSTEM LIMITATIONS:**

All System Limitations and General Limitations shall apply. See specific deck type Notice of Acceptance for deck type System Limitations.

#### **GENERAL LIMITATIONS:**

- Fire classification is not part of this acceptance; refer to a current Approved Roofing Materials Directory for fire ratings of this product.
- Insulation may be installed in multiple layers. The first layer shall be attached in compliance with 2. Product Control Approval guidelines. All other layers shall be adhered in a full mopping of approved asphalt applied within the EVT range and at a rate of 20-40 lbs./sq., or mechanically attached using the fastening pattern of the top layer.
- All standard panel sizes are acceptable for mechanical attachment. When applied in approved asphalt, panel size shall be 4' x 4' maximum.
- An overlay and/or recovery board insulation panel is required on all applications over closed cell foam insulations when the base sheet is fully mopped. If no recovery board is used the base sheet shall be applied using spot mopping with approved asphalt, 12" diameter circles, 24" o.c.; or strip mopped 8" ribbons in three rows, one at each side lap and one down the center of the sheet allowing a continuous area of ventilation. Encircling of the strips is not acceptable. A 6" break shall be placed every 12' in each ribbon to allow cross ventilation. Asphalt application of either system shall be at a minimum rate of 12 lbs./sq.

## Note: Spot attached systems shall be limited to a maximum design pressure of -45 psf.

- Fastener spacing for insulation attachment is based on a Minimum Characteristic Force (F') value of 275 lbf., as tested in compliance with Testing Application Standard TAS 105. If the fastener value, as field-tested, are below 275 lbf. insulation attachment shall not be acceptable.
- Fastener spacing for mechanical attachment of anchor/base sheet or membrane attachment is based on a minimum fastener resistance value in conjunction with the maximum design value listed within a specific system. Should the fastener resistance be less than that required, as determined by the Building Official, a revised fastener spacing, prepared, signed and sealed by a Florida Registered Engineer, Architect, or Registered Roof Consultant may be submitted. Said revised fastener spacing shall utilize the withdrawal resistance value taken from Testing Application Standards TAS 105 and calculations in compliance with Roofing Application Standard RAS 117.
- Perimeter and corner areas shall comply with the enhanced uplift pressure requirements of these areas. Fastener densities shall be increased for both insulation and base sheet as calculated in compliance with Roofing Application Standard RAS 117 and/or RAS 137. Calculations prepared, signed and sealed by a Florida registered Professional Engineer, Registered Architect, or Registered Roof Consultant (When this limitation is specifically referred within this NOA, General Limitation #9 will not be applicable.)
- All attachment and sizing of perimeter nailers, metal profile, and/or flashing termination designs shall conform to Roofing Application Standard RAS 111 and applicable wind load requirements.
- The maximum designed pressure limitation listed shall be applicable to all roof pressure zones (i.e. field, perimeters, and corners). Neither rational analysis, nor extrapolation shall be permitted for enhanced fastening at enhanced pressure zones (i.e. perimeters, extended corners and corners). (When this limitation is specifically referred within this NOA, General Limitation #7 will not be applicable.)
- 10. All products listed herein shall have a quality assurance audit in accordance with the Florida Building Code and Rule 9N-3 of the Florida Administrative Code.

## END OF THIS ACCEPTANCE

MIAMI-DADE COUNTY APPROVED

NOA No.: 11-0330.19 **Expiration Date: 07/17/13** Approval Date: 06/28/12 Page 35 of 35