

MIAMI-DADE COUNTY PRODUCT CONTROL SECTION

11805 SW 26 Street, Room 208 Miami, Florida 33175-2474 T (786) 315-2590 F (786) 315-2599

www.miamidade.gov/economy

DEPARTMENT OF REGULATORY AND ECONOMIC RESOURCES (RER) BOARD AND CODE ADMINISTRATION DIVISION

NOTICE OF ACCEPTANCE (NOA)

PGT Industries, Inc. 1070 Technology Drive North Venice, FL 34275

SCOPE: This NOA is being issued under the applicable rules and regulations governing the use of construction materials. The documentation submitted has been reviewed and accepted by Miami-Dade County RER - Product Control Section to be used in Miami Dade County and other areas where allowed by the Authority Having Jurisdiction (AHJ).

This NOA shall not be valid after the expiration date stated below. The Miami-Dade County Product Control Section (In Miami-Dade County) and/or the AHJ (in areas other than Miami-Dade County) reserve the right to have this product or material tested for quality assurance purposes. If this product or material fails to perform in the accepted manner, the manufacturer will incur the expense of such testing and the AHJ may immediately revoke, modify, or suspend the use of such product or material within their jurisdiction. RER reserves the right to revoke this acceptance if it is determined by Miami-Dade County Product Control Section that this product or material fails to meet the requirements of the applicable building code.

This product is approved as described herein and has been designed to comply with the Florida Building Code, including the High Velocity Hurricane Zone.

DESCRIPTION: Series "SH7600A" Aluminum Single Hung Window – N.I.

APPROVAL DOCUMENT: Drawing No. **7600NOA-1**, titled "Aluminum Single Hung Install (NI)", sheets 1 through 12 of 12, dated 04/01/18, with revision A dated 03/11/20, prepared by manufacturer, signed and sealed by Anthony Lynn Miller, P.E., bearing the Miami-Dade County Product Control Revision stamp with the Notice of Acceptance number and approval date by the Miami-Dade County Product Control Section.

MISSILE IMPACT RATING: None

LABELING: Each unit shall bear a permanent label with the manufacturer's name or logo, city, state, model/series, and following statement: "Miami-Dade County Product Control Approved", unless otherwise noted herein.

RENEWAL of this NOA shall be considered after a renewal application has been filed and there has been no change in the applicable building code negatively affecting the performance of this product.

TERMINATION of this NOA will occur after the expiration date or if there has been a revision or change in the materials, use, and/or manufacture of the product or process. Misuse of this NOA as an endorsement of any product, for sales, advertising or any other purposes shall automatically terminate this NOA. Failure to comply with any section of this NOA shall be cause for termination and removal of NOA.

ADVERTISEMENT: The NOA number preceded by the words Miami-Dade County, Florida, and followed by the expiration date may be displayed in advertising literature. If any portion of the NOA is displayed, then it shall be done in its entirety.

INSPECTION: A copy of this entire NOA shall be provided to the user by the manufacturer or its distributors and shall be available for inspection at the job site at the request of the Building Official.

This NOA revises NOA # 18-0430.07 and consists of this page 1 and evidence pages E-1, E-2 and E-3, as well as approval document mentioned above.

The submitted documentation was reviewed by Carlos M. Utrera, P.E.

MIAMI-DADE COUNTY
APPROVED

Hum

NOA No. 20-0401.12 Expiration Date: August 23, 2023 Approval Date: July 30, 2020

Page 1

NOTICE OF ACCEPTANCE: EVIDENCE SUBMITTED

1. Submitted under NOA # 18-0430.07

A. DRAWINGS

- 1. Manufacturer's die drawings and sections.
- 2. Drawing No. **7600NOA-1**, titled "Aluminum Single Hung Install (NI), sheets 1 through 12 of 12, dated 04/01/18, prepared by manufacturer, signed and sealed by Anthony Lynn Miller, P.E.

B. TESTS

- 1. Test reports on: 1) Air Infiltration Test, per FBC, TAS 202-94
 - 2) Uniform Static Air Pressure Test, Loading per FBC, TAS 202-94
 - 3) Water Resistance Test, per FBC, TAS 202-94
 - 4) Large Missile Impact Test per FBC, TAS 201-94
 - 5) Cyclic Wind Pressure Loading per FBC, TAS 203-94
 - 6) Forced Entry Test, per FBC 2411.3.2.1, and TAS 202-94

along with marked-up drawings and installation diagram of an aluminum single hung window, prepared by Fenestration Testing Laboratory, Inc., Test Report No.

FTL-18-7835.1, dated 04/03/18, signed and sealed by Idalmis Ortega, P.E.

- 2. Test reports on: 1) Air Infiltration Test, per FBC, TAS 202-94
 - 2) Uniform Static Air Pressure Test, Loading per FBC, TAS 202-94
 - 3) Water Resistance Test, per FBC, TAS 202-94
 - 4) Large Missile Impact Test per FBC, TAS 201-94
 - 5) Cyclic Wind Pressure Loading per FBC, TAS 203-94
 - 6) Forced Entry Test, per FBC 2411.3.2.1, and TAS 202-94

along with marked-up drawings and installation diagram of an aluminum single hung window, prepared by Fenestration Testing Laboratory, Inc., Test Reports No.

FTL-18-7835.2, dated 05/04/18, signed and sealed by Idalmis Ortega, P.E.

C. CALCULATIONS

- 1. Anchor verification calculations and structural analysis, complying with **FBC** 6th **Edition (2017)**, dated 04/23/18, prepared by manufacturer, signed and sealed by Anthony Lynn Miller, P.E.
- 2. Glazing complies with ASTM E1300-09

Carlos M. Utrera, P.E.
Product Control Examiner
NOA No. 20-0401.12
Expiration Date: August 23, 2023

Approval Date: July 30, 2020

PGT Industries, Inc.

NOTICE OF ACCEPTANCE: EVIDENCE SUBMITTED

D. **OUALITY ASSURANCE**

Miami-Dade Department of Regulatory and Economic Resources (RER).

MATERIAL CERTIFICATIONS Ε.

1. None.

F. **STATEMENTS**

- Statement letter of conformance to FBC 6th Edition (2017), dated April 24, 2018, issued 1. by manufacturer, signed and sealed by Anthony Lynn Miller, P.E.
- 2. Statement letter of no financial interest, dated April 24, 2018, issued by manufacturer, signed and sealed by Anthony Lynn Miller, P.E.
- 3. Proposal No. 18-0005R issued by the Product Control Section, dated 01/16/18, signed by Manuel Perez, P.E

G. **OTHERS**

1. None.

> Carlos M. Utrera, P.E. **Product Control Examiner**

NOA No. 20-0401.12 **Expiration Date: August 23, 2023**

Approval Date: July 30, 2020

PGT Industries, Inc.

NOTICE OF ACCEPTANCE: EVIDENCE SUBMITTED

2. New Evidence Submitted

A. DRAWINGS

- **1.** Manufacturer's die drawings and sections.
- 2. Drawing No. **7600NOA-1**, titled "Aluminum Single Hung Install (NI)", sheets 1 through 12 of 12, dated 04/01/18, with revision A dated 03/11/20, prepared by manufacturer, signed and sealed by Anthony Lynn Miller, P.E.

B. TESTS

- 1. Test reports on: 1) Air Infiltration Test, per FBC, TAS 202-94
 - 2) Uniform Static Air Pressure Test, Loading per FBC, TAS 202-94
 - 3) Water Resistance Test, per FBC, TAS 202-94
 - 4) Large Missile Impact Test per FBC, TAS 201-94
 - 5) Cyclic Wind Pressure Loading per FBC, TAS 203-94
 - 6) Forced Entry Test, per ASTM F588 and TAS 202-94

along with marked-up drawings and installation diagram of all PGT Industries, Inc. representative units listed below and tested to qualify **Dowsil 791** and **Dowsil 983** silicones, prepared by Fenestration Testing Laboratory, Inc., Test Reports No.: **FTL-7897**, PGT PW5520 PVC Fixed Window (unit 6 in proposal), dated 09/03/14 **FTL-20-2107.1**, PGT SGD780 Aluminum Sliding Glass Door (unit 7 in proposal) **FTL-20-2107.2**, PGT CA740 Alum. Outswing Casement Window (unit 8 in proposal) **FTL-20-2107.3**, PGT PW7620A Aluminum Fixed Window (unit 9 in proposal) and **FTL-20-2107.4**, PGT PW7620A Aluminum Fixed Window (unit 10 in proposal) dated 07/13/20, all signed and sealed by Idalmis Ortega, P.E

C. CALCULATIONS

1. Anchor verification calculations and structural analysis, complying with FBC 6th Edition (2017) and FBC 7th Edition (2020), dated 03/10/20, prepared by manufacturer, signed and sealed by Anthony Lynn Miller, P.E.

D. QUALITY ASSURANCE

1. Miami- Dade Department of Regulatory and Economic Resources (RER).

E. MATERIAL CERTIFICATIONS

1. None.

Carlos M. Utrera, P.E.
Product Control Examiner
NOA No. 20-0401.12
Expiration Date: August 23, 2023

Approval Date: July 30, 2020

PGT Industries, Inc.

NOTICE OF ACCEPTANCE: EVIDENCE SUBMITTED

F. STATEMENTS

- Statement letter of conformance, complying with FBC 6th Edition (2017) and FBC 7th Edition (2020), dated March 10, 2020, issued by manufacturer, signed and sealed by Anthony Lynn Miller, P.E.
- 2. Statement letter of no financial interest, dated March 10, 2020, issued by manufacturer, signed and sealed by Anthony Lynn Miller, P.E.
- **3.** Proposal No. **19-1155 TP** issued by the Product Control Section, dated January 10, 2020, signed by Ishaq Chanda, P.E.

G. OTHERS

1. Notice of Acceptance No. **18-0430.07**, issued to PGT Industries, Inc. for their "Series "SH7600A" Aluminum Single Hung Window – N.I." approved on 08/23/18 and expiring on 08/23/23.

Carlos M. Utrera, P.E. Product Control Examiner NOA No. 20-0401.12

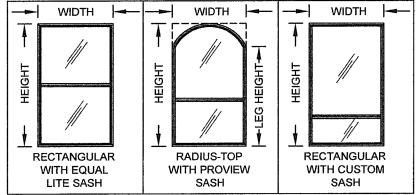
Expiration Date: August 23, 2023 Approval Date: July 30, 2020

SERIES SH7600A NON-IMPACT RESISTANT SINGLE HUNG WINDOW

- 1) THIS PRODUCT HAS BEEN DESIGNED & TESTED TO COMPLY WITH THE REQUIREMENTS OF THE FLORIDA BUILDING CODE, INCLUDING THE HIGH VELOCITY HURRICANE ZONE (HVHZ).
- 2) SHUTTERS ARE REQUIRED WHEN USED IN WIND-BORNE DEBRIS REGIONS.
- 3) FOR MASONRY APPLICATIONS IN MIAMI-DADE COUNTY, USE ONLY MIAMI-DADE COUNTY APPROVED MASONRY ANCHORS. MATERIALS USED FOR ANCHOR EVALUATIONS WERE SOUTHERN PINE, ASTM C90 CONCRETE MASONRY UNITS AND CONCRETE WITH MIN. KSI PER ANCHOR TYPE.
- 4) ALL WOOD BUCKS LESS THAN 1-1/2" THICK ARE TO BE CONSIDERED 1X INSTALLATIONS. 1X WOOD BUCKS ARE OPTIONAL IF UNIT IS INSTALLED DIRECTLY TO SUBSTRATE, WOOD BUCKS DEPICTED AS 2X ARE 1-1/2" THICK OR GREATER. 1X AND 2X BUCKS (WHEN USED) SHALL BE DESIGNED AND SECURED TO PROPERLY TRANSFER LOADS TO THE STRUCTURE. WOOD BUCK DESIGN AND INSTALLATION IS THE RESPONSIBILITY OF THE ENGINEER, (EOR) OR ARCHITECT OF RECORD, (AOR).
- 5) ANCHOR EMBEDMENT TO BASE MATERIAL SHALL BE BEYOND WALL DRESSING OR STUCCO, USE ANCHORS OF SUFFICIENT LENGTH TO ACHIEVE REQUIRED MIN. EMBEDMENT. INSTALLATION ANCHORS SHOULD BE SEALED. OVERALL SEALING/FLASHING STRATEGY FOR WATER RESISTANCE OF INSTALLATION SHALL BE DONE BY OTHERS AND IS BEYOND THE SCOPE OF THESE INSTRUCTIONS.
- 6) 1/4" MAX. SHIMS ARE REQUIRED AT EACH ANCHOR LOCATION WHERE THE PRODUCT IS NOT FLUSH TO THE SUBSTRATE. USE SHIMS CAPABLE OF TRANSFERRING APPLIED LOADS.

- A. NEGATIVE DESIGN LOADS BASED ON STRUCTURAL TESTING AND GLASS PER ASTM
- B. POSITIVE DESIGN LOADS BASED ON WATER TEST PRESSURE, STRUCTURAL TESTING AND GLASS PER ASTM E1300.
- C. DESIGN LOADS ARE BASED ON ALLOWABLE STRESS DESIGN, ASD.
- 8) THE ANCHORAGE METHODS SHOWN HAVE BEEN DESIGNED TO RESIST THE WINDLOADS CORRESPONDING TO THE REQUIRED DESIGN PRESSURE. THE 33-1/3% STRESS INCREASE HAS NOT BEEN USED IN THE DESIGN OF THIS PRODUCT. THE 1.6 LOAD DURATION FACTOR WAS USED FOR THE EVALUATION OF ANCHORS INTO WOOD. ANCHORS THAT COME INTO CONTACT WITH OTHER DISSIMILAR MATERIALS SHALL MEET THE REQUIREMENTS OF THE FLORIDA BUILDING CODE FOR CORROSION RESISTANCE.
- 9) METAL SUBSTRATE TO MEET MIN. STRENGTH AND THICKNESS REQUIREMENTS PER CURRENT FLORIDA BUILDING CODE AND TO BE REVIEWED BY THE AUTHORITY HAVING JURISDICTION.
- 10) REFERENCES: TEST REPORTS FTL 18-7835.1 & 18-7835.2; ELCO ULTRACON NOA; DEWALT/ELCO CRETEFLEX NOA; DEWALT ULTRACON + NOA; NATIONAL DESIGN SPECIFICATION FOR WOOD CONSTRUCTION, ANSI/AF&PA NDS & ALUMINUM DESIGN MANUAL
- 11) APPLICABLE EGRESS REQUIREMENTS TO BE REVIEWED BY BUILDING OFFICIAL.

FIGURE A: ALLOWABLE SASH CONFIGURATIONS AND SHAPES



ALL SHAPES WITH ALL SASH CONFIGURATIONS ARE APPROVED. SHAPES MAY BE USED BY INSCRIBING THE SHAPE IN A BLOCK AND OBTAINING DESIGN PRESSURES AND ANCHORAGE FOR THAT BLOCK SIZE FROM THE TABLES ON THE FOLLOWING SHEETS

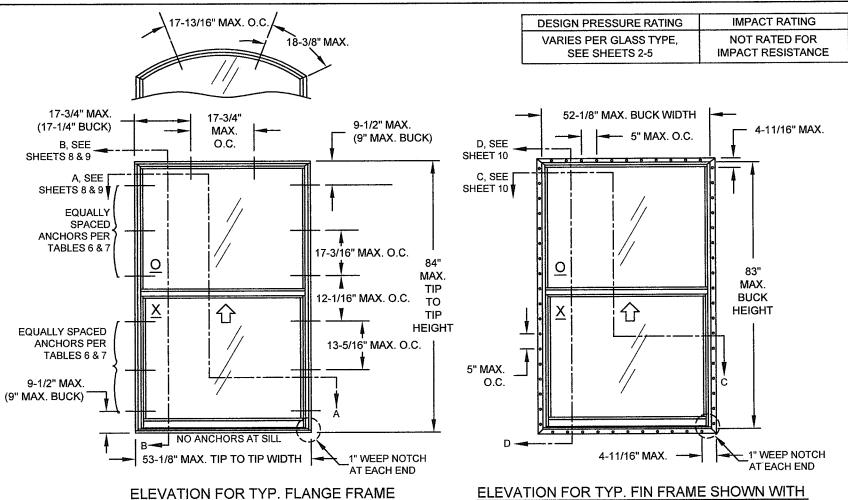


TABLE 1: ALLOWABLE GLASS TYPES

Glass Type	Description (Listed from Exterior to Interior)	DP Table #
1	1/8" Annealed	2
2	13/16" IG: 1/8" Annealed Cap, Airspace, 1/8" Annealed	3
3	3/16" Annealed	3
4	13/16" IG: 3/16" Annealed Cap, Airspace, 3/16" Annealed	4
5	1/8" Tempered	5
6	13/16" IG: 1/8" Tempered Cap, Airspace, 1/8" Tempered	5
7	3/16" Tempered	5
8	13/16" IG: 3/16" Tempered Cap, Airspace, 3/16" Tempered	5

SHOWN WITH EQUAL-LITE CONFIGURATION

GENERAL NOTES	. 1
ELEVATIONS	
DESIGN PRESSURES / GLAZING DETAILS	. 2-5
ANCHOR QUANTITIES	6-7
INSTALLATION, FLANGE	8
INSTALLATION, EQUAL LEG	9
INSTALLATION, INTEGRAL FIN	10
EXTRUSION PROFILES	
ASSEMBLY & PARTS LIST	12

EQUAL-LITE CONFIGURATION

CODES / STANDARDS USED:

- 2020 FLORIDA BUILDING CODE (FBC), 7TH EDITION
- 2017 FLORIDA BUILDING CODE (FBC), 6TH EDITION
- ASTM E1300-09
- ANSI/AF&PA NDS-2018 FOR WOOD CONSTRUCTION
- ALUMINUM DESIGN MANUAL, ADM-2015
- AISI S100-16
- AISC 360-16

USER INSTRUCTIONS:

- 1) DETERMINE THE SITE SPECIFIC, WINDOW OPENING'S DESIGN PRESSURE REQUIREMENT FROM ASCE 7.
- 2) KNOWING YOUR GLAZING OPTION (TABLE 1), WINDOW CONFIGURATION AND SIZE, DETERMINE YOUR WINDOW'S DESIGN PRESSURE FROM TABLES 2-5. IT MUST EQUAL OR EXCEED THE DESIGN PRESSURE REQUIREMENT FOR THE WINDOW OPENING OBTAINED IN STEP 1.
- 4) DETERMINE THE ANCHOR QUANTITY FROM TABLES 6 & 7.
- 5) INSTALL AS PER SHEET 8 FOR FLANGE INSTALLATION, SHEET 9 FOR EQUAL LEG INSTALLATION OR SHEET 10 FOR INTEGRAL FIN INSTALLATION.

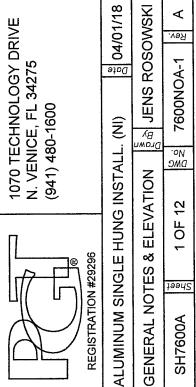
NOTE:DESIGN PRESSURE RATING DETERMINATION IS THE SAME PROCESS FOR ALL FRAME TYPES (FLANGE, INTEGRAL FIN OR EQUAL LEG/BOX)


PRODUCT REVISED as complying with the Florida Building Code NOA-No. 20-0401.12 Expiration Date 08/23/2023

Miami-Dade Product Control

A) UPDATED TO FBC 2020, REVISED ANCHOR TYPE TABLE.

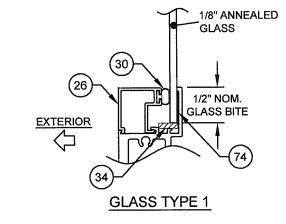
JR - 03/11/20





Series Desc. Title

TAB	LE 2:															*********			
		Bottom Sash							Desia	n Press	ure (lbs	/ft²) for	Glass 1	vpe 1					
		Description	Sash Height Range (in)								Tip to Ti								
		for Given Range	riange (iii)	1	R"	2!	5"	33	3"	3		4:	Lii	4.	5"	4	9"	53-1	1/8"
\Box	24"	Equal-lite	12.464	+80.0	-130.0	+80.0	-130.0	+80.0	-130.0	+80.0	-130.0	+80.0	-127.1	+80.0	-113.8	+80.0	-103.1	+80.0	-93.9
		Equal-lite	15.964	+80.0	-130.0	+80.0	-130.0	+80.0	-104.0	+80.0	-95.5	+80.0	-89.1	+80.0	-84.2	+80.0	-81.4	+74.8	-74.8
	31"	Standard Proview	12.994 - 15.963	+80.0	-130.0	+80.0	-127.0	+80.0	-86.9	+76.0	-76.0	+66.7	-66.7	+60.7	-60.7	+57.2	-57.2	+53.5	-53.5
		Shortest	12.464 - 12.993	+80.0	-130.0	+80.0	-124.0	+80.0	-84.0	+73.8	-73.8	+63.2	-63.2	+57.2	-57.2	+52.4	-52.4	+49.1	-49.1
[Equal-lite	19.652	+80.0	-130.0	+80.0	-124.0	+80.0	-84.0	+73.8	-73.8	+63.2	-63.2	+57.2	-57.2	+52.4	-52.4	+49.1	-49.1
		Standard Proview	15.944 - 19.651	+80.0	-130.0	+80.0	-110.0	+80.0	-80.6	+70.3	-70.3	+60.2	-60.2	+52.2	-52.2	+46.8	-46.8	+41.0	-41.0
	38-3/8"	Custom Size	15.131 - 15.943	+80.0	-130.0	+80.0	-102.0	+78.2	-78.2	+68.7	-68.7	+59.3	-59.3	+51.7	-51.7	+46.2	-46.2	+40.0	-40.0
		Custom Size	14.131 - 15.130	+80.0	-124.0	+80.0	-98.5	+77.1	-77.1	+67.4	-67.4	+58.9	-58.9	+51.5	-51.5	+46.1	~4 6.1	+39.9	-39.9
		Shortest	12.464 - 14.130	+80.0	-118.0	+80.0	-95.2	+75.4	-75.4	+66.1	-66.1	+58.5	-58.5	+51.3	-51.3	+46.1	-46.1	+40.0	-40.0
		Equal-lite	22.964	+80.0	-130.0	+80.0	-110.0	+80.0	-80.6	+70.3	-70.3	+60.2	-60.2	+52.2	-52.2	+46.8	-46.8	+41.0	-41.0
		Custom Size	20.131 - 22.963	+80.0	-124.0	+80.0	-98.5	+77.1	-77.1	+67.4	-67.4	+58.9	-58.9	+51.5	-51.5	+46.1	-46.1	+39.9	-39.9
		Standard Proview	18.594 - 20.130	+80.0	-118.0	+80.0	-95.2	+75.4	-75.4	+66.1	-66.1	+58.5	-58.5	+51.3	-51.3	+46.1	-46.1	+40.0	-40.0
	45"	Custom Size	16.131 - 18.593	+80.0	-102.0	+80.0	-85.0	+69.9	-69.9	+62.1	-62.1	+55.7	-55.7	+50.4	-50.4	+45.3	-45.3	+40.0	-40.0
		Custom Size	15.131 - 16.130	+80.0	-98.0	+80.0	-81.9	+68.1	-68.1	+60.6	-60.6	+54.6	-54.6	+49.7	-49.7	+44.8	-44.8	+39.9	-39.9
		Custom Size	14.131 - 15.130	+80.0	-95.5	+79.4	-79.4	+66.4	-66.4	+59.2	-59.2	+53.6	-53.6	+48.7	-48.7	+44.3	-44.3	+39.7	-39.7
		Shortest	12.464 - 14.130	+80.0	-89.4	+74.6	-74.6	+62.1	-62.1	+56.3	-56.3	+51.1	-51.1	+46.7	-46.7	+42.7	-42.7	+38.6	-38.6
		Equal-lite	24.964	+80.0	-130.0	+80.0	-102.0	+78.2	-78.2	+68.7	-68.7	+59.3	-59.3	+51.7	-51.7	+46.2	-46.2	+40.0	-40.0
닐		Custom Size	22.131 - 24.963	+80.0	-112.0	+80.0	-92.0	+73.5	-73.5	+64.8	-64.8	+57.9	-57.9	+51.0	-51.0	+46.0	-46.0	+40.0	-40.0
Tip to Tip Height		Standard Proview	20.194 - 22.130	+80.0	-102.0	+80.0	-85.0	+69.9	-69.9	+62.1	-62.1	+55.7	-55.7	+50.4	-50.4	+45.3	-45.3	+40.0	-40.0
핕	49"	Custom Size	18.131 - 20.193	+80.0	-95.5	+79.4	-79.4	+66.4	-66.4	+59.2	-59.2	+53.6	-53.6	+48.7	-48.7	+44.3	-44.3	+39.7	-39.7
5		Custom Size	16.131 - 18.130	+80.0	-89.4	+74.6	-74.6	+62.1	-62.1	+56.3	-56.3	+51.1	-51.1	+46.7	-46.7	+42.7	-42.7	+38.6	-38,6
<u>a</u>		Custom Size	14.131 - 16.130	+80.0	-84.6	+69.5	-69.5	+59.2	-59.2	+53.7	-53.7	+48.8	-48.8	+44.8	-44.8	+40.9	-40.9	+37.6	-37.6
-		Shortest	12.464 - 14.130	+80.0	-81.9	+64.0	-64.0	+56.4	-56.4	+51.0	-51.0	+46.6	-46.6	+42.3	-42.3	+39.4	-39.4	+36.0	-36.0
ŀ		Equal-lite	25.777	+80.0	-124.0	+80.0	-98.5	+77.1	-77.1	+67.4	-67.4	+58.9	-58.9	+51.5	-51.5	+46.1	-46.1	+39.9	-39.9
		Custom Size	24.131 - 25.776	+80.0	-112.0	+80.0	-92.0	+73.5	-73.5	+64.8	-64.8	+57.9	-57.9	+51.0	-51.0	+46.0	-46.0	+39.9	-39.9
	50-5/8"	Standard Proview	20.844 - 24.130	+80.0	-98.0	+80.0	-81.9	+68.1	-68.1	+60.6	-60.6	+54.6	-54.6	+49.7	-49.7	+44.8	-44.8	+39.9	-39.9
	00 0,0	Custom Size	19.131 - 20.843	+80.0	-92.6	+77.0	-77.0	+64.1	-64.1	+57.7	-57.7	+52.3	-52.3	+47.7	-47.7	+43.8	-43.8	+39.2	-39.2
		Custom Size	16.131 - 19.130	+80.0	-84.6	+69.5	-69.5	+59.2	-59.2	+53.7	-53.7	+48.8	-48.8	+44.8	-44.8	+40.9	-40.9	+37.6	-37.6
		Shortest	13,089* - 16,130	+80.0	-80.6	+61.7	-61.7	+55.1	-55.1	+49.8	-49.8	+45.5	-45.5	+41.3	-41.3	+38.6	-38.6	+35.1	-35,1
		Equal-lite	31.964	+80.0	-95.5	+79.4	-79.4	+66.4	-66.4	+59.2	-59.2	+53.6	-53.6	+48.7	-48.7	+44.3	-44.3	+39.7	-39.7
	63"	Custom Size	28.131 - 31.963	+80.0	-84.6	+69.5	-69.5	+59.2	-59.2	+53.7	-53.7	+48.8	-48.8	+44.8	-44.8	+40.9	-40.9	+37.6	-37.6
	00	Standard Proview	25.794 - 28.130	+80.0	-80.6	+61.7	-61.7	+55.1	-55.1	+49.8	-49.8	+45.5	-45.5	+41.3	-41.3	+38.6	-38.6	+35.1	-35.1
		Shortest	25.049* - 25.793	+80.0	-80.6	+61.7	-61.7	+55.1	-55.1	+49.8	~49.8	+45.5	-45.5	+41.3	-41.3	+38.6	-38.6	+35.1	-35.1
		Equal-lite	34.964	+80.0	-86.5	+72.2	-72.2	+60.6	-60.6	+55.0	-55,0	+49.9	-49.9	+45.8	-45.8	+41.7	-41.7	+38.1	-38.1
	69"	Custom Size	33.131 - 34.963	+80.0	-83.1	+66.7	-66.7	+57.8	-57.8	+52.1	-52.1	+47.6	-47.6	+43.5	-43.5	+40.1	-40.1	+36.8	-36.8
		Shortest	31.049* - 33.130	+80.0	-80.6	+61.7	-61.7	+55.1	-55.1	+49.8	-49.8	+45.5	-45.5	+41.3	-41.3	+38.6	-38.6	+35.1	-35,1
		Equal-lite	36.964	+80.0	-83.1	+66.7	-66.7	+57.8	-57.8	+52.1	-52.1	+47.6	-47.6	+43.5	-43.5	+40.1	-40.1	+36.8	-36.8
	73"	Custom Size	36.131 - 36.963	+80.0	-81.9	+64.0	-64.0	+56.4	-56.4	+51.0	-51.0	+46.6	-46.6	+42.3	-42.3	+39.4	-39.4	+36.0	-36.0
		Shortest	35.049* - 36.130	+80.0	-80.6	+61.7	-61.7	+55.1	-55.1	+49.8	-49.8	+45.5	-45.5	+41.3	-41.3	+38.6	-38.6	+35.1	-35.1
	76"	Tallest	38.464*	+80.0	-80.6	+61.7	-61.7	+55.1	-55.1	+49.8	-49.8	+45.5	-45.5	+41.3	-41.3	+38.6	-38.6	+35.1	-35.1



PRODUCT REVISED as complying with the Florida Building Code NOA-No. 20-0401.12


Expiration Date 08/23/2023

Miami-Dade Product Control

A) NO CHANGES THIS SHEET.

JR - 03/11/20

Oote 04/01/18 (전환) JENS ROSOWSKI 1070 TECHNOLOGY DRIVE N. VENICE, FL 34275 (941) 480-1600 Rev. 7600NOA-1 ALUMINUM SINGLE HUNG INSTALL. (NI) No. P \sim Sheet SH7600A DP TABLE Series Desc. Title



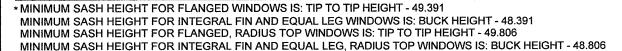
*MINIMUM SASH HEIGHT FOR FLANGED WINDOWS IS: TIP TO TIP HEIGHT - 37.536 MINIMUM SASH HEIGHT FOR INTEGRAL FIN AND EQUAL LEG WINDOWS IS: BUCK HEIGHT - 36.536

MINIMUM SASH HEIGHT FOR FLANGED, RADIUS TOP WINDOWS IS: TIP TO TIP HEIGHT - 37.951

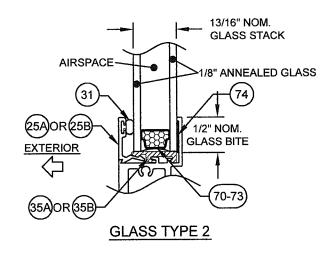
MINIMUM SASH HEIGHT FOR INTEGRAL FIN AND EQUAL LEG, RADIUS TOP WINDOWS IS: BUCK HEIGHT - 36.951

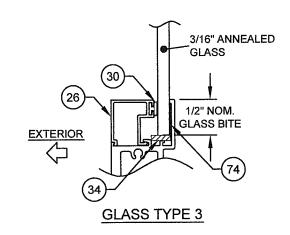
- 1) TIP TO TIP DIMENSIONS SHOWN. FOR INTEGRAL FIN AND EQUAL-LEG WINDOWS, SUBTRACT 1" FROM THE TIP TO TIP DIMENSION IN THE TABLE TO DETERMINE THE WINDOW SIZE.
- 2) FOR SIZES NOT SHOWN, ROUND UP TO THE NEXT AVAILABLE SIZE.
- 3) FOR RADIUS TOP WINDOWS, FIND THE SMALLEST WINDOW SIZE IN THE TABLE ABOVE WHICH THE RADIUS TOP WINDOW WILL COMPLETELY FIT WITHIN.
 4) WINDOWS WITH THE LOW SILL OPTION ARE LIMITED TO A MAXIMUM POSITIVE DESIGN PRESSURE OF +65 PSF. NEGATIVE DESIGN PRESSURES ARE UNAFFECTED.

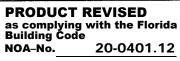
TAE	BLE 3:																		
Г		Bottom Sash						De	sign P	roccura	lhe/ft	2) for G	ace Tv	nes 2 8	. 3				
		Description	Sash Height						sign F	coourt		·	ass iy	pes z c					
		for Given Range	Range (in)	1	on .	0/	-11		211		Tip to Ti		(1)	45	- 9	49	711	53-1	1/0"
				18		2		3		3		4							
	24"	Equal-lite	12.464	+80.0	-130.0	+80.0	-130.0	+80.0	-130.0	+80.0	-130.0	+80.0	-130.0	+80.0	-130.0	+80.0	-130.0	+80.0	-124.8
		Equal-lite	15.964	+80.0	-130.0	+80.0	-130.0	+80.0	-130.0	+80.0	-130.0	+80.0	-130.0	+80.0	-121.6	+80.0	-109.6	+80.0	-99.5
	31"	Standard Proview	12.994 - 15.963	+80.0	-130,0	+80.0	-130.0	+80.0	-130.0	+80.0	-130.0	+80.0	-120.1	+80.0	-109.3	+80.0	-102.6	+80.0	-93.0
		Shortest	12.464 - 12.993	+80.0	-130.0	+80.0	-130.0	+80.0	-130.0	+80.0	-130.0	+80,0	-113.8	+80.0	-103.0	+80.0	-94.3	+80.0	-88.4
		Equal-lite	19.652	+80.0	-130.0	+80.0	-130.0	+80.0	-130.0	+80.0	-130.0	+80.0	-113.8	+80.0	-102.8	+80.0	-92.2	+80.0	-83.3
		Standard Proview	15.944 - 19.651	+80.0	-130.0	+80.0	-130.0	+80.0	-130.0	+80.0	-125.0	+80.0	-108.4	+80.0	-94.0	+80.0	-84.2	+73.8	-73.8
	38-3/8"	Custom Size	15.131 - 15.943	+80.0	-130.0	+80.0	-130.0	+80.0	-130.0	+80.0	-114.0	+80.0	-101.0	+80.0	-90.6	+80.0	-81.6	+72.0	-72.0
		Custom Size	14.131 - 15.130	+80.0	-130.0	+80.0	-130.0	+80.0	-129.0	+80.0	-110.0	+80.0	-97.7	+80.0	-87.1	+78.8	-78.8	+71.8	-71.8
		Shortest	12.464 - 14.130	+80.0	-130.0	+80.0	-130.0	+80.0	-124.0	+80.0	-107.0	+80.0	-94.8	+80.0	-84.0	+76.8	-76.8	+68.9	-68.9
		Equal-lite	22.964	+80.0	-130.0	+80.0	-130.0	+80.0	-130.0	+80.0	-121.1	+80.0	-104.4	+80.0	-91.7	+80.0	-81.8	+73.6	-73.6
		Custom Size	20.131 - 22.963	+80.0	-130.0	+80.0	-130.0	+80.0	-129.0	+80.0	-110.0	+80.0	-97.7	+80.0	-87.1	+78.3	-78.3	+70.3	-70.3
		Standard Proview	18.594 - 20.130	+80.0	-130.0	+80.0	-130.0	+80.0	-124.0	+80.0	-107.0	+80.0	-94.8	+80.0	-84.0	+76.8	-76.8	+68.9	-68.9
	45"	Custom Size	16.131 - 18.593	+80.0	-130.0	+80.0	-130.0	+80.0	-112.0	+80.0	-99.1	+80.0	-87.5	+79.2	-79.2	+72.0	-72.0	+62.5	-62.5
		Custom Size	15.131 - 16.130	+80.0	-130.0	+80.0	-130.0	+80.0	-109.0	+80.0	-96.7	+80.0	-85.4	+78.0	-78.0	+70.8	-70.8	+61.5 +60.6	-61.5 -60.6
		Custom Size	14.131 - 15.130	+80.0	-130.0	+80.0	-130.0	+80.0	-105.0	+80.0	-94.5	+80.0	-83.5	+76.8	-76.8	+69.7	-69.7		
		Shortest	12.464 - 14.130	+80.0	-130.0	+80.0	-127.0	+80.0	-99.8	+80.0	-90.7	+80.0	-81.2	+74.8	-74.8	+67.7	-67.7	+59.6	-59.6
		Equal-lite	24.964	+80.0	-130.0	+80.0	-130.0	+80.0	-130.0	+80.0	-114.0	+80.0	-99.1	+80.0	-86.7	+77.0	-77.0	+69.1	-69.1
		Custom Size	22.131 - 24.963	+80.0	-130.0	+80.0	-130.0	+80.0	-120.0	+80.0	-104.0	+80.0	-92,2	+80.0	-82.1	+74.2	-74.2	+66.3 +62.5	-66.3
		Standard Proview	20.194 - 22.130	+80.0	-130.0	+80.0	-130.0	+80.0	-112.0	+80.0	-99.1	+80.0	-87.5	+79.2	-79.2	+72.0	-72.0		-62.5
	49"	Custom Size	18.131 - 20.193	+80.0	-130.0	+80.0	-130.0	+80.0	-105.0	+80.0	-94.5	+80.0	-83.5	+76.8	-76.8 -74.8	+69.7	-69.7 -67.7	+60.6 +59.6	-60.6 -59.6
		Custom Size	16.131 - 18.130	+80.0	-130.0	+80.0	-127.0	+80.0	-99.8	+80.0	-90.7	+80.0	-81.2	+74.8	-72.9		-65.8	+58.7	-59.6
		Custom Size	14.131 - 16.130	+80.0	-130.0	+80.0	-120.0	+80.0	-94.5	+80.0	-87.3	+79.0	-79.0	+72.9	ļ	+65.8	-64.2	+57.6	-57.6
를		Shortest	12.464 - 14.130	+80.0	-130.0	+80.0	-112.0	+80.0	-89.1	+80.0	-82.3	+76.9	-76.9	+70.5	-70.5	+64.2		+67.5	-57.5 -67.5
Height		Equal-lite	25.777	+80.0	-130.0	+80.0	-130.0	+80.0	-129.0	+80.0	-110.0	+80.0	-97.2	+80.0	-84.9	+75.4	-75.4	+66.0	-66.0
글		Custom Size	24.131 - 25.776	+80.0	-130.0	+80.0	-130.0	+80.0	-120.0	+80.0	-104.0	+80.0	-92.2	+80.0	-82.1	+73.8 +70.8	-73.8 -70.8	+61.5	-61.5
12		Standard Proview	20.844 - 24.130	+80.0	-130.0	+80.0	-130.0	+80.0	-109.0	+80.0	-96.7	+80.0	-85.4	+78.0	-78.0	+69.7	-69.7	+60.6	-60.6
유	50-5/8"	Custom Size	20.131 - 20.843	+80.0	-130.0	+80.0	-130.0	+80.0	-105.0	+80.0	-94.5	+80.0	-83.5 -81.2	+76.8 +74.8	-76.8 -74.8	+67.7	-67.7	+59.6	-59.6
		Custom Size	18.131 - 20.130	+80.0	-130.0	+80.0	-127.0	+80.0	-99.8	+80.0	-90.7	+80.0	ļ	+72.9	-74.0	+65.8	-65.8	+58.7	-58.7
		Custom Size	16.131 - 18.130	+80.0	-130.0	+80.0	-120.0	+80.0	-94.5	+80.0	-87.3	+79.0	-79.0 -76.9	+72.9	-70.5	+64.2	-64.2	+57.6	-57.6
		Custom Size	14.131 - 16.130	+80.0	-130.0	+80.0	-112.0	+80.0	-89.1	+80.0	-82.3	+76.9					-63.5	+57.0	-57.0
1		Shortest	12.464 - 14.130	+80.0	-130.0	+80.0	-108.0	+80.0	-86.4	+80.0	-80.6	+75.8	-75.8	+69.3	-69.3	+63.5		+57.0	-57.0 -58.6
		Equal-lite	31.964	+80.0	-130.0	+80.0	-130.0	+80.0	-105.0	+80.0	-94.5	+80.0 +79.0	-83.5 -79.0	+75.4 +72.9	-75.4 -72.9	+66.1	-66.1 -64.1	+56.7	-56.7
		Custom Size	28.131 - 31.963	+80.0	-130.0	+80.0	-120.0	+80.0	-94.5	+80.0	-87.3		-75.8	+69.3	-69.3	+63.5	-63.5	+57.0	-57.0
		Standard Proview	25.794 - 28.130	+80.0	-130.0 -130.0	+80.0	-108.0 -105.0	+80.0	-86.4 -83.5	+80.0 +79.0	-80.6 -79.0	+75.8 +74.8	-75.8 -74.8	+68.2	-68.2	+62.3	-62.3	+56.5	-57.0 -56.5
	63"	Custom Size	24.131 - 25.793	+80.0			 	+80.0	-83.5	+79.0	-75.9	+71.4	-71.4	+65.9	-65.9	+60.6	-60.6	+55.4	-55.4
	63"	Custom Size	22.131 <i>-</i> 24.130 20.131 <i>-</i> 22.130	+80.0 +80.0	-130.0 -130.0	+80.0	-99.8 -93.4	+76.8	-80.2 -76.8	+75.9	-72.9	+68.2	-68.2	+63.8	-63.8	+58.9	-58.9	+54.0	-54.0
		Custom Size Custom Size	18.131 - 20.130	+80.0	-130.0	+80.0	-88.6	+73.4	-73.4	+69.5	-69.5	+65.1	-65.1	+61.1	-61.1	+57.3	-57.3	+52.1	-52.1
		Custom Size	16.131 - 20.130	+80.0	-129.1	+80.0	-83.7	+69.7	-69.7	+65.8	-65.8	+62.3	-62.3	+58.9	-58.9	+55.7	-55.7	+50.8	-50.8
	l	Shortest	13.194* - 16.130	+80.0	-125.5	+75.8	-75.8	+63.7	-63.7	+61.1	-61.1	+58.9	-58.9	+55.9	-55.9	+52.3	-52.3	+48.6	-48.6
		Equal-lite	38.464	+80.0	-130.0	+80.0	-108.0	+80.0	-86.4	+80.0	-80.6	+75.8	-75.8	+69.3	-69.3	+60.7	-60.7	+53.2	-53.2
		Custom Size	36.131 - 38.463	+80.0	-130.0	+80.0	-102.0	+80.0	-81.8	+77.4	-77.4	+73.1	-73.1	+67.0	-67.0	+60.0	-60.0	+52.5	-52.5
		Custom Size	34.131 - 36.130	+80.0	-130.0	+80.0	-96.7	+78.5	-78.5	+74.4	-74.4	+69.8	-69.8	+64.8	-64.8	+59.7	-59.7	+52.7	-52.7
	76"	Standard Proview	30.994 - 34.130	+80.0	-130.0	+80.0	-88.6	+73.4	-73.4	+69.5	-69.5	+65.1	-65.1	+61.1	-61.1	+57.3	-57.3	+52.1	-52.1
	۱ ' ا	Custom Size	30.131 - 30.993	+80.0	-130.0	+80.0	-86.2	+71.6	-71.6	+67.7	-67.7	+63.6	-63.6	+60.0	-60.0	+56.5	-56.5	+51.4	-51.4
		Custom Size	28.131 - 30.130	+80.0	-127.8	+80.0	-81.0	+67.8	-67.8	+64.0	-64.0	+61.4	-61.4	+57.9	-57.9	+54.5	-54.5	+50.1	-50.1
		Shortest	26.194* - 28.130	+80.0	-125.5	+75.8	-75.8	+63.7	-63.7	+61.1	-61.1	+58.9	-58.9	+55.9	-55.9	+52.3	-52.3	+48.6	-48.6
		Equal-lite	42.464	+80.0	-130.0	+80.0	-96.7	+78.5	-78.5	+74.4	-74.4	+69.8	-69.8	+64.8	-64.8	+58.9	-58.9	+51.1	-51.1
	84"	Custom Size	38.131 - 42.463	+80.0	-130.0	+80.0	-86.2	+71.6	-71.6	+67.7	-67.7	+63.6	-63.6	+60.0	-60.0	+56.5	-56.5	+50.4	-50.4
	ا ا	Standard Proview	34.194* - 38.130	+80.0	-125.5	+75.8	-75.8	+63.7	-63.7	+61.1	-61.1	+58.9	-58.9	+55.9	-55.9	+52.3	-52.3	+48.6	-48.6
L	l	<u> </u>	34.194 - 30.130	<u> </u>	 							1 .00.0	00.0	1 30,0	1 00.0		1 020		



- 1) TIP TO TIP DIMENSIONS SHOWN. FOR INTEGRAL FIN AND EQUAL-LEG WINDOWS, SUBTRACT 1" FROM THE TIP TO TIP DIMENSION IN THE TABLE TO DETERMINE THE WINDOW SIZE.
- 2) FOR SIZES NOT SHOWN, ROUND UP TO THE NEXT AVAILABLE SIZE.
- 3) FOR RADIUS TOP WINDOWS, FIND THE SMALLEST WINDOW SIZE IN THE TABLE ABOVE WHICH THE RADIUS TOP WINDOW WILL COMPLETELY FIT WITHIN.
- 4) WINDOWS WITH THE LOW SILL OPTION ARE LIMITED TO A MAXIMUM POSITIVE DESIGN PRESSURE OF +65 PSF. NEGATIVE DESIGN PRESSURES ARE UNAFFECTED.

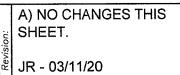


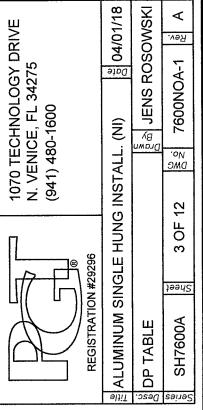





Expiration Date 08/23/2023

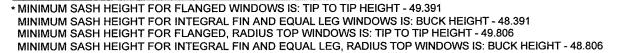
By Miami-Dade Product Control

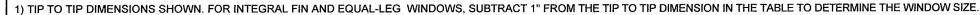






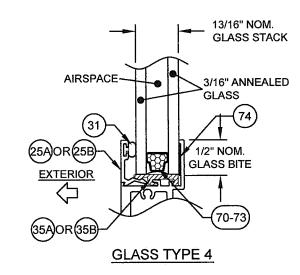
TAI	3LE 4:																		
		Bottom Sash							Design	Droce	ura (lhs	/ft²\ for	Glass	Type 4					
		Description	Sash Height						Design	111033	Tip to Ti	<u>.</u>	<u> </u>	турст					
ŀ		for Given Range	Range (in)	18	D41	2:	5"	3.	3"	3		p vviditi	1"	4	5"	49	יים	53-	1/8"
	24"	Equal-lite	12.464	+80.0	-130.0	+80.0	-130.0	+80.0	-130.0	+80.0	-130.0	+80.0	-130.0	+80.0	-130.0	+80.0	-130.0	+80.0	-130.0
	24		15.964	+80.0	-130.0	+80.0	-130.0	+80.0	-130.0	+80.0	-130.0	+80.0	-130.0	+80.0	-130.0	+80.0	-130.0	+80.0	-130.0
	31"	Equal-lite Standard Proview	12.994 - 15.963	+80.0	-130.0	+80.0	-130.0	+80.0	-130.0	+80.0	-130.0	+80.0	-130.0	+80.0	-130.0	+80.0	-130.0	+80.0	-130.0
	31	Shortest Shortest	12.464 - 12.993	+80.0	-130.0	+80.0	-130.0	+80.0	-130.0	+80.0	-130.0	+80.0	-130.0	+80.0	-130.0	+80.0	-130.0	+80.0	-130.0
		Equal-lite	19.652	+80.0	-130.0	+80.0	-130.0	+80.0	-130.0	+80.0	-130.0	+80.0	-130.0	+80.0	-130.0	+80.0	-130.0	+80.0	-130.0
		Standard Proview	15.944 - 19.651	+80.0	-130.0	+80.0	-130.0	+80.0	-130.0	+80.0	-130.0	+80.0	-130.0	+80.0	-130.0	+80.0	-122.0	+80.0	-112.0
	38-3/8"	Custom Size	15.131 - 15.943	+80.0	-130.0	+80.0	-130.0	+80.0	-130.0	+80.0	-130.0	+80.0	-130.0	+80.0	-130.0	+80.0	-130.0	+80.0	-130.0
	00 0/0	Custom Size	14.131 - 15.130	+80.0	-130.0	+80.0	-130.0	+80.0	-130.0	+80.0	-130.0	+80.0	-130.0	+80.0	-130.0	+80.0	-130.0	+80.0	-129.6
		Shortest	12.464 - 14.130	+80.0	-130.0	+80.0	-130.0	+80.0	-130.0	+80.0	-130.0	+80.0	-130.0	+80.0	-130.0	+80.0	-130.0	+80.0	-124.0
		Equal-lite	22.964	+80.0	-130.0	+80.0	-130.0	+80.0	-130.0	+80.0	-130.0	+80.0	-130.0	+80.0	-130.0	+80.0	-130.0	+80.0	-117.7
		Custom Size	20.131 - 22.963	+80.0	-130.0	+80.0	-130.0	+80.0	-130.0	+80.0	-130.0	+80.0	-130.0	+80.0	-130.0	+80.0	-125.3	+80.0	-112.5
		Standard Proview	18.594 - 20.130	+80.0	-130.0	+80.0	-130.0	+80.0	-130.0	+80.0	-130.0	+80.0	-130.0	+80.0	-130.0	+80.0	-129.1	+80.0	-116.0
	45"	Custom Size	16.131 - 18.593	+80.0	-130.0	+80.0	-130.0	+80.0	-130.0	+80.0	-130.0	+80.0	-130.0	+80.0	-130.0	+80.0	-126.0	+80.0	-112.5
		Custom Size	15.131 - 16.130	+80.0	-130.0	+80.0	-130.0	+80.0	-130.0	+80.0	-130.0	+80.0	-130.0	+80.0	-130.0	+80.0	-127.4	+80.0	-110.7
		Custom Size	14.131 - 15.130	+80.0	-130.0	+80.0	-130.0	+80.0	-130.0	+80.0	-130.0	+80.0	-130.0	+80.0	-130.0	+80.0	-125.5	+80.0	-109.1
	İ	Shortest	12.464 - 14.130	+80.0	-130.0	+80.0	-130.0	+80.0	-130.0	+80.0	-130.0	+80.0	-130.0	+80.0	-130.0	+80.0	-121.9	+80.0	-107.3
	<u> </u>	Equal-lite	24.964	+80.0	-130.0	+80.0	-130.0	+80.0	-130.0	+80.0	-130.0	+80.0	-130.0	+80.0	-130.0	+80.0	-123.3	+80.0	-110.6
	ŀ	Custom Size	22.131 - 24.963	+80.0	-130.0	+80.0	-130.0	+80.0	-130.0	+80.0	-130.0	+80.0	-130.0	+80.0	-130.0	+80.0	-118.7	+80.0	-106.3
		Standard Proview	20.194 - 22.130	+80.0	-130.0	+80.0	-130.0	+80.0	-130.0	+80.0	-130.0	+80.0	-130.0	+80.0	-130.0	+80.0	-121.3	+80.0	-108.6
	49"	Custom Size	18.131 - 20.193	+80.0	-130.0	+80.0	-130.0	+80.0	-130.0	+80.0	-130.0	+80.0	-130.0	+80.0	-130.0	+80.0	-120.8	+80.0	-108.1
		Custom Size	16.131 - 18.130	+80.0	-130.0	+80.0	-130.0	+80.0	-130.0	+80.0	-130.0	+80.0	-130.0	+80.0	-130.0	+80.0	-121.9	+80.0	-107.3
		Custom Size	14.131 - 16.130	+80.0	-130.0	+80.0	-130.0	+80.0	-130.0	+80.0	-130.0	+80.0	-130.0	+80.0	-130.0	+80.0	-118.4	+80.0	-105.7
٠,		Shortest	12.464 - 14.130	+80.0	-130.0	+80.0	-130.0	+80.0	-130.0	+80.0	-130.0	+80.0	-130.0	+80.0	-126.9	+80.0	-115.6	+80.0	-103.7
to Tip Height		Equal-lite	25.777	+80.0	-130.0	+80.0	-130.0	+80.0	-130.0	+80.0	-130.0	+80.0	-130.0	+80.0	-130.0	+80.0	-120.6	+80.0	-108.1
Ī		Custom Size	24.131 - 25.776	+80.0	-130.0	+80.0	-130.0	+80.0	-130.0	+80.0	-130.0	+80.0	-130.0	+80.0	-130.0	+80.0	-118.1	+80.0	-105.7
E		Standard Proview	20.844 - 24.130	+80.0	-130.0	+80.0	-130.0	+80.0	-130.0	+80.0	-130.0	+80.0	-130.0	+80.0	-130.0	+80.0	-116.7	+80.0	-104.3
Tip t	50-5/8"	Custom Size	20.131 - 20.843	+80.0	-130.0	+80.0	-130.0	+80.0	-130.0	+80.0	-130.0	+80.0	-130.0	+80.0	-130.0	+80.0	-120.1	+80.0	-107.4
-	50-5/6	Custom Size	18.131 - 20.130	+80.0	-130.0	+80.0	-130.0	+80.0	-130.0	+80.0	-130.0	+80.0	-130.0	+80.0	-130.0	+80.0	-119.8	+80.0	-107.0
		Custom Size	16.131 - 18.130	+80.0	-130.0	+80.0	-130.0	+80.0	-130.0	+80.0	-130.0	+80.0	-130.0	+80.0	-130.0	+80.0	-118.4	+80.0	-105.7
		Custom Size	14.131 - 16.130	+80.0	-130.0	+80.0	-130.0	+80.0	-130.0	+80.0	-130.0	+80.0	-130.0	+80.0	-126.9	+80.0	-115.6	+80.0	-103.7
		Shortest	12.464 - 14.130	+80.0	-130.0	+80.0	-130.0	+80.0	-130.0	+80.0	-130.0	+80.0	-130.0	+80.0	-124.7	+80.0	-114.3	+80.0	-102.6
1		Equal-lite	31.964	+80.0	-130.0	+80.0	-130.0	+80.0	-130.0	+80.0	-130.0	+80.0	-130.0	+80.0	-120.6	+80.0	-105.7	+76.2	-93.8
		Custom Size	28.131 - 31.963	+80.0	-130.0	+80.0	-130.0	+80.0	-130.0	+80.0	-130.0	+80.0	-130.0	+80.0	-117.5	+80.0	-102.6	+73.7	-90.8
1		Standard Proview	25.794 - 28.130	+80.0	-130.0	+80.0	-130.0	+80.0	-130.0	+80.0	-130.0	+80.0	-130.0	+80.0	-119.8	+80.0	-104.6	+75.2	-92.6
		Custom Size	24.131 - 25.793	+80.0	-130.0	+80.0	-130.0	+80.0	-130.0	+80.0	-130.0	+80.0	-130.0	+80.0	-121.8	+80.0	-106.3	+76.4	-94.0
	63"	Custom Size	22.131 - 24.130	+80.0	-130.0	+80.0	-130.0	+80.0	-130.0	+80.0	-130.0	+80.0	-128.5	+80.0	-118.6	+80.0	-107.4	+77.0	-94.8
-		Custom Size	20.131 - 22.130	+80.0	-130.0	+80.0	-130.0	+80.0	-130.0	+80.0	-130.0	+80.0	-122.8	+80.0	-114.8	+80.0	-106.0	+78.3	-96.3
	j	Custom Size	18.131 - 20.130	+80.0	-130.0	+80.0	-130.0	+80.0	-130.0	+80.0	-125.1	+80.0	-117.2	+80.0	-110.0	+80.0	-103.1	+79.9	-93.8
		Custom Size	16.131 - 18.130	+80.0	-130.0	+80.0	-130.0	+80.0	-125.5	+80.0	-118.4	+80.0	-112.1	+80.0	-106.0	+80.0	-100.3	+80.0	-91.4
		Shortest	13.194* - 16.130	+80.0	-130.0	+80.0	-130.0	+80.0	-114.7	+80.0	-110.0	+80.0	-106.0	+80.0	-100.6	+80.0	-94.1	+80.0	-87.8
		Equal-lite	38.464	+80.0	-130.0	+80.0	-130.0	+80.0	-130.0	+80.0	-130.0	+80.0	-130.0	+80.0	-112.5	+78.9	-97.1	+69.1	-85.1
		Custom Size	36.131 - 38.463	+80.0	-130.0	+80.0	-130.0	+80.0	-130.0	+80.0	-130.0	+80.0	-130.0	+80.0	-111.7	+78.1	-96.1	+68.2	-84.0
	701	Custom Size	34.131 - 36.130	+80.0	-130.0	+80.0	-130.0	+80.0	-130.0	+80.0	-130.0	+80.0	-125.6	+80.0	-112.1	+78.4	-96.5	+68.5	-84.4
	76"	Standard Proview	30.994 - 34.130	+80.0	-130.0	+80.0	-130.0	+80.0	-130.0	+80.0	-125.1	+80.0	-117.2	+80.0	-110.0	+78.7	-96.9	+68.7	-84.5 -86.4
		Custom Size	30.131 - 30.993	+80.0	-130.0	+80.0	-130.0	+80.0	-128.9 -122.0	+80.0	-121.9 -115.2	+80.0	-114.5 -110.5	+80.0	-108.0 -104.2	+80.0	-99.0 -98.1	+70.2 +70.4	-86.6
		Custom Size	28.131 - 30.130	+80.0	-130.0	+80.0	-130.0	+80.0		+80.0		+80.0	-110.5	 	ļ		-98.1 -94.1	+70.4	-87.8
		Shortest Equal lite	26.194* - 28.130	+80.0	-130.0	+80.0	-130.0	+80.0	-114.7	+80.0	-110.0 -130.0	+80.0	-106.0	+80.0	-100.6 -110.4	+80.0	-94.1 -94.2	+66.5	-81.8
	84"	Equal-lite	42.464	+80.0	-130.0 -130.0	+80.0	-130.0 -130.0	+80.0	-130.0 -128.9	+80.0 +80.0	-130.0	+80.0	-125.6	+80.0	-108.0	+75.8	-94.2	+65.5	-80.6
	04	Custom Size	38.131 - 42.463	+80.0	-130.0	+80.0	-130.0	+80.0	-120.9	+80.0	-121.9	+80.0	-106.0	+80.0	-100.6	+76.8	-93.3	+66.3	-81.6
	L	Standard Proview	34.194* - 38.130		<u> </u>	<u> </u>	1	L		+0∪.∪	-110.0	+00.0	-100.0	1 00.0	-100.6	170.0	-34.1	1.00.3	-01.0





2) FOR SIZES NOT SHOWN, ROUND UP TO THE NEXT AVAILABLE SIZE.

3) FOR RADIUS TOP WINDOWS, FIND THE SMALLEST WINDOW SIZE IN THE TABLE ABOVE WHICH THE RADIUS TOP WINDOW WILL COMPLETELY FIT WITHIN.
4) WINDOWS WITH THE LOW SILL OPTION ARE LIMITED TO A MAXIMUM POSITIVE DESIGN PRESSURE OF +65 PSF. NEGATIVE DESIGN PRESSURES ARE UNAFFECTED.



PRODUCT REVISED as complying with the Florida Building Code

NOA-No.

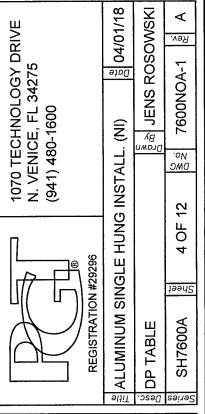
Expiration Date 08/23/2023


20-0401.12

Miami-Dade Product Control

A) NO CHANGES THIS SHEET.

JR - 03/11/20





TA	BLE 5:																		
		Bottom Sash						Г	esian l	Pressu	re (lhs/i	ft ²) for (Blass Ty	nes 5-	R				
		Description	Sash Height						, coigii i	10000		p Width	3,400 1	, poo o					
		for Given Range	Range (in)	18	D# 1	2	=11	3:	241	37	_ •	p vvidiri	1"	4!	511	49	ייי	53-1	1/8"
	I 641	pm 1 114	40.404				****		-130.0		-130.0	+80.0	-130.0	+80.0	-130.0	+80.0	-130.0	+80.0	-130.0
	24"	Equal-lite	12.464	+80.0	-130.0	+80.0	-130.0	+80.0		+80.0	-130.0	+80.0	-130.0	+80.0	-130.0	+80.0	-130.0	+80.0	-130.0
	24"	Equal-lite	15.964	+80.0	-130.0	+80.0	-130.0 -130.0	+80.0 +80.0	-130.0 -130.0	+80.0	-130.0	+80.0	-130.0	+80.0	-130.0	+80.0	-130.0	+80.0	-130.0
	31"	Standard Proview	12.994 - 15.963	+80.0	-130.0	+80.0									-130.0	+80.0	-130.0	+80.0	-130.0
- 1		Shortest	12.464 - 12.993	+80.0	-130.0	+80.0	-130.0	+80.0	-130.0	+80.0	-130.0	+80.0	-130.0	+80.0 +80.0	-130.0	+80.0	-130.0	+80.0	-130.0
1		Equal-lite	19.652	+80.0	-130.0	+80.0	-130.0	+80.0	-130.0	+80.0	-130.0 -130.0	+80.0	-130.0 -130.0	+80.0	-130.0	+80.0	-122.0	+80.0	-112.0
	00.0(0)	Standard Proview	15.944 - 19.651	+80.0	-130.0	+80.0	-130.0 -130.0	+80.0 +80.0	-130.0 -130.0	+80.0 +80.0	-130.0	+80.0	-130.0	+80.0	-130.0	+80.0	-130.0	+80.0	-130.0
	38-3/8"	Custom Size	15.131 - 15.943 14.131 - 15.130	+80.0	-130.0 -130.0	+80.0 +80.0	-130.0	+80.0	-130.0	+80.0	-130.0	+80.0	-130.0	+80.0	-130.0	+80.0	-130.0	+80.0	-130.0
		Custom Size							-130.0	+80.0	-130.0	+80.0	-130.0	+80.0	-130.0	+80.0	-130.0	+80.0	-130.0
		Shortest	12.464 - 14.130	+80.0	-130.0	+80.0	-130.0	+80.0	-130.0	+80.0	-130.0	+80.0	-130.0	+80.0	-130.0	+80.0	-130.0	+80.0	-117.7
		Equal-lite	22.964	+80.0	-130.0	+80.0	-130.0	+80.0	-130.0	+80.0	-130.0	+80.0	-130.0	+80.0	-130.0	+80.0	-125.3	+80.0	-112.5
		Custom Size	20.131 - 22.963	+80.0	-130.0 -130.0	+80.0 +80.0	-130.0 -130.0	+80.0	-130.0	+80.0	-130.0	+80.0	-130.0	+80.0	-130.0	+80.0	-129.1	+80.0	-116.0
	450	Standard Proview	18.594 - 20.130	+80.0	-130.0		-130.0	+80.0	-130.0	+80.0	-130.0	+80.0	-130.0	+80.0	-130.0	+80.0	-126.0	+80.0	-113.7
į	45"	Custom Size	16.131 - 18.593	+80.0	-130.0	+80.0	-130.0	+80.0	-130.0	+80.0	-130.0	+80.0	-130.0	+80.0	-130.0	+80.0	-130.0	+80.0	-118.6
		Custom Size	15.131 - 16.130 14.131 - 15.130	+80.0	-130.0	+80.0	-130.0	+80.0	-130.0	+80.0	-130.0	+80.0	-130.0	+80.0	-130.0	+80.0	-130.0	+80.0	-119.5
	l	Custom Size		+80.0					-130.0	+80.0	-130.0	+80.0	-130.0	+80.0	-130.0	+80.0	-130.0	+80.0	-119.7
	<u> </u>	Shortest	12.464 - 14.130	+80.0	-130.0	+80.0	-130.0	+80.0		+80.0	-130.0	+80.0	-130.0	+80.0	-130.0	+80.0	-123.3	+80.0	-110.6
	1	Equal-lite	24.964 22.131 - 24.963	+80.0	-130.0 -130.0	+80.0 +80.0	-130.0 -130.0	+80.0	-130.0 -130.0	+80.0	-130.0	+80.0	-130.0	+80.0	-130.0	+80.0	-118.7	+80.0	-106.3
	İ	Custom Size		+80.0	-130.0	+80.0	-130.0	+80.0	-130.0	+80.0	-130.0	+80.0	-130.0	+80.0	-130.0	+80.0	-121.3	+80.0	-108.6
	401	Standard Proview	20.194 - 22.130	+80.0	-130.0		-130.0	+80.0	-130.0	+80.0	-130.0	+80.0	-130.0	+80.0	-130.0	+80.0	-120.8	+80.0	-108.1
İ	49"	Custom Size	18.131 - 20.193 16.131 - 18.130	+80.0	-130.0	+80.0	-130.0	+80.0	-130.0	+80.0	-130.0	+80.0	-130.0	+80.0	-130.0	+80.0	-120.5	+80.0	-110.3
		Custom Size		+80.0	-130.0	+80.0	-130.0	+80.0	-130.0	+80.0	-130.0	+80.0	-130.0	+80.0	-130.0	+80.0	-125.8	+80.0	-112.1
		Custom Size	14.131 - 16.130	+80.0					-130.0	+80.0	-130.0	+80.0	-130.0	+80.0	-130.0	+80.0	-129.2	+80.0	-114.9
Height	ļ	Shortest	12.464 - 14.130 25.777	+80.0	-130.0 -130.0	+80.0 +80.0	-130.0 -130.0	+80.0	-130.0	+80.0	-130.0	+80.0	-130.0	+80.0	-130.0	+80.0	-129.2	+80.0	-108.1
훈		Equal-lite		+80.0	-130.0	+80.0	-130.0	+80.0	-130.0	+80.0	-130.0	+80.0	-130.0	+80.0	-130.0	+80.0	-118.1	+80.0	-105.7
윤	ł	Custom Size	24.131 - 25.776 20.844 - 24.130	+80.0	-130.0	+80.0	-130.0	+80.0	-130.0	+80.0	-130.0	+80.0	-130.0	+80.0	-130.0	+80.0	-116.7	+80.0	-104.3
2		Standard Proview Custom Size	20.131 - 20.843	+80.0	-130.0	+80.0	-130.0	+80.0	-130.0	+80.0	-130.0	+80.0	-130.0	+80.0	-130.0	+80.0	-120.1	+80.0	-107.4
阜	50-5/8"	Custom Size	18.131 - 20.130	+80.0	-130.0	+80.0	-130.0	+80.0	-130.0	+80.0	-130.0	+80.0	-130.0	+80.0	-130.0	+80.0	-119.8	+80.0	-107.0
		Custom Size	16.131 - 20.130	+80.0	-130.0	+80.0	-130.0	+80.0	-130.0	+80.0	-130.0	+80.0	-130.0	+80.0	-130.0	+80.0	-121.7	+80.0	-108.5
	1	Custom Size	14.131 - 16.130	+80.0	-130.0	+80.0	-130.0	+80.0	-130.0	+80.0	-130.0	+80.0	-130.0	+80.0	-130.0	+80.0	-124.2	+80.0	-110.5
	ł		12.464 - 14.130	+80.0	-130.0	+80.0	-130.0	+80.0	-130.0	+80.0	-130.0	+80.0	-130.0	+80.0	-130.0	+80.0	-127.8	+80.0	-113.4
		Shortest	31,964	+80.0	-130.0	+80.0	-130.0	+80.0	-130.0	+80.0	-130.0	+80.0	-130.0	+80.0	-120.6	+80.0	-105.7	+76.2	-93.8
1	ŀ	Equal-lite	28.131 - 31.963	+80.0	-130.0	+80.0	-130.0	+80.0	-130.0	+80.0	-130.0	+80.0	-130.0	+80.0	-117.5	+80.0	-102.6	+73.7	-90.8
	ļ	Custom Size	25.794 - 28.130	+80.0	-130.0	+80.0	-130.0	+80.0	-130.0	+80.0	-130.0	+80.0	-130.0	+80.0	-119.8	+80.0	-104.6	+75.2	-92.6
		Standard Proview Custom Size	24.131 - 25.793	+80.0	-130.0	+80.0	-130.0	+80.0	-130.0	+80.0	-130.0	.1	-130.0	+80.0	-121.8	,	-106.3	I	-94.0
	63"	Custom Size	22.131 - 24.130	+80.0	-130.0	+80.0	-130.0	+80.0	-130.0	+80.0	-130.0	+80.0	-130.0	+80.0	-123.3	+80.0	-107.4	+77.0	-94.8
	03	Custom Size	20.131 - 22.130	+80.0	-130.0	+80.0	-130.0	+80.0	-130.0	+80.0	-130.0	+80.0	-130.0	+80.0	-126.0	+80.0	-109.4	+78.3	-96.3
	1	Custom Size	18.131 - 20.130	+80.0	-130.0	+80.0	-130.0	+80.0	-130.0	+80.0	-130.0	+80.0	-130.0	+80.0	-129.4	+80.0	-112.0	+79.9	-98.3
	1	Custom Size	16.131 - 18.130	+80.0	-130.0	+80.0	-130.0	+80.0	-130.0	+80.0	-130.0	+80.0	-130.0	+80.0	-130.0	+80.0	-115.1	+80.0	-100.7
		Shortest	13.194* - 16.130	+80.0	-130.0	+80.0	-130.0	+80.0	-130.0	+80.0	-130.0	+80.0	-130.0	+80.0	-129.2	+80.0	-118.8	+80.0	-103.5
		Equal-lite	38.464	+80.0	-130.0	+80.0	-130.0	+80.0	-130.0	+80.0	-130.0	+80.0	-130.0	+80.0	-112.5	+78.9	-97.1	+69.1	-85.1
	ŀ	Custom Size	36.131 - 38.463	+80.0	-130.0	+80.0	-130.0	+80.0	-130.0	+80.0	-130.0	+80.0	-130.0	+80.0	-111.7	+78.1	-96.1	+68.2	-84.0
		Custom Size	34.131 - 36.130	+80.0	-130.0	+80.0	-130.0	+80.0	-130.0	+80.0	-130.0	+80.0	-130.0	+80.0	-112.1	+78.4	-96.5	+68.5	-84.4
	76"	Standard Proview	30.994 - 34.130	+80.0	-130.0	+80.0	-130.0	+80.0	-130.0	+80.0	-130.0	+80.0	-130.0	+80.0	-113.0	+78.7	-96.9	+68.7	-84.5
	"	Custom Size	30.131 - 30.993	+80.0	-130.0	+80.0	-130.0	+80.0	-130.0	+80.0	-130.0	+80.0	-130.0	+80.0	-115.2	+80.0	-99.0	+70.2	-86.4
	1	Custom Size	28.131 - 30.130	+80.0	-130.0	+80.0	-130.0	+80.0	-130.0	+80.0	-130.0	+80.0	-130.0	+80.0	-115.9	+80.0	-99.5	+70.4	-86.6
		Shortest	26.194* - 28.130	+80.0	-130.0	+80.0	-130.0	+80.0	-130.0	+80.0	-130.0	+80.0	-130.0	+80.0	-117.9	+80.0	-101.3	+71.5	-88.0
	—	Equal-lite	42.464	+80.0	-130.0	+80.0	-130.0	+80.0	-130.0	+80.0	-130.0	+80.0	-130.0	+80.0	-110.4	+76.5	-94.2	+66.5	-81.8
	84"	Custom Size	38.131 - 42.463	+80.0	-130.0	+80.0	-130.0	+80.0	-130.0	+80.0	-130.0	+80.0	-130.0	+80.0	-110.1	+75.8	-93.3	+65.5	-80.6
	64		34.194* - 38.130	+80.0	-130.0	+80.0	-130.0	+80.0	-130.0	+80.0	-130.0	+80.0	-130.0	+80.0	-111.1	+76.8	-94.5	+66.3	-81.6
<u> </u>	<u> </u>	·	OP ELANGED V	Ц	<u> </u>	<u> </u>	<u> </u>			1 . 50.0	100.0	1 . 50.0	,,,,,,,	1	1	1	01.0	, 30.0	1

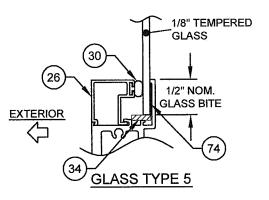
* MINIMUM SASH HEIGHT FOR FLANGED WINDOWS IS: TIP TO TIP HEIGHT - 49.391
MINIMUM SASH HEIGHT FOR INTEGRAL FIN AND EQUAL LEG WINDOWS IS: BUCK HEIGHT - 48.391
MINIMUM SASH HEIGHT FOR FLANGED, RADIUS TOP WINDOWS IS: TIP TO TIP HEIGHT - 49.806
MINIMUM SASH HEIGHT FOR INTEGRAL FIN AND EQUAL LEG, RADIUS TOP WINDOWS IS: BUCK HEIGHT - 48.806

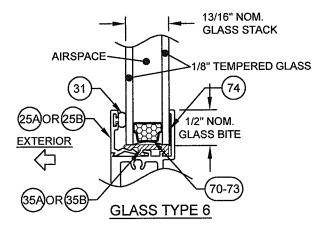


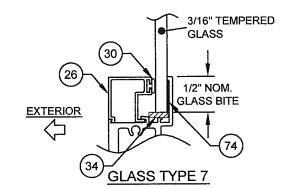
2) FOR SIZES NOT SHOWN, ROUND UP TO THE NEXT AVAILABLE SIZE.

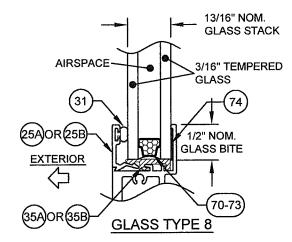
3) FOR RADIUS TOP WINDOWS, FIND THE SMALLEST WINDOW SIZE IN THE TABLE ABOVE WHICH THE RADIUS TOP WINDOW WILL COMPLETELY FIT WITHIN.

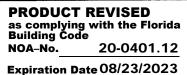
4) WINDOWS WITH THE LOW SILL OPTION ARE LIMITED TO A MAXIMUM POSITIVE DESIGN PRESSURE OF +65 PSF. NEGATIVE DESIGN PRESSURES ARE UNAFFECTED.







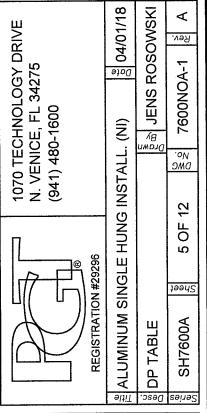





By Miami-Dade Product Control

A) NO CHANGES THIS SHEET.

JR - 03/11/20





	3LE 6:													-		. 12	e:										
		r Quantities Re	•		100							1	_	Tip t	o Ti	<u> </u>				4.50	_		400			410	
		ough-Frame" In			18"			25"			33"		<u> </u>	37"		<u>. </u>	41"		<u>.</u>	45"			49"			3-1/8	_
	us	sing Glass Typ	es 1-3		mb		Jar				mb		Jai			Jar				mb		Jar			Jar		
		Bottom Sash	Cash Haishk	MR	Below MR	Header	MR	MR	Header	Above MR	Below MR	Header	Above MR	MR	Header	Above MR	Below MR	Header	Above MR	Below MR	Header	Above MR	M.	Header	Above MR	Below MR	Header
		Description	Sash Height Range (in)	Above	Š	윤	Above	Below I	윈	ě	ş	He	š	Below I	Ë	š	ş	훈	Š	lĕl	皇	ě	Below	훈	§	⋛	훈
		for Given Range	range (iii)	Abc	Bel		Abc	Bel		PA	Bel		ğ	Be		Ap	Bel	İ	Pp	Bel		Ap	Be		PA	Be	
	24"	Equal-lite	12.464	1	2	1	1	2	1	1	2	1	1	2	2	1	2	2	1	2	2	1	2	2	1	2	2
		Equal-lite	15.964	1	2	1	1	2	1	1	2	1	1	2	2	1	2	2	1	2	2	1	2	2	1	2	2
	31"	Standard Proview	12.994 - 15.963	2	2	1	2	2	1	2	2	1	2	2	2	2	2	2	2	2	2	2	2	3	2	2	2
		Shortest	12.464 - 12.993	2	2	1	2	2	1	2	2	1	2	2	2	2	2	2	2	2	2	2	2	2	2	2	2
		Equal-lite	19.652	2	2	1	2	2	1	2	2	1	2	2	2	2	2	2	2	2	2	2	2	2	2	2	2
		Standard Proview	15.944 - 19.651	2	2	1	2	2	1	2	2	2	2	2	2	2	2	2	2	2	2	2	2	2	2	2	2
	38-3/8"	Custom Size	15.131 - 15.943	2	2	1	2	2	1	2	2	2	2	2	2	2	2	2	2	2	2	2	2	2	2	2	2
		Custom Size	14.131 - 15.130	2	2	1	2	2	1	2	2	2	2	2	2	2	2	2	2	2	2	2	2	2	2	2	2
		Shortest	12.464 - 14.130	2	2	1	2	2	1	2	2	2	2	2	2	2	2	2	2	2	2	2	2	2	2	2	2
		Equal-lite	22.964	2	2	1	2	2	1	2	2	2	2	2	2	2	2	2	2	2	2	2	2	2	2	2	2
		Custom Size	20.131 - 22.963	2	2	1	2	2	1	2	2	2	2	2	2	2	2	2	2	2	2	2	2	2	2	2	2
		Standard Proview	18.594 - 20.130	2	2	1	2	2	1	2	2	2	2	2	2	2	2	2	2	2	2	2	2	2	2	2	2
	45"	Custom Size	16.131 - 18.593	2	2	1	2	2	1	2	2	1	2	2	2	2	2	2	2	2	2	2	2	2	2	2	2
		Custom Size	15,131 - 16,130	2	2	1	2	2	1	2	2	1	2	2	2	2	2	2	2	2	2	2	2	2	2	2	2
		Custom Size	14.131 - 15.130	2	2	1	2	2	1	2	2	1	2	2	2	2	2	2	2	2	2	2	2	2	2	2	2
		Shortest	12.464 - 14.130	3	2	1	3	2	1	3	2	1	3	2	2	3	2	2	3	2	2	3	2	2	3	2	2
		Equal-lite	24.964	2	2	1	2	2	1	2	2	2	2	2	2	2	2	2	2	2	2	2	2	2	2	2	2
		Custom Size	22.131 - 24.963	2	2	1	2	2	1	2	2	2	2	2	2	2	2	2	2	2	2	2	2	2	2	2	2
		Standard Proview	20.194 - 22.130	2	2	1	2	2	1	2	2	1	2	2	2	2	2	2	2	2	2	2	2	2	2	2	2
	49"	Custom Size	18.131 - 20.193	2	2	1	2	2	1	2	2	1	2	2	2	2	2	2	2	2	2	2	2	2	2	2	2
		Custom Size	16.131 - 18.130	3	2	1	3	2	1	3	2	1	3	2	2	3	2	2	3	2	2	3	2	2	3	2	2
		Custom Size	14.131 - 16.130	3	2	1	3	2	1	3	2	1	3	2	2	3	2	2	3	2	2	3	2	2	3	2	2
Ħ		Shortest	12.464 - 14.130	3	2	1	3	2	1	3	2	1	3	2	2	3	2	2	3	2	2	3	2	2	3	2	2
leig.		Equal-lite	25.777	2	2	1	2	2	1	2	2	2	2	2	2	2	2	2	2	2	2	2	2	2	2	2	2
to Tip Height		Custom Size	24.131 - 25.776	2	2	1	2	2	1	2	2	2	2	2	2	2	2	2	2	2	2	2	2	2	2	2	2
₽ 1		Standard Proview	20.844 - 24.130	2	2	1	2	2	1	2	2	1	2	2	2	2	2	2	2	2	2	2	2	2	2	2	2
ē	50-5/8"	Custom Size	20.131 - 20.843	2	2	1	2	2	1	2	2	1	2	2	2	2	2	2	2	2	2	2	2	2	2	2	2
•		Custom Size	18.131 - 20.130	3	2	1	3	2	1	3	2	1	3	2	2	3	2	2	3	2	2	3	2	2	3	2	2
		Custom Size	16.131 - 18.130	3	2	1	3	2	1	3	2	1	3	2	2	3	2	2	3	2	2	3	2	2	3	2	2
		Custom Size	14.131 - 16.130	3	2	1	3	2	1	3	2	1	3	2	2	3	2	2	3	2	2	3	2	2	3	2	2
		Shortest	12.464 - 14.130	3	2	1	3	2	1	3	2	1	3	2	2	3	2	2	3	2	2	3	2	2	3	2	2
		Equal-lite	31.964	2	3	1	2	3	1	2	3	1	2	3	2	2	3	2	2	3	2	2	3	2		3	2
		Custom Size	28.131 - 31.963	3	3	1	3	3	1	3	3	1	3	3	2	3	3	2	3		2	3	3	2	3	3	2
		Standard Proview	25.794 - 28.130	3	2	1	3		1	3		1	3	2	-	l		2		-	2	l	2	2	3	2	2
	CON	Custom Size	24.131 - 25.793 22.131 - 24.130	3	2		3	-	1	3	2	1	3	2	2	3	_	2	3	2	2	3	2	2	3	2	2
	63"	Custom Size	20.131 - 24.130	3	2	1	3	2	1	3	2	1	3	2	2	3	2	2	3	-	2	3	2	2	3	2	2
]	Custom Size Custom Size	18.131 - 20.130	3	2	1	3		1	3	2	1	3	2	2	3		2	3	2	2	3	2	2	3	2	2
1		Custom Size	16.131 - 20.130	3	2	1	3	-	1	3	2	1	3	2	2	3	2	2	3	2	2	3	2	2	3	2	2
		·····	13.194* - 16.130	1	2	┾~	4	2	1	4	2	1	4	2	2	4	 	2	4	2	2	1	2	2	4	2	2
	<u> </u>	Shortest	38.464	3	3	1	3		1	╟─		1	3		2	3	-	2	3	+	2	-	3	2	3	3	2
		Equal-lite Custom Size	36.131 - 38.463	3	3	1	3	-	1	3		1	3	3	2	l——	ļ	2	3		2	ļ	3	2	3	3	2
1		Custom Size	34.131 - 36.130	3	3	1	3	-	1	3	3	1	3	3	2	·		2	3	-	2	1	3	2	3	3	2
	76"	Standard Proview	30.994 - 34.130	3	3	1	3	3	+	3	3	1	3	3	2	3	-	2	3	3	2	11	3	2	3	3	2
	'	Custom Size	30.131 - 30.993	3	3	1	3	3	1	3	3	1	3	3	2	3	-	2	3	3	2	3	3	2	3	3	2
1		Custom Size	28.131 - 30.130	3	3	1	3	3	1	3	3	1	3	3	2	3	₽	2	3	3	2	3	3	2	3	3	2
			26.131 - 30.130 26.194* - 28.130	4	2	1		2	1	4	2	1	4	2	2	4	╄	2	4	2	2	4	2	2	4	2	2
-	<u> </u>	Shortest Equal-lite	42.464	3	4	1	3	4	1	3	4	1	3	4	2	3	-	2	3	-	2	-	4	2	3	4	2
	84"	Custom Size	38.131 - 42.463	3	4	1	3	4	1	3	4	1	3	4	2	3	4	2	3	₩-	2	₩—	4	2	3	4	2
	"	Standard Proview	34.194* - 38.130	4	3	1	4	3	1	4	3	1	4	3	2	<u> </u>	3	2	4	3	2	}	3	2	4	3	2
L	L	Standard Proview	J4. 184 - 30. 13U	4	٦	<u> </u>	4	٦	<u> </u>	L 4	13		4	ا ع		4	13		L"	13		11	3				لئا

TABLE 6b:

Glass Type	Description (Listed from Exterior to Interior)
1**	1/8" Annealed
2	13/16" IG: 1/8" Annealed Cap, Airspace, 1/8" Annealed
3	3/16" Annealed

** TIP TO TIP SIZE FOR WINDOW USING GLASS TYPE 1 IS LIMITED TO 53-1/8" X 76".

GLASS TYPE 1:

MINIMUM SASH HEIGHT FOR FLANGED WINDOWS IS: TIP TO TIP HEIGHT - 37.536
MINIMUM SASH HEIGHT FOR INTEGRAL FIN AND EQUAL LEG WINDOWS IS: BUCK HEIGHT - 36.536
MINIMUM SASH HEIGHT FOR FLANGED, RADIUS TOP WINDOWS IS: TIP TO TIP HEIGHT - 37.951
MINIMUM SASH HEIGHT FOR INTEGRAL FIN AND EQUAL LEG, RADIUS TOP WINDOWS IS: BUCK HEIGHT - 36.951

GLASS TYPE 2 & 3:

MINIMUM SASH HEIGHT FOR FLANGED WINDOWS IS: TIP TO TIP HEIGHT - 49.391
MINIMUM SASH HEIGHT FOR INTEGRAL FIN AND EQUAL LEG WINDOWS IS: BUCK HEIGHT - 48.391
MINIMUM SASH HEIGHT FOR FLANGED, RADIUS TOP WINDOWS IS: TIP TO TIP HEIGHT - 49.806
MINIMUM SASH HEIGHT FOR INTEGRAL FIN AND EQUAL LEG, RADIUS TOP WINDOWS IS: BUCK HEIGHT - 48.806

- 1) TIP TO TIP DIMENSIONS SHOWN. FOR INTEGRAL FIN AND EQUAL-LEG WINDOWS, SUBTRACT 1" FROM THE TIP TO TIP DIMENSION IN THE TABLE TO DETERMINE THE WINDOW SIZE.
- 2) FOR SIZES NOT SHOWN, ROUND UP TO THE NEXT AVAILABLE SIZE.
- 3) FOR RADIUS TOP WINDOWS, FIND THE SMALLEST WINDOW SIZE IN THE TABLE ABOVE WHICH THE RADIUS TOP WINDOW WILL COMPLETELY FIT WITHIN.
- 4) WINDOWS WITH THE LOW SILL OPTION ARE LIMITED TO A MAXIMUM POSITIVE DESIGN PRESSURE OF +65 PSF. NEGATIVE DESIGN PRESSURES ARE UNAFFECTED.


PRODUCT REVISED
as complying with the Florida
Building Code
NOA-No. 20-0401.12

Expiration Date 08/23/2023

By Miami-Dade Product Control

A) NO CHANGES THIS SHEET. JR - 03/11/20

| 1070 TECHNOLOGY DRIVE | 1070 TECHNOLOGY DRIVE | N. VENICE, FL 34275 | 941) 480-1600 | 941) 480-1600 | 941) 480-1600 | 941) 480-1600 | 941) 480-1600 | 941) 480-1600 | 941) 480-1600 | 941) 480-1600 | 941) 480-1600 | 941) 480-1600 | 941) 480-1600 | 941) 480-1600 | 941) 480-1600 | 941) 480-1600 | 941) 480-1600 | 941) 480-1600 | 941) 480-1600 | 941) 480-1600 | 941) 480-1600 | 941) 480-1600 | 941) 480-1600 | 941) 480-1600 | 941) 480-1600 | 941) 480-1600 | 941) 480-1600 | 941) 480-1600 | 941) 480-1600 | 941) 480-1600 | 941) 480-1600 | 941) 480-1600 | 941) 480-1600 | 941) 480-1600 | 941) 480-1600 | 941) 480-1600 | 941) 480-1600 | 941) 480-1600 | 941) 480-1600 | 941) 480-1600 | 941) 480-1600 | 941) 480-1600 | 941) 480-1600 | 941) 480-1600 | 941) 480-1600 | 941) 480-1600 | 941) 480-1600 | 941) 480-1600 | 941) 480-1600 | 941) 480-1600 | 941) 480-1600 | 941) 480-1600 | 941) 480-1600 | 941) 480-1600 | 941) 480-1600 | 941) 480-1600 | 941) 480-1600 | 941) 480-1600 | 941) 480-1600 | 941) 480-1600 | 941) 480-1600 | 941) 480-1600 | 941) 480-1600 | 941) 480-1600 | 941) 480-1600 | 941) 480-1600 | 941) 480-1600 | 941) 480-1600 | 941) 480-1600 | 941) 480-1600 | 941) 480-1600 | 941) 480-1600 | 941) 480-1600 | 941) 480-1600 | 941) 480-1600 | 941) 480-1600 | 941) 480-1600 | 941) 480-1600 | 941) 480-1600 | 941) 480-1600 | 941) 480-1600 | 941) 480-1600 | 941) 480-1600 | 941) 480-1600 | 941) 480-1600 | 941) 480-1600 | 941) 480-1600 | 941) 480-1600 | 941) 480-1600 | 941) 480-1600 | 941) 480-1600 | 941) 480-1600 | 941) 480-1600 | 941) 480-1600 | 941) 480-1600 | 941) 480-1600 | 941) 480-1600 | 941) 480-1600 | 941) 480-1600 | 941) 480-1600 | 941) 480-1600 | 941) 480-1600 | 941) 480-1600 | 941) 480-1600 | 941) 480-1600 | 941) 480-1600 | 941) 480-1600 | 941) 480-1600 | 941) 480-1600 | 941) 480-1600 | 941) 480-1600 | 941) 480-1600 | 941) 480-1600 | 941) 480-1600 | 941) 480-1600 | 941) 480-1600 | 941) 480-1600 | 941) 480-1600 | 941) 480-1600 | 941) 480-1600 | 941) 480-1600 | 941) 480-1600 | 941) 480-1600 | 941) 480-1600 | 941) 480-1600 | 941) 4



	BLE 7: Ancho	r Quantities Re	equired for											Tip t	to Ti	p W	idth							-			7
'		ugh-Frame" In	•		18"			25"			33"			37"		Ì	41"			45"			49"		53	3-1/8	7
		ing Glass Typ		Jai	mb		Jai	mb	$\neg \neg$	Jar	mb		Jai	mb		Jaı	nb		Ja	mb	-	Jai	mb		Jar	nb	ᅥ
-	T I		C3 T-0	-		<u>ا</u>	2	~	ᇷ	2	~	<u>ا</u>	œ	~	<u>ا</u>	œ	~	눎	œ	m	ኤ	œ	~	55	2	~	ا ا
1		Bottom Sash	Sash Height	Above MR	Below MR	Header	Above MR	Below MR	Header	Above MR	Below MR	Header	Above MR	Below MR	Header	Above MR	Below MR	Header	Above MR	Below MiR	Header	Above MR	Below MR	Header	Above MR	Below MR	Header
	l	Description	Range (in)	ŏ	8	ᆂ	ŏ	8	풀	ŏ	NO.	Ĭ	900	S S	풀	ğ	NO.	ヹ	ŏ	Š	풀	ò	호	Ĭ	Š	Š	ヹ
	1	for Given Range		Ak	Be		AÈ	ä		¥	Вę		¥	B		₹	ğ		₹	m		¥	ă		¥	ğ	
	24"	Equal-lite	12.464	1	2	1	1	2	1	1	2	1	1	2	2	1	2	2	1	2	2	1	2	2	1	2	2
		Equal-lite	15.964	1	2	1	1	2	1	1	2	1	1	2	2	1	2	2	1	2	2	1	2	2	1	2	2
	31"	Standard Proview	12.994 - 15.963	2	2	1	2	2	1	2	2	1	2	2	2	2	2	2	2	2	2	2	2	3	2	2	2
		Shortest	12.464 - 12.993	2	2	1	2	2	1	2	2	1	2	2	2	2	2	2	2	2	2	2	2	2	2	2	2
1		Equal-lite	19.652	2	2	1	2	2	1	2	2	1	2	2	2	2	2	2	2	2	2	2	3	2	2	3	2
		Standard Proview	15.944 - 19.651	2	2	1	2	2	1	2	2	2	2	2	2	2	2	2	2	2	2	2	2	2	2	2	2
	38-3/8"	Custom Size	15.131 - 15.943	2	2	1	2	2	1	2	2	2	2	2	2	2	2	2	2	2	2	2	2	2	2	2	3
		Custom Size	14.131 - 15.130	2	2	1	2	2	1	2	2	2	2	2	2	2	2	2	2	2	2	2	2	2	2	2	3
		Shortest	12.464 - 14.130	2	2	1	2	2	1	2	2	2	2	2	2	2	2	2	2	2	2	2	2	3	2	2	3
		Equal-lite	22.964	2	2	1	2	2	1	2	2	2	2	2	2	2	3	2	2	3	2	2	3	2	2	3	2
		Custom Size	20.131 - 22.963	2	2	1	2	2	1	2	2	2	2	2	2	2	3	2	2	3	2	2	3	2	2	3	2
		Standard Proview	18.594 - 20.130	2	2	1	2	2	1	2	2	2	2	2	2	2	2	2	2	2	2	2	3	3	2	3	3
	45"	Custom Size	16.131 - 18.593	2	2	1	2	2	1	2	2	2	2	2	2	2	2	2	2	2	2	3	2	3	2	2	3
		Custom Size	15.131 - 16.130 14.131 - 15.130	2	2	1	2	2	1	2	2	2	2	2	2	2	2	2	3	2	2	3	2	3	3	2	3
		Custom Size		2	Ļ	1	II	ļ	-		1	\vdash		1					3	2	3	3	2	3	3	2	3
		Shortest	12.464 - 14.130	3	2	1	3	2	1	3	2	2	3	2	2	3	2	2				2	3	2	2	3	2
		Equal-lite	24.964	2	2	1	2	2	1	2	2	2	2	3	2	2	3	2	2	3	2	2	3	2	2	3	2
		Custom Size Standard Proview	22.131 - 24.963	2	2	1	2	2	1	2	2	2	2	2	2	2	2	2	2	3	2	2	3	3	2	3	3
	40"		20.194 - 22.130 18.131 - 20.193	2	2	1	2	2	1	2	2	2	2	2	2	2	2	2	3	3	2	3	3	3	2	3	3
	49"	Custom Size Custom Size	16.131 - 20.193	3	2	1	3	2	1	3	2	2	3	2	2	3	2	2	3	2	3	3	2	3	3	2	3
		Custom Size	14.131 - 16.130	3	2	1	3	2	1	3	2	2	3	2	2	3	2	2	3	2	3	3	2	3	3	2	3
		Shortest	12.464 - 14.130	3	2	1	3	2	1	3	2	2	3	2	2	3	2	2	3	2	3	3	2	3	3	2	3
to Tip Height		Equal-lite	25.777	2	2	1	2	2	1	2	2	2	2	3	2	2	3	2	2	3	2	2	3	2	2	3	2
里]	Custom Size	24.131 - 25.776	2	2	1	2	2	1	2	2	2	2	3	2	2	3	2	2	3	2	2	3	2	2	3	2
E		Standard Proview	20.844 - 24.130	2	2	1	2	2	1	2	2	2	2	2	2	2	3	2	2	3	2	2	3	2	2	3	2
5		Custom Size	20.131 - 20.843	2	2	1	2	2	1	2	2	2	2	2	2	2	2	2	2	3	2	2	3	3	2	3	3
₽	50-5/8"	Custom Size	18.131 - 20.130	3	2	1	3	2	1	3	2	2	3	2	2	3	2	2	3	2	3	3	3	3	3	2	3
		Custom Size	16.131 - 18.130	3	2	1	3	2	1	3	2	2	3	2	2	3	2	2	3	2	3	3	2	3	3	2	3
		Custom Size	14.131 - 16.130	3	2	1	3	2	1	3	2	2	3	2	2	3	2	2	3	2	3	3	2	3	3	2	3
		Shortest	12.464 - 14.130	3	2	1	3	2	1	3	2	2	3	2	2	3	2	2	3	2	3	3	2	3	3	2	3
		Equal-lite	31.964	2	3	1	2	3	1	2	3	2	2	3	2	2	3	2	2	3	2	2	3	2	2	3	2
1		Custom Size	28.131 - 31.963	3	3	1	3	3	1	3	3	2	3	3	2	3	3	2	3	3	2	3	3	2	3	3	2
		Standard Proview	25.794 - 28.130	3	2	1	3	2	1	3	3	2	3	3	2	3	3	2	3	3	2	3	3	2	3	3	3
		Custom Size	24.131 - 25.793	3	2	1	3	2	1	3	2	2	3	3	2	3	3	2	3	3	3	3	3	3	3	3	3
	63"	Custom Size	22.131 - 24.130	3	2	1	3	2	1	3	2	2	3	2	2	3	3	2	3	3	3	3	3	3	3	3	3
		Custom Size	20.131 - 22.130	3	2	1	3	2	1	3	2	2	3	2	2	3	2	2	4	3	3	3	3	3	3	2	3
		Custom Size	18.131 - 20.130	3	2	1	3	2	1	3	2	2	3	2	2	4	2	2	4	2	3	4	2	3	3	2	3
		Custom Size	16.131 - 18.130	3	2	1	3	2	1	3	2	2	4	2	2	4	2	2	4	2	3	4	2	3	4	2	3
		Shortest	13.194* - 16.130	4	2	1	4	2	1	4	2	2	4	2	2	4	2	2	4	2	3	4	2	3	4	2	3
		Equal-lite	38.464	3	3	1	3	3	1	3	3	2	3	4	2	3	4	2	3	4	2	3	4	2	3	3	2
		Custom Size	36.131 - 38.463	3	3	1	3	3	1	3	3	2	3	4	2	3	4	2	3	4	2	3	4	2	3	3	2
		Custom Size	34.131 - 36.130	3	3	1	3	3	1	3	3	2	3	3	2	3	4	2	3	4	2	3	3	2	3	3	2
	76"	Standard Proview	30.994 - 34.130	3	3	1	3	3	1	3	3	2	3	3	2	4	4	2	3	3	2	3	3	2	3	3	2
		Custom Size	30.131 - 30.993	3	3	1	3	3	1	3	3	2	3	3	2	4	3	2	4	3	2	3	3	2	3	3	3
1		Custom Size	28.131 - 30.130	3	3	1	3	3	1	3	3	2	4	3	2	4	3	2	4	3	2	3	3	3	3	3	3
		Shortest	26.194* - 28.130	4	2	1	4	2	1	4	3	2	4	3	2	4	3	2	4	3	2	4	3	3	4	3	3
		Equal-lite	42.464	3	4	1	3	4	1	3	4	2	3	4	2	3	4	2	3	4	2	3	4	2	3	4	2
	84"	Custom Size	38.131 - 42.463	-	4	1	3	4	1	3	4	2	3	4	2	4	4	2	3	4	2	3	4	2	3	4	2
	l	Standard Proview	34.194* - 38.130	4	3	1	4	3	1	4	3	2	4	4	2	4	4	2	4	4	2	4	4	2	4	3	2

* MINIMUM SASH HEIGHT FOR FLANGED WINDOWS IS: TIP TO TIP HEIGHT - 49.391
MINIMUM SASH HEIGHT FOR INTEGRAL FIN AND EQUAL LEG WINDOWS IS: BUCK HEIGHT - 48.391
MINIMUM SASH HEIGHT FOR FLANGED, RADIUS TOP WINDOWS IS: TIP TO TIP HEIGHT - 49.806
MINIMUM SASH HEIGHT FOR INTEGRAL FIN AND EQUAL LEG, RADIUS TOP WINDOWS IS: BUCK HEIGHT - 48.806

TABLE 7b:

IABLE	r D.
Glass Type	Description (Listed from Exterior to Interior)
4	13/16" IG: 3/16" Annealed Cap, Airspace, 3/16" Annealed
5	1/8" Tempered
6	13/16" IG: 1/8" Tempered Cap, Airspace, 1/8" Tempered
7	3/16" Tempered
8	13/16" IG: 3/16" Tempered Cap, Airspace, 3/16" Tempered

- 1) TIP TO TIP DIMENSIONS SHOWN. FOR INTEGRAL FIN AND EQUAL-LEG WINDOWS, SUBTRACT 1" FROM THE TIP TO TIP DIMENSION IN THE TABLE TO DETERMINE THE WINDOW SIZE.
- 2) FOR SIZES NOT SHOWN, ROUND UP TO THE NEXT AVAILABLE SIZE.
- 3) FOR RADIUS TOP WINDOWS, FIND THE SMALLEST WINDOW SIZE IN THE TABLE ABOVE WHICH THE RADIUS TOP WINDOW WILL COMPLETELY FIT WITHIN.
- 4) WINDOWS WITH THE LOW SILL OPTION ARE LIMITED TO A MAXIMUM POSITIVE DESIGN PRESSURE OF +65 PSF. NEGATIVE DESIGN PRESSURES ARE UNAFFECTED.

PRODUCT REVISED
as complying with the Florida
Building Code
NOA-No. 20-0401.12

Expiration Date 08/23/2023


By_____

Miami-Dade Product Control

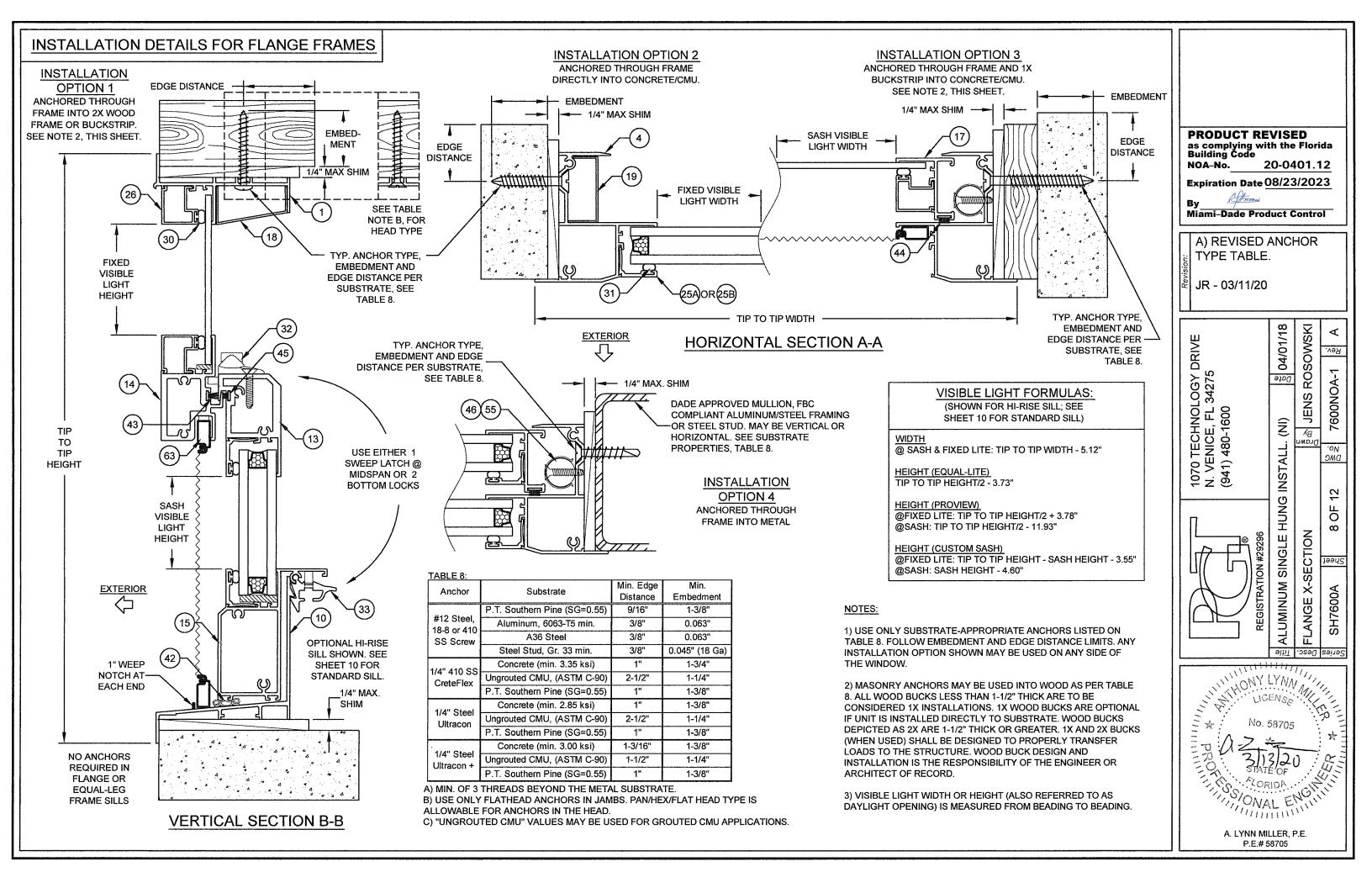
A) NO CHANGES THIS SHEET.

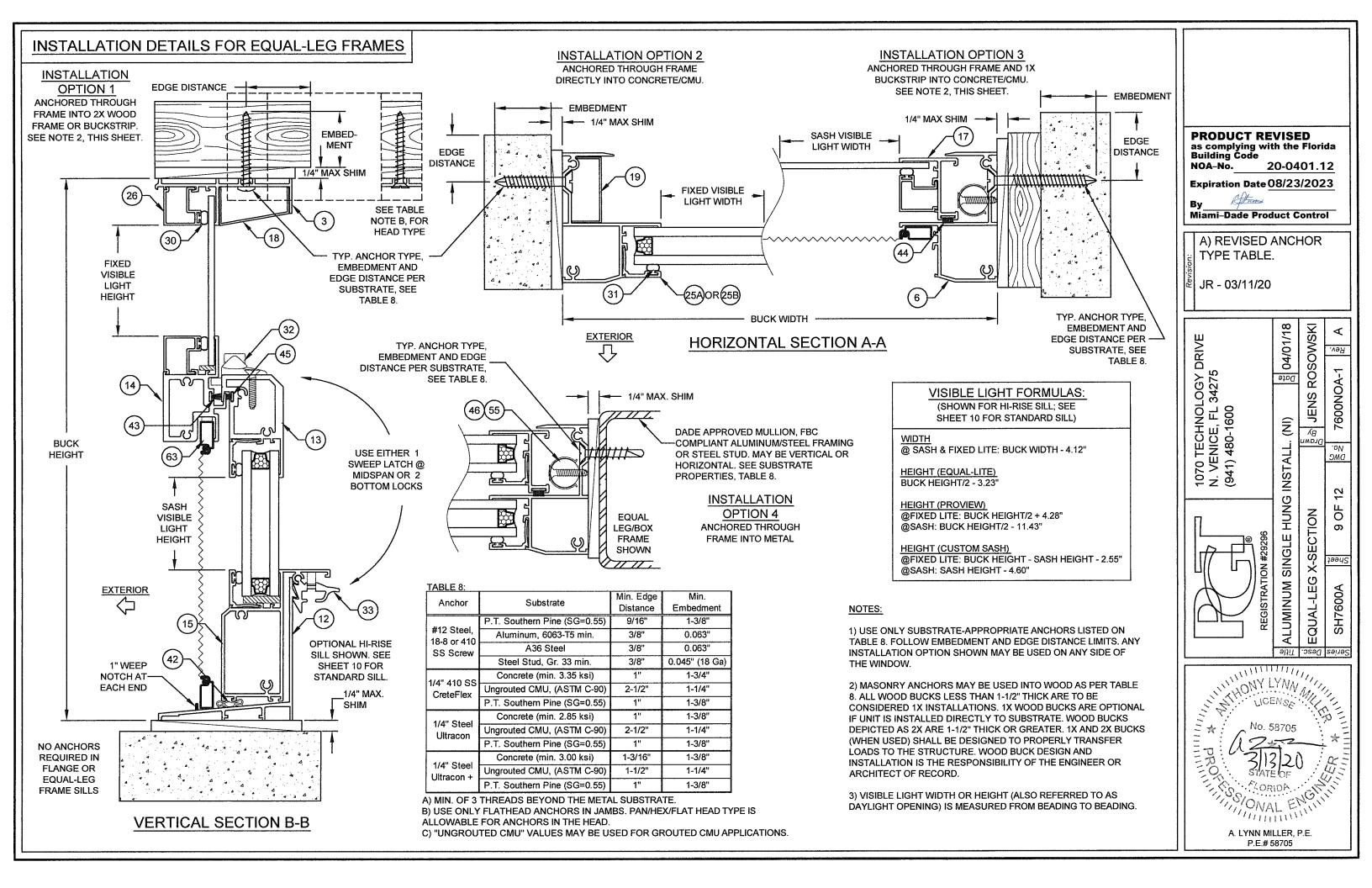
JR - 03/11/20

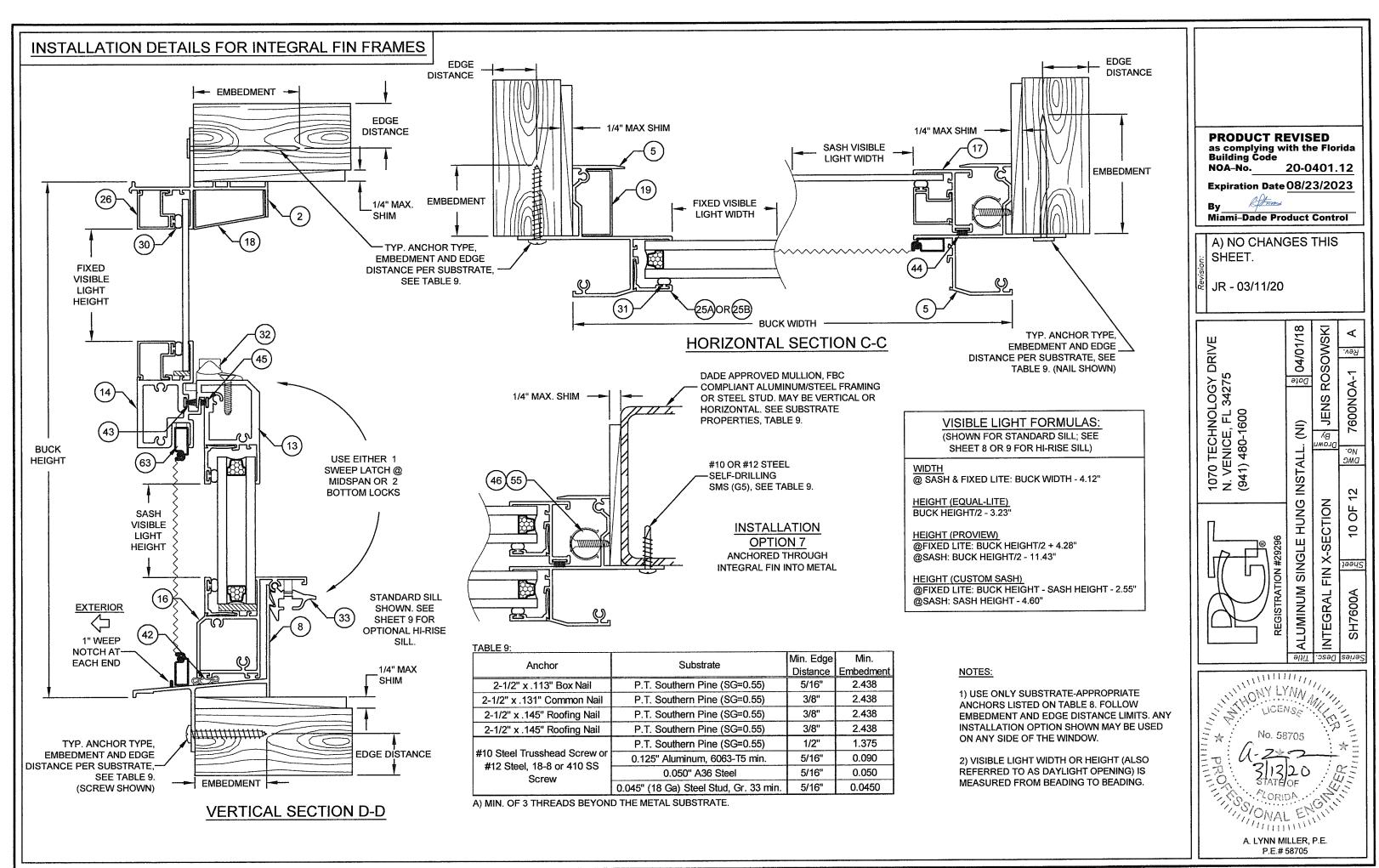
| 1070 TECHNOLOGY DRIVE | N. VENICE, FL 34275 | 941) 480-1600 | 941) 480-1600 | 941) 480-1600 | 941) 480-1600 | 942) | 943 | 943 | 943 | 943 | 943 | 943 | 943 | 943 | 943 | 943 | 943 | 943 | 943 | 943 | 943 | 943 | 943 | 943 | 943 | 943 | 943 | 943 | 943 | 943 | 943 | 943 | 943 | 943 | 943 | 943 | 943 | 943 | 943 | 943 | 943 | 943 | 943 | 943 | 943 | 943 | 943 | 943 | 943 | 943 | 943 | 943 | 943 | 943 | 943 | 943 | 943 | 943 | 943 | 943 | 943 | 943 | 943 | 943 | 943 | 943 | 943 | 943 | 943 | 943 | 943 | 943 | 943 | 943 | 943 | 943 | 943 | 943 | 943 | 943 | 943 | 943 | 943 | 943 | 943 | 943 | 943 | 943 | 943 | 943 | 943 | 943 | 943 | 943 | 943 | 943 | 943 | 943 | 943 | 943 | 943 | 943 | 943 | 943 | 943 | 943 | 943 | 943 | 943 | 943 | 943 | 943 | 943 | 943 | 943 | 943 | 943 | 943 | 943 | 943 | 943 | 943 | 943 | 943 | 943 | 943 | 943 | 943 | 943 | 943 | 943 | 943 | 943 | 943 | 943 | 943 | 943 | 943 | 943 | 943 | 943 | 943 | 943 | 943 | 943 | 943 | 943 | 943 | 943 | 943 | 943 | 943 | 943 | 943 | 943 | 943 | 943 | 943 | 943 | 943 | 943 | 943 | 943 | 943 | 943 | 943 | 943 | 943 | 943 | 943 | 943 | 943 | 943 | 943 | 943 | 943 | 943 | 943 | 943 | 943 | 943 | 943 | 943 | 943 | 943 | 943 | 943 | 943 | 943 | 943 | 943 | 943 | 943 | 943 | 943 | 943 | 943 | 943 | 943 | 943 | 943 | 943 | 943 | 943 | 943 | 943 | 943 | 943 | 943 | 943 | 943 | 943 | 943 | 943 | 943 | 943 | 943 | 943 | 943 | 943 | 943 | 943 | 943 | 943 | 943 | 943 | 943 | 943 | 943 | 943 | 943 | 943 | 943 | 943 | 943 | 943 | 943 | 943 | 943 | 943 | 943 | 943 | 943 | 943 | 943 | 943 | 943 | 943 | 943 | 943 | 943 | 943 | 943 | 943 | 943 | 943 | 943 | 943 | 943 | 943 | 943 | 943 | 943 | 943 | 943 | 943 | 943 | 943 | 943 | 943 | 943 | 943 | 943 | 943 | 943 | 943 | 943 | 943 | 943 | 943 | 943 | 943 | 943 | 943 | 943 | 943 | 943 | 943 | 943 | 943 | 943 | 943 | 943 | 943 | 943 | 943 | 943 | 943 | 943 | 943 | 943 | 943 | 943 | 943 | 943 | 943 | 943 | 943 | 943 | 943 | 943 | 943 | 943 | 943 | 943 | 943 | 943 | 943 | 943 | 943 | 943 | 943 | 943 | 943 | 943 | 943 | 943 | 9

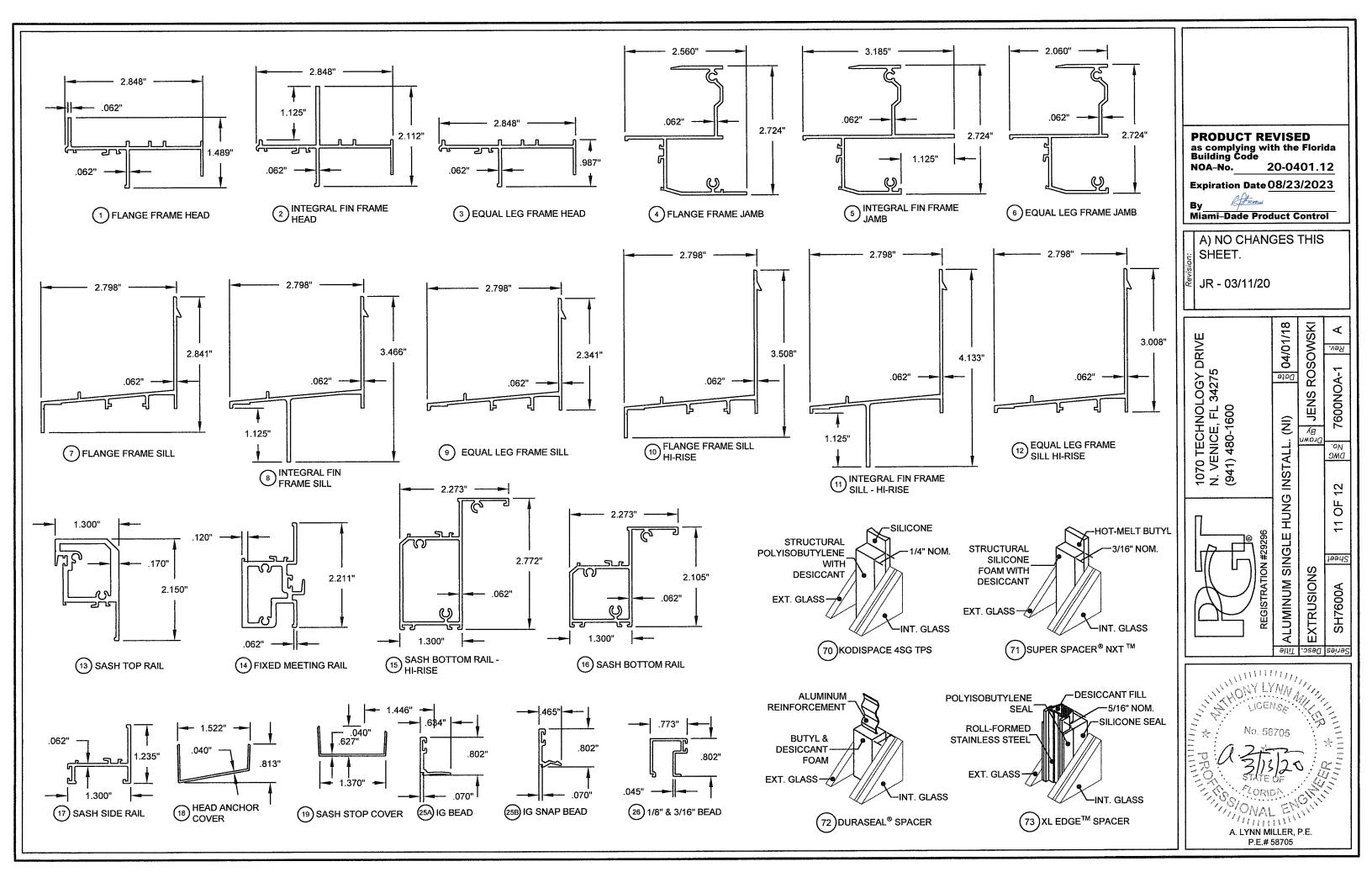


Series Desc. Title

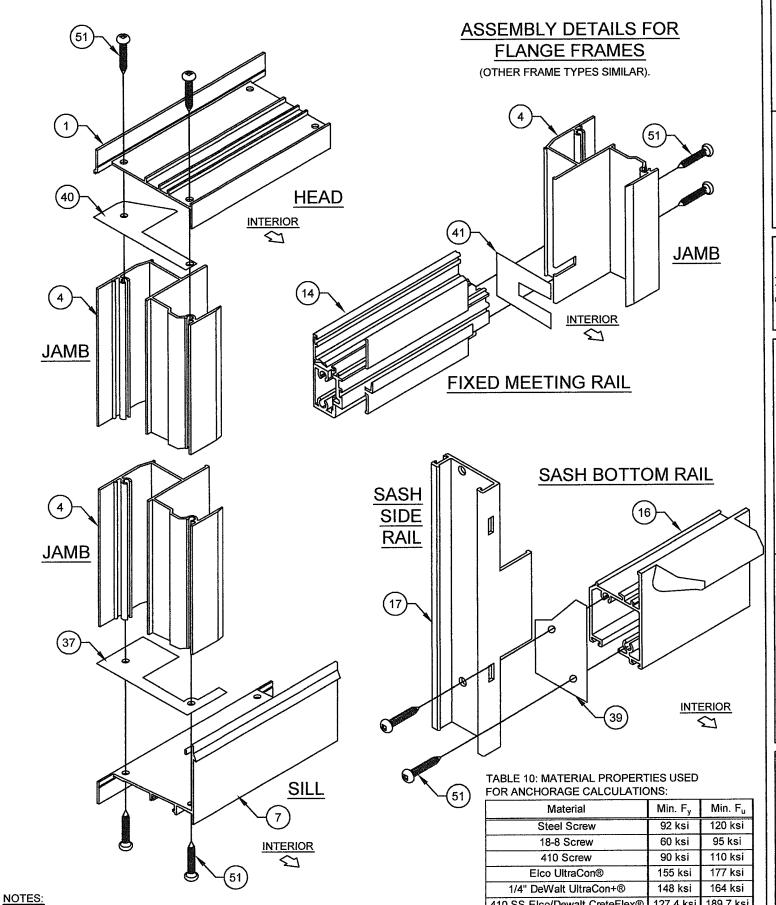








Item #	PGT Part#	Description	Material
1	642001	Head, Flange	Alum. 6063-T6
2	642017	Head, Integral Fin	Alum. 6063-T6
3	624028	Head, Equal-leg	Alum. 6063-T6
4	624004	Jamb, Flange	Alum. 6063-T6
4A		Jamb, Flange (Used For Alternate Radius Top Head)	Alum. 6063-T52
5	624020	Jamb, Integral Fin	Alum. 6063-T6
5A		Jamb, Integral Fin (Used For Alternate Radius Top Head)	Alum. 6063-T52
6	624031	Jamb, Equal-leg	Alum. 6063-T6
6A		Jamb, Equal-leg (Used For Alternate Radius Top Head)	Alum. 6063-T52
7	624002	Sill, Flange	Alum. 6063-T6
8	624018	Sill, Integral Fin	Alum. 6063-T6
9	624029	Sill, Equal-leg	Alum. 6063-T6
10	624003	Sill, Hi-Rise, Flange	Alum. 6063-T6
11	624019	Sill, Hi-Rise, Integral Fin	Alum. 6063-T6
12	624030	Sill, Hi-Rise, Equal-leg	Alum. 6063-T6
13	624006	Sash Top Rail	Alum. 6005A-T6
14	624005	Fixed Meeting Rail	Alum. 6005A-T6
15	624012	Sash Bottom Rail - Hi-Rise	Alum. 6063-T6
16	624068	Sash Bottom Rail	Alum. 6063-T6
17	624007	Sash Side Rail	Alum. 6063-T6
18	624051	Head Anchor Cover	Alum. 6063-T6
19	624015	Sash Stop	Alum. 6063-T6
25A	624009	IG Bead	Alum. 6063-T5
25B	624011	IG Snap Bead	Alum. 6063-T5
26	624023/24	1/8" & 3/16" Bead	Alum. 6063-T6
30	6TP247	Glazing Bead, Bulb Vinyl for #624023	Vinyl
31	6TP248	Glazing Bead, Bulb Vinyl for #624009 & #624011	Vinyl
32	724046	Sweep Latch (@ Top Rail)	Cast Zinc
33	624049	Bottom Latch (@ Sill)	Alum. 6063-T6
34		Setting Block (1/8" X 1/2" X 4")	Neoprene
35A		IG Setting Block (1/8" X 3/4" X 4")	Neoprene
35B	724014	IG Snap Setting Block	Vinyl
36	724044	Bottom Rail Weatherstrip Extension	
37	724053	Sill Gasket	Polyethylene
38	724054	Sash Top Rail Gasket	Polyethylene
39	724055	Sash Bottom Rail Gasket	Polyethylene
40	724057	Head Gasket	Polyethylene
41	724063	Meeting Rail Gasket	Polyethylene
42	61226D	Sash Bottom Rail Bulb Vinyl	Polyethylene
43		Weatherstrip, .270" X .187", Fin Seal (@ MR)	
44	67S16G	Weatherstrip, .170" X .270", Fin Seal (@ Sash Side Rail)	
45		Weatherstrip, .170" X .187", Fin Seal (@ Top Sash Rail)	
46	varies	Balance with Cover & Trim	Rigid Vinyl
51	<u> </u>	#8 X 1" PH SMS (Assembly)	Stainless Steel
55	7834AA	#8 X 3/4" Ph. PN SMS (Balance)	Stainless Steel
63	-	Alum. Screen with Fiberglass Mesh	Varies
70	_	Kommerling Kodispace 4SG TPS	
71	-	Quanex Super Spacer nXT	See Sheet
72	_	Quanex Duraseal Spacer	11 for
73	-	Cardinal XL Edge Spacer	Materials
74	 	Dow 791, 899, 983 or GE 7700 Backbedding	Silicone



410 SS Elco/Dewalt CreteFlex®

6063-T5 Aluminum

A36 Steel

Gr. 33 Steel Stud

127.4 ks

16 ksi

36 ksi 33 ksi 189.7 ksi 22 ksi

58 ksi

45 ksi

PRODUCT REVISED as complying with the Florida Building Code 20-0401.12 NOA-No.

Expiration Date 08/23/2023

Miami-Dade Product Control

A) ADDED BACKBEDDING, **UPDATED MATERIAL** PROP. TABLE.

JR - 03/11/20

्ट्र 04/01/18 DENS ROSOWSKI ⋖ 1070 TECHNOLOGY DRIVE N. VENICE, FL 34275 (941) 480-1600 7600NOA-1 ALUMINUM SINGLE HUNG INSTALL. (NI) No. DMC 12 OF 12 BOM & CORNER DETAILS SH7600A



1) ALL CORNERS TO USE GASKET AND/OR SEALANT.

2) SOME PARTS/OPTIONS NOT SHOWN ON DRAWING FOR CLARITY.