

### DEPARTMENT OF REGULATORY AND ECONOMIC RESOURCES (RER) BOARD AND CODE ADMINISTRATION DIVISION NOTICE OF ACCEPTANCE (NOA)

## Cornell Iron Works, Inc. 24 Elmwood Avenue Mountaintop, PA 18707

**SCOPE:** This NOA is being issued under the applicable rules and regulations governing the use of construction materials. The documentation submitted has been reviewed and accepted by Miami-Dade County RER-Product Control Section to be used in Miami-Dade County and other areas where allowed by the Authority Having Jurisdiction (AHJ).

This NOA shall not be valid after the expiration date stated below. The Miami-Dade County Product Control Section (In Miami-Dade County) and/ or the AHJ (in areas other than Miami-Dade County) reserve the right to have this product or material tested for quality assurance purposes. If this product or material fails to perform in the accepted manner, the manufacturer will incur the expense of such testing and the AHJ may immediately revoke, modify, or suspend the use of such product or material within their jurisdiction. RER reserves the right to revoke this acceptance if it is determined by Miami-Dade County Product Control Section that this product or material fails to meet the requirements of the applicable building code.

This product is approved as described herein and has been designed to comply with the Florida Building Code, including the High Velocity Hurricane Zone.

## **DESCRIPTION:** Insulated Steel Rolling Door up to 12ft-5in Wide (50 FPS Impact)

**APPROVAL DOCUMENT:** Drawing No. **ES-16-53-CIW**, titled "12'-5" Wide 65 PSF 50 FPS Insulated Rolling Steel Door", sheets 1 through 5 of 5, dated 03/30/2015, with revision **A** date 01/22/2020, prepared by Cornell Iron Works, Inc., signed and sealed by Shawn Patrick Kelley, P.E. on 03/18/2020, bearing the Miami-Dade County Product Control revision stamp with the Notice of Acceptance number and expiration date by the Miami-Dade County Product Control Section.

## MISSILE IMPACT RATING: Large and Small Missile Impact Resistant

**LABELING:** A permanent label with the manufacturer's name or logo, one of the 2 manufacturing addresses on drawings, model number, the positive and negative design pressure rating, indicate impact rated if applicable, installation instruction drawing reference number, approval number (NOA), the applicable test standards, and the statement reading 'Miami-Dade County Product Control Approved' is to be located on the door's side track, bottom angle, or inner surface of a panel.

**RENEWAL** of this NOA shall be considered after a renewal application has been filed and there has been no change in the applicable building code negatively affecting the performance of this product.

**TERMINATION** of this NOA will occur after the expiration date or if there has been a revision or change in the materials, use, and/or manufacture of the product or process. Misuse of this NOA as an endorsement of any product, for sales, advertising or any other purposes shall automatically terminate this NOA. Failure to comply with any section of this NOA shall be cause for termination and removal of NOA.

**ADVERTISEMENT:** The NOA number preceded by the words Miami-Dade County, Florida, and followed by the expiration date may be displayed in advertising literature. If any portion of the NOA is displayed, then it shall be done in its entirety.

**INSPECTION:** A copy of this entire NOA shall be provided to the user by the manufacturer or its distributors and shall be available for inspection at the job site at the request of the Building Official.

This NOA **revises NOA # 20-0416.16** and consists of this page 1 and evidence pages E-1 and E-2, as well as approval document mentioned above.

The submitted documentation was reviewed by Carlos M. Utrera, P.E.



NOA-No. 20-0925.06 Expiration Date: July 9, 2025 Approval Date: December 10, 2020 Page 1

# **NOTICE OF ACCEPTANCE:** EVIDENCE SUBMITTED

## 1. EVIDENCE SUBMITTED UNDER PREVIOUS NOA's

## A. DRAWINGS (Submitted under NOA No. 15-0504.03)

1. Drawing No. **ES-16-53-CIW**, titled "12'-5" Wide 65 PSF 50 FPS Insulated Rolling Steel Door", sheets 1 through 5 of 5, dated 03/30/2015, prepared by Cornell Iron Works, Inc., signed and sealed by Joseph H. Dixon, Jr., P.E.

## B. TESTS "Submitted under NOA #15-0504.01"

- **1.** Test reports on 1) Uniform Static Air Pressure Test, Loading per FBC, TAS 202-94
  - 2) Large Missile Impact Test per FBC, TAS 201–94 (Level 'E')
  - 3) Cyclic Wind Pressure Loading per FBC, TAS 203–94
  - 4) Forced Entry Test, per FBC 2411.3.2.1, and TAS 202-94
  - 5) Tensile Test per ASTM E8-08

along with marked-up drawings and installation diagram of Thermiser Roll-up Garage Doors, prepared by Intertek/Architectural Testing, Inc., Test Report No. **D2662.01-109-18**, dated 02/07/2014, signed and sealed by Michael D. Stremmel, P.E.

- 2. Test report on Salt Spray Performance Test per ASTM B117-09 of G90 unpainted and G40 painted samples, prepared by Intertek, Test Report No. G100075502MID-002, dated 05/26/2010, signed and sealed by Rick Curkeet, P.E.
- 3. Test Report on Ignition Temperature per ASTM D1929 and Flame Spread/Smoke Density per ASTM E84 of polyurethane foam, prepared by ETC Laboratories, Repot # ETC-07-1071-18738.0, dated 03/26/2007, signed and sealed by Joseph L. Doldan, P.E.

## C. CALCULATIONS "Submitted under NOA # 15-0504.01"

1. Calculations prepared by Joseph H. Dixon, Jr., P.E., dated 04/03/2015, signed and sealed by Joseph H. Dixon, Jr., P.E.

## D. QUALITY ASSURANCE

**1.** Miami-Dade Department of Regulatory and Economic Resources (RER).

## E. MATERIAL CERTIFICATIONS

1. None.

## F. STATEMENTS Submitted under NOA No. 15-0504.03

1. Private label agreement dated 03/23/2015.

## "Submitted under NOA # 15-0504.01"

- 2. Statement letter of code conformance to 2010 and 5<sup>th</sup> edition (2014) FBC issued by Joseph H. Dixon, Jr., P.E., dated 04/14/2015, signed and sealed by Joseph H. Dixon, Jr., P.E.
- **3.** Statement letter of no financial interest issued by Joseph H. Dixon, Jr., P.E., dated 04/14/2015, signed and sealed by Joseph H. Dixon, Jr., P.E.

Carlos M. Utrera, P.E. Product Control Examiner NOA-No. 20-0925.06 Expiration Date: July 9, 2025 Approval Date: December 10, 2020

### NOTICE OF ACCEPTANCE: EVIDENCE SUBMITTED

#### 2. EVIDENCE SUBMITTED UNDER PREVIOUS NOA # 20-0416.16

#### A. DRAWINGS

 Drawing No. ES-16-53-CIW, titled "12'-5" Wide 65 PSF 50 FPS Insulated Rolling Steel Door", sheets 1 through 5 of 5, dated 03/30/2015, with revision A date 01/22/2020, prepared by Cornell Iron Works, Inc., signed and sealed by Shawn Patrick Kelley, P.E. on 03/18/2020.

#### B. TESTS

1. None.

#### C. CALCULATIONS "Submitted under NOA # 18-0125.01"

1. Calculations prepared by Moment Engineering+ Design, LLC, dated 01/09/2018, signed and sealed by Shawn Patrick Kelley, P.E.

### D. QUALITY ASSURANCE

1. Miami-Dade Department of Regulatory and Economic Resources (RER).

### E. MATERIAL CERTIFICATIONS

1. None.

#### F. STATEMENTS

- Statement letter of code conformance to FBC 6<sup>th</sup> Edition (2017) and of no financial interest, dated March 21, 2020, issued and prepared by Moment Engineering+ Design, LLC, signed and sealed by Shawn Patrick Kelley, P.E.
- 2. Private label agreement dated 02/27/2020.

### 3. NEW EVIDENCE SUBMITTED

### A. DRAWINGS

1. None.

### B. TESTS

1. None.

### C. CALCULATIONS

1. None.

### D. QUALITY ASSURANCE

1. Miami-Dade Department of Regulatory and Economic Resources (RER).

### E. MATERIAL CERTIFICATIONS

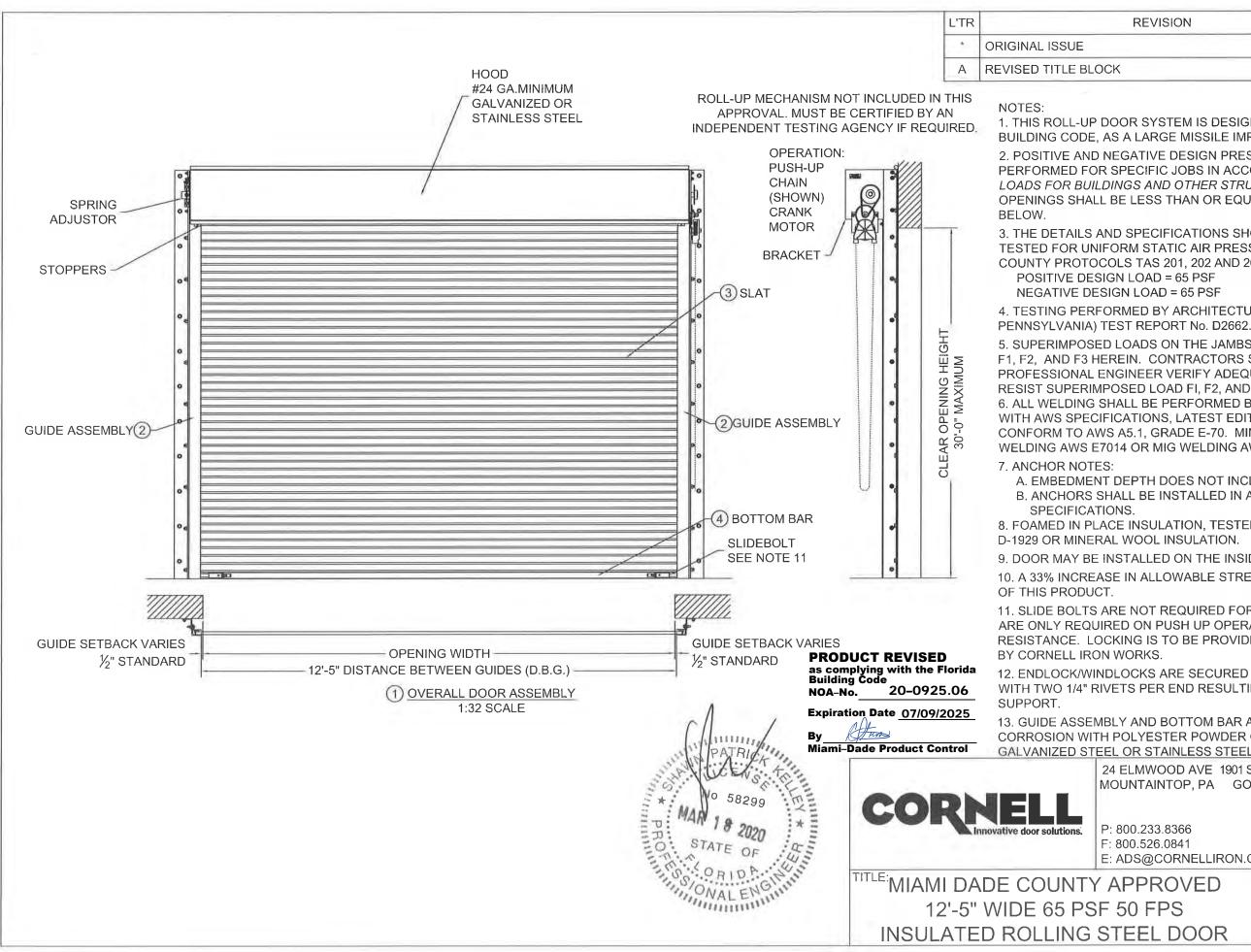
1. None.

### F. STATEMENTS

1. Statement letter of code conformance to FBC 7<sup>th</sup> Edition (2020) and of no financial interest, dated August 12, 2020, issued and prepared by Moment Engineering+ Design, LLC, signed and sealed by Shawn Patrick Kelley, P.E.

Trond

Carlos M. Utrera, P.E. Product Control Examiner NOA-No. 20-0925.06 Expiration Date: July 9, 2025 Approval Date: December 10, 2020



REVISION	DATE BY E.C			
	03/30/2015	TJE	1614	
K	01/22/2020	MAN	2026	

1. THIS ROLL-UP DOOR SYSTEM IS DESIGNED IN ACCORDANCE WITH THE FLORIDA BUILDING CODE, AS A LARGE MISSILE IMPACT RESISTANT SYSTEM.

2. POSITIVE AND NEGATIVE DESIGN PRESSURE CALCULATIONS SHALL BE PERFORMED FOR SPECIFIC JOBS IN ACCORDANCE WITH ASCE 7 MINIMUM DESIGN LOADS FOR BUILDINGS AND OTHER STRUCTURES. WIND LOADS DETERMINED FOR OPENINGS SHALL BE LESS THAN OR EQUAL TO DOOR DESIGN PRESSURES NOTED

3. THE DETAILS AND SPECIFICATIONS SHOWN HEREIN REPRESENT THE PRODUCTS TESTED FOR UNIFORM STATIC AIR PRESSURE IN CONFORMANCE WITH DADE COUNTY PROTOCOLS TAS 201, 202 AND 203.

4. TESTING PERFORMED BY ARCHITECTURAL TESTING, INC. (YORK, PENNSYLVANIA) TEST REPORT No. D2662.01-109-18.

5. SUPERIMPOSED LOADS ON THE JAMBS FROM THIS DOOR ARE DESIGNATED AS F1, F2, AND F3 HEREIN. CONTRACTORS SHALL HAVE FLORIDA REGISTERED PROFESSIONAL ENGINEER VERIFY ADEQUACY OF BUILDING STRUCTURE TO RESIST SUPERIMPOSED LOAD FI, F2, AND F3.

6. ALL WELDING SHALL BE PERFORMED BY QUALIFIED WELDERS IN ACCORDANCE WITH AWS SPECIFICATIONS. LATEST EDITION. ALL WELDING ELECTRODES SHALL CONFORM TO AWS A5.1, GRADE E-70. MINIMUM WELDING PROCESS SHALL BE ARC WELDING AWS E7014 OR MIG WELDING AWS ER70S-6.

A. EMBEDMENT DEPTH DOES NOT INCLUDE STUCCO FINISH.

B. ANCHORS SHALL BE INSTALLED IN ACCORDANCE WITH MANUFACTURERS

8. FOAMED IN PLACE INSULATION, TESTED IN ACCORDANCE WITH ASTM E-84 AND

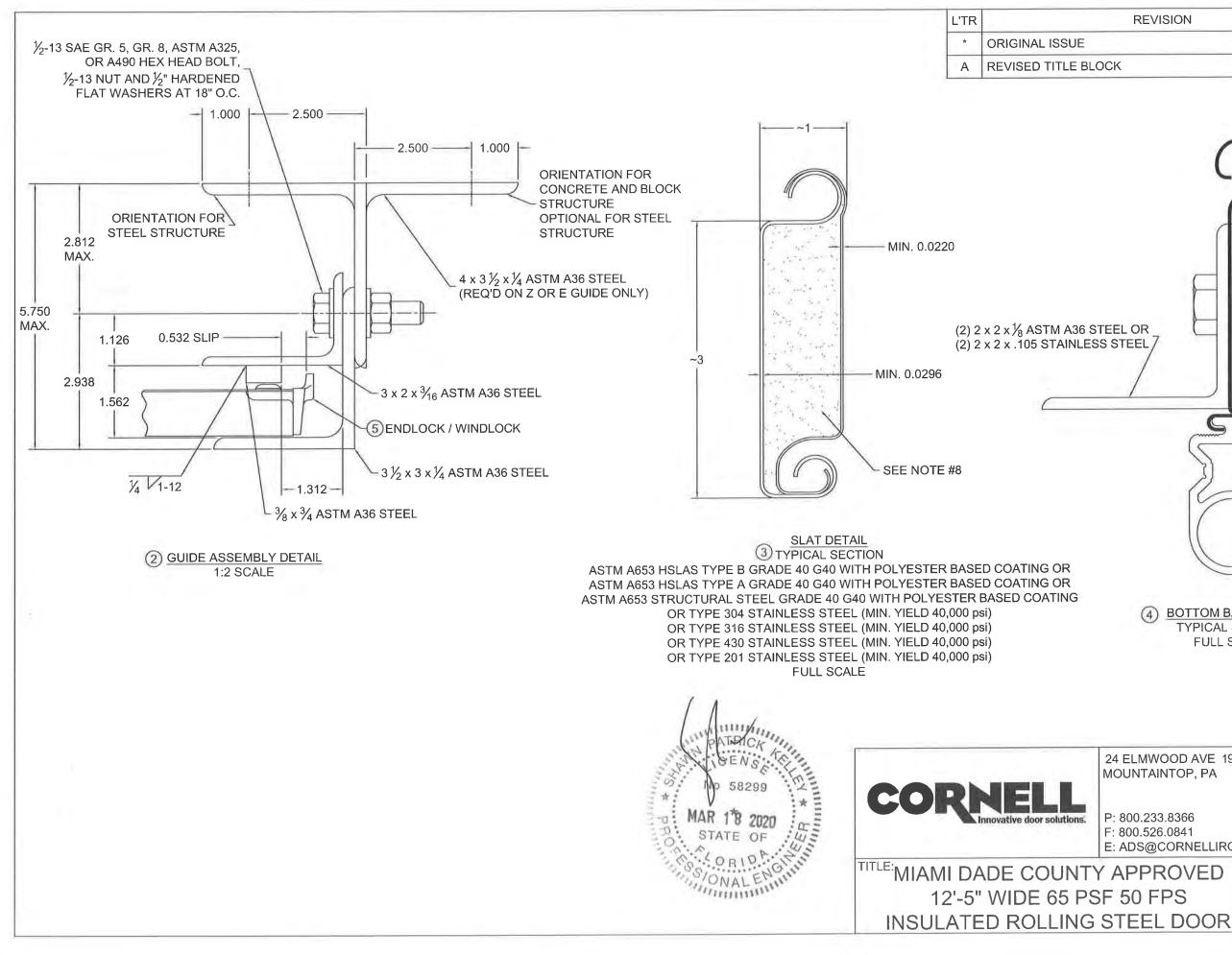
9. DOOR MAY BE INSTALLED ON THE INSIDE OR OUTSIDE OF AN EXTERIOR WALL 10. A 33% INCREASE IN ALLOWABLE STRESS HAS NOT BEEN USED IN THE DESIGN

11. SLIDE BOLTS ARE NOT REQUIRED FOR WINDLOAD RESISTANCE. SLIDE BOLTS ARE ONLY REQUIRED ON PUSH UP OPERATED UNITS FOR FORCED ENTRY RESISTANCE. LOCKING IS TO BE PROVIDED BY OTHERS OR AS CYLINDER LOCKS

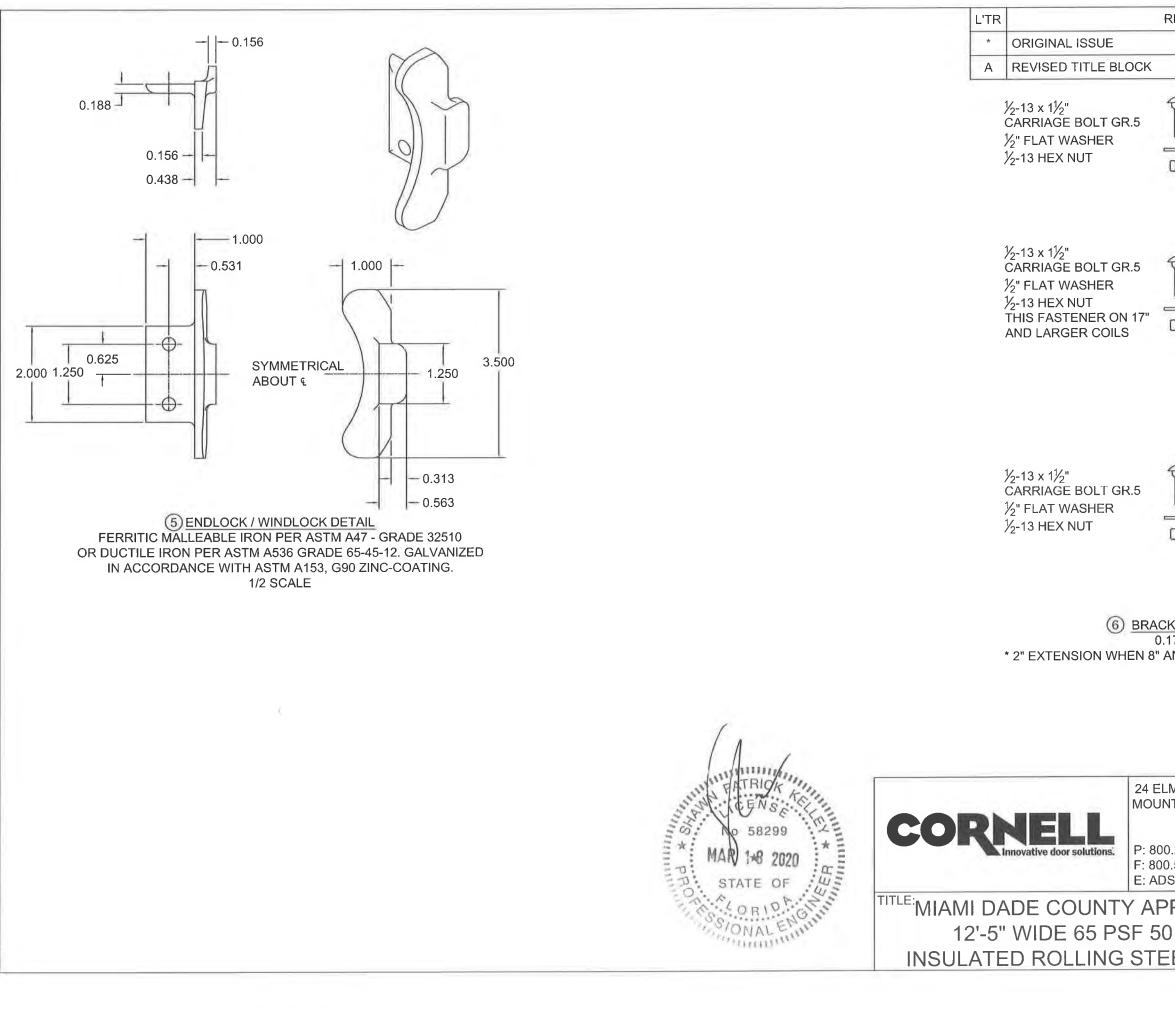
12. ENDLOCK/WINDLOCKS ARE SECURED TO EACH END OF ALTERNATING SLATS WITH TWO 1/4" RIVETS PER END RESULTING IN ALTERNATE SLAT WINDLOCK

13. GUIDE ASSEMBLY AND BOTTOM BAR ARE TO BE PROTECTED FROM CORROSION WITH POLYESTER POWDER COATING WHEN NOT MINIMUM G90

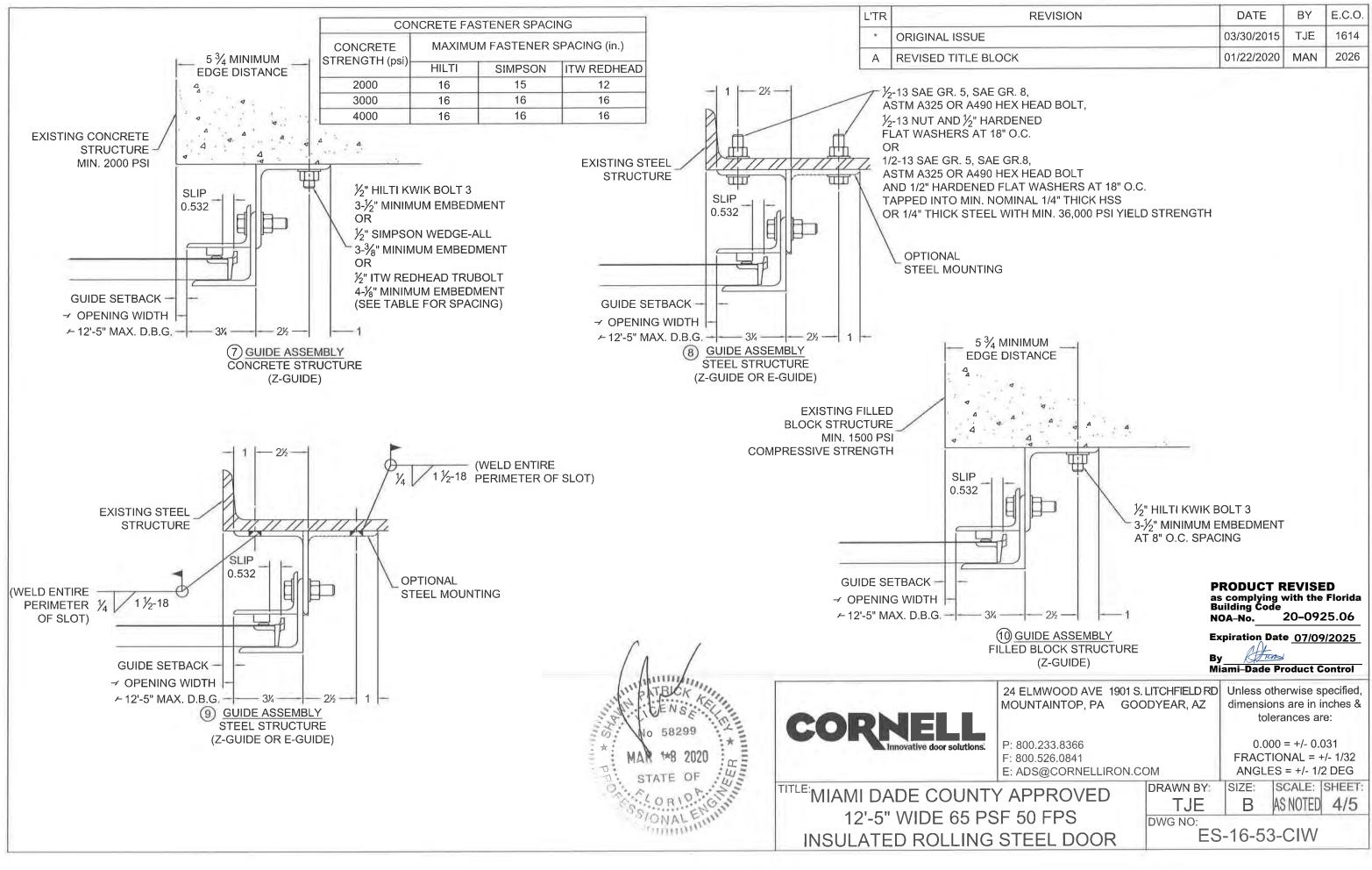
ELMWOOD AVE 1901 S. UNTAINTOP, PA GOC	Unless otherwise specified, dimensions are in inches & tolerances are:			
800.233.8366 800.526.0841 ADS@CORNELLIRON.CO	ом	FRAC	000 = +/- 0.031 FIONAL = +/- 1/32 ES = +/- 1/2 DEG	
PPROVED	DRAWN BY: TJE DWG NO: FS	SIZE: B	SCALE: SHEET ASNOTED 1/5 3-CIW	- 1
EEL DOOR	10-0			



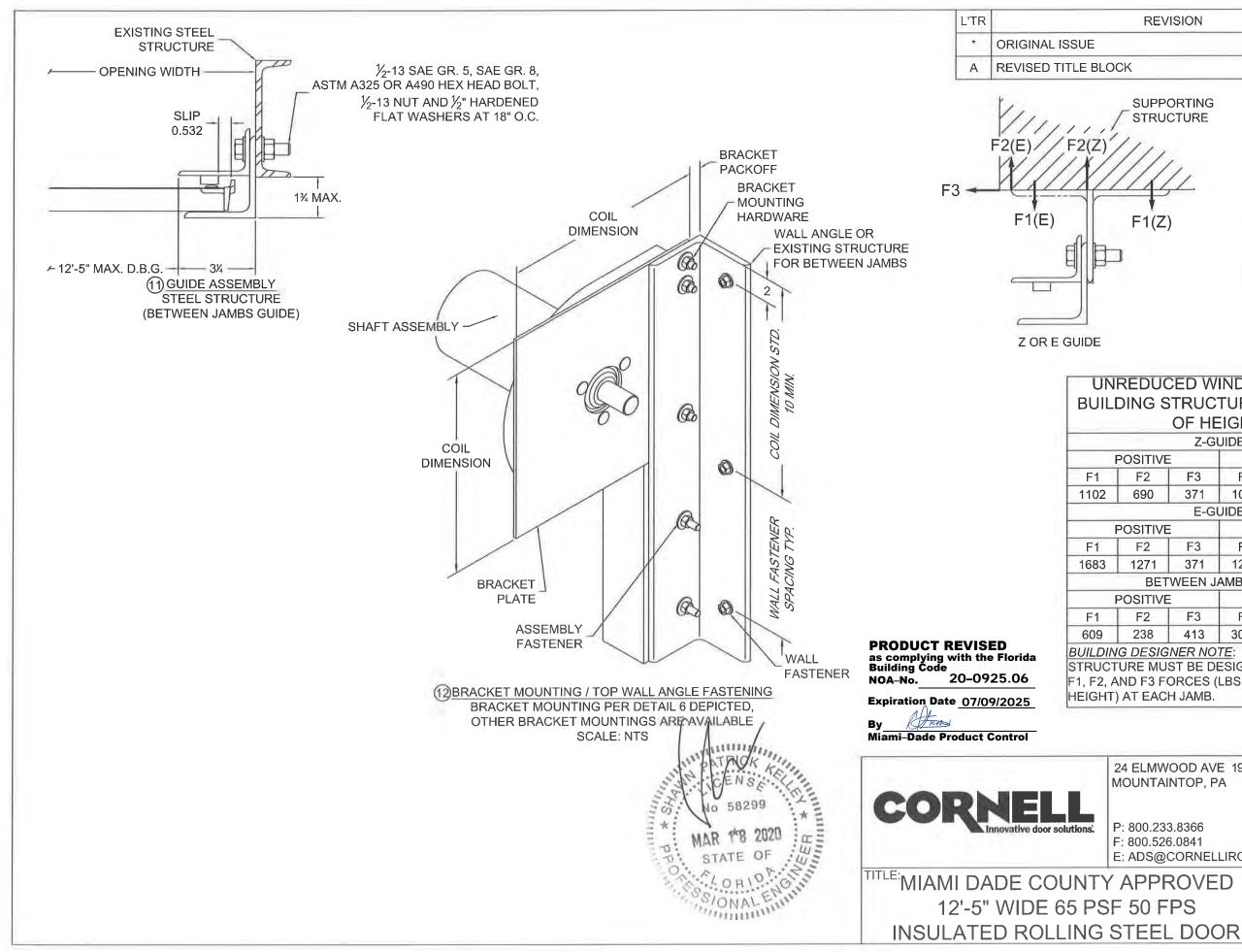
REVISION		DATE	BY	E.C.O.
		03/30/2015	TJE	1614
	_	01/22/2020	MAN	2026
	OPT WE/OR	x 1" SAE GF HEAD BOLT 3" ON CENTE 3" ON CENTE TIONS: ATHERING ( SENSING EI	AND NU ER	
BOTTOM BAR DETA TYPICAL SECTION FULL SCALE	PR( as c Build NOA	ration Date	th the F )-0925 <u>07/09/2</u>	lorida 5.06 2025
ELMWOOD AVE 1901 S. LITO	HEIEI D DD	Unless othe	nwise s	necified
	EAR, AZ	dimensions		nches &
800.233.8366 800.526.0841 ADS@CORNELLIRON.COM	RAWN BY:	FRACTIO ANGLES SIZE: S	= +/- 1/2	-/- 1/32
50 FPS	VG NO:			610
TEEL DOOR	ES	ES-16-53-CIW		



REVISION	DATE	BY	E.C.O.
	03/30/2015	TJE	1614
	01/22/2020	MAN	2026
as Bi	RODUCT R complying w uilding Code		Florida
Ву	xpiration Date		
ELMWOOD AVE 1901 S. LITCHFIELD RE DUNTAINTOP, PA GOODYEAR, AZ	dimensions		nches &
800.233.8366 800.526.0841 ADS@CORNELLIRON.COM	FRACTIO ANGLES	= +/- 1/2	-/- 1/32 2 DEG
PPROVED DRAWN BY: TJE	100	CALE: SNOTED	SHEET: 3/5
50 FPS DWG NO:			0/0
TEEL DOOR ES	5-16-53-	CIW	



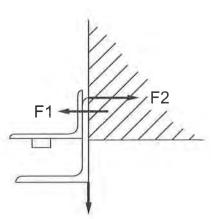
REVISION	DATE	BY	E.C.O
	03/30/2015	TJE	1614
<u> </u>	01/22/2020	MAN	2026



REVISION	DATE	BY	E.C.O.
REVISION	DATE	DI	E.0.0.
	03/30/2015	TJE	1614
<	01/22/2020	MAN	2026

SUPPORTING STRUCTURE

F1(Z)



F3

BETWEEN JAMBS GUIDE

EDII			DOFO	ON			
			RCES				
ING S			(LBS / F	-00	F		
	OF HE	EIGHT)			-		
	Z-GI	JIDE					
OSITIVE		N	NEGATIVE		NEGATIVE		
F2	F3	F1	F2	F3			
690	371	1021	1434	371			
	E-Gl	JIDE					
OSITIVE		N	IEGATIVE	Ξ			
F2	F3	F1	F2	F3			
1271	371	1211	1624	371			
BET	WEEN J	AMBS GL	JIDE				
OSITIVE		NEGATIVE		-			
F2	F3	F1	F2	F3			
238	413	3058	2687	413			
	NER NO				27 A		
			TO SUP				
		LBS./FT.	OF OPEN	IING			
ATEAC	H JAMB.						
					Unless otherwise specified, dimensions are in inches &		
	DUNTAINTOP, PA GOODYEAR, AZ dimensions are in inches & tolerances are:						

es are: 0.000 = +/- 0.031 P: 800.233.8366 FRACTIONAL = +/- 1/32F: 800.526.0841 ANGLES = +/- 1/2 DEG E: ADS@CORNELLIRON.COM SIZE: SCALE: SHEET DRAWN BY: TJE В ASNOTED 5/5 DWG NO: ES-16-53-CIW