

DEPARTMENT OF REGULATORY AND ECONOMIC RESOURCES (RER) BOARD AND CODE ADMINISTRATION DIVISION NOTICE OF ACCEPTANCE (NOA)

Cornell Iron Works, Inc. 24 Elmwood Avenue Mountaintop, PA 18707

SCOPE: This NOA is being issued under the applicable rules and regulations governing the use of construction materials. The documentation submitted has been reviewed and accepted by Miami-Dade County RER-Product Control Section to be used in Miami-Dade County and other areas where allowed by the Authority Having Jurisdiction (AHJ).

This NOA shall not be valid after the expiration date stated below. The Miami-Dade County Product Control Section (In Miami-Dade County) and/or the AHJ (in areas other than Miami-Dade County) reserve the right to have this product or material tested for quality assurance purposes. If this product or material fails to perform in the accepted manner, the manufacturer will incur the expense of such testing and the AHJ may immediately revoke, modify, or suspend the use of such product or material within their jurisdiction. RER reserves the right to revoke this acceptance if it is determined by Miami-Dade County Product Control Section that this product or material fails to meet the requirements of the applicable building code.

This product is approved as described herein and has been designed to comply with the Florida Building Code, including the High Velocity Hurricane Zone.

DESCRIPTION: Steel Rolling Door up to 14ft-5in Wide (50 FPS Impact)

APPROVAL DOCUMENT: Drawing No. **ES-16-55-CIW**, titled "14'-5" Wide 65 PSF 50 FPS Non-Insulated Rolling Steel Door", sheets 1 through 6 of 6, dated 09/10/2014, with revision **B** dated 01/23/2020, prepared by The Cookson Company, signed and sealed by Shawn Patrick Kelley, P.E. on 03/18/2020, bearing the Miami-Dade County Product Control revision stamp with the Notice of Acceptance number and expiration date by the Miami-Dade County Product Control Section.

MISSILE IMPACT RATING: Large and Small Missile Impact Resistant

LABELING: A permanent label with the manufacturer's name or logo, one of the 2 manufacturing addresses on drawings, model number, the positive and negative design pressure rating, indicate impact rated if applicable, installation instruction drawing reference number, approval number (NOA), the applicable test standards, and the statement reading 'Miami-Dade County Product Control Approved' is to be located on the door's side track, bottom angle, or inner surface of a panel.

RENEWAL of this NOA shall be considered after a renewal application has been filed and there has been no change in the applicable building code negatively affecting the performance of this product.

TERMINATION of this NOA will occur after the expiration date or if there has been a revision or change in the materials, use, and/or manufacture of the product or process. Misuse of this NOA as an endorsement of any product, for sales, advertising or any other purposes shall automatically terminate this NOA. Failure to comply with any section of this NOA shall be cause for termination and removal of NOA.

ADVERTISEMENT: The NOA number preceded by the words Miami-Dade County, Florida, and followed by the expiration date may be displayed in advertising literature. If any portion of the NOA is displayed, then it shall be done in its entirety.

INSPECTION: A copy of this entire NOA shall be provided to the user by the manufacturer or its distributors and shall be available for inspection at the job site at the request of the Building Official.

This NOA **revises NOA # 20-0416.18** and consists of this page 1 and evidence pages E-1 and E-2, as well as approval document mentioned above.

The submitted documentation was reviewed by Carlos M. Utrera, P.E.



Atom

NOA-No. 20-0925.08 Expiration Date: July 9, 2025 Approval Date: December 10, 2020 Page 1

NOTICE OF ACCEPTANCE: EVIDENCE SUBMITTED

1. EVIDENCE SUBMITTED UNDER PREVIOUS NOA's

A. DRAWINGS "Submitted under NOA #15-0112.07"

1. Drawing No. **ES-16-55-CIW**, titled "14'-5" Wide 65 PSF 50 FPS Non-Insulated Rolling Steel Door", sheets 1 through 6 of 6, dated 09/10/2014, with revision **A** dated 03/27/2015, prepared by The Cookson Company, signed and sealed by Joseph H. Dixon, Jr., P.E.

B. TESTS "Submitted under NOA #15-0112.05"

- 1. Test reports on 1) Uniform Static Air Pressure Test, Loading per FBC, TAS 202-94
 - 2) Large Missile Impact Test per FBC, TAS 201-94 (Level 'E')
 - 3) Cyclic Wind Pressure Loading per FBC, TAS 203-94
 - 4) Forced Entry Test, per FBC, TAS 202-94
 - 5) Tensile Test per ASTM E8-08,

along with marked-up drawings and installation diagram of C20 Roll-up Garage Doors, prepared by Intertek/Architectural Testing, Inc., compliance letter and Test Report No. **D1278.01-109-18**, dated 01/29/2014, with revision 1 dated 03/25/2015, signed and sealed by Michael D. Stremmel, P.E.

2. Test report on Salt Spray Performance Test per ASTM B117-09 of G90 unpainted and G40 painted samples, prepared by Intertek, compliance letter and Test Report No. G100075502MID-002, dated 05/26/2010, signed and sealed by Rick Curkeet, P.E.

C. CALCULATIONS "Submitted under NOA #15-0112.05"

1. Calculations prepared by Joseph H. Dixon, Jr., P.E., dated 10/03/2014, signed and sealed by Joseph H. Dixon, Jr., P.E.

D. QUALITY ASSURANCE

1. Miami-Dade Department of Regulatory and Economic Resources (RER).

E. MATERIAL CERTIFICATIONS

1. None.

F. STATEMENTS "Submitted under NOA #15-0112.07"

1. Private label agreement dated 12/11/2014.

"Submitted under NOA #15-0112.05"

- 2. Statement letter of code conformance to 2010 and 5th edition (2014) FBC issued by Joseph H. Dixon, Jr., P.E., dated 01/01/2015, signed and sealed by Joseph H. Dixon, Jr., P.E.
- **3.** Statement letter of no financial interest issued by Joseph H. Dixon, Jr., P.E., dated 01/01/2015, signed and sealed by Joseph H. Dixon, Jr., P.E.

Trad

Carlos M. Utrera, P.E. Product Control Examiner NOA-No. 20-0925.08 Expiration Date: July 9, 2025 Approval Date: December 10, 2020

NOTICE OF ACCEPTANCE: EVIDENCE SUBMITTED

2. EVIDENCE SUBMITTED UNDER PREVIOUS NOA # 20-0416.18

A. DRAWINGS

1. Drawing No. ES-16-55-CIW, titled "14'-5" Wide 65 PSF 50 FPS Non-Insulated Rolling Steel Door", sheets 1 through 6 of 6, dated 09/10/2014, , with revision **B** dated 01/23/2020, prepared by The Cookson Company, signed and sealed by Shawn Patrick Kelley, P.E. on 03/18/2020.

B. TESTS

1. None.

C. CALCULATIONS "Submitted under NOA # 18-0125.03"

1. Calculations prepared by Moment Engineering+ Design, LLC, dated 01/12/2018, signed and sealed by Shawn Patrick Kelley, P.E.

D. QUALITY ASSURANCE

1. Miami-Dade Department of Regulatory and Economic Resources (RER).

E. MATERIAL CERTIFICATIONS

1. None.

F. STATEMENTS

- Statement letter of code conformance to FBC 6th Edition (2017) and of no financial interest, dated March 21, 2020, issued by Moment Engineering+ Design, LLC, signed and sealed by Shawn Patrick Kelley, P.E.
- 2. Private label agreement dated 02/27/2020.

3. NEW EVIDENCE SUBMITTED

A. DRAWINGS

1. None.

- B. TESTS
 - 1. None.

C. CALCULATIONS

1. None.

D. QUALITY ASSURANCE

1. Miami-Dade Department of Regulatory and Economic Resources (RER).

E. MATERIAL CERTIFICATIONS

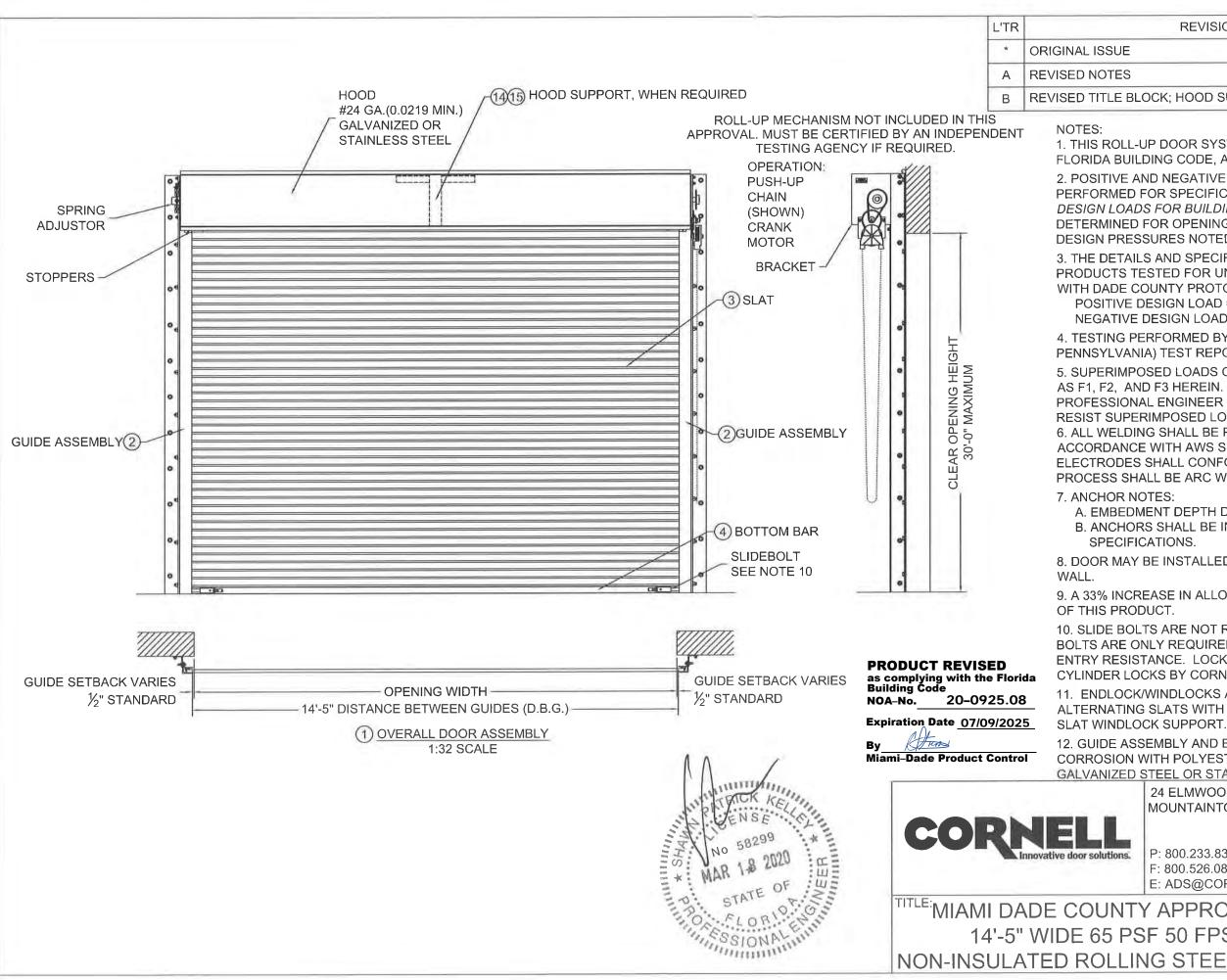
1. None.

F. STATEMENTS

Statement letter of code conformance to FBC 7th Edition (2020) and of no financial interest, dated August 12, 2020, issued by Moment Engineering + Design, LLC, signed and sealed by Shawn Patrick Kelley, P.E.

MAN

Carlos M. Utrera, P.E. Product Control Examiner NOA-No. 20-0925.08 Expiration Date: July 9, 2025 Approval Date: December 10, 2020



REVISION	DATE	BY	E.C.O.
	09/10/2014	TJE	1614
	03/27/2015	TJE	1614
OCK; HOOD SUPPORT UPDATE	01/23/2020	MAN	2026

1. THIS ROLL-UP DOOR SYSTEM IS DESIGNED IN ACCORDANCE WITH THE FLORIDA BUILDING CODE, AS A LARGE MISSILE IMPACT RESISTANT SYSTEM.

2. POSITIVE AND NEGATIVE DESIGN PRESSURE CALCULATIONS SHALL BE PERFORMED FOR SPECIFIC JOBS IN ACCORDANCE WITH ASCE 7 MINIMUM DESIGN LOADS FOR BUILDINGS AND OTHER STRUCTURES. WIND LOADS DETERMINED FOR OPENINGS SHALL BE LESS THAN OR EQUAL TO DOOR DESIGN PRESSURES NOTED BELOW.

3. THE DETAILS AND SPECIFICATIONS SHOWN HEREIN REPRESENT THE PRODUCTS TESTED FOR UNIFORM STATIC AIR PRESSURE IN CONFORMANCE WITH DADE COUNTY PROTOCOLS TAS 201, 202 AND 203.

POSITIVE DESIGN LOAD = 65 PSF

NEGATIVE DESIGN LOAD = 65 PSF

4. TESTING PERFORMED BY ARCHITECTURAL TESTING, INC. (YORK, PENNSYLVANIA) TEST REPORT No. D1278.01-109-18.

5. SUPERIMPOSED LOADS ON THE JAMBS FROM THIS DOOR ARE DESIGNATED AS F1, F2, AND F3 HEREIN. CONTRACTORS SHALL HAVE FLORIDA REGISTERED PROFESSIONAL ENGINEER VERIFY ADEQUACY OF BUILDING STRUCTURE TO RESIST SUPERIMPOSED LOAD FI, F2, AND F3.

6. ALL WELDING SHALL BE PERFORMED BY QUALIFIED WELDERS IN ACCORDANCE WITH AWS SPECIFICATIONS, LATEST EDITION. ALL WELDING ELECTRODES SHALL CONFORM TO AWS A5.1, GRADE E-70. MINIMUM WELDING PROCESS SHALL BE ARC WELDING AWS E7014 OR MIG WELDING AWS ER70S-6.

A. EMBEDMENT DEPTH DOES NOT INCLUDE STUCCO FINISH. B. ANCHORS SHALL BE INSTALLED IN ACCORDANCE WITH MANUFACTURERS

8. DOOR MAY BE INSTALLED ON THE INSIDE OR OUTSIDE OF AN EXTERIOR

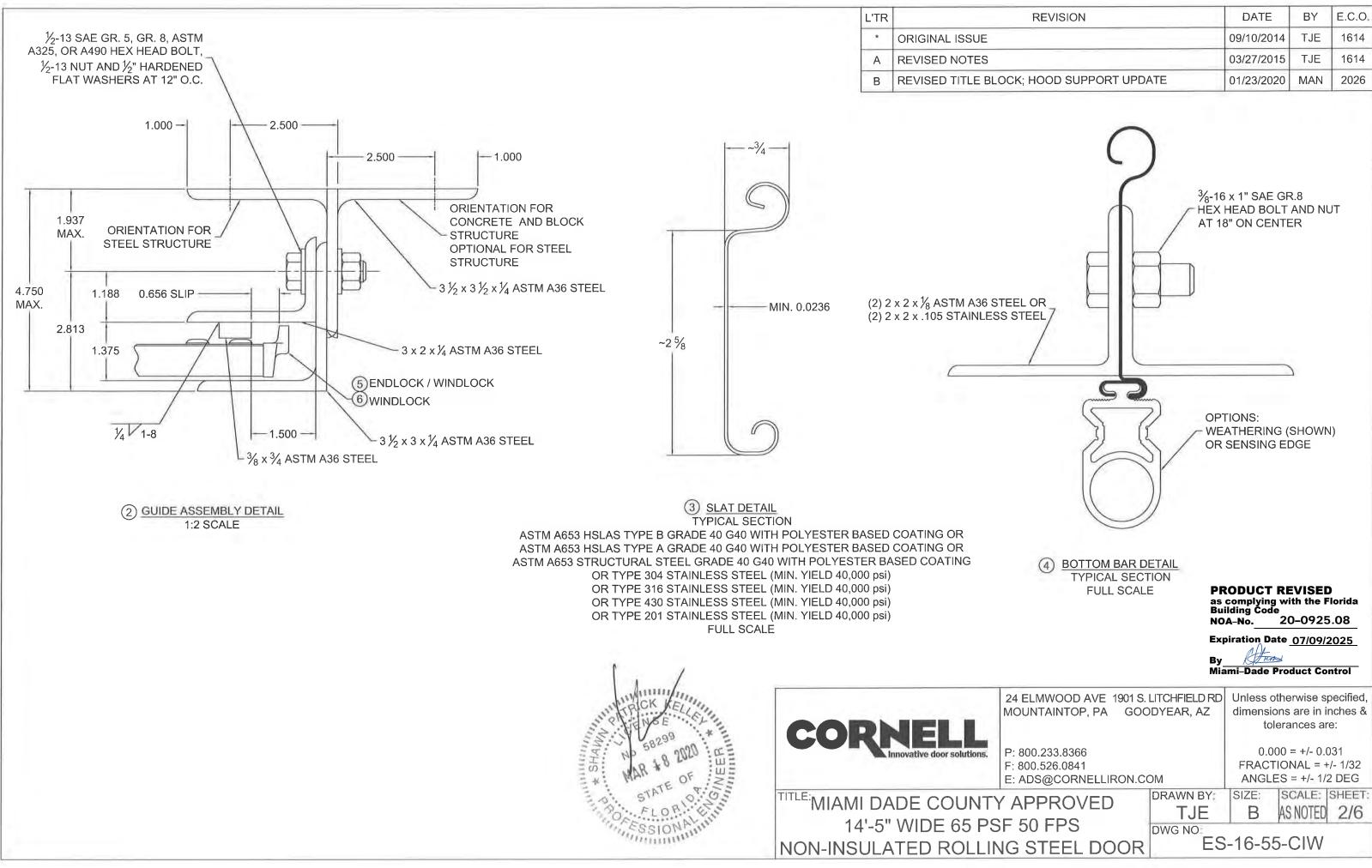
9. A 33% INCREASE IN ALLOWABLE STRESS HAS NOT BEEN USED IN THE DESIGN

10. SLIDE BOLTS ARE NOT REQUIRED FOR WINDLOAD RESISTANCE. SLIDE BOLTS ARE ONLY REQUIRED ON PUSH UP OPERATED UNITS FOR FORCED ENTRY RESISTANCE. LOCKING IS TO BE PROVIDED BY OTHERS OR AS CYLINDER LOCKS BY CORNELL IRON WORKS.

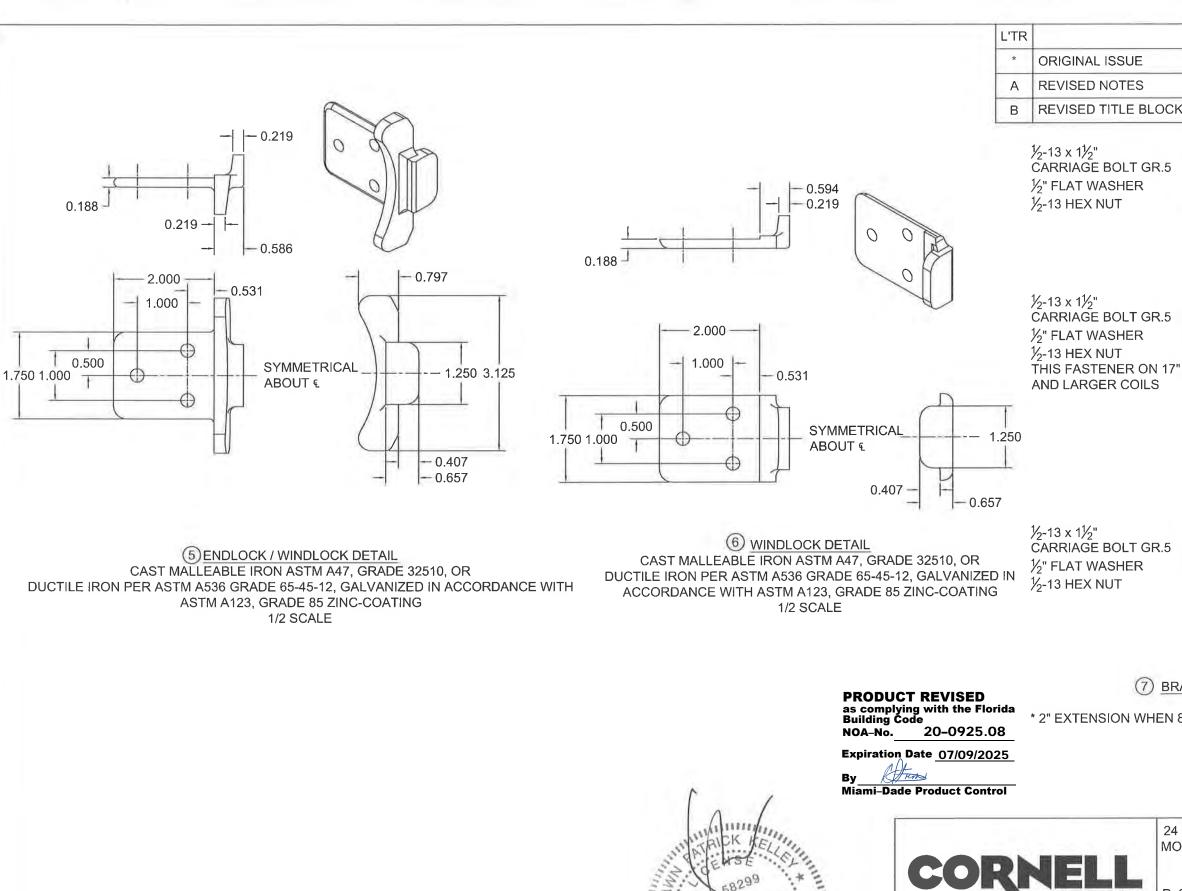
11. ENDLOCK/WINDLOCKS AND WINDLOCKS ARE SECURED TO EACH END OF ALTERNATING SLATS WITH 3 1/4" RIVETS PER END RESULTING IN CONTINUOUS

12. GUIDE ASSEMBLY AND BOTTOM BAR ARE TO BE PROTECTED FROM CORROSION WITH POLYESTER POWDER COATING WHEN NOT MINIMUM G90 GALVANIZED STEEL OR STAINLESS STEEL

24 ELMWOOD AVE 1901 S. MOUNTAINTOP, PA GOO		dimensio	therwise spons are in in lerances are	nches &
P: 800.233.8366 F: 800.526.0841 E: ADS@CORNELLIRON.CO	ОМ	FRACT	00 = +/- 0.0 TONAL = +/ ES = +/- 1/2	/- 1/32
(APPROVED	DRAWN BY:	SIZE: B	SCALE: S	sheet: 1/6
F 50 FPS IG STEEL DOOR	DWG NO: ES	-16-5	5-CIW	



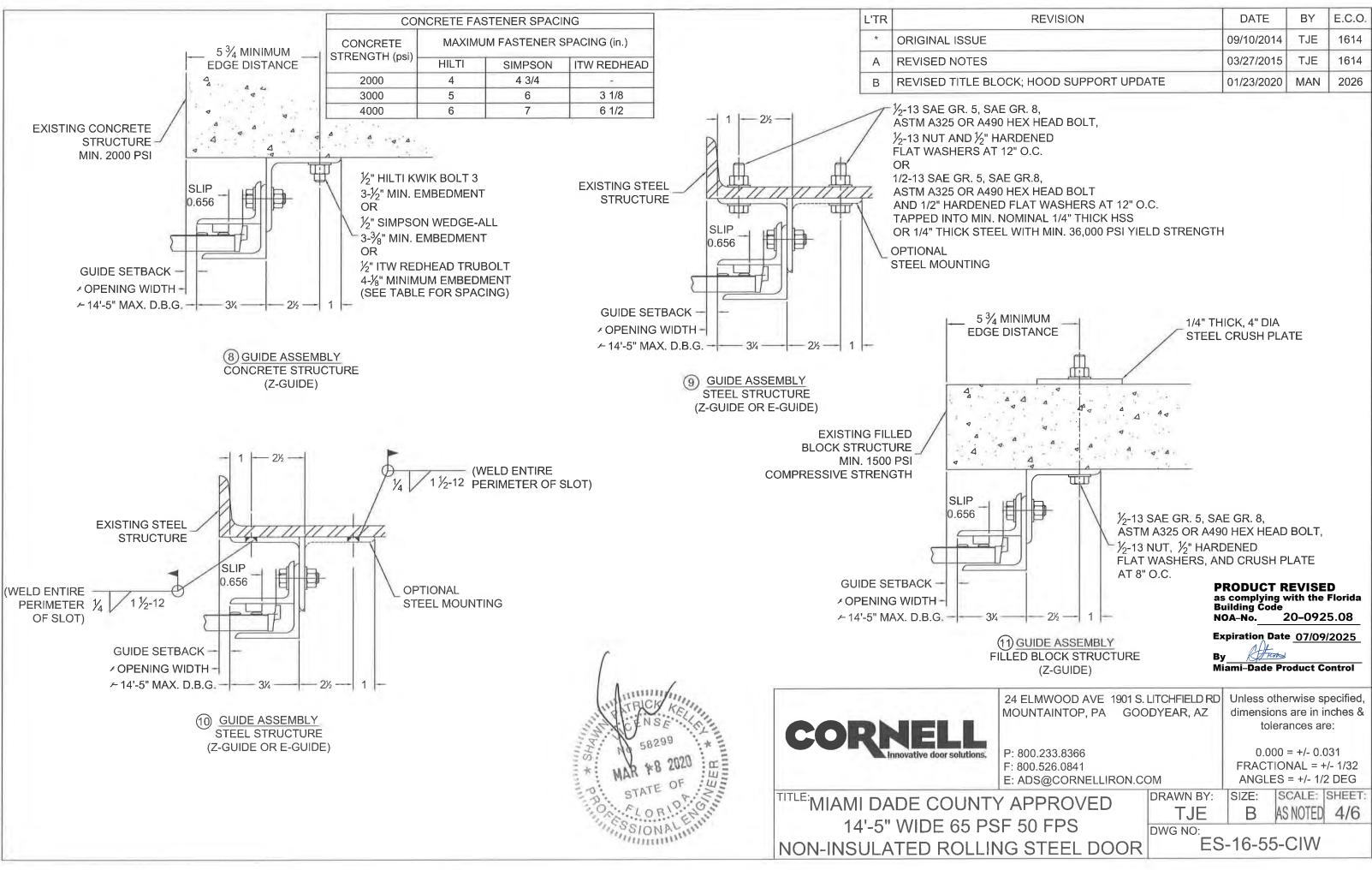
REVISION	DATE	BY	E.C.O.
	09/10/2014	TJE	1614
	03/27/2015	TJE	1614
CK; HOOD SUPPORT UPDATE	01/23/2020	MAN	2026



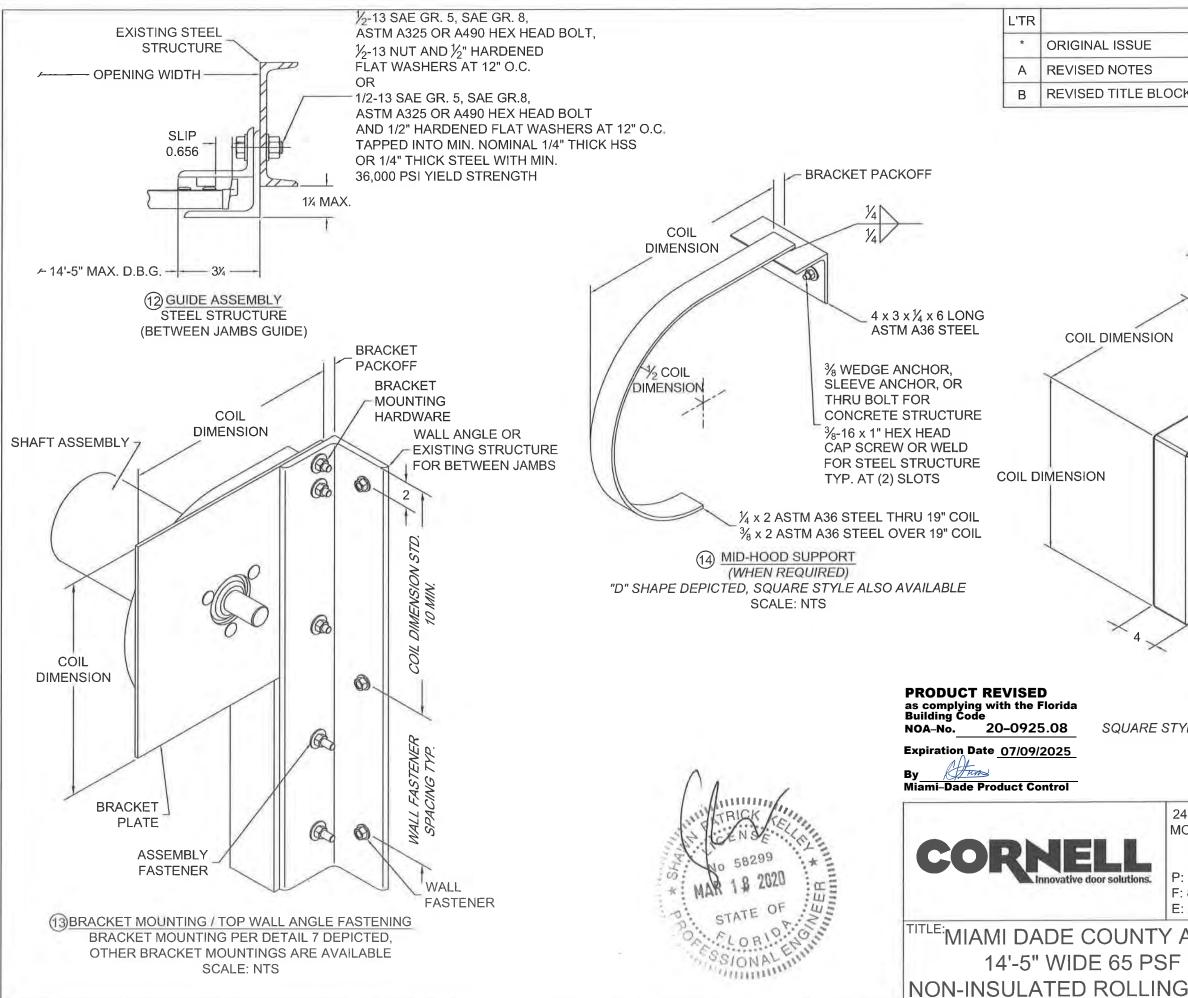
NO 58299 NO 58299 NAR KB 2020 STATE OF FLORIDE FLORIDE KESSIONAL



	DATE		500
REVISION	DATE	BY	E.C.O. 1614
	09/10/2014	TJE TJE	1614
CK; HOOD SUPPORT UPDATE	01/23/2020	MAN	2026
BRACKET MOUNTING DETAIL 0.172 MIN. THICKNESS N 8" AND LARGER SHAFT ASSEMBLY 1/4 SCALE	IS SUPPLIED		
24 ELMWOOD AVE 1901 S. LITCHFIELD I MOUNTAINTOP, PA GOODYEAR, AZ	dimensions		nches &
P: 800.233.8366 F: 800.526.0841 E: ADS@CORNELLIRON.COM	FRACTIO ANGLES	= +/- 1/2	/- 1/32 2 DEG
APPROVED TJE		CALE: NOTED	SHEET: 3/6
F 50 FPS DWG NO	ES-16-55-0		
O OTELE DOON			

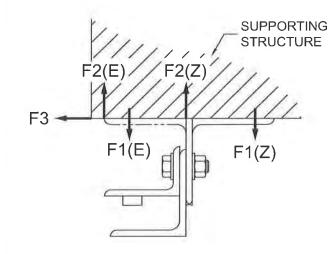


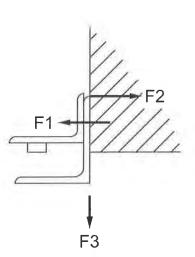
REVISION	DATE	BY	E.C.O.
	09/10/2014	TJE	1614
	03/27/2015	TJE	1614
CK; HOOD SUPPORT UPDATE	01/23/2020	MAN	2026



REVISION	DATE	BY	E.C.O.
	09/10/2014	TJE	1614
	03/27/2015	TJE	1614
CK; HOOD SUPPORT UPDATE	01/23/2020	MAN	2026
	2 x 7GA X 26 L A1011 STEE 3% WEDGE SLEEVE AN THRU BOL CONCRETE 3%-16 x 1" H CAP SCRE FOR STEEL TYP. AT MI 2X DRILLEI #14 SELF T HEX HEAD	ANCHO NCHOR, T FOR E STRUG EX HEA W OR W STRUG NIMUM D HOLE APPING	OR CTURE D /ELD CTURE S
24 ELMWOOD AVE 1901 S. LITCHFIELD R MOUNTAINTOP, PA GOODYEAR, AZ P: 800.233.8366 5: 800.526.0841	dimensions tolera 0.000	are in ii ances ar = +/- 0.0	nches & e:)31
OUNTAINTOP, PA GOODYEAR, AZ P: 800.233.8366 F: 800.526.0841 E: ADS@CORNELLIRON.COM	dimensions tolera 0.000 FRACTIO ANGLES	are in il ances ar = +/- 0.0 NAL = + = +/- 1/2	nches & e:)31 /- 1/32 2 DEG
ADUNTAINTOP, PA GOODYEAR, AZ 2: 800.233.8366 5: 800.526.0841 5: ADS@CORNELLIRON.COM APPROVED DRAWN BY:	dimensions tolera 0.000 FRACTIO ANGLES SIZE S	are in ii ances ar = +/- 0.0 NAL = + = +/- 1/2 CALE:	nches & e:)31 /- 1/32 2 DEG SHEET:
OUNTAINTOP, PA GOODYEAR, AZ 2: 800.233.8366 5: 800.526.0841 5: ADS@CORNELLIRON.COM	dimensions tolera 0.000 FRACTIO ANGLES SIZE S	are in il ances ar = +/- 0.0 NAL = + = +/- 1/2	nches & e:)31 /- 1/32 2 DEG

L'TR		REVISION	DATE	BY	E.C.O.
*	ORIGINAL ISSUE		09/10/2014	TJE	1614
A	REVISED NOTES		03/27/2015	TJE	1614
В	REVISED TITLE BL	OCK; HOOD SUPPORT UPDATE	01/23/2020	MAN	2026
			PRODUCT I as complying Building Code NOA-No Expiration Dat By Miami-Dade Provide	with the 20–092 te <u>07/09</u>	Florida 25.08 9/2025
R		24 ELMWOOD AVE 1901 S. LITCHFIEL MOUNTAINTOP, PA GOODYEAR, P: 800.233.8366 F: 800.526.0841 E: ADS@CORNELLIRON.COM	as complying Building Code NOA-No Expiration Dat By Miami-Dade Pr DRD Unless othe dimensions tolera 0.000 FRACTIO	with the $20-092$ te $07/09$ roduct C erwise sp are in in ances ar = +/- 0.0 NAL = +	 Florida 25.08 9/2025 control pecified, nches & e: 031 -/- 1/32
		MOUNTAINTOP, PA GOODYEAR, P: 800.233.8366 F: 800.526.0841 E: ADS@CORNELLIRON.COM	as complying Building Code NOA-No Expiration Dat By Miami-Dade Pr DRD Unless othe dimensions tolera 0.000 FRACTIO ANGLES BY: SIZE: S	with the $20-092$ te $07/09$ roduct C erwise sp are in in ances are = +/- 0.0 NAL = + = +/- 1/2 CALE:	Plorida 25.08 9/2025 Control pecified, nches & e: 031 -/- 1/32 2 DEG SHEET:
I DA		MOUNTAINTOP, PA GOODYEAR, P: 800.233.8366 F: 800.526.0841 E: ADS@CORNELLIRON.COM APPROVED DRAWN T.I	as complying Building Code NOA-No	with the 20–092 te 07/09 roduct C erwise sp arces are ances are = +/- 0.0 NAL = + = +/- 1/2	Florida 25.08 9/2025 Control Decified, nches & e: 031 -/- 1/32





Z OR E GUIDE

BETWEEN JAMBS GUIDE

		OF HE	EIGHT)		
		Z-G	JIDE		
POSITIVE			N	IEGATIVI	-
F1	F2	F3	F1	F2	F3
1986	1508	1913	3156	3634	1913
		E-G	JIDE		-
	POSITIVE		N	EGATIV	Ξ
F1	F2	F3	F1	F2	F3
6517	6039	1913	6338	6816	1913
	BET	WEEN J	AMBS GL	IIDE	
	POSITIVE		NEGATIVE		
F1	F2	F3	F1	F2	F3
3745	1832	478	8004	6091	478
	G DESIG	NER NO	TE:		



