

11805 SW 26 Street, Room 208 Miami, Florida 33175-2474 T (786) 315-2590 F (786) 315-2599 www.miamidade.gov/economy

### DEPARTMENT OF REGULATORY AND ECONOMIC RESOURCES (RER) BOARD AND CODE ADMINISTRATION DIVISION NOTICE OF ACCEPTANCE (NOA)

# Cornell Iron Works, Inc. 24 Elmwood Avenue Mountaintop, PA 18707

### Scope:

This NOA is being issued under the applicable rules and regulations governing the use of construction materials. The documentation submitted has been reviewed and accepted by Miami-Dade County RER-Product Control Section to be used in Miami-Dade County and other areas where allowed by the Authority Having Jurisdiction (AHJ).

This NOA shall not be valid after the expiration date stated below. The Miami-Dade County Product Control Section (In Miami-Dade County) and/or the AHJ (in areas other than Miami-Dade County) reserve the right to have this product or material tested for quality assurance purposes. If this product or material fails to perform in the accepted manner, the manufacturer will incur the expense of such testing and the AHJ may immediately revoke, modify, or suspend the use of such product or material within their jurisdiction. RER reserves the right to revoke this acceptance if it is determined by Miami-Dade County Product Control Section that this product or material fails to meet the requirements of the applicable building code.

This product is approved as described herein and has been designed to comply with the Florida Building Code, including the High Velocity Hurricane Zone.

### **DESCRIPTION:** Insulated Steel Rolling Door up to 14ft-5in Wide (80 FPS Impact)

**APPROVAL DOCUMENT:** Drawing No. **ES-16-57-CIW**, titled "14'-5" Wide 120 PSF 80 FPS Insulated Rolling Steel Door", sheets 1 through 6 of 6, dated 01/06/2015, with revision **B** dated 01/23/2020, prepared by The Cookson Company, signed and sealed by Shawn Patrick Kelley, P.E. on 03/18/2020, bearing the Miami-Dade County Product Control revision stamp with the Notice of Acceptance number and expiration date by the Miami-Dade County Product Control Section.

# MISSILE IMPACT RATING: Large and Small Missile Impact Resistant

**LABELING:** A permanent label with the manufacturer's name or logo, one of the 2 manufacturing addresses on drawings, model number, the positive and negative design pressure rating, indicate impact rated if applicable, installation instruction drawing reference number, approval number (NOA), the applicable test standards, and the statement reading 'Miami-Dade County Product Control Approved' is to be located on the door's side track, bottom angle, or inner surface of a panel.

**RENEWAL** of this NOA shall be considered after a renewal application has been filed and there has been no change in the applicable building code negatively affecting the performance of this product.

**TERMINATION** of this NOA will occur after the expiration date or if there has been a revision or change in the materials, use, and/or manufacture of the product or process. Misuse of this NOA as an endorsement of any product, for sales, advertising or any other purposes shall automatically terminate this NOA. Failure to comply with any section of this NOA shall be cause for termination and removal of NOA.

**ADVERTISEMENT:** The NOA number preceded by the words Miami-Dade County, Florida, and followed by the expiration date may be displayed in advertising literature. If any portion of the NOA is displayed, then it shall be done in its entirety.

**INSPECTION:** A copy of this entire NOA shall be provided to the user by the manufacturer or its distributors and shall be available for inspection at the job site at the request of the Building Official.

This NOA **revises NOA # 20-046.19** and consists of this page 1 and evidence pages E-1 and E-2, as well as approval document mentioned above.

The submitted documentation was reviewed by Carlos M. Utrera, P.E.



NOA-No. 20-0925.09 Expiration Date: July 9, 2025 Approval Date: December 10, 2020 Page 1



# **NOTICE OF ACCEPTANCE:** EVIDENCE SUBMITTED

# 1. EVIDENCE SUBMITTED UNDER PREVIOUS NOA's

### A. DRAWINGS "Submitted under NOA #15-0318.08"

1. Drawing No. **ES-16-57-CIW**, titled "14'-5" Wide 120 PSF 80 FPS Insulated Rolling Steel Door", sheets 1 through 6 of 6, dated 01/06/2015, with revision **A** dated 05/19/2015, prepared by The Cookson Company, signed and sealed by Joseph H. Dixon, Jr., P.E.

# B. TESTS "Submitted under NOA #15-0318.05"

- 1. Test reports on 1) Uniform Static Air Pressure Test, Loading per FBC, TAS 202-94
  - 2) Large Missile Impact Test per FBC, TAS 201-94 (Level 'E')
  - 3) Cyclic Wind Pressure Loading per FBC, TAS 203-94
  - 4) Forced Entry Test, per FBC, TAS 202-94
  - 5) Tensile Test per ASTM E8-08,

along with marked-up drawings and installation diagram of Thermiser Roll-up Garage Doors, prepared by Intertek/Architectural Testing, Inc., Test Report No. **D1278.02-109-18**, dated 01/29/2014, signed and sealed by Michael D. Stremmel, P.E.

- 2. Test report on Salt Spray Performance Test per ASTM B117-09 of G90 unpainted and G40 painted samples, prepared by Intertek, Test Report No. G100075502MID-002, dated 05/26/2010, signed and sealed by Rick Curkeet, P.E.
- 3. Test Report on Ignition Temperature per ASTM D1929 and Flame Spread/ Smoke Density per ASTM E84 of polyurethane foam, prepared by ETC Laboratories, Repot # ETC-07-1071-18738.0, dated 03/26/2007, signed and sealed by Joseph L. Doldan, P.E.

# C. CALCULATIONS "Submitted under NOA #15-0318.05"

1. Calculations prepared by Joseph H. Dixon, Jr., P.E., dated 02/02/2015, signed and sealed by Joseph H. Dixon, Jr., P.E.

# D. QUALITY ASSURANCE

1. Miami-Dade Department of Regulatory and Economic Resources (RER)

# E. MATERIAL CERTIFICATIONS

1. None.

# F. STATEMENTS "Submitted under NOA #15-0318.08"

1. Private label agreement dated 02/20/2015.

# "Submitted under NOA #15-0318.05"

- 2. Statement letter of code conformance to 2010 and 5<sup>th</sup> edition (2014) FBC issued by Joseph H. Dixon, Jr., P.E., dated 03/11/2015, signed and sealed by Joseph H. Dixon, Jr., P.E.
- **3.** Statement letter of no financial interest issued by Joseph H. Dixon, Jr., P.E., dated 03/11/2015, signed and sealed by Joseph H. Dixon, Jr., P.E.

Carlos M. Utrera, P.E. Product Control Examiner NOA-No. 20-0925.09 Expiration Date: July 9, 2025 Approval Date: December 10, 2020

### NOTICE OF ACCEPTANCE: EVIDENCE SUBMITTED

### 2. EVIDENCE SUBMITTED UNDER PREVIOUS NOA # 20-0416.19

#### A. DRAWINGS

**1.** Drawing No. **ES-16-57-CIW**, titled "14'-5" Wide 120 PSF 80 FPS Insulated Rolling Steel Door", sheets 1 through 6 of 6, dated 01/06/2015, with revision B dated 01/23/2020, prepared by The Cook son Company, signed and sealed by Shawn Patrick Kelley, P.E. on 03/18/2020.

#### B. TESTS

1. None.

#### C. CALCULATIONS "Submitted under NOA # 18-0125.04"

1. Calculations prepared by Moment Engineering+ Design, LLC, dated 01/12/2018, signed and sealed by Shawn Patrick Kelley, P.E.

#### D. QUALITY ASSURANCE

1. Miami-Dade Department of Regulatory and Economic Resources (RER).

### E. MATERIAL CERTIFICATIONS

1. None.

#### F. STATEMENTS

- Statement letter of code conformance to FBC 6<sup>th</sup> Edition (2017) and of no financial interest, dated March 21, 2020, issued by Moment Engineering+ Design, LLC, signed and sealed by Shawn Patrick Kelley, P.E.
- **2.** Private label a greement dated 02/27/2020.

### **3.** NEW EVIDENCE SUBMITTED

#### A. DRAWINGS

- 1. None.
- B. TESTS
  - 1. None.

### C. CALCULATIONS

1. None.

#### D. QUALITY ASSURANCE

1. Miami-Dade Department of Regulatory and Economic Resources (RER).

### E. MATERIAL CERTIFICATIONS

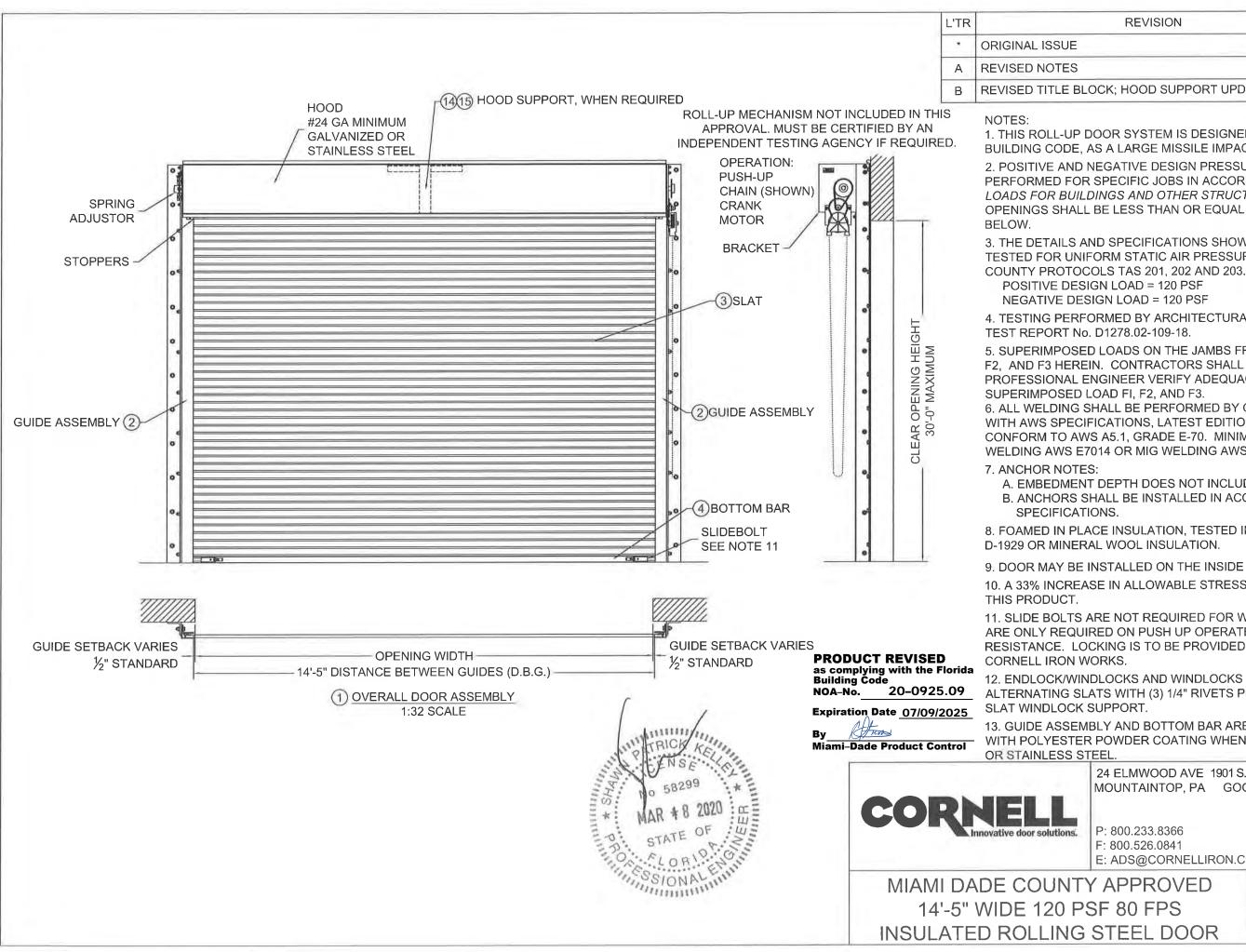
1. None.

### F. STATEMENTS

1. Statement letter of code conformance to FBC 7<sup>th</sup> Edition (2020) and of no financial interest, dated August 12, 2020, issued by Moment Engineering + Design, LLC, signed and sealed by Shawn Patrick Kelley, P.E.

TAD

Carlos M. Utrera, P.E. Product Control Examiner NOA-No. 20-0925.09 Expiration Date: July 9, 2025 Approval Date: December 10, 2020



REVISION	DATE	BY	E.C.O.
	01/06/2015	TJE	1614
	05/19/2015	TJE	1614
OCK; HOOD SUPPORT UPDATE	01/23/2020	MAN	2026

1. THIS ROLL-UP DOOR SYSTEM IS DESIGNED IN ACCORDANCE WITH THE FLORIDA BUILDING CODE, AS A LARGE MISSILE IMPACT RESISTANT SYSTEM.

2. POSITIVE AND NEGATIVE DESIGN PRESSURE CALCULATIONS SHALL BE PERFORMED FOR SPECIFIC JOBS IN ACCORDANCE WITH ASCE 7 MINIMUM DESIGN LOADS FOR BUILDINGS AND OTHER STRUCTURES. WIND LOADS DETERMINED FOR OPENINGS SHALL BE LESS THAN OR EQUAL TO DOOR DESIGN PRESSURES NOTED

3. THE DETAILS AND SPECIFICATIONS SHOWN HEREIN REPRESENT THE PRODUCTS TESTED FOR UNIFORM STATIC AIR PRESSURE IN CONFORMANCE WITH DADE

NEGATIVE DESIGN LOAD = 120 PSF

4. TESTING PERFORMED BY ARCHITECTURAL TESTING, INC. (YORK, PENNSYLVANIA)

5. SUPERIMPOSED LOADS ON THE JAMBS FROM THIS DOOR ARE DESIGNATED AS F1. F2, AND F3 HEREIN. CONTRACTORS SHALL HAVE FLORIDA REGISTERED

PROFESSIONAL ENGINEER VERIFY ADEQUACY OF BUILDING STRUCTURE TO RESIST

6. ALL WELDING SHALL BE PERFORMED BY QUALIFIED WELDERS IN ACCORDANCE WITH AWS SPECIFICATIONS, LATEST EDITION. ALL WELDING ELECTRODES SHALL CONFORM TO AWS A5.1, GRADE E-70. MINIMUM WELDING PROCESS SHALL BE ARC WELDING AWS E7014 OR MIG WELDING AWS ER70S-6.

A. EMBEDMENT DEPTH DOES NOT INCLUDE STUCCO FINISH.

B. ANCHORS SHALL BE INSTALLED IN ACCORDANCE WITH MANUFACTURERS

8. FOAMED IN PLACE INSULATION, TESTED IN ACCORDANCE WITH ASTM E-84 AND

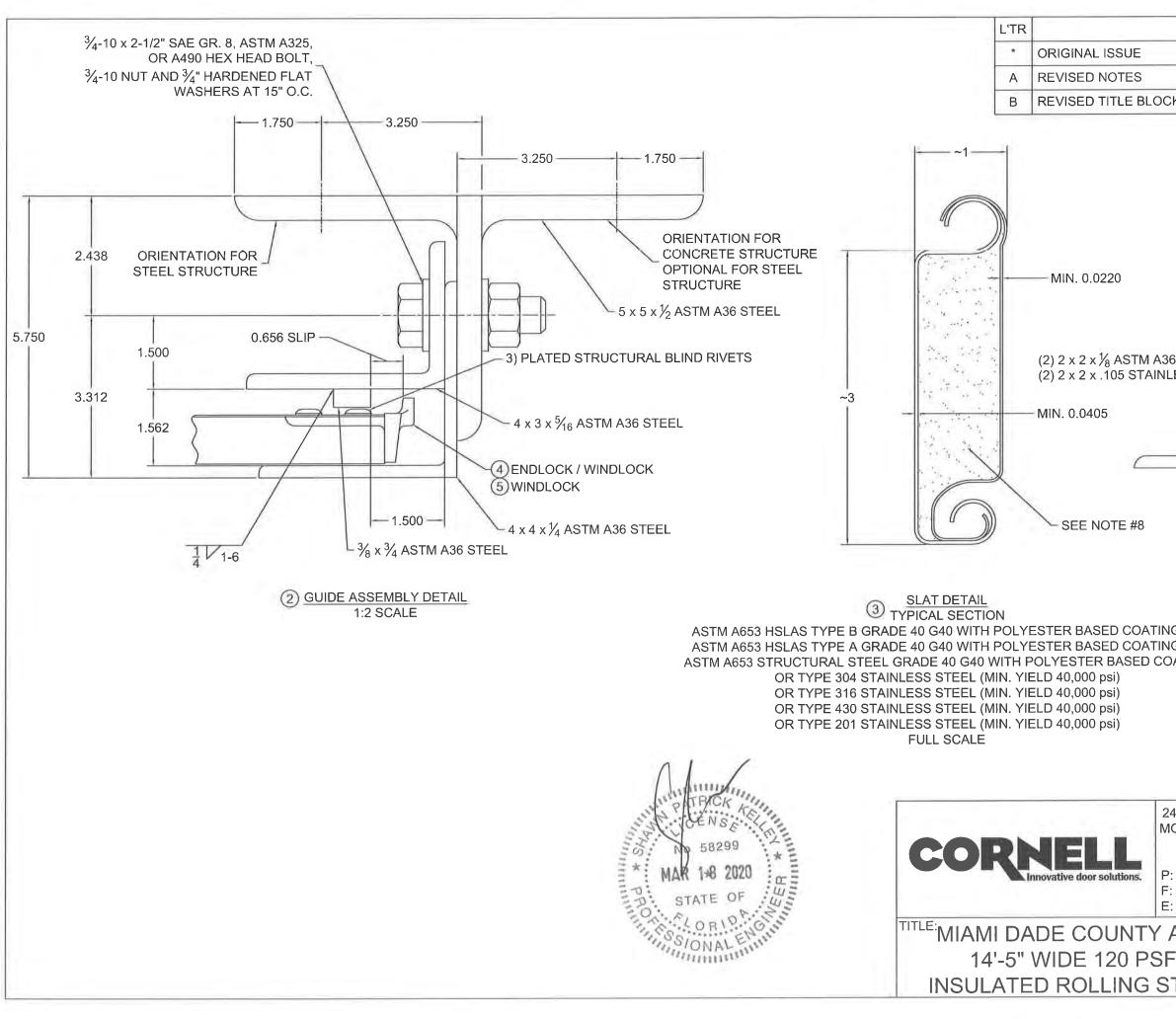
9. DOOR MAY BE INSTALLED ON THE INSIDE OR OUTSIDE OF AN EXTERIOR WALL 10. A 33% INCREASE IN ALLOWABLE STRESS HAS NOT BEEN USED IN THE DESIGN OF

11. SLIDE BOLTS ARE NOT REQUIRED FOR WINDLOAD RESISTANCE. SLIDE BOLTS ARE ONLY REQUIRED ON PUSH UP OPERATED UNITS FOR FORCED ENTRY RESISTANCE. LOCKING IS TO BE PROVIDED BY OTHERS OR AS CYLINDER LOCKS BY

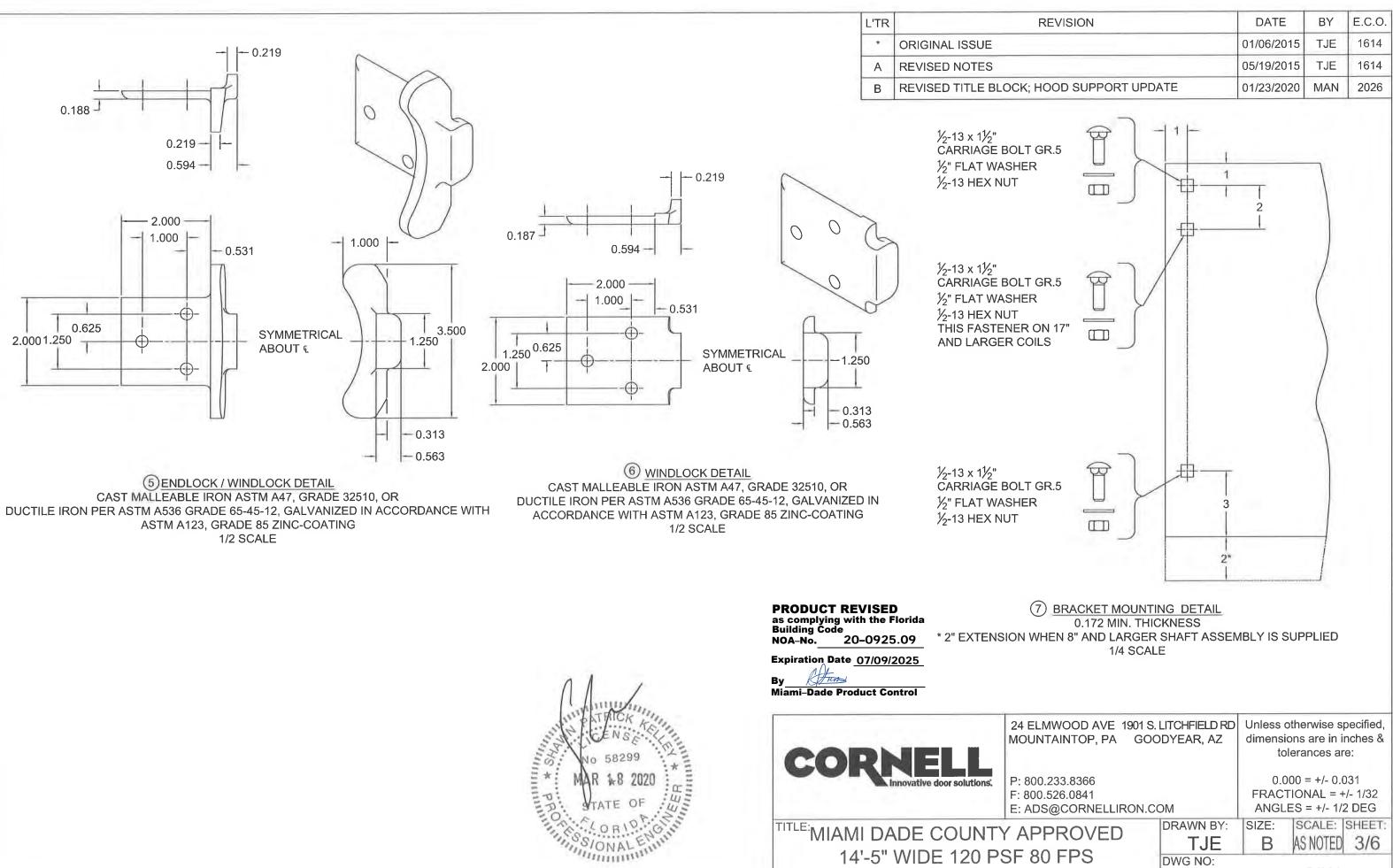
12. ENDLOCK/WINDLOCKS AND WINDLOCKS ARE SECURED TO EACH END OF ALTERNATING SLATS WITH (3) 1/4" RIVETS PER END RESULTING IN CONTINUOUS

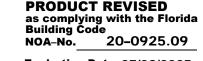
13. GUIDE ASSEMBLY AND BOTTOM BAR ARE TO BE PROTECTED FROM CORROSION WITH POLYESTER POWDER COATING WHEN NOT MINIMUM G90 GALVANIZED STEEL

24 ELMWOOD AVE 1901 S. MOUNTAINTOP, PA GOC		dimensio	otherwise sp ons are in ir erances are	nches &
P: 800.233.8366 F: 800.526.0841 E: ADS@CORNELLIRON.CO	DM	FRACT	00 = +/- 0.0 TONAL = +, ES = +/- 1/2	/- 1/32
APPROVED	DRAWN BY;	SIZE: B	SCALE: AS NOTED	sheet: 1/6
STEEL DOOR	DWG NO: ES	-16-5	7-CIW	

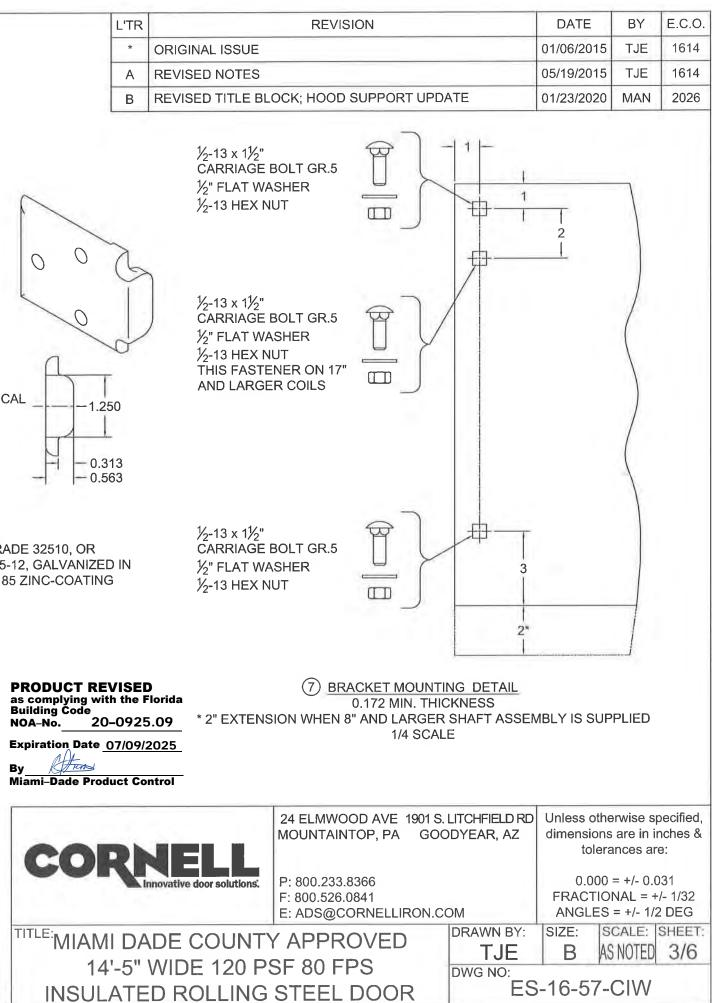


			2
REVISION	DATE	BY	E.C.O.
	01/06/2015	TJE	1614
	05/19/2015	TJE	1614
CK; HOOD SUPPORT UPDATE	01/23/2020	MAN	2026
B6 STEEL OR LESS STEEL	<sup>3</sup> / <sub>8</sub> -16 x 1" S. HEX HEAD I AT 18" ON C	BOLT A	ND NUT
FULL SCALE	OPTIONS: WEATHERIN OR SENSIN Building Code NOA-No. Expiration Dat	G EDGE REVISI with the 20–092	<b>ED</b> ● Florida 25.09
	Miami–Dade P	roduct C	Control
24 ELMWOOD AVE 1901 S. LITCHFIELD RE /IOUNTAINTOP, PA GOODYEAR, AZ	dimensions		nches &
P: 800.233.8366 F: 800.526.0841 E: ADS@CORNELLIRON.COM	0.000 FRACTIO ANGLES		/- 1/32
APPROVED DRAWN BY: TJE		CALE: NOTED	SHEET: 2/6
F 80 FPS DWG NO:			210
STEEL DOOR	S-16-57-0		

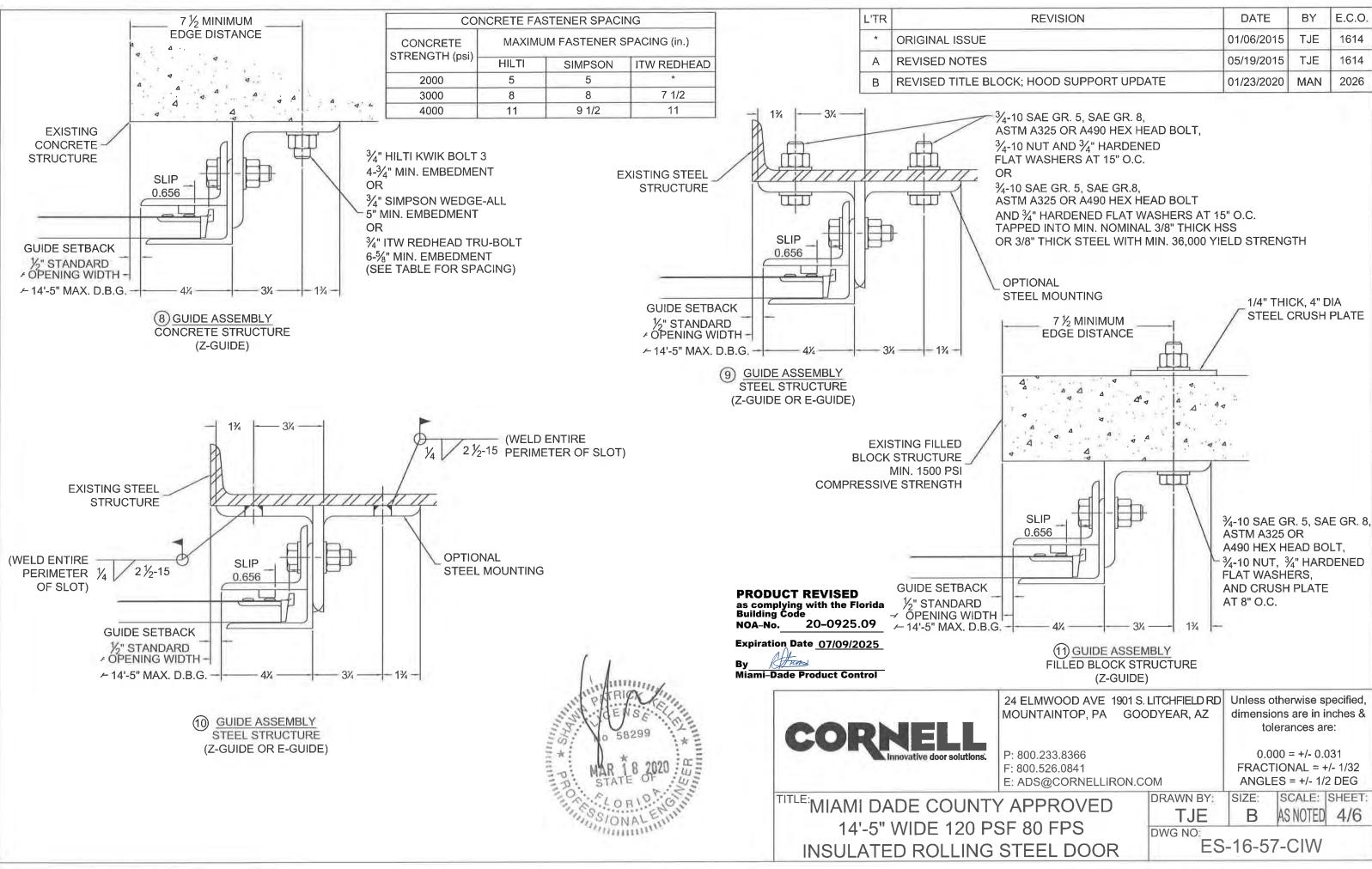




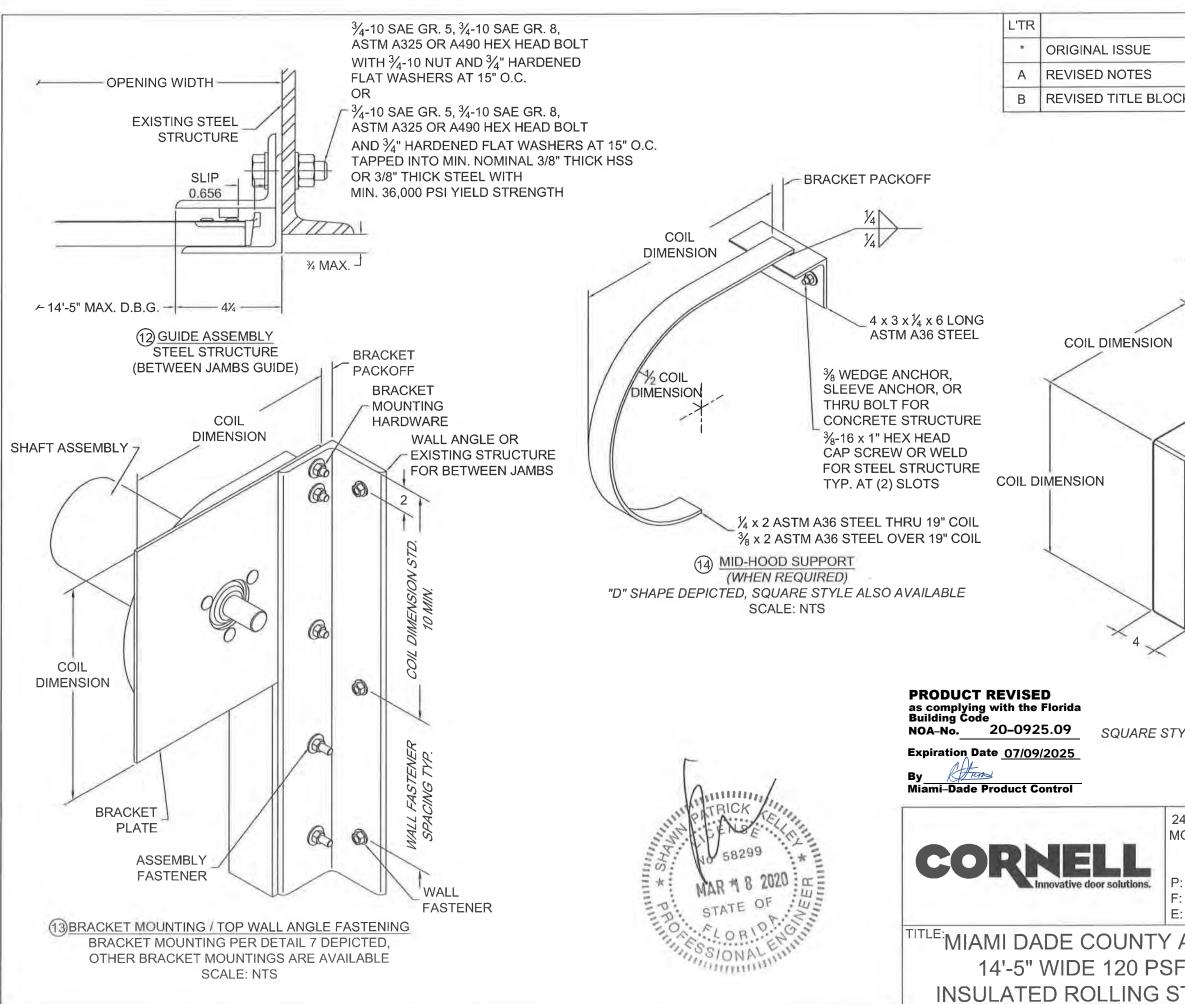






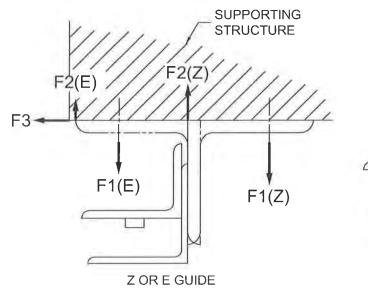


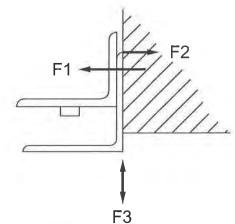
REVISION	DATE	BY	E.C.O.
	01/06/2015	TJE	1614
	05/19/2015	TJE	1614
CK; HOOD SUPPORT UPDATE	01/23/2020	MAN	2026



REVISION	DATE	BY	E.C.O.
	01/06/2015	TJE	1614
	05/19/2015	TJE	1614
CK; HOOD SUPPORT UPDATE	01/23/2020	MAN	2026
		ANCHO NCHOR, F FOR E STRU( EX HEA W OR W STRU( NIMUM D HOLE: APPING CAP SC	OR CTURE /ELD CTURE S ;:REW
MOUNTAINTOP, PA GOODYEAR, AZ	dimensions tolera	are in ii inces ar	nches & e:
P: 800.233.8366 F: 800.526.0841 E: ADS@CORNELLIRON.COM	FRACTIO ANGLES		/- 1/32 2 DEG
APPROVED F 80 FPS		NOTED	5/6

L'TR		REVISION		DATE	BY	E.C.O.
*	ORIGINAL ISSUE			01/06/2015	TJE	1614
A	REVISED NOTES			05/19/2015	TJE	1614
В		OCK; HOOD SUPPORT UP	DATE	01/23/2020	MAN	2026
				PRODUCT as complying Building Code NOA-No. Expiration Da By Ham Miami-Dade F	with the 20-09 the <u>07/0</u> Product (	e Florid 25.09 9/2025 Control
21		P: 800.233.8366 F: 800.526.0841	S. LITCHFIELD RD DODYEAR, AZ	as complying Building Code NOA-No. Expiration Da By Hiami-Dade F Unless othe dimensions tolera	with the 20-09	e Florida 25.09 9/2025 Control Decified, aches & e: 031 /- 1/32
		MOUNTAINTOP, PA GC P: 800.233.8366 F: 800.526.0841 E: ADS@CORNELLIRON.	S. LITCHFIELD RD DODYEAR, AZ COM	as complying Building Code NOA-No	with the 20-09: 20-0	e Florida 25.09 9/2025 Control Decified, aches & e: 031 /- 1/32 2 DEG SHEET
DA		MOUNTAINTOP, PA GC P: 800.233.8366 F: 800.526.0841 E: ADS@CORNELLIRON. APPROVED	S. LITCHFIELD RD DODYEAR, AZ COM DRAWN BY: TJE	as complying Building Code NOA-No	Product ( erwise sp arces are ances are = +/- 0.0 = +/- 1/2	<b>P Florid</b> <b>25.09</b> <b>9/2025</b> <b>Control</b> Decified, nches & e: 031 /- 1/32 2 DEG
DA -5"	DE COUNT WIDE 120 PS	MOUNTAINTOP, PA GC P: 800.233.8366 F: 800.526.0841 E: ADS@CORNELLIRON. APPROVED	S. LITCHFIELD RD DODYEAR, AZ	as complying Building Code NOA-No	Product ( Product (	e Florida 25.09 9/2025 Control Decifieda Decifieda Decifieda 201 /- 1/32 2 DEG SHEET





BETWEEN JAMBS GUIDE

OF HEIGHT)					
Z-GUIDE POSITIVE NEGATIVE					
F1	F2	F3	F1	F2	F3
2294	1412	2636	4176	5058	2636
		E-G	JIDE		
	POSITIVE		N	IEGATIVE	-
F1	F2	F3	F1	F2	F3
6528	5646	2636	5488	6370	2636
	BET	WEEN J	AMBS GL	JIDE	
I	POSITIVE		N	IEGATIVE	1
F1	F2	F3	F1	F2	F3
4135	1500	882	13038	10402	882
BUILDIN	G DESIG		<i>TE</i> : ESIGNED		



