

DEPARTMENT OF REGULATORY AND ECONOMIC RESOURCES (RER) BOARD AND CODE ADMINISTRATION DIVISION NOTICE OF ACCEPTANCE (NOA)

The Cookson Company 1901 South Litchfield Road Goodyear, AZ 85338

SCOPE: This NOA is being issued under the applicable rules and regulations governing the use of construction materials. The documentation submitted has been reviewed and accepted by Miami-Dade County RER-Product Control Section to be used in Miami-Dade County and other areas where allowed by the Authority Having Jurisdiction (AHJ).

This NOA shall not be valid after the expiration date stated below. The Miami-Dade County Product Control Section (In Miami-Dade County) and/ or the AHJ (in areas other than Miami-Dade County) reserve the right to have this product or material tested for quality assurance purposes. If this product or material fails to perform in the accepted manner, the manufacturer will incur the expense of such testing and the AHJ may immediately revoke, modify, or suspend the use of such product or material within their jurisdiction. RER reserves the right to revoke this acceptance if it is determined by Miami-Dade County Product Control Section that this product or material fails to meet the requirements of the applicable building code.

This product is approved as described herein and has been designed to comply with the Florida Building Code, including the High Velocity Hurricane Zone.

DESCRIPTION: Insulated Steel Rolling Door up to 12ft-5in Wide (50 FPS Impact)

APPROVAL DOCUMENT: Drawing No. **ES-16-53-TCCI**, titled "12'-5" Wide 65 PSF 50 FPS Insulated Rolling Steel Door", sheets 1 through 5 of 5, dated 03/30/2015, with revision **A** dated 01/22/2020, prepared by The Cookson Company, Inc., signed and sealed by Shawn Patrick Kelley, P.E. on 03/18/2020, bearing the Miami-Dade County Product Control Revision stamp with the Notice of Acceptance number and Expiration date by the Miami-Dade County Product Control Section.

MISSILE IMPACT RATING: Large and Small Missile Impact Resistant

LABELING: A permanent label with the manufacturer's name or logo, one of the 2 manufacturing addresses on drawings, model number, the positive and negative design pressure rating, indicate impact rated if applicable, installation instruction drawing reference number, approval number (NOA), the applicable test standards, and the statement reading 'Miami-Dade County Product Control Approved' is to be located on the door's side track, bottom angle, or inner surface of a panel.

RENEWAL of this NOA shall be considered after a renewal application has been filed and there has been no change in the applicable building code negatively affecting the performance of this product.

TERMINATION of this NOA will occur after the expiration date or if there has been a revision or change in the materials, use, and/ or manufacture of the product or process. Misuse of this NOA as an endorsement of any product, for sales, advertising or any other purposes shall automatically terminate this NOA. Failure to comply with any section of this NOA shall be cause for termination and removal of NOA.

ADVERTISEMENT: The NOA number preceded by the words Miami-Dade County, Florida, and followed by the expiration date may be displayed in advertising literature. If any portion of the NOA is displayed, then it shall be done in its entirety.

INSPECTION: A copy of this entire NOA shall be provided to the user by the manufacturer or its distributors and shall be available for inspection at the job site at the request of the Building Official.

This NOA **revises NOA-No. 20-0416.07** and consists of this page 1 and evidence pages E-1 and E-2, as well as approval document mentioned above.

The submitted documentation was reviewed by Carlos M. Utrera, P.E.



Atur

NOA-No. 20-0925.15 Expiration Date: July 09, 2025 Approval Date: December 17, 2020 Page 1

NOTICE OF ACCEPTANCE: EVIDENCE SUBMITTED

1. EVIDENCE SUBMITTED UNDER PREVIOUS NOA's

A. DRAWINGS (Submitted under NOA No. 15-0504.01)

1. Drawing No. ES-16-53-TCCI, titled "12'-5" Wide 65 PSF 50 FPS Insulated Rolling Steel Door", sheets 1 through 5 of 5, dated 03/30/2015, prepared by The Cookson Company, signed and sealed by Joseph H. Dixon, Jr., P.E.

B. TESTS (Submitted under NOA No. 15-0504.01)

- 1. Test reports on 1) Uniform Static Air Pressure Test, Loading per FBC, TAS 202-94
 - 2) Large Missile Impact Test per FBC, TAS 201–94 (Level 'E')
 - 3) Cyclic Wind Pressure Loading per FBC, TAS 203–94
 - 4) Forced Entry Test, per FBC 2411.3.2.1, and TAS 202-94
 - 5) Tensile Test per ASTM E8-08

along with marked-up drawings and installation diagram of Thermiser Roll-up Garage Doors, prepared by Intertek/Architectural Testing, Inc., Test Report No. **D2662.01-109-18**, dated 02/07/2014, signed and sealed by Michael D. Stremmel, P.E.

- 2. Test report on Salt Spray Performance Test per ASTM B117-09 of G90 unpainted and G40 painted samples, prepared by Intertek, Test Report No. G100075502MID-002, dated 05/26/2010, signed and sealed by Rick Curkeet, P.E.
- 3. Test Report on Ignition Temperature per ASTM D1929 and Flame Spread/ Smoke Density per ASTM E84 of polyurethane foam, prepared by ETC Laboratories, Repot # ETC-07-1071-18738.0, dated 03/26/2007, signed and sealed by Joseph L. Doldan, P.E.

C. CALCULATIONS (Submitted under NOA No. 15-0504.01)

1. Calculations prepared by Joseph H. Dixon, Jr., P.E., dated 04/03/2015, signed and sealed by Joseph H. Dixon, Jr., P.E.

D. QUALITY ASSURANCE

1. Miami-Dade Department of Regulatory and Economic Resources (RER).

E. MATERIAL CERTIFICATIONS

1. None.

F. STATEMENTS (Submitted under NOA No. 15-0504.01)

- 1. Statement letter of code conformance to 2010 and 5th edition (2014) FBC issued by Joseph H. Dixon, Jr., P.E., dated 04/14/2015, signed and sealed by Joseph H. Dixon, Jr., P.E.
- 2. Statement letter of no financial interest issued by Joseph H. Dixon, Jr., P.E., dated 04/14/2015, signed and sealed by Joseph H. Dixon, Jr., P.E.

Carlos M. Utrera, P.E. Product Control Examiner NOA-No. 20-0925.15 Expiration Date: July 09, 2025 Approval Date: December 17, 2020

NOTICE OF ACCEPTANCE: EVIDENCE SUBMITTED

2. EVIDENCE SUBMITTED UNDER PREVIOUS NOA # 20-0416.07

A. DRAWINGS

1. Drawing No. ES-16-53-TCCI, titled "12'-5" Wide 65 PSF 50 FPS Insulated Rolling Steel Door", sheets 1 through 5 of 5, dated 03/30/2015, with revision A dated 01/22/2020, prepared by The Cookson Company, Inc., signed and sealed by Shawn Patrick Kelley, P.E. on 03/18/2020.

B. TESTS

1. None.

C. CALCULATIONS

1. Calculations prepared by Moment Engineering + Design, LLC, dated 01/09/2018, signed and sealed by Shawn Patrick Kelley, P.E.

D. QUALITY ASSURANCE

1. Miami-Dade Department of Regulatory and Economic Resources (RER).

E. MATERIAL CERTIFICATIONS

1. None.

F. STATEMENTS

Statement letter of code conformance to FBC 6th Edition (2017), and of no financial interest, dated March 21, 2020, issued by Moment Engineering + Design, LLC, signed and sealed by Shawn Patrick Kelley, P.E.

3. NEW EVIDENCE SUBMITTED

A. DRAWINGS

- 1. None.
- B. TESTS
 - 1. None.

C. CALCULATIONS

1. None.

D. QUALITY ASSURANCE

1. Miami-Dade Department of Regulatory and Economic Resources (RER).

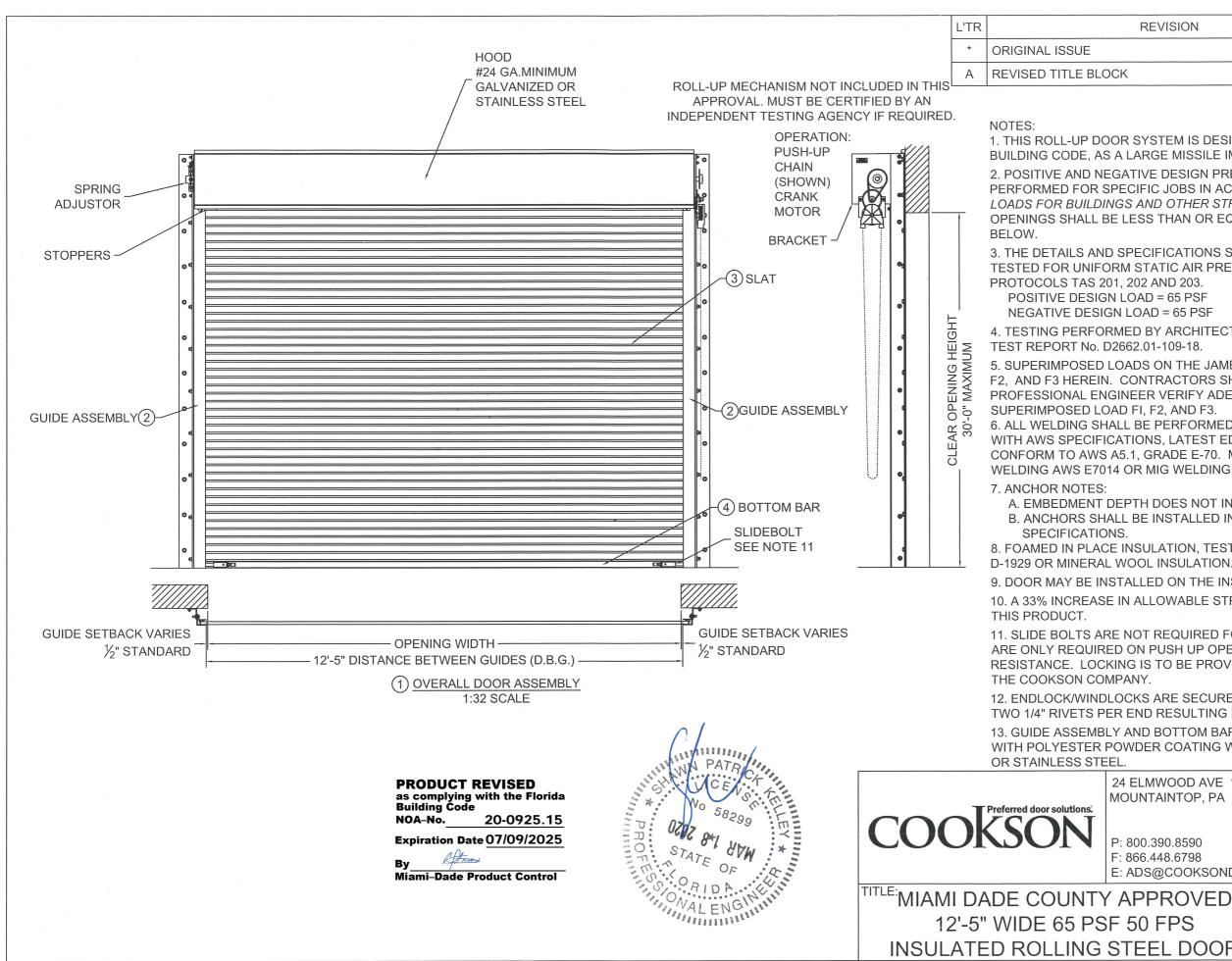
E. MATERIAL CERTIFICATIONS

1. None.

F. STATEMENTS

1. Statement letter of code conformance to FBC 7th Edition (2020), and of no financial interest, dated August 12, 2020, issued by Moment Engineering + Design, LLC, signed and sealed by Shawn Patrick Kelley, P.E.

Carlos M. Utrera, P.E. Product Control Examiner NOA-No. 20-0925.15 Expiration Date: July 09, 2025 Approval Date: December 17, 2020



REVISION	DATE	BY	E.C.O.
	03/30/2015	TJE	1614
	01/22/2020	MAN	2026

1. THIS ROLL-UP DOOR SYSTEM IS DESIGNED IN ACCORDANCE WITH THE FLORIDA BUILDING CODE, AS A LARGE MISSILE IMPACT RESISTANT SYSTEM.

2. POSITIVE AND NEGATIVE DESIGN PRESSURE CALCULATIONS SHALL BE PERFORMED FOR SPECIFIC JOBS IN ACCORDANCE WITH ASCE 7 MINIMUM DESIGN LOADS FOR BUILDINGS AND OTHER STRUCTURES. WIND LOADS DETERMINED FOR OPENINGS SHALL BE LESS THAN OR EQUAL TO DOOR DESIGN PRESSURES NOTED

3. THE DETAILS AND SPECIFICATIONS SHOWN HEREIN REPRESENT THE PRODUCTS TESTED FOR UNIFORM STATIC AIR PRESSURE IN CONFORMANCE WITH DADE COUNTY

4. TESTING PERFORMED BY ARCHITECTURAL TESTING, INC. (YORK, PENNSYLVANIA)

5. SUPERIMPOSED LOADS ON THE JAMBS FROM THIS DOOR ARE DESIGNATED AS F1 F2, AND F3 HEREIN. CONTRACTORS SHALL HAVE FLORIDA REGISTERED PROFESSIONAL ENGINEER VERIFY ADEQUACY OF BUILDING STRUCTURE TO RESIST

6. ALL WELDING SHALL BE PERFORMED BY QUALIFIED WELDERS IN ACCORDANCE WITH AWS SPECIFICATIONS, LATEST EDITION. ALL WELDING ELECTRODES SHALL CONFORM TO AWS A5.1, GRADE E-70. MINIMUM WELDING PROCESS SHALL BE ARC WELDING AWS E7014 OR MIG WELDING AWS ER70S-6.

A. EMBEDMENT DEPTH DOES NOT INCLUDE STUCCO FINISH. B. ANCHORS SHALL BE INSTALLED IN ACCORDANCE WITH MANUFACTURERS

8. FOAMED IN PLACE INSULATION, TESTED IN ACCORDANCE WITH ASTM E-84 AND

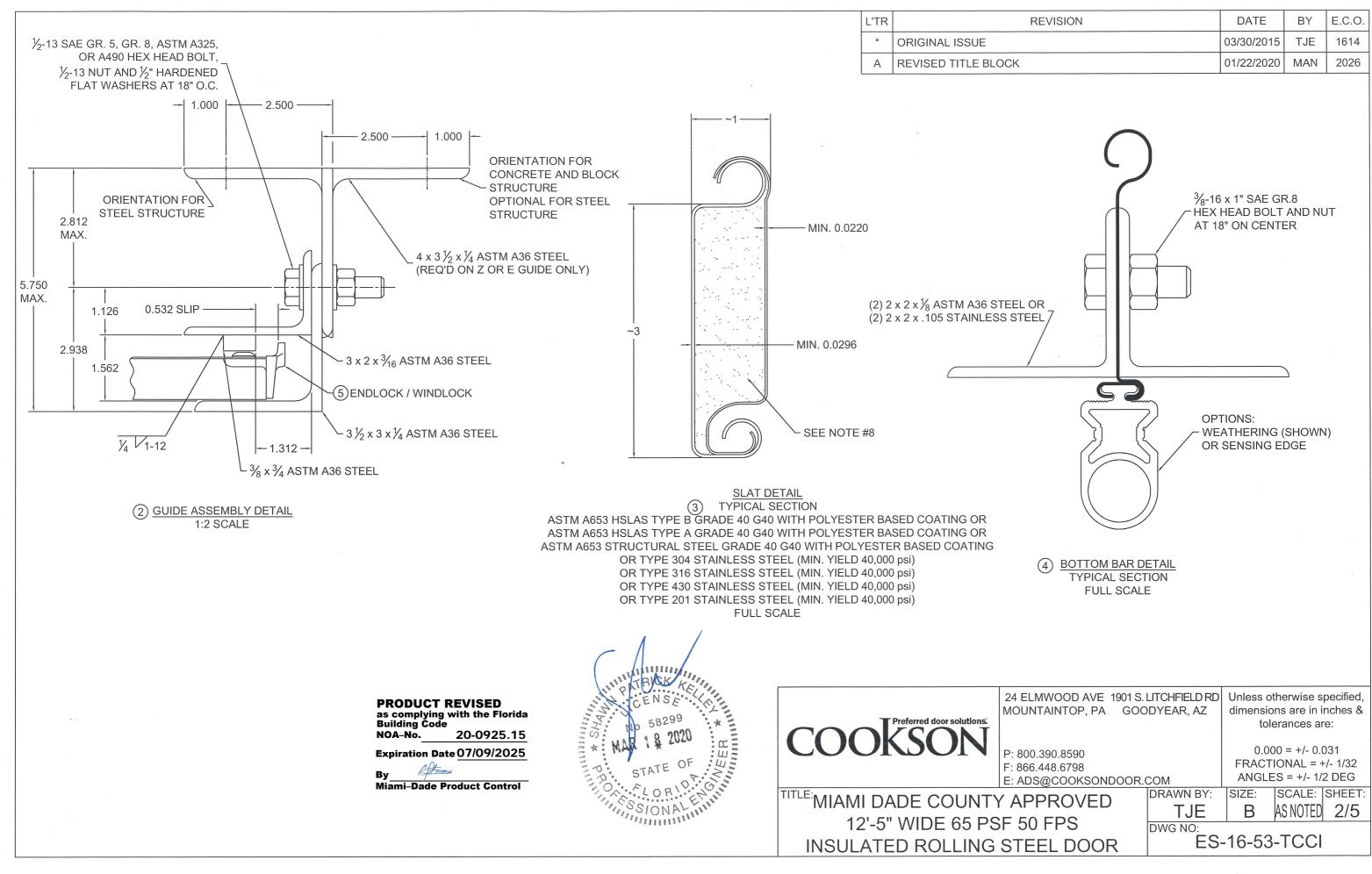
9. DOOR MAY BE INSTALLED ON THE INSIDE OR OUTSIDE OF AN EXTERIOR WALL. 10. A 33% INCREASE IN ALLOWABLE STRESS HAS NOT BEEN USED IN THE DESIGN OF

11. SLIDE BOLTS ARE NOT REQUIRED FOR WINDLOAD RESISTANCE. SLIDE BOLTS ARE ONLY REQUIRED ON PUSH UP OPERATED UNITS FOR FORCED ENTRY RESISTANCE. LOCKING IS TO BE PROVIDED BY OTHERS OR AS CYLINDER LOCKS BY

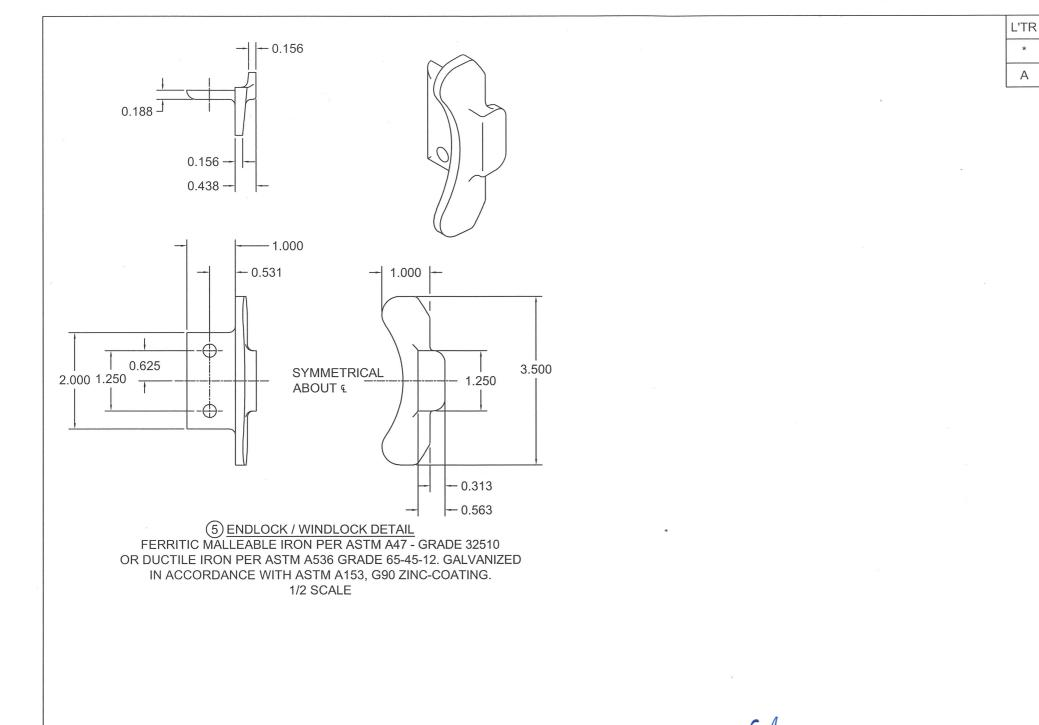
12. ENDLOCK/WINDLOCKS ARE SECURED TO EACH END OF ALTERNATING SLATS WITH TWO 1/4" RIVETS PER END RESULTING IN ALTERNATE SLAT WINDLOCK SUPPORT.

13. GUIDE ASSEMBLY AND BOTTOM BAR ARE TO BE PROTECTED FROM CORROSION WITH POLYESTER POWDER COATING WHEN NOT MINIMUM G90 GALVANIZED STEEL

LMWOOD AVE 1901 S. NTAINTOP, PA GOC	Unless otherwise specified, dimensions are in inches & tolerances are:			
0.390.8590 6.448.6798 DS@COOKSONDOOR.	0.000 = +/- 0.031 FRACTIONAL = +/- 1/32 ANGLES = +/- 1/2 DEG			
PPROVED	DRAWN BY:		SCALE:	
0 FPS		B	AS NOTED	1/5
EEL DOOR	ES-16-53-TCCI			




DATE	BY	E.C.O.
03/30/2015	TJE	1614
01/22/2020	MAN	2026
	03/30/2015	DATE BY 03/30/2015 TJE 01/22/2020 MAN



PRODUCT REVISED as complying with the Florida Building Code 20-0925.15 NOA-No. Expiration Date 07/09/2025 Atum By

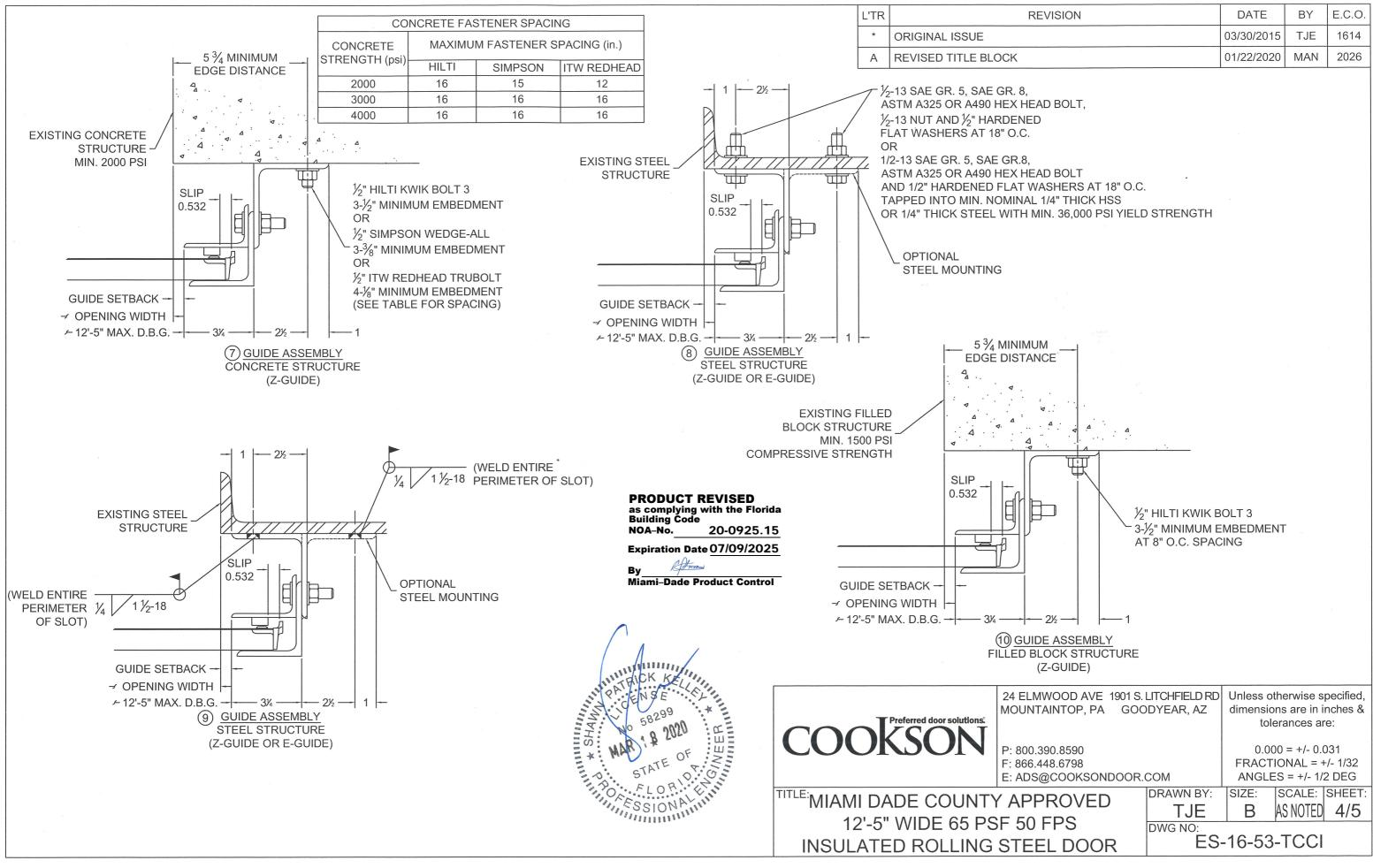
Miami-Dade Product Control



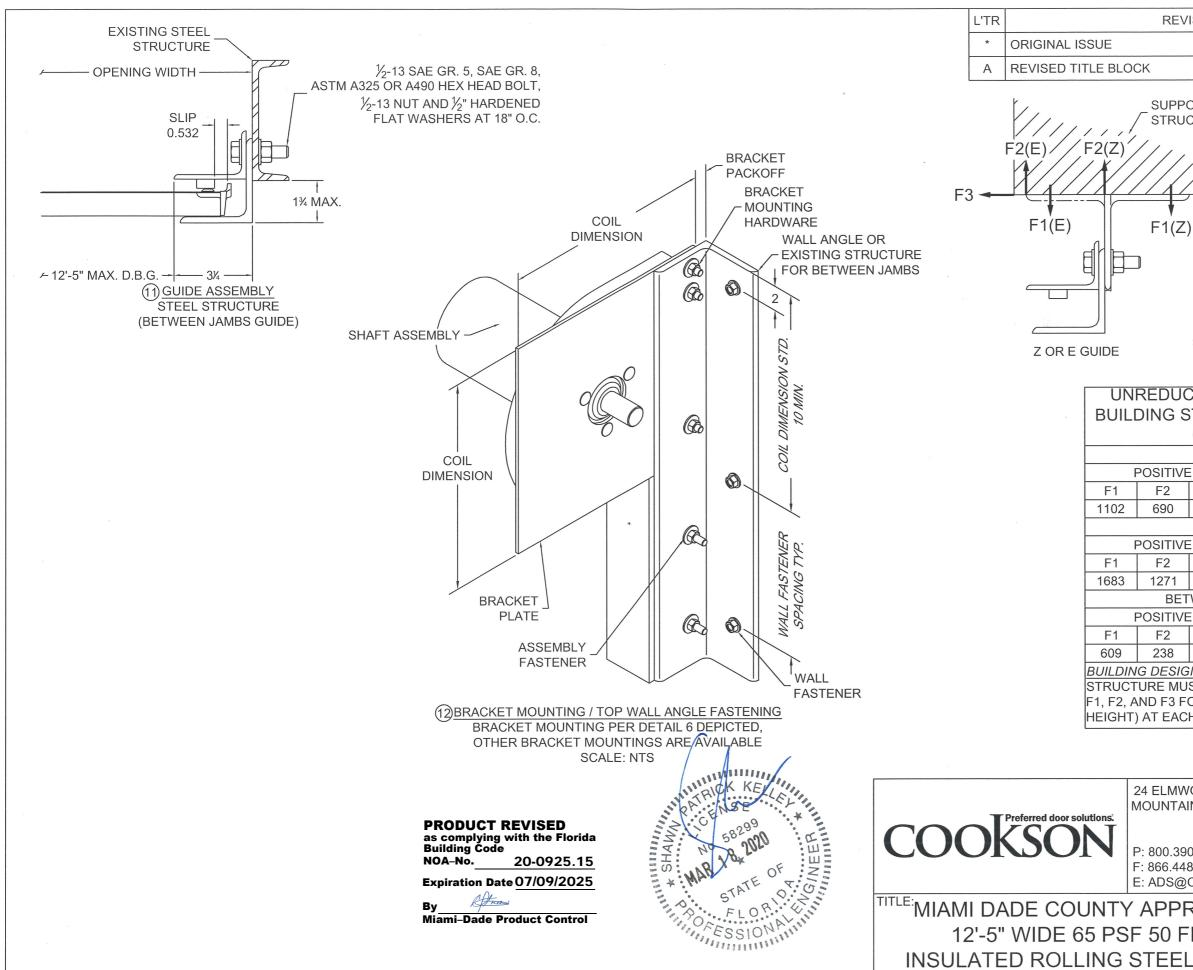


TITLE: MIAMI DADE COUNTY AF 12'-5" WIDE 65 PSF 5 INSULATED ROLLING STE

	REVISION		DATE	BY	E.C.O.	
ORIGINAL ISSUE			03/30/2015	TJE	1614	
REVISED TITLE BLO	DCK		01/22/2020	MAN	2026	
½-13 x 1½" CARRIAGE BOLT GR ½" FĻAT WASHER ½-13 HEX NUT						
¹ ⁄ ₂ -13 x 1 ¹ ⁄ ₂ " CARRIAGE BOLT GR ¹ ⁄ ₂ " FLAT WASHER ¹ ∕ ₂ -13 HEX NUT THIS FASTENER ON AND LARGER COILS	17"					
½-13 x 1½" CARRIAGE BOLT GF ½" FLAT WASHER ½-13 HEX NUT		3 2*				
(6) <u>BRACKET MOUNTING DETAIL</u> 0.172 MIN. THICKNESS * 2" EXTENSION WHEN 8" AND LARGER SHAFT ASSEMBLY IS SUPPLIED 1/4 SCALE						
Preferred door solutions:	P: 800.390.8590 F: 866.448.6798 E: ADS@COOKSONDOOR.CO	YEAR, AZ DM	dimensions tolera 0.000 FRACTIO ANGLES	are in ii ances ar = +/- 0.0 NAL = + = +/- 1/2	nches & e: 031 /- 1/32 2 DEG	
WIDE 65 PS		RAWN BY: TJE WG NO: ES		S NOTED	SHEET: 3/5	

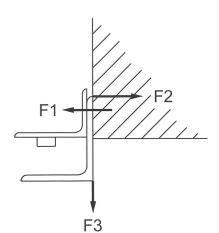


REVISION	DATE	BY	E.C.O.
	03/30/2015	TJE	1614
	01/22/2020	MAN	2026



REVISION	DATE	BY	E.C.O.
	03/30/2015	TJE	1614
	01/22/2020	MAN	2026

SUPPORTING STRUCTURE



BETWEEN JAMBS GUIDE

DUC	CED W	IND FC	RCES	ON	
G STRUCTURE (LBS / FOOT					
		EIGHT)			
	Z-GI	JIDE			
ITIVE	Ξ	N	IEGATIV	Ξ	
2	F3	F1	F2	F3	
90	371	1021	1434	371	
	E-GI	JIDE			
ITIVE	1	N	NEGATIVE		
2	F3	F1	F2	F3	
271	371	1211	1624	371	
BETWEEN JAMBS GUIDE					
ITIVE		N	IEGATIV	Ξ	
2	F3	F1	F2	F3	
38	413	3058	2687	413	
EMU		<u>TE</u> : ESIGNED LBS./FT.			

LMWOOD AVE 1901 S. NTAINTOP, PA GOC	Unless otherwise specified, dimensions are in inches & tolerances are:			
0.390.8590 6.448.6798 DS@COOKSONDOOR.	0.000 = +/- 0.031 FRACTIONAL = +/- 1/32 ANGLES = +/- 1/2 DEG			
PROVED	DRAWN BY:		scale: AS NOTED	SHEET: 5/5
0 FPS EEL DOOR	DWG NO:	-16-53	[]	5/5