

#### DEPARTMENT OF REGULATORY AND ECONOMIC RESOURCES (RER) BOARD AND CODE ADMINISTRATION DIVISION

11805 SW 26 Street, Room 208 Miami, Florida 33175-2474

T (786) 315-2590 F (786) 315-2599 www.miamidade.gov/economy

PRODUCT CONTROL SECTION

MIAMI-DADE COUNTY

### NOTICE OF ACCEPTANCE (NOA)

Record-USA, Inc. **4324 Phil Hargett Court** Monroe, NC 28110

#### SCOPE:

This NOA is being issued under the applicable rules and regulations governing the use of construction materials. The documentation submitted has been reviewed and accepted by Miami-Dade County RER -Product Control Section to be used in Miami Dade County and other areas where allowed by the Authority Having Jurisdiction (AHJ).

This NOA shall not be valid after the expiration date stated below. The Miami-Dade County Product Control Section (In Miami Dade County) and/or the AHJ (in areas other than Miami Dade County) reserve the right to have this product or material tested for quality assurance purposes. If this product or material fails to perform in the accepted manner, the manufacturer will incur the expense of such testing and the AHJ may immediately revoke, modify, or suspend the use of such product or material within their jurisdiction. RER reserves the right to revoke this acceptance, if it is determined by Miami-Dade County Product Control Section that this product or material fails to meet the requirements of the applicable building code.

This product is approved as described herein and has been designed to comply with the Florida Building Code, including the High Velocity Hurricane Zone.

### DESCRIPTION: Series "5500" Aluminum Automatic Sliding Glass Door w/ Breakout-NI

APPROVAL DOCUMENT: Drawing No. 20-20983 (former 14-2163), titled "Series 5500 Automatic Sliding Glass Door", sheets 1 through 23 of 23 prepared by Engineering Express, dated 02/28/18 and last revised on 08/27/2021, signed and sealed by Frank L. Bennardo, P.E., bearing the Miami-Dade County Product Control Revision stamp with the Notice of Acceptance number and expiration date by the Miami-Dade County Product Control section.

MISSILE IMPACT RATING: None. Approved Hurricane Protection Devices, complying w/FBC are required.

#### **LIMITATIONS:**

- 1. See Head and Sill anchor Layout in sheet 4. The Jamb anchors OC spacing not to exceed 12".
- 2. Not approved where water infiltration is required.
- 3. See glazing detail in sheet 10 for 1/4" Tempered glass option only.
- 4 Electrical/ Electronic functions are not part of this approval and to be reviewed by appropriate Bldg. official
- Full length steel channel reinforcements at stiles are required per sheet 10. See glazing details in sheet 10.

**LABELING:** Each unit shall bear a permanent label with the manufacturer's name or logo, city, state and series and following statement: "Miami-Dade County Product Control Approved", unless otherwise noted herein.

**RENEWAL** of this NOA shall be considered after a renewal application has been filed and there has been no change in the applicable building code negatively affecting the performance of this product.

**TERMINATION** of this NOA will occur after the expiration date or if there has been a revision or change in the materials, use, and/or manufacture of the product or process. Misuse of this NOA as an endorsement of any product, for sales, advertising or any other purposes shall automatically terminate this NOA. Failure to comply with any section of this NOA shall be cause for termination and removal of NOA.

**ADVERTISEMENT:** The NOA number preceded by the words Miami-Dade County, Florida, and followed by the expiration date may be displayed in advertising literature. If any portion of the NOA is displayed, then it shall be done in its entirety.

**INSPECTION:** A copy of this entire NOA shall be provided to the user by the manufacturer or its distributors and shall be available for inspection at the job site at the request of the Building Official.

This NOA revises NOA # 20-0129.03 and consists of this page 1 and evidence pages E-1, E-2, E-3 and E-4, as well as approval document mentioned above.

The submitted documentation was reviewed by Ishaq I. Chanda, P.E.



Ishaq I. Chands

NOA No. 21-0620.08 Expiration Date: March 17, 2025 Approval Date: September 16, 2021

Page 1

#### NOTICE OF ACCEPTANCE: EVIDENCE SUBMITTED

1. Evidence submitted under previous files.

#### A. **DRAWINGS**

- Manufacturer's die drawings and sections (submitted under files, see below) 1.
- Drawing No. 14-2168 (former 09-REU-0002), titled "Series 5500 Automatic Sliding Glass 2. Door", sheets 1 through 23 of 23 prepared by Engineering Express, dated 02/12/15, signed and sealed by Frank L. Bennardo, P.E.
- **TESTS** (submitted under files # 12-0403.07/#09-0712.13) В.
  - Test reports on 1) Air Infiltration Test, per FBC, TAS 202-94 (0.29 cfm/ft<sup>2</sup>@1.57PSF)
    - 2) Uniform Static Air Pressure Test, per FBC, TAS 202-94
    - 3) Water Resistance Test, per FBC, TAS 202-94 (Not Performed)
    - 4) Forced Entry Test, per FBC 2411 3.2.1 and TAS 202-94

along with installation diagram of aluminum automatic entrance door, prepared by American Testing Lab, Inc. Test Report No. ATLNC 0428.01-08, dated 04/29/09, signed and sealed by David Johnson, P.E.

Note: This test report has been revised by an addendum letter dated 01/20/10, issued by American Testing Lab, signed and sealed by David Johnson, P.E.

#### C. **CALCULATIONS**

- 1. Anchor Verification Calculations, complying w/ FBC-2014, dated 02/09/15, prepared by Engineering Express, signed and sealed by Frank L. Bennardo, P.E.
- 2. Glazing complies w/ ASTME-1300-02, -04 & -09.

#### D. **QUALITY ASSURANCE**

1. Miami Dade Department of Regulatory and Economic Resources (RER).

#### Ε. **MATERIAL CERTIFICATIONS**

1. None.

#### F. **STATEMENTS**

- 1. Statement letter of conformance to FBC 2017 and letter of no financial interest, prepared by Engineering Express, both dated 12/22/17, signed and sealed by Frank L. Bennardo, P.E.
- 2. Lab compliance as part of the above referenced test report.

#### G. **OTHER**

- 1. This NOA revises NOA # 12-0403.07, expiring on 03/17/20.
- 2. Test proposal #08-0238, approved by BCCO.

Ishaq I. Chands

### **NOTICE OF ACCEPTANCE: EVIDENCE SUBMITTED**

### 2. Evidence submitted under previous NOA

#### A. DRAWINGS

1. Drawing No. **14-2163** (former **09-REU-0002**), titled "Series 5500 Automatic Sliding Glass Door", sheets 1 through 23 of 23 prepared by Engineering Express, dated 02/28/18, signed and sealed by Frank L. Bennardo, P.E.

#### B. Test

1. None.

#### C. CALCULATIONS

1. Anchor verification calculations and structural analysis, complying with FBC2017(6<sup>th</sup> Edition), prepared by Engineering Express, dated 12/22/17, signed and sealed by Frank L. Bennardo, P.E.

#### D. QUALITY ASSURANCE

1. Miami Dade Department of Regulatory and Economic Resources (RER).

#### E. MATERIAL CERTIFICATIONS

1. None.

#### F. STATEMENTS

1. Statement letter of conformance to FBC 2017 (6<sup>th</sup> Edition), dated 09/29/17, prepared by Engineering Express, dated 12/22/17, signed and sealed by Frank L. Bennardo, P.E.

#### G. OTHER

1. This NOA revises # 15-0316.05, expiring 07/17/20.

### 3. Evidence submitted under previous approval

#### A. DRAWINGS

1. Drawing No. **14-2163** (former **09-REU-0002**), titled "Series 5500 Automatic Sliding Glass Door", sheets 1 through 23 of 23 prepared by Engineering Express, dated 02/28/18, signed and sealed by Frank L. Bennardo, P.E.

#### B. Test

1. None.

### C. CALCULATIONS (submitted under file # 17-1227.17)

1. None.

#### D. QUALITY ASSURANCE

1. Miami Dade Department of Regulatory and Economic Resources (RER).

#### E. MATERIAL CERTIFICATIONS

1. None.

#### F. STATEMENTS

1. Statement letter of conformance to FBC 2017 (6<sup>th</sup> Edition), dated 09/29/17, prepared by Engineering Express, dated 01/17/20, signed and sealed by Frank L. Bennardo, P.E.

#### G. OTHER

1. This NOA renews # 17-1227.17, expiring 07/17/25.

Ishaq I. Chands

Ishaq I. Chanda, P.E.
Product Control Unit Supervisor
NOA No. 21-0630.08
Expiration Date: March 20, 2025
Approval Date: September 16, 2021

#### Record-USA, Inc.

### **NOTICE OF ACCEPTANCE: EVIDENCE SUBMITTED**

### 4. Evidence submitted under previous submittal

#### A. DRAWINGS

1. Drawing No. **20-20983** (former **14-2163**), titled "Series 5500 Automatic Sliding Glass Door", sheets 1 through 23 of 23 prepared by Engineering Express, dated 02/28/18 and last revised on 06/28/2021, signed and sealed by Frank L. Bennardo, P.E.

#### B. Test

1. None.

### C. CALCULATIONS

1. None.

#### D. QUALITY ASSURANCE

1. Miami Dade Department of Regulatory and Economic Resources (RER).

### E. MATERIAL CERTIFICATIONS

1. None.

#### F. STATEMENTS

1. Statement letter of conformance to FBC 2020 (7<sup>th</sup> Edition), dated 06/28/20, prepared by Engineering Express, signed and sealed by Frank L. Bennardo, P.E.

#### G. OTHER

1. This NOA revises NOA # 20-0129.03, expiring 03/17/25.

Ishaq I. Chanda, P.E.
Product Control Unit Supervisor
NOA No. 21-0630.08
Expiration Date: March 20, 2025
Approval Date: September 16, 2021

#### Record-USA, Inc.

### **NOTICE OF ACCEPTANCE: EVIDENCE SUBMITTED**

#### 5. New Evidence submitted

#### A. DRAWINGS

1. Drawing No. **20-20983** (former **14-2163**), titled "Series 5500 Automatic Sliding Glass Door", sheets 1 through 23 of 23 prepared by Engineering Express, dated 02/28/18 and last revised on 08/27/2021, signed and sealed by Frank L. Bennardo, P.E.

#### B. Test

1. None.

### C. CALCULATIONS

1. None.

#### D. QUALITY ASSURANCE

1. Miami Dade Department of Regulatory and Economic Resources (RER).

#### E. MATERIAL CERTIFICATIONS

1. None.

#### F. STATEMENTS


1. Statement letter of conformance to FBC 2020 (7<sup>th</sup> Edition), dated 06/28/21, prepared by Engineering Express, signed and sealed by Frank L. Bennardo, P.E.

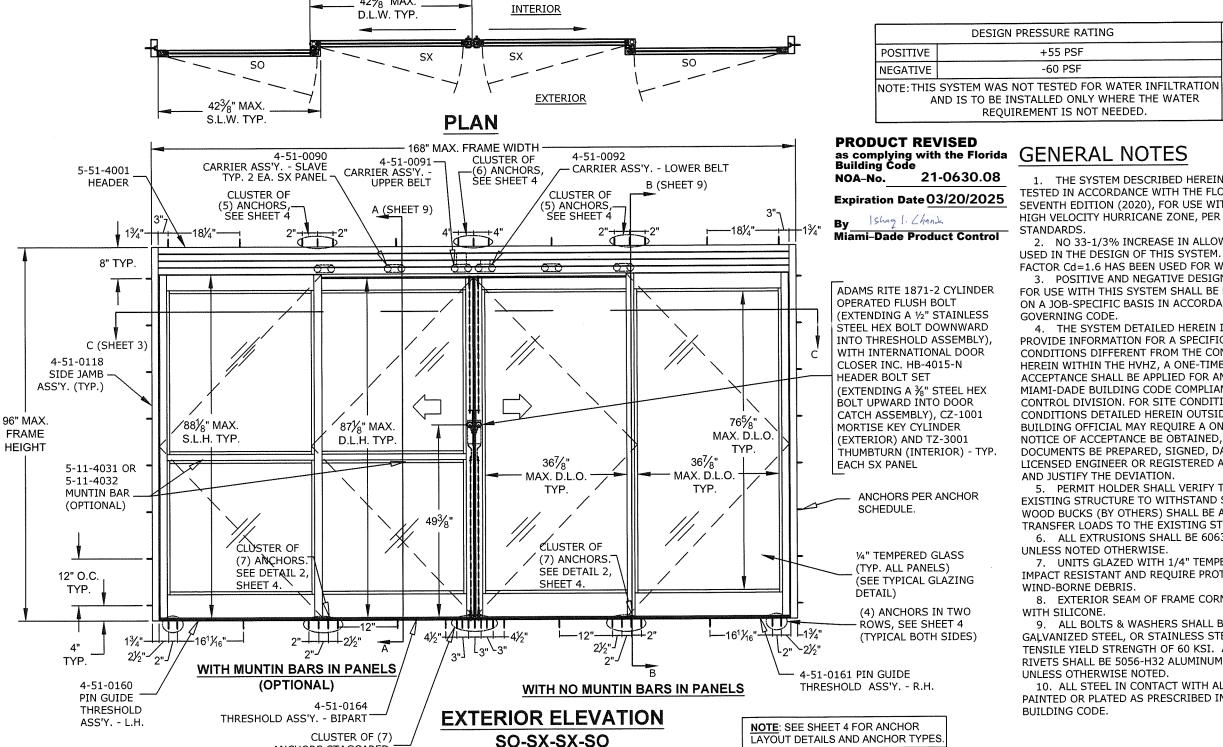
#### G. OTHER

1. This NOA revises NOA # 20-0129.04, expiring 03/20/25.

Ishaq I. Chanda, P.E.
Product Control Unit Supervisor
NOA No. 21-0630.08
Expiration Date: March 20, 2025
Approval Date: September 16, 2021

# SERIES 5500 AUTOMATIC SLIDING GLASS DOOR





ANCHORS STAGGARED.

SEE DETAIL 1, SHEET 4.

+55 PSF

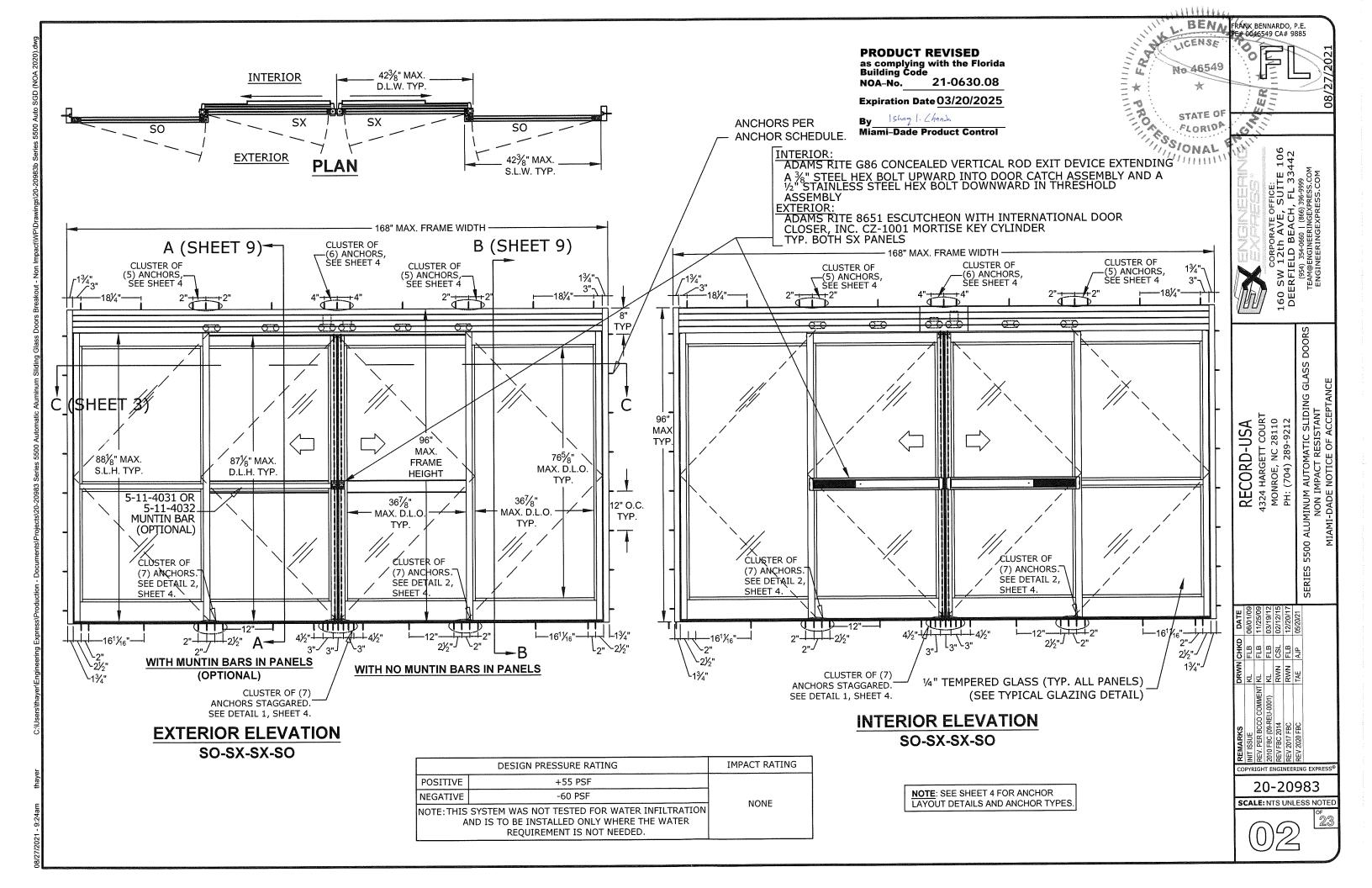
-60 PSF

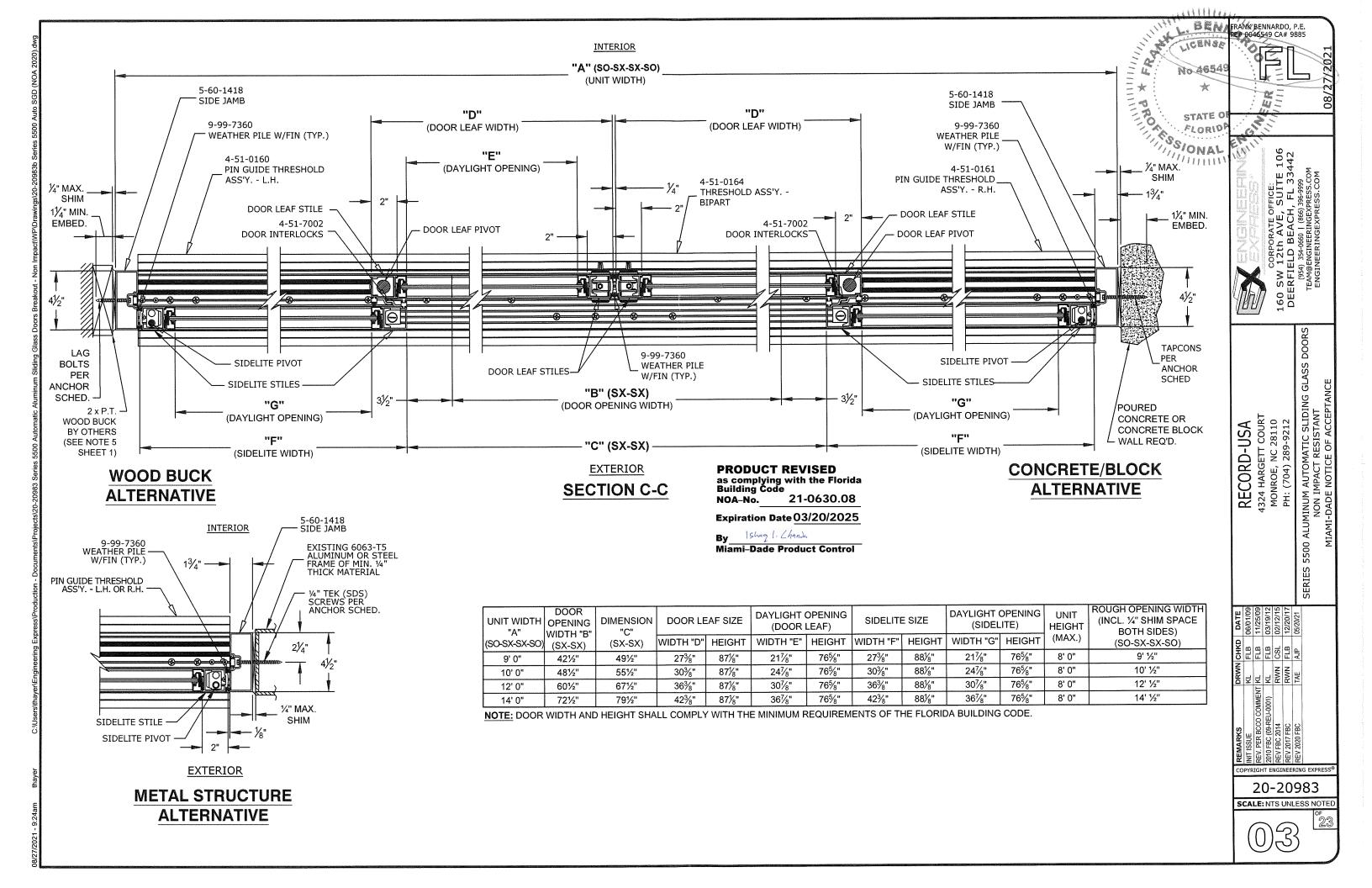
- 1. THE SYSTEM DESCRIBED HEREIN HAS BEEN DESIGNED AND TESTED IN ACCORDANCE WITH THE FLORIDA BUILDING CODE SEVENTH EDITION (2020), FOR USE WITHIN AND OUTSIDE THE HIGH VELOCITY HURRICANE ZONE, PER TAS 201, 202, AND 203 STANDARDS.
- 2. NO 33-1/3% INCREASE IN ALLOWABLE STRESS HAS BEEN USED IN THE DESIGN OF THIS SYSTEM. WIND LOAD DURATION FACTOR Cd=1.6 HAS BEEN USED FOR WOOD ANCHOR DESIGN.
- 3. POSITIVE AND NEGATIVE DESIGN PRESSURES CALCULATED FOR USE WITH THIS SYSTEM SHALL BE DETERMINED BY OTHERS ON A JOB-SPECIFIC BASIS IN ACCORDANCE WITH THE GOVERNING CODE.
- 4. THE SYSTEM DETAILED HEREIN IS GENERIC AND DOES NOT PROVIDE INFORMATION FOR A SPECIFIC SITE. FOR SITE CONDITIONS DIFFERENT FROM THE CONDITIONS DETAILED HEREIN WITHIN THE HVHZ, A ONE-TIME SITE-SPECIFIC NOTICE OF ACCEPTANCE SHALL BE APPLIED FOR AND SECURED FROM THE MIAMI-DADE BUILDING CODE COMPLIANCE OFFICE PRODUCT CONTROL DIVISION. FOR SITE CONDITIONS DIFFERENT FROM THE CONDITIONS DETAILED HEREIN OUTSIDE THE HVHZ, THE BUILDING OFFICIAL MAY REQUIRE A ONE-TIME SITE-SPECIFIC NOTICE OF ACCEPTANCE BE OBTAINED, OR THAT SITE SPECIFIC DOCUMENTS BE PREPARED, SIGNED, DATED AND SEALED BY A LICENSED ENGINEER OR REGISTERED ARCHITECT, WHICH DETAIL AND JUSTIFY THE DEVIATION.
- 5. PERMIT HOLDER SHALL VERIFY THE ADEQUACY OF THE EXISTING STRUCTURE TO WITHSTAND SUPERIMPOSED LOADS. WOOD BUCKS (BY OTHERS) SHALL BE ANCHORED PROPERLY TO TRANSFER LOADS TO THE EXISTING STRUCTURE.
- 6. ALL EXTRUSIONS SHALL BE 6063-T5 ALUMINUM ALLOY, UNLESS NOTED OTHERWISE.
- 7. UNITS GLAZED WITH 1/4" TEMPERED GLASS ARE NOT IMPACT RESISTANT AND REQUIRE PROTECTION FROM WIND-BORNE DEBRIS.
- 8. EXTERIOR SEAM OF FRAME CORNERS SHALL BE SEALED WITH SILICONE.
- 9. ALL BOLTS & WASHERS SHALL BE ZINC COATED STEEL, GAĻVANIZED STEEL, OR STAINLESS STEEL WITH A MINIMUM TENSILE YIELD STRENGTH OF 60 KSI. ALL 3/16"Ø OR 1/4"Ø POP RIVETS SHALL BE 5056-H32 ALUMINUM ALLOY OR STRONGER UNLESS OTHERWISE NOTED.
- 10. ALL STEEL IN CONTACT WITH ALUMINUM SHALL BE PAINTED OR PLATED AS PRESCRIBED IN THE ABOVE-NOTED BUILDING CODE.

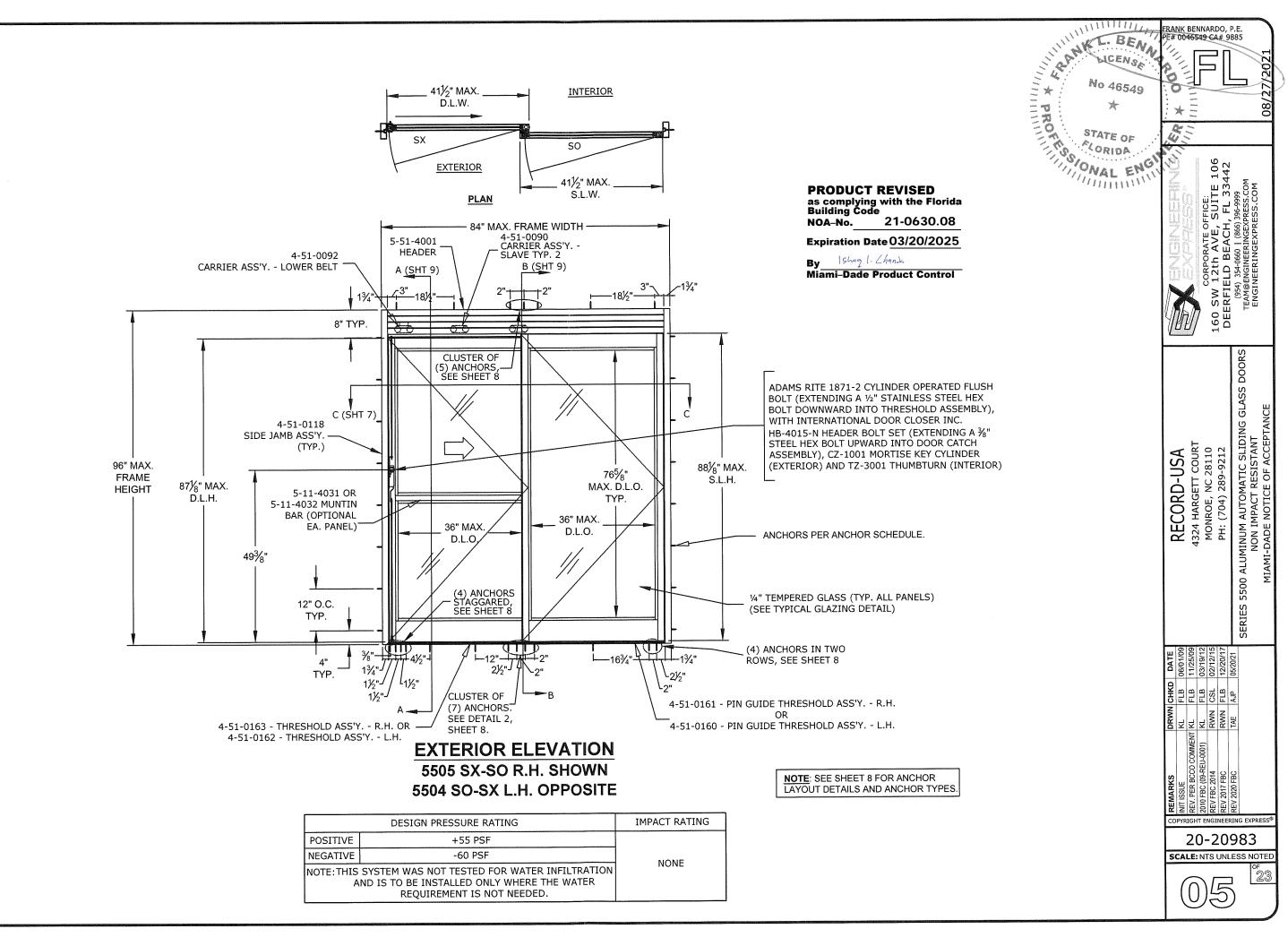
INDINUM AUTOMATIC SLIDING G NON IMPACT RESISTANT I-DADE NOTICE OF COPYRIGHT ENGINEERING EXPRES 20-20983

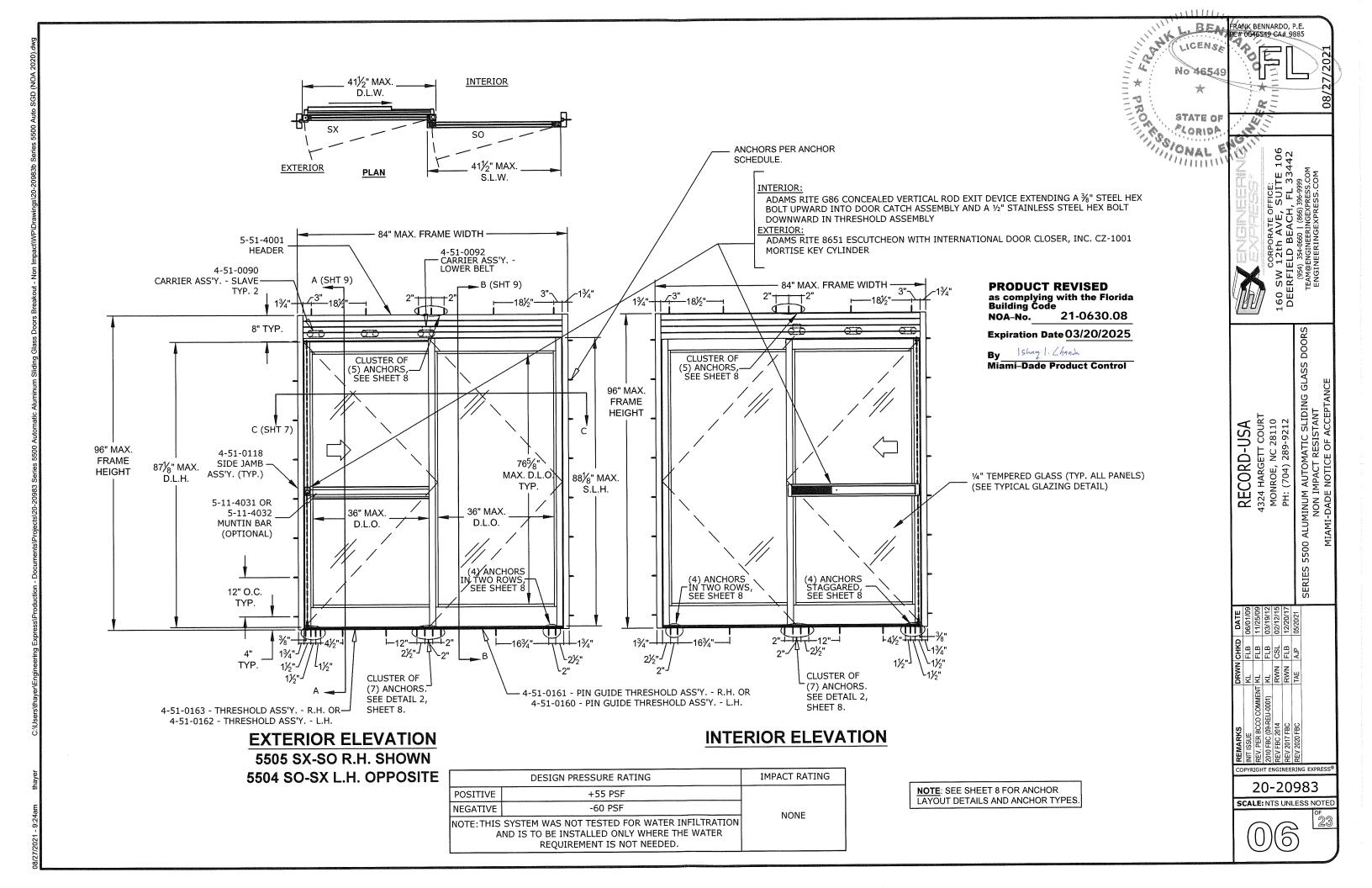
RANK BENNARDO, P.E. # 0046549 CA# 9885

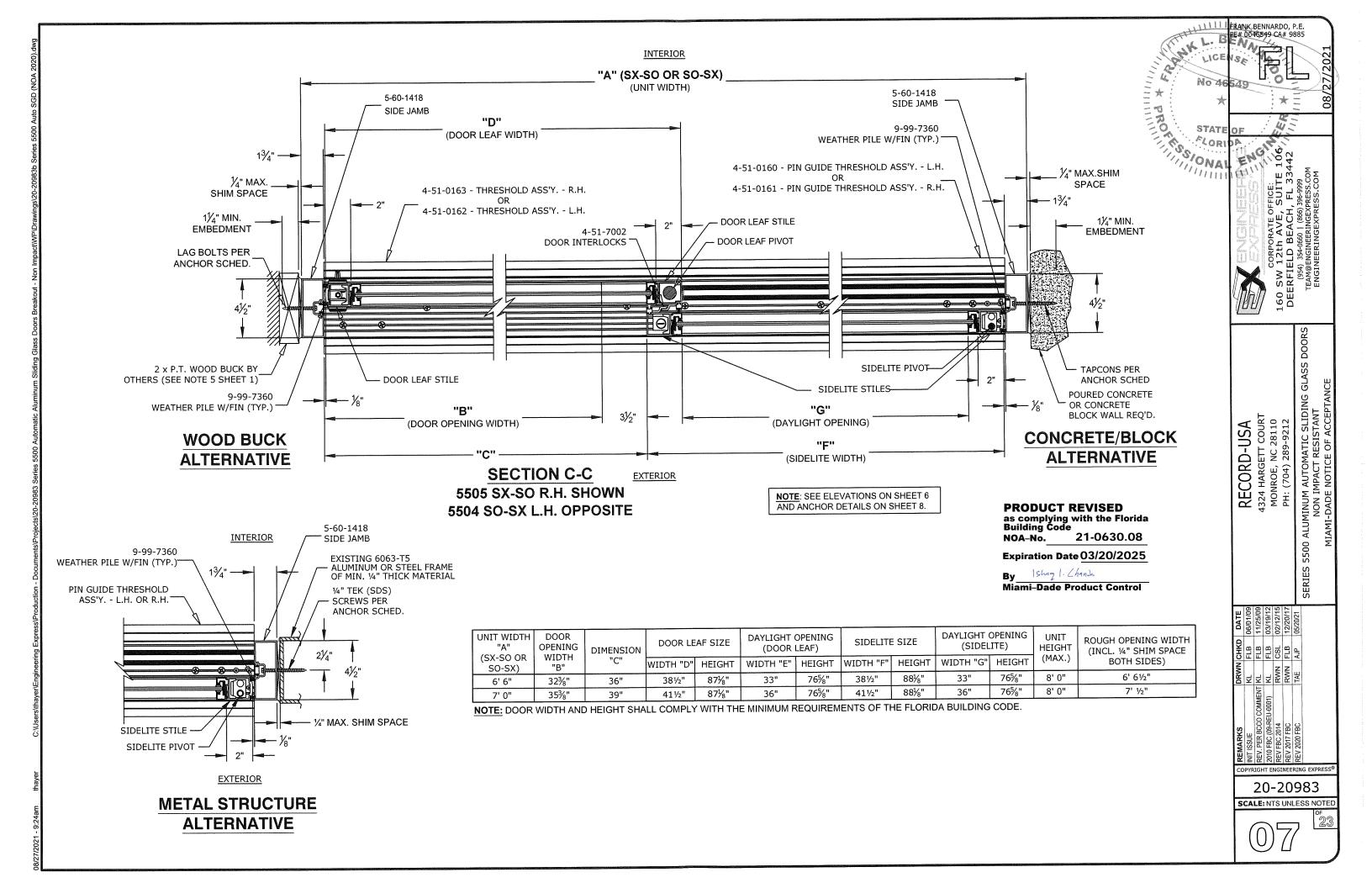
No 4654











### **ANCHOR LAYOUT AT HEADER** (TYP. FOR SO-SX OR SX-SO)

	ANG	CHOR SCHEDULE
LOCATION	SUBSTRATE	ANCHOR TYPE
	CONCRETE (3192 PSI MIN) OR CONCRETE BLOCK	1/4" ITW S.S. TAPCONS W/ 1-1/4" MIN. EMBEDMENT AND 2-1/2" MIN. EDGE DISTANCE
HEAD	WOOD (G=0.55 MIN)	#14 WOOD SCREWS W/ 1-1/2" MIN. THREAD PENETRATION AND 1" MIN. EDGE DISTANCE
	1/4" MINIMUM 6063-T5 ALUMINUM OR STEEL	1/4" 316 STAINLESS STEEL SELF DRILLING SCREWS W/ 1/2" MIN. EDGE DISTANCE
	CONCRETE (3192 PSI MIN) OR CONCRETE BLOCK	1/4" ITW S.S. TAPCONS W/ 1-1/4" MIN. EMBEDMENT AND 2-1/2" MIN. EDGE DISTANCE
JAMBS	WOOD (G=0.55 MIN)	#14 WOOD SCREWS W/ 1-1/2" MIN. THREAD PENETRATION AND 1" MIN. EDGE DISTANCE
	1/4" MINIMUM 6063-T5 ALUMINUM OR STEEL	1/4" 316 STAINLESS STEEL SELF DRILLING SCREWS W/ 1/2" MIN. EDGE DISTANCE
	CONCRETE (3192 PSI MIN) OR CONCRETE BLOCK	1/4" ITW S.S. TAPCONS W/ 1-1/2" MIN. EMBEDMENT AND 2-1/2" MIN. EDGE DISTANCE
SILL	WOOD (G=0.55 MIN)	1/4" S.S. ITW TAPCONS W/ 1-1/2" MIN. THREAD PENETRATION AND 3/4" MIN. EDGE DISTANCE
	1/4" MINIMUM 6063-T5 ALUMINUM OR STEEL	1/4" 316 STAINLESS STEEL SELF DRILLING SCREWS W/ 1/2" MIN. EDGE DISTANCE

#### ANCHOR NOTES:

 SEE EXTERIOR ELEVATIONS AND ANCHOR LAYOUT DETAILS FOR ANCHOR LOCATIONS AND/OR SPACING.
 ANCHORS SHALL BE INSTALLED IN ACCORDANCE WITH MANUFACTURERS' RECOMMENDATIONS. ALL CONCRETE ANCHORS SHALL BE INSTALLED TO NO. INSTALLED TO NON-CRACKED CONCRETE ONLY.

3. ENSURE MINIMUM 2-1/2" EDGE DISTANCE FOR ALL ANCHORS TO CONCRETE & TO CONCRETE BLOCK. EDGE DISTANCE OF 1/2" IS ACCEPTABLE FOR ANCHORS TO STEEL OR ALUMINUM

4. WHERE ANCHORS FASTEN TO NARROW FACE OF STUD FRAMING, ANCHOR SHALL BE LOCATED IN CENTER OF NOMINAL 2x (MIN) WOOD STUD (i.e. 3/4" EDGE DISTANCE IS ACCEPTABLE FOR ANCHORS TO WOOD

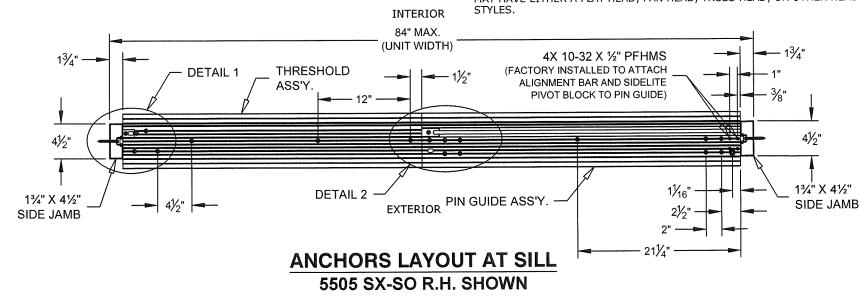
5. WOOD HOST STRUCTURE SHALL BE "SOUTHERN PINE" G=0.55 OR GREATER DENSITY.

6. ANCHOR REQUIREMENTS AS SHOWN HEREIN, INCLUDING MINIMUM EMBEDMENT AND EDGE DISTANCE, EXCLUDES STUCCO, FOAM, BRICK, AND OTHER WALL FINISHES. FOR SITE CONDITIONS DIFFERENT FROM THE CONDITIONS DETAILED HEREIN WITHIN THE HVHZ, A ONE-TIME SITE-SPECIFIC NOTICE OF ACCEPTANCE SHALL BE APPLIED FOR AND SECURED FROM THE MIAMI-DADE BUILDING CODE COMPLIANCE OFFICE
PRODUCT CONTROL DIVISION. FOR SITE CONDITIONS DIFFERENT FROM THE
CONDITIONS DETAILED HEREIN OUTSIDE THE HVHZ, THE BUILDING
OFFICIAL MAY REQUIRE A ONE-TIME SITE-SPECIFIC NOTICE OF ACCEPTANCE BE OBTAINED, OR THAT SITE SPECIFIC DOCUMENTS BE PREPARED, SIGNED, DATED AND SEALED BY A LICENSED ENGINEER OR REGISTERED ARCHITECT, WHICH DETAIL AND JUSTIFY THE DEVIATION.

7. WHERE EXISTING STRUCTURE IS WOOD FRAMING, EXISTING CONDITIONS MAY VARY. FIELD VERIFY THAT FASTENERS ARE INTO ADEQUATE WOOD FRAMING MEMBERS, NOT INTO PLYWOOD. 8. WOOD BUCKS (BY OTHERS) SHALL BE ANCHORED PROPERLY TO

TRANSFER LOADS TO THE EXISTING STRUCTURE.

9. SELF DRILLING SCREWS SHALL BE SAE GR 5 MIN AND INSTALLED WITH FULL ENGAGEMENT OF THREADS INTO METAL HOST STRUCTURE AND MAY HAVE EITHER A FLAT HEAD, PAN HEAD, TRUSS HEAD, OR OTHER HEAD

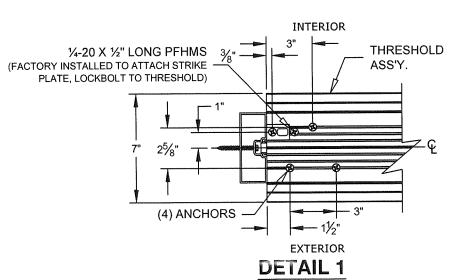


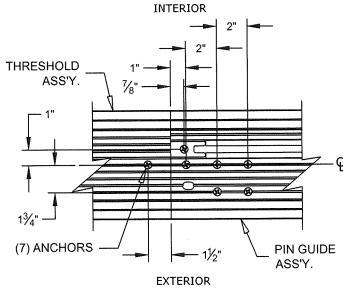
5504 SO-SXI H OPPOSITE

PRODUCT REVISED
as complying with the Florida
Building Code 21-0630.08 NOA-No. Expiration Date 03/20/2025

Ishaq I. Chands

Miami-Dade Product Control

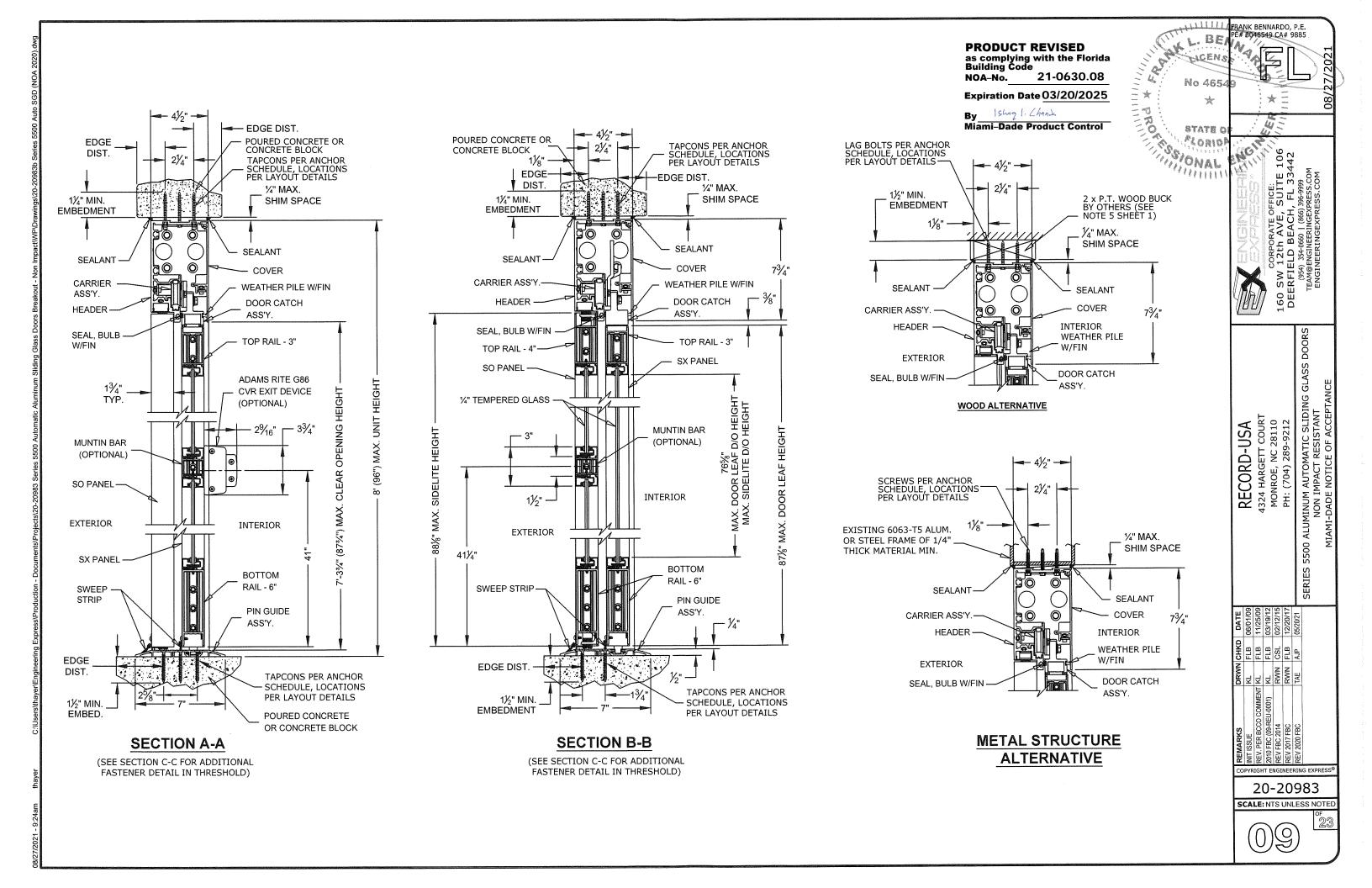


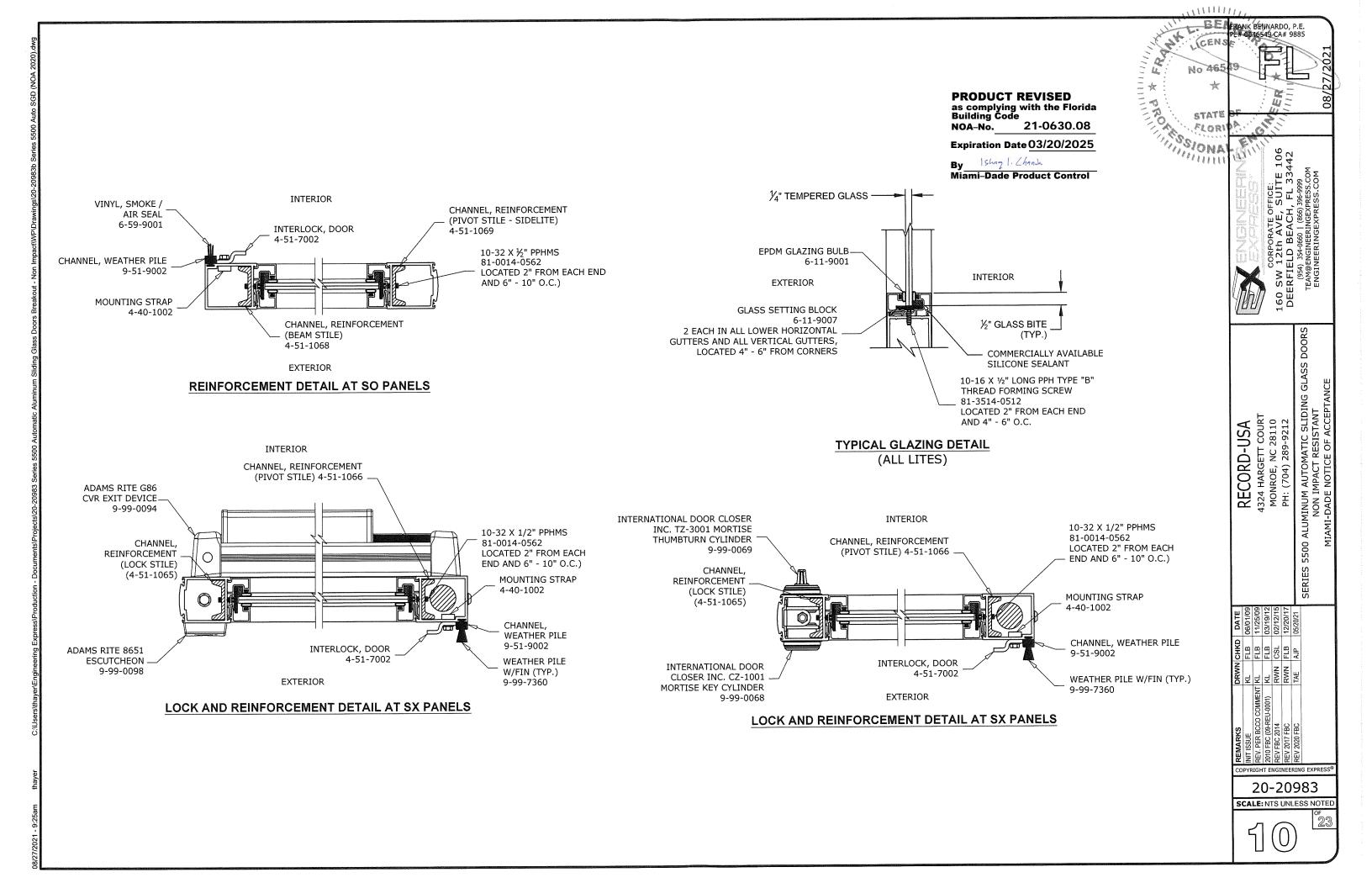


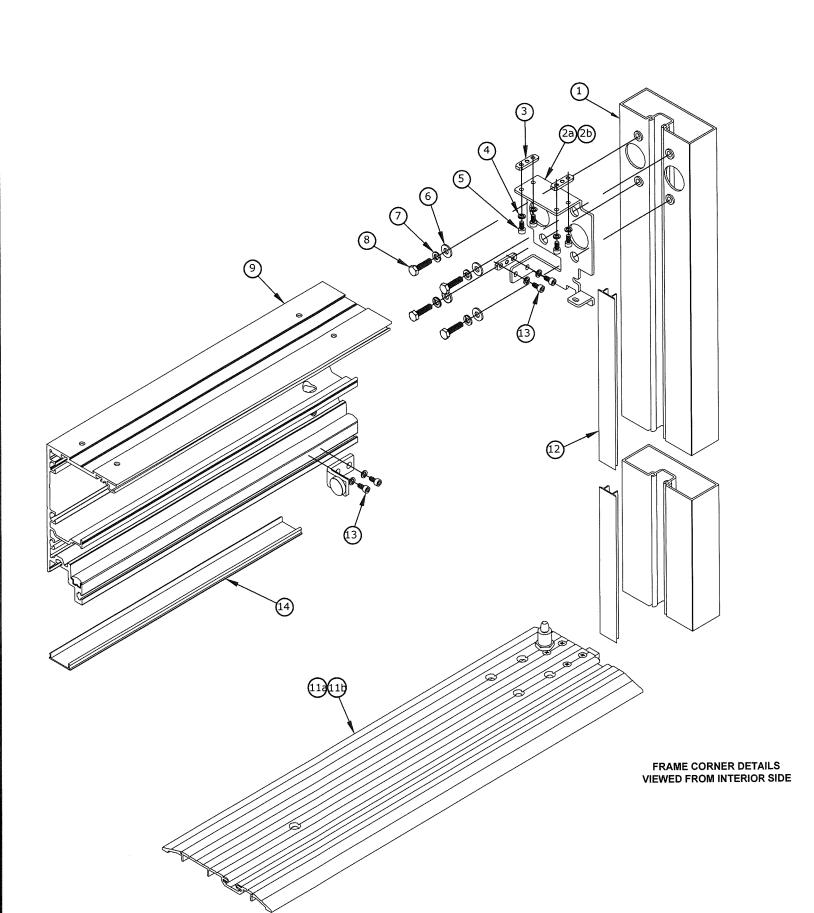
**DETAIL 2** 

\* A STATE OF THE S CORPORATE OFI 60 SW 12th AVE, S DEERFIELD BEACH, 4324 HARGETT COURT MONROE, NC 28110 PH: (704) 289-9212 RECORD-USA 20-20983 SCALE: NTS UNLESS NOTED

FRANK BENNARDO, P.E. PE# 0046549 CA# 9885








PRODUCT REVISED
as complying with the Florida
Building Code
NOA-No. 21-0630.08

Expiration Date 03/20/2025

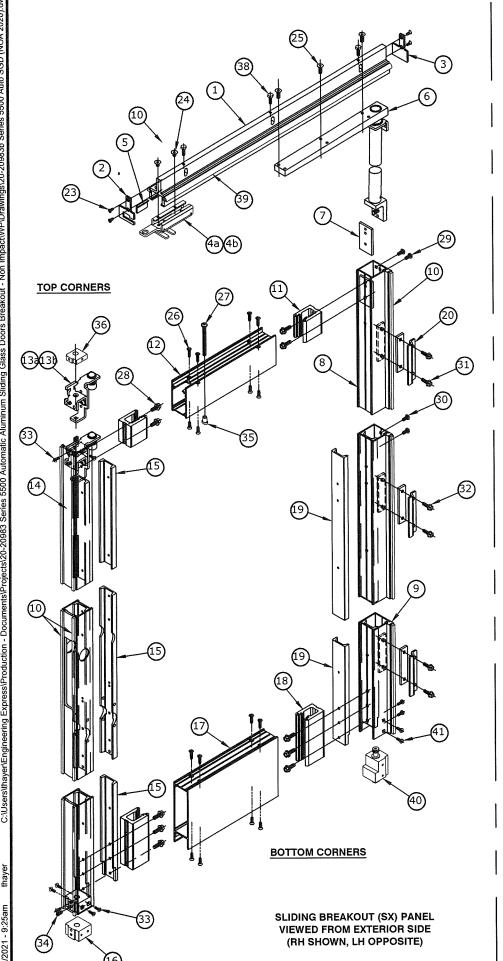
By Shang I. Chank
Miami-Dade Product Control



	HEADE	R / SIDE JAMB CORNER ATTACHMENT DETAIL	
ITEM NO.	PART NO.	DESCRIPTION	QUANTITY
1	5-60-1418	SIDE JAMB	2
2a	4-51-1055	BRACKET, HEADER MOUNTING - R.H.	1
2b	4-51-1056	BRACKET, HEADER MOUNTING - L.H.	1
3	4-51-1037	PLATE, NUT	8
4	9-99-7249	LOCK WASHER, SPLIT, #10	16
5	81-0016-2258	SCREW,10-32 X 3/8" SHCS	8
6	9-99-7346	WASHER, 1/4" FLAT	8
7	9-99-7161	WASHER, 1/4" LOCK SPLIT	8
8	81-0088-3670	SCREW, 1/4-20 X 1" HHMS - GR. 8	8
9	5-51-4001	HEADER	1
10	4-51-0020	DOOR STOP ASS'Y.	2
11a	4-51-0150	PIN GUIDE THRESHOLD ASS'Y L.H.	1
11b	4-51-0151	PIN GUIDE THRESHOLD ASS'Y R.H.	1
12	5-60-1532	JAMB FILLER	2
13	81-0016-2562	SCREW, 10-32 X 1/2" SHCS	8
14	5-51-4003	FILLER, HEADER SOFFIT	3



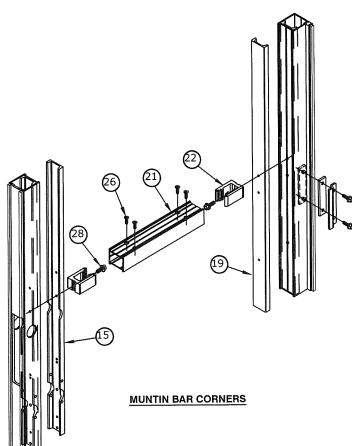
20-20983



PRODUCT REVISED
as complying with the Florida
Building Code
NOA-No. 21-0630.08

Expiration Date 03/20/2025

By Sheg I. Chank
Miami-Dade Product Control



ITEM				QUAN'		
NO.	PART NO.	DESCRIPTION	W/O MUN L.H.	TIN BAR R.H.	W/MUNT	IN BAH
	5-51-4006	DOOR CATCH	1	1	1	1~
1 2	4-59-1020	END CAP, DOOR CATCH (POSITIVE LATCH)	1	1	1	1
3	4-51-1049	END CAP, DOOR CATCH	1	1	1	1-
4a	4-51-0027	DOOR CATCH ASS'Y L.H.	1	_	1	
4a 4b	4-51-0027	DOOR CATCH ASS'Y R.H.	-	1	-	1
5	4-51-9004	COVER, DOOR CATCH	1	1	1	1
	4-51-0011	TORQUE BAR ASS'Y.	1	1	1	1
7	4-11-1082	PLATE, BACKER	1	1	1	1
8	5-11-4022	STILE, FIXED (NARROW)	1	1	1	1
9	6-51-9002	CHANNEL, WEATHER PILE	1	1	1	1
		WEATHER PILE W/FIN	A/R	A/R	A/R	A/F
10	9-99-7360	BLOCK, SHEAR	2	2	2	2
11	4-11-4097 5-51-4009	RAIL - 3"	1	1		1
122	4-51-0015	INTERLOCK ASS'Y L.H.	1	-	1	
13a	4-51-0015	INTERLOCK ASS'Y R.H.		1		1
13b 14	5-11-4021	STILE, TANDEM (NARROW)	1	1	1	1
15	4-51-1065	CHANNEL, REINFORCEMENT (LOCK STILE)	1	1	1	1
16	4-51-9007	BLOCK, FLUSHBOLT SUPPORT	1	1	1	1
17	5-11-4036	RAIL - 6"	1	1	1	1
18	4-51-4151	BLOCK, SHEAR	2	2	2	2
19	4-51-1066	CHANNEL, REINFORCEMENT (PIVOT STILE)	1	1	1	1
20	4-51-7002	INTERLOCK, DOOR	5	5	5	5
21	5-11-4031	MUNTIN BAR		-	1	1
22	4-11-4096	BLOCK, SHEAR	-	-	2	2
		SCREW, 8-18 X ½" PFHSMS, TYPE B	4	4	4	4
24	81-0011-2658	SCREW, ¼-20 X ¾" SFCHCS	2	2	2	2
25	81-0011-2670	SCREW, ¼-20 X 1" SFCHCS	3	3	3	3
26	81-4411-0516	SCREW, 10-24 X ¾" PFHSMS, TYPE 23	16	16	20	20
27	81-0014-0688	SCREW, ¼-20 X 3" PPHMS	1	1	1	1
28	81-0017-3666	SCREW, ¼-20 X ¾" HWHMS, GR. 8	10	10	12	12
29	81-0016-2658	SCREW, 14-20 X 3/8" BSHCS - S.S.	2	2	2	2
30	81-0014-2670	SCREW, 1/4-20 X 1" BSHCS - S.S.	2	2	2	2
31	81-0017-3662	SCREW, 1/4-20 X 1/2" HWHMS, GR. 8	2	2	2	2
32	81-0017-3664	SCREW, ¼-20 X %" HWHMS, GR. 8	8	8	8	8
33	81-0011-0562	SCREW, 10-32 X 1/2" PFHMS	7	7	7	7
34	9-99-0113	PLUNGER, SPRING LOADED	1	1	1	1
35	9-99-2596	BLOCK, GLASS JACKING	1	1	1	1
36	4-51-4265	BLOCK, HEX BOLT GUIDE	1	1	1	1
37	4-40-1002	MOUNTING STRAP	5	5	5	5
38	81-0718-3666	SCREW, 1/4-20 X 3/4" HHMS, GR. 5 W/NYLOC STRIP	3	3	3	3
39	6-11-9009	SEAL, BULB W/FIN	A/R	A/R	A/R	Α/
40	4-51-0093	BOTTOM GUIDE ASS'Y.	1	1	1	1
41	81-0074-0562	SCREW, 10-32 X ½" PPHMS - STAINLESS STEEL	4	4	4	4

SLIDING BREAKOUT (SX) PANEL



ORATE OFFICE:

h AVE\_SUITE 106

MEACH\_F 33442

MERINGEXPRESS.COM

INGEXPRESS.COM

CORPORATION SW 12th AV DEERFIELD BEA (954) 354-060 I TEAM@ENGINEERIN ENGINEERINGE

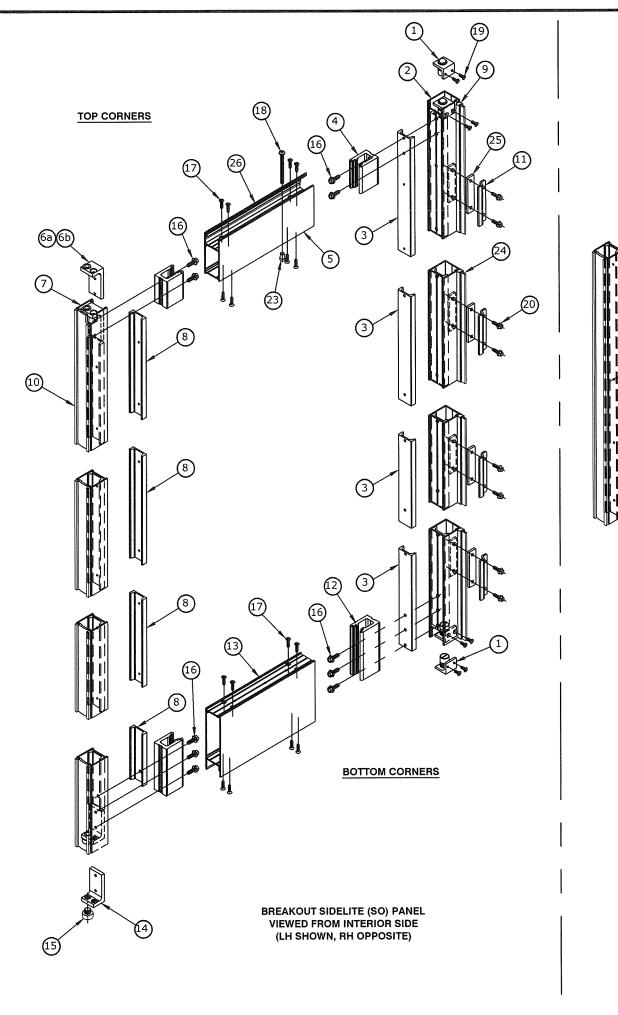
MONROE, NC 28110
PH: (704) 289-9212
D ALUMINUM AUTOMATIC SLIDING
NON IMPACT RESISTANT

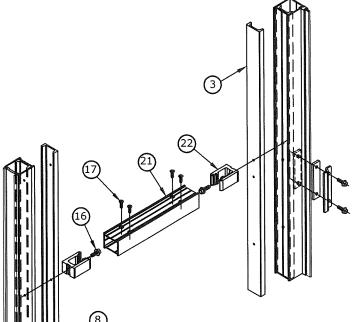
EV. PER BCCO COM 2010 FBC (199 REU-000 2010 FBC (199 REU-000 REV 2017 FBC REV 2020 FBC

OPYRIGHT ENGINEERING EXPRESS

20-20983 SCALE: NTS UNLESS NOTED

12





MUNTIN BAR CORNERS

PRODUCT REVISED
as complying with the Florida
Building Code
NOA-No. 21-0630.08

Expiration Date 03/20/2025

By Sheg I. Chank
Miami-Dade Product Control

		BREAKAWAY SIDELITE (SO) PANEL				
.~~.				QUAN	,	
ITEM NO.	PART NO.	DESCRIPTION	W/O MUN		W/MUN1	
			L.H.	R.H.	L.H.	R.H.
1	4-70-0672	ROLLER CATCH ASS'Y.	2	2	2	2
2	5-11-4022	STILE, FIXED (NARROW)	1	1	1	1
3	4-51-1068	CHANNEL, REINFORCEMENT (BEAM STILE)	1	1	1	1
4	4-11-4098	BLOCK, SHEAR	2	2	2	2
5	5-11-4034	RAIL - 4"	1	1	1	1
6a	4-11-0432	ANGLE ASS'Y., SIDELITE PIVOT (TOP) - L.H	1	_	1	-
6b	4-11-0433	ANGLE ASS'Y., SIDELITE PIVOT (TOP) - R.H		1	_	1
7	5-11-4021	STILE, TANDEM (NARROW)	1	1	1	1
8	4-51-1069	CHANNEL, REINFORCEMENT (PIVOT STILE)	1	1	1	1
9	6-51-9002	CHANNEL, WEATHER PILE	1	1	1	1
10	9-99-7360	WEATHER PILE W/FIN	A/R	A/R	A/R	A/R
11	4-51-7002	INTERLOCK, DOOR	5	5	5	5
12	4-51-4151	BLOCK, SHEAR	1	1	1	1
13	5-11-4036	RAIL - 6"	1	1	1	1
14	4-51-1067	ANGLE, SIDELITE PIVOT (BOTTOM)	1	1	1	1
15	4-51-7003	BUSHING, SIDELITE PIVOT (BOTTOM)	1	1	1	1
16	81-0017-3666	SCREW, ¼-20 X ¾" HWHMS, GR. 8	10	10	12	12
17	81-4411-0516	SCREW, 10-24 X ¾" PFHSMS, TYPE 23	16	16	20	20
18	81-0014-0690	SCREW, 1/4-20 X 31/2" PPHMS	1	1	1	1
19	81-0012-0562	SCREW, 10-32 X 5/16" PFUHMS	4	4	4	4
20	81-0017-3664	SCREW, ¼-20 X 5/8" HWHMS, GR. 8	10	10	10	10
21	5-11-4031	MUNTIN BAR	-	-	1	1
22	4-11-4096	BLOCK, SHEAR	-		2	2
23	9-99-2596	BLOCK, GLASS JACKING	1	1	1	1
24	6-59-9001	VINYL, SMOKE / AIR SEAL	A/R	A/R	A/R	A/R
25	4-40-1002	MOUNTING STRAP	5	5	5	5
26	9-99-7361	SEAL, SIDELITE (TOP)	1	1	1	1

* No	ZZ/80
	4 100
STATE STATE	CORPORATE OFFICE.  160 SW 12th AVE, SUTTE 106.  DEERFIELD BEACH, FL 33442 (954) 384-060   (866) 396-999 TEAM@ENGINEERINGEXPRESS.COM ENGINEERINGEXPRESS.COM
	1 10

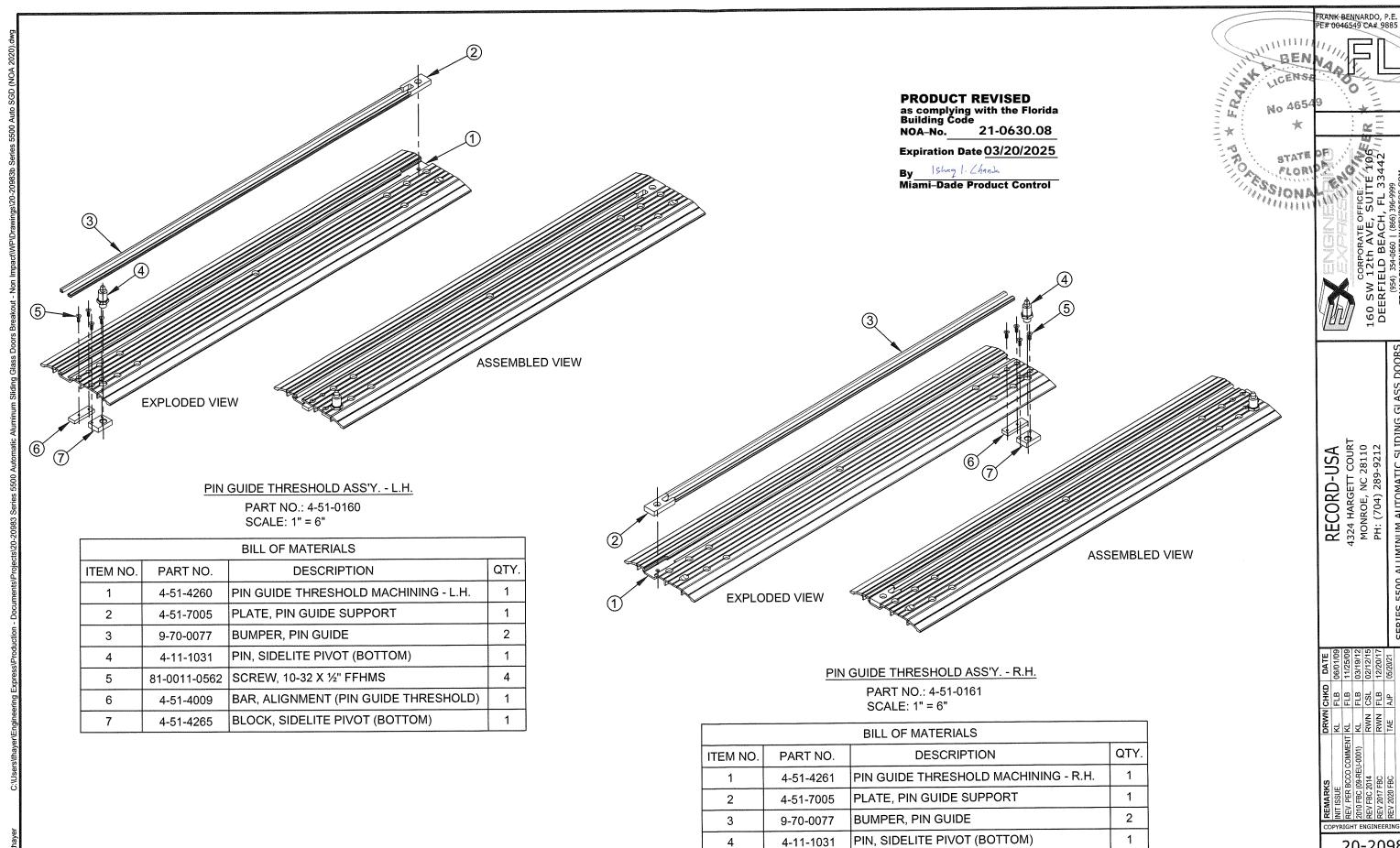
FRANK BENNARDO, P.E. PE# 0046549 CA# 9885

> 4324 HARGETT COURT MONROE, NC 28110 PH: (704) 289-9212

20-20983

SCALE: NTS UNLESS NOTED

13



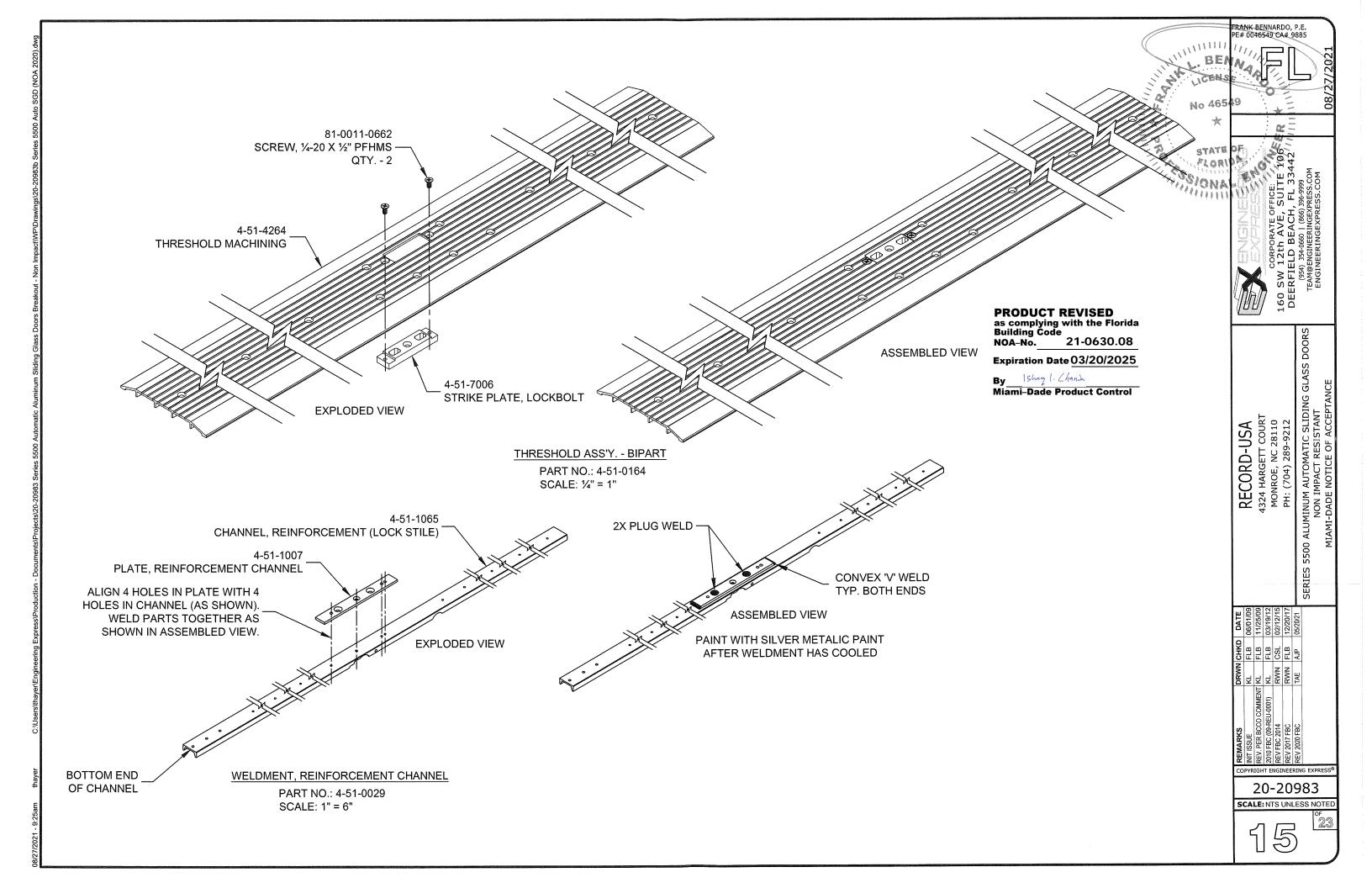
SCREW, 10-32 X 1/2" FFHMS 5 81-0011-0562 4-51-4009 4-51-4265

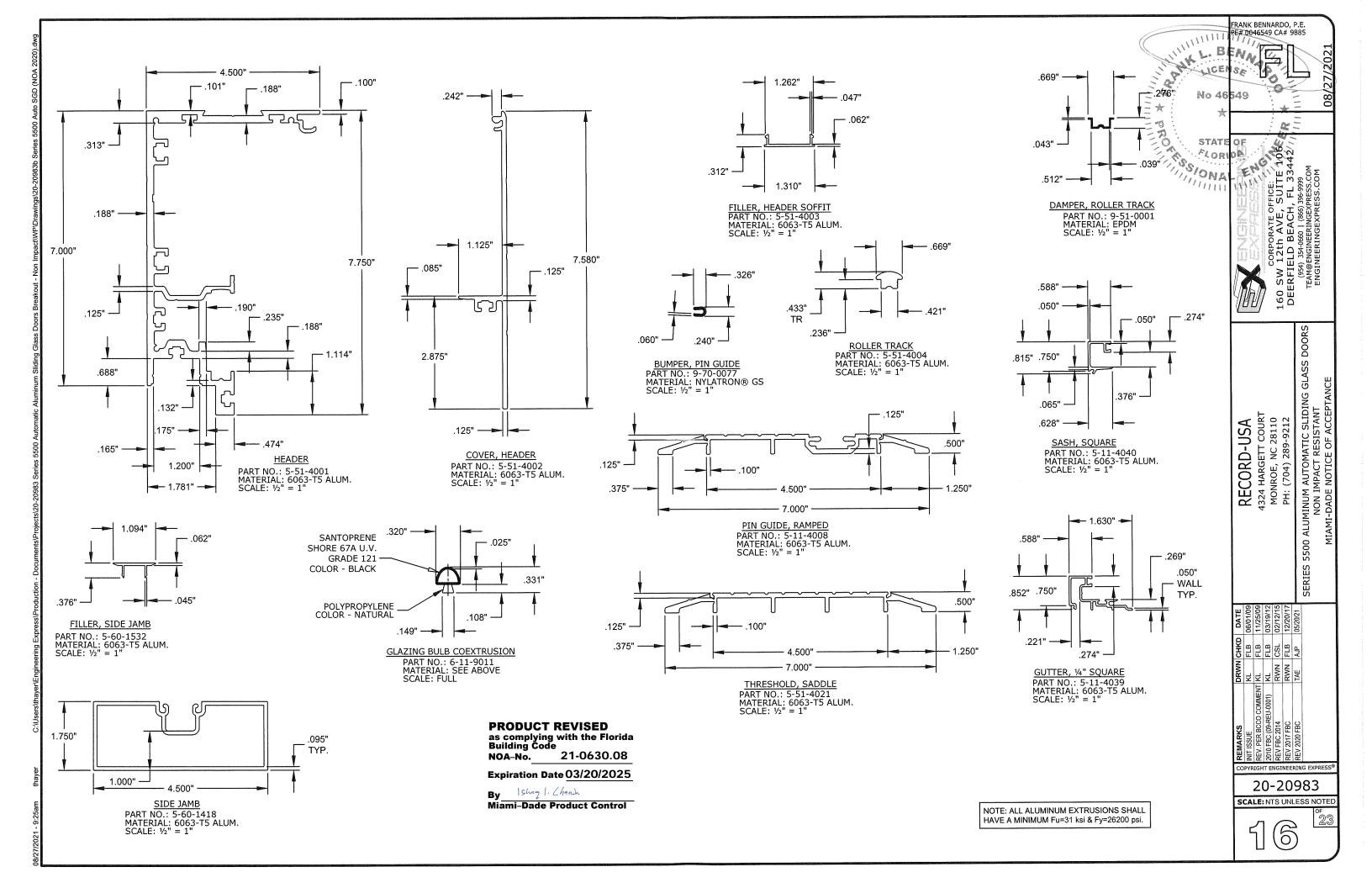
BAR, ALIGNMENT (PIN GUIDE THRESHOLD) BLOCK, SIDELITE PIVOT (BOTTOM)

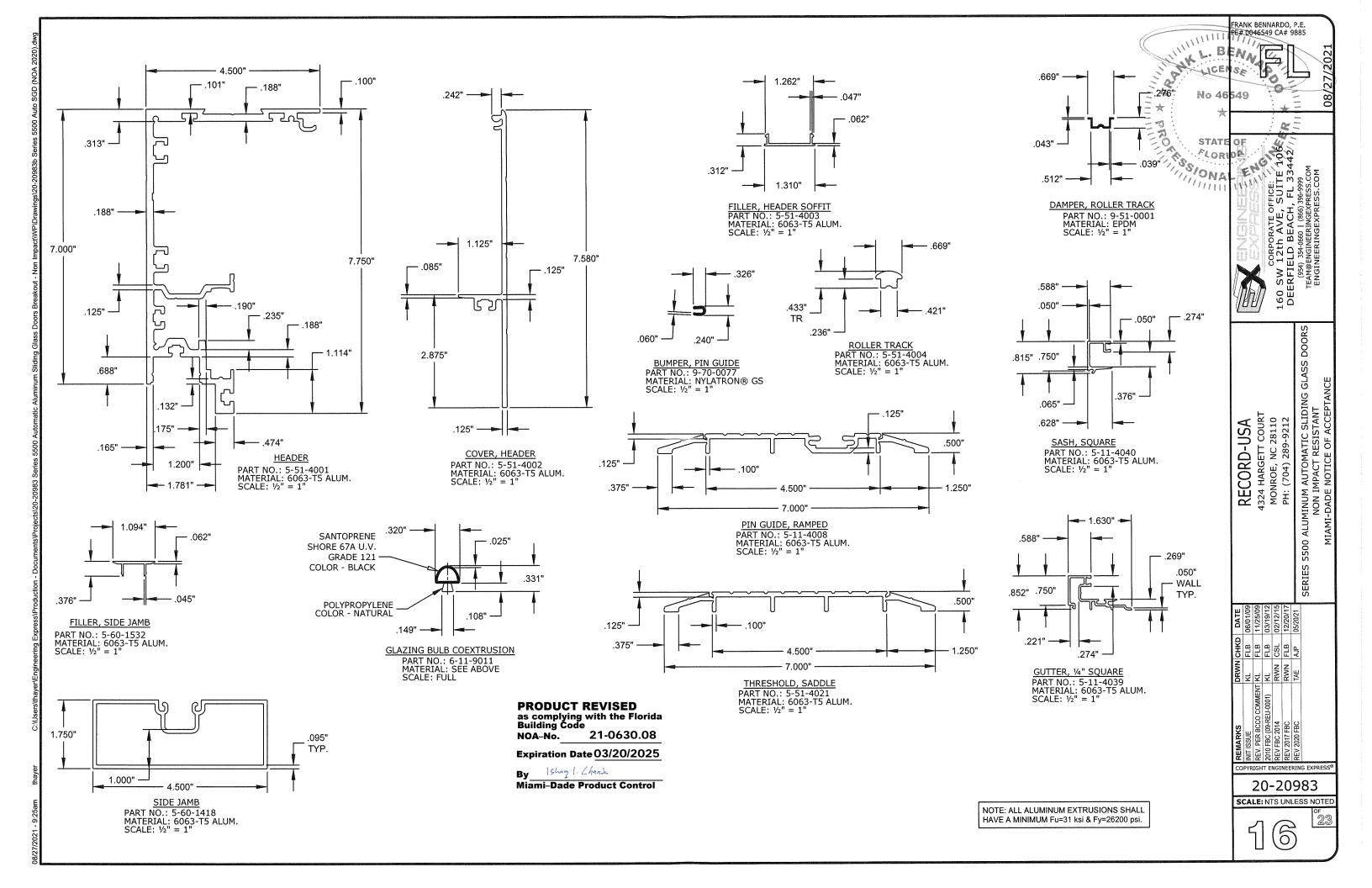
4

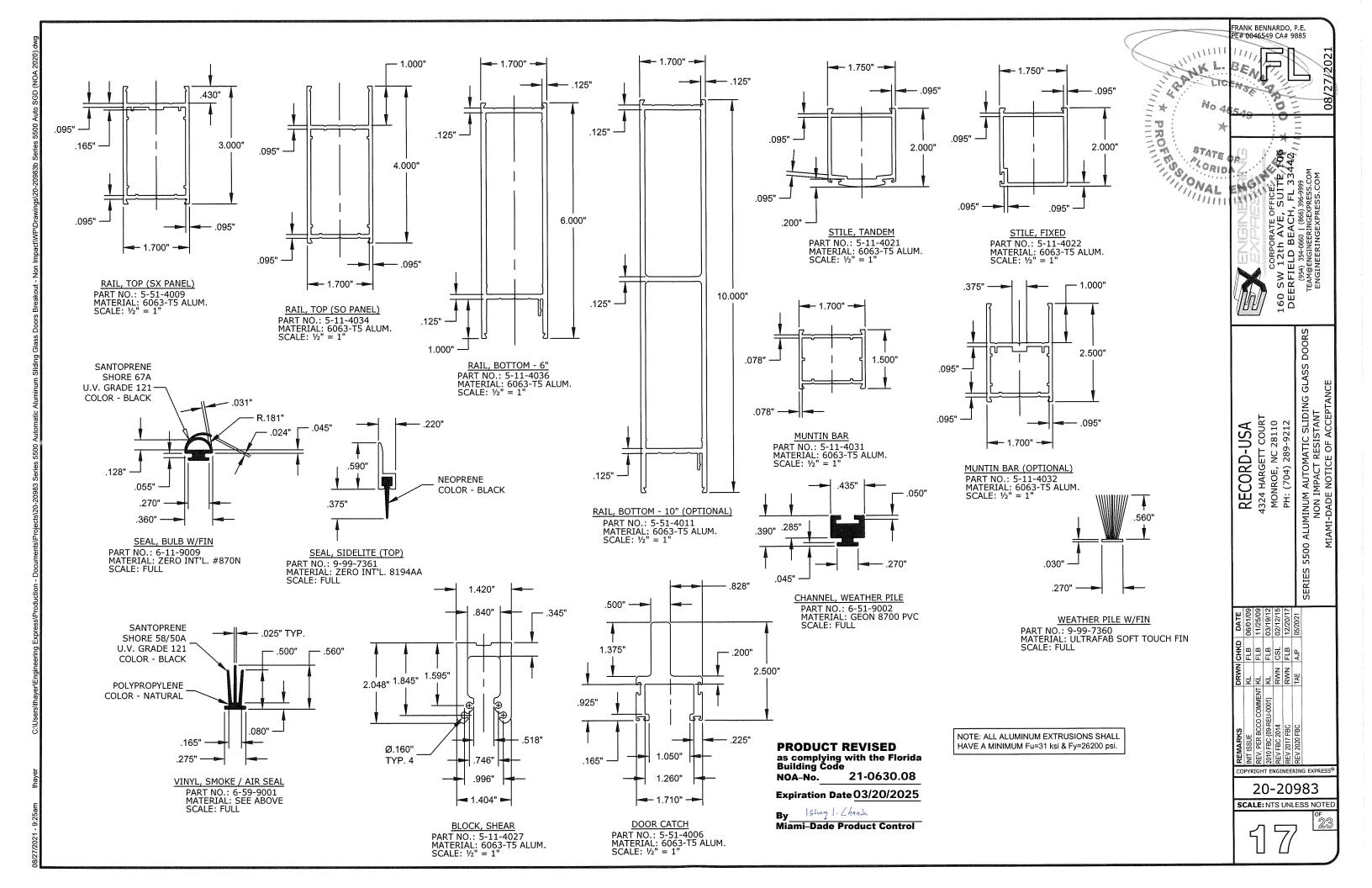
1

20-20983









thayer	
. 9:25am	
021	

DESCRIPTION	record-usa PART NO.	MATERIAL	MANUFACTURER / REMARKS
TORQUE BAR ASS'Y.	4-51-0011		
WELDMENT, TORQUE BAR	4-51-0001		
PIVOT, TORQUE BAR BOTTOM	4-70-4104	2" X 2" X 3/8" ALUMINUM ANGLE	
PIVOT PIN, TORQUE BAR	4-70-1034	Ø3/8" x 13/8" STEEL CLEVIS PIN	
PIN, SPRING (TORQUE BAR)	9-99-3922	Ø3/16" X 1" STEEL SLOTTED SPRING PIN	
RETAINING RING, TORQUE BAR ASS'Y.	9-99-4625		ROTOR CLIP #SHR-98
BRACKET, TORQUE BAR SUPPORT	4-51-1003	¾ <sub>16</sub> " C.R.S., ZINC PLATE	
PLATE, TORQUE BAR	4-51-1013	%" X 11/4" AISI 1018 COLD FINISHED FLAT BAR	
BAR, TORQUE	4-51-1014	Ø1.00" AISI 1018 ROUND STEEL BAR	
DOOR CATCH ASS'Y L.H.	4-51-0013		
DOOR CATCH ASS'Y R.H.	4-51-0027		
HOUSING, DOOR CATCH ASS'Y L.H.	4-51-1038	11 GA. (.1196) C.R.S., ZINC PLATE	
HOUSING, DOOR CATCH ASS'Y R.H.	4-51-1036	MAKE FROM 4-51-1038	
INTERLOCK, DOOR CATCH - L.H.	4-51-1039	10 GA. (.1345) C.R.S., ZINC PLATE	PROI
INTERLOCK, DOOR CATCH - R.H.	4-51-1040	10 GA. (.1345) C.R.S., ZINC PLATE	as cor
PLATE, DOOR INTERLOCK	4-51-1064	¾ <sub>16</sub> " H.R.P.O., ZINC PLATE	Buildii NOA-N
BALL PLUNGER ASS'Y.	4-70-0582		Expira
PLUG, BALL PLUNGER	4-11-4090	Ø <sup>1</sup> ½ <sub>16</sub> " 6061-T6511 ALUMINUM ROUND BAR	ву
SPRING, BALL PLUNGER	9-99-5689	Ø.080 STEEL MUSIC WIRE, ZINC PLATE	Miami
BALL, SPRING PLUNGER	9-99-0104	BALL, CHROME ALLOY STEEL, Ø%"	
HOUSING, BALL PLUNGER	4-11-2001	ؾ" FREE CUTTING BRASS ROUND ROD	
DOOR STOP ASS'Y.	4-51-0020		
BUMPER, DOOR STOP	9-99-2598	MEDIUM-HARD SRB RUBBER, SHORE 55A, BLACK	McMASTER CARR P/N 9310K124
BRACKET, DOOR STOP	4-51-1006	<sup>3</sup> ∕ <sub>16</sub> " C.R.S., BLACK OXIDE	
DOOR INTERLOCK ASS'Y L.H.	4-51-0015		
DOOR INTERLOCK ASS'Y R.H.	4-51-0016		
PLATE, DOOR INTERLOCK ASS'Y.	4-51-1042	7 GA. (.1793) C.R.S., ZINC PLATE	
BRACKET, INTERLOCK ASS'Y.	4-51-1041	¾ <sub>6</sub> " (.1875) C.R.S., ZINC PLATE	
PLUNGER, SPRING LOADED	9-99-0113		VLIER P/N NM-55N
CARRIER ROLLER ASS'Y.	4-51-0005		
BODY, CARRIER ROLLER	9-51-0002	PA6 - POLYAMIDE (NYLON) 6	

FRANK BENNARDO, P.E. PE# 0046549 CA# 9885 BE CENS
No 4654

\*
STATE OF ALORIO

\*LORIO

\*
ON A F RECORD-USA 4324 HARGETT COURT MONROE, NC 28110 PH: (704) 289-9212

DUCT REVISED

mplying with the Florida

ng Code 21-0630.08

tion Date <u>03/20/2025</u> shag 1. Chands

Dade Product Control


CO COMMENT KL FLB 06/01/09 CO COMMENT KL FLB 11/25/09 REU-0001) KL FLB 03/19/12 4 RWN CSL 02/12/15 C RWN FLB 12/20/17 C TAE AJP 05/20/21	DEMADKS	DRWN CHKD	CHKD	DATE	
FLB 11/25/09 FLB 03/19/12 NN CSL 02/12/15 NN FLB 12/20/17 E AJP 05/20/21		국	FLB	06/01/09	
KL   FLB   03/19/12   RWN   CSL   02/12/15   RWN   FLB   12/20/17   TAE   AJP   05/20/21	V. PER BCCO COMMENT	국	FLB	11/25/09	
RWN CSL 02/12/15 RWN FLB 12/20/17 TAE AJP 05/20/21	10 FBC (09-REU-0001)	궃	FLB	03/19/12	
RWN FLB 12/20/17 TAE AJP 05/20/21	V FBC 2014	RWN	CSL	02/12/15	
TAE AJP 05/20/21	V 2017 FBC	RWN	FLB	12/20/17	
SERIE	V 2020 FBC	TAE	AJP	05/20/21	
<u>an an</u>	Andread and the second and the secon				SERIE

COPYRIGHT ENGINEERING EXPRESS 20-20983

SCALE: NTS UNLESS NOTED

18

DESCRIPTION	record-usa PART NO.	MATERIAL	MANUFACTURER / REMARKS
BALL BEARING, CARRIER ROLLER	9-07-0049	6201-Z BALL BEARING	JESA W2
RETAINING RING, CARRIER ROLLER	9-99-4624		ROTOR CLIP #DHO-32
ROLLER ASS'Y., ANTI-RISE	9-99-3922		
ROLLER, ANTI-RISE	9-51-9006	DELRIN, WHITE	
AXLE, ANTI-RISE ROLLER	4-51-7001	ؽ" TYPE 303 STAINLESS STEEL ROUND BAR	
RETAINING RING, ANTI-RISE ROLLER	9-99-4629		ROTOR CLIP #PO-50ST PA
PLATE ASS'Y CARRIER ROLLER	4-51-0002		
PLATE, CARRIER ROLLER	4-51-1020	10 GA. (.1345) C.R.S., ZINC PLATE	
NUT, PEM	9-99-6193		PEM #S0518-3, ZINC PLATE
PLATE SUB-ASS'Y., CARRIER ROLLER	4-51-0017		
SPACER, CARRIER ROLLER	4-51-1017	Ø5/8" O.D. X 13 GA. (.095) WALL MECHANICAL STEEL TUBING (D.O.M.)	
AXLE, CARRIER ROLLER	4-51-1021	Ø5/8" TYPE 303 STAINLESS STEEL ROUND BAR	
BRACKET, BELT BASE	4-51-1001	14 GA. (.0747) C.R.S., ZINC PLATE	
BRACKET, BELT CLASP	4-51-1002	14 GA. (.0747) C.R.S., ZINC PLATE	
CARRIER ASS'Y., SLAVE	4-51-0090		
CARRIER ASS'Y., UPPER BELT	4-51-0091		
CARRIER ASS'Y., LOWER BELT	4-51-0092		
SCREW, M6 X 10 HFHCS	9-99-1812		PRODUCT REVISED as complying with the Florid
SCREW, M6 X 12 HFHCS	9-99-1820		Building Code NOA-No. 21-0630.08
WASHER, LOCK - 5/16"	9-99-7235		Expiration Date 03/20/2025
WASHER, FLAT - 5/16"	9-99-7311		By Ishay 1. Chank
SCREW, 5/16-18 X 11/2" HHCS, GR. 8	81-0018-3726		Miami-Dade Product Control
BRACKET, ANTI-DERAIL	4-51-1063	10 GA. (.1345) C.R.S., ZINC PLATE	
PLATE, CARRIER ASS'Y SLAVE	4-51-1001	1/4" C.R.S., ZINC PLATE	
PLATE, BELT RETAINER (LOWER)	4-51-1019	1/4" C.R.S., ZINC PLATE	
PLATE, BELT RETAINER (UPPER)	4-51-1018	1/4" C.R.S., ZINC PLATE	
BRACKET, SIDELITE STRIKE	4-51-1010	11 GA. (.1196) TYPE 304 STAINLESS STEEL	
BLOCK, UPPER SIDELITE PIVOT	4-51-4152	5/8" X 11/4" 6061-T6511 EXTRUDED ALUMINUM RECTANGULAR BAR	
PLATE, NUT	4-51-1037	10 GA. (.1345) C.R.S., ZINC PLATE	
BRACKET, HEADER MOUNTING - L.H.	4-51-1055	11 GA. (.1196) C.R.S., ZINC PLATE	
BRACKET, HEADER MOUNTING - R.H.	4-51-1056	11 GA. (.1196) C.R.S., ZINC PLATE	



CORPORATE OFFICE:
160 SW 12th AVE, SUITE 106
DEERFIELD BEACH, FL 33442
(954) 334-060 | (866) 396-999
TEAM@ENGINEERINGEXPRESS.COM
ENGINEERINGEXPRESS.COM

RECORD-USA 4324 HARGETT COURT MONROE, NC 28110 PH: (704) 289-9212

CC	REMARKS	DRWN CHKD	CHKD	DATE
PYF	INIT ISSUE	궃	FLB	06/01/09
IGH	REV. PER BCCO COMMENT KL	국	FLB	11/25/09
IT E	2010 FBC (09-REU-0001)	귛	FLB	03/19/12
NGI	REV FBC 2014	RWN	CSL	02/12/15
NEE	REV 2017 FBC	RWN	FLB	12/20/17
RIN	REV 2020 FBC	TAE	AJP	05/20/21
G EXF				
RES				

20-20983



| 1½" X ½" X  $\frac{1}{8}$ " BAR CHANNEL, M 1020 - MERCHANT QUALITY SILVER METALLIC PAINT CHANNEL, REINFORCEMENT (PIVOT STILE) 4-51-1066

## CONSOLIDATED BILL OF MATERIALS

			•	
DESCRIPTION	record-usa PART NO.	MATERIAL	MANUFACTURER / REMARI	KS FESSION
END CAP, DOOR CATCH	4-51-1049	11 GA. (.1196) C.R.S., BLACK POWDER COAT		
END CAP, DOOR CATCH (POSITIVE LATCH)	4-59-1020	MAKE FROM 4-51-1019		
BRACKET, BALL PLUNGER	4-70-4342	1¼" X 1¼" X ¾ <sub>16</sub> " 6063-T52 ALUMINUM ANGLE		
BLOCK, GLASS SETTING	6-11-9007	GEON 8700 PVC, DUROMETER 97 SHORE A, BLACK		
BOTTOM GUIDE ASS'Y.	4-51-0093			
BLOCK, BOTTOM GUIDE ASS'Y.	4-51-4267	13/4" 6061-T6 EXTRUDED ALUMINUM SQUARE BAR		
PIN, BOTTOM GUIDE	4-51-7007	Ø5/8" TYPE 304 STAINLESS STEEL ROUND BAR		
SPRING, COMPRESSION (BOTTOM GUIDE)	9-99-5693	Ø.045 TYPE 302 STAINLESS STEEL WIRE	McMASTER CARR P/N 9435K126	
SCREW, SHOULDER (BOTTOM GUIDE)	9-99-1820	TYPE 18-8 STAINLESS STEEL	McMASTER CARR P/N 91327A165	
BUSHING, FLANGED (BRONZE)	9-99-0233	ALLOY 932 (SAE 660) BRONZE	McMASTER CARR P/N 7815K18	
BLOCK, FLUSHBOLT SUPPORT	4-51-4265	1%" 6061-T6 EXTRUDED ALUMINUM SQUARE BAR		
BLOCK, HEX BOLT GUIDE	4-51-4266	1/2" X 11/4" 6061-T6511 EXTRUDED ALUMINUM RECTANGULAR BAR		
SPRING, COMPRESSION (EXIT DEVICE TOP BOLT)	9-99-5692	Ø.042 STEEL MUSIC WIRE, ZINC PLATE	McMASTER CARR P/N 9434K8	
LOCK BOLT, EXIT DEVICE	4-11-1059	%" AISI 12L14 STEEL HEX BAR STOCK, ZINC PLATE		
HEX BOLT, THRESHOLD	4-51-7008	ؽ" TYPE 304 STAINLESS STEEL HEX BAR STOCK		
BLOCK, SHEAR (MACHINED)	4-11-4098	MAKE FROM 5-11-4027		
BLOCK, SHEAR (MACHINED)	4-51-4151	MAKE FROM 5-11-4027		PRODUCT REVISED - as complying with the Florida
BLOCK, SHEAR (MACHINED)	4-11-4096	MAKE FROM 5-11-4027		Building Code -NOA-No. 21-0630.08
PLATE, BACKER	4-11-1082	7 GA. (.1793) C.R.S., ZINC PLATE		-Expiration Date 03/20/2025
BRACKET, ANTI-DERAIL	4-51-1063	10 GA. (.1345) C.R.S., ZINC PLATE		-By   Shaq 1. Chand
ANGLE, SIDELITE PIVOT (TOP)	4-11-1086	3" X 2" X 5/16" STEEL ANGLE, SILVER METALLIC PAINT		Miami-Dade Product Control
BUSHING, SIDELITE PIVOT (TOP)	9-99-0203	SAE 841 SINTERED BRONZE		
ANGLE, SIDELITE PIVOT (BOTTOM)	4-51-1067	3" X 2" X 5/16" STEEL ANGLE, SAFETY YELLOW PAINT		
BUSHING, SIDELITE PIVOT (BOTTOM)	4-51-7003	Ø7/8" TYPE 304 STAINLESS STEEL ROUND BAR		
DOOR INTERLOCK	4-51-7002	10 GA. (.1345) TYPE 304 STAINLESS STEEL		
MOUNTING STRAP	4-40-1002	3/16" H.R.P.O., ZINC PLATE		
WELDMENT, REINFORCEMENT CHANNEL	4-51-0029		SILVER METALLIC PAINT	
CHANNEL, REINFORCEMENT (LOCK STILE)	4-51-1065	1½" X ½" X ½" BAR CHANNEL, M 1020 - MERCHANT QUALITY		
PLATE, REINFORCEMENT CHANNEL	4-51-1007	3/8" X 1" AISI 1018 C.R.S. FLAT BAR		
CHANNEL REINFORCEMENT (PIVOT STILE)	4-51-1066	1½" X ½" X ¼" BAR CHANNEL, M 1020 - MERCHANT QUALITY	SILVER METALLIC PAINT	

FRANK BENNARDO, P.E. PE# 0046549 CA# 9885 BENNAA ICENSE No 46549 No 46549 FLORIDA FLORIDA STATE OF STATE OF

RECORD-USA 4324 HARGETT COURT MONROE, NC 28110 PH: (704) 289-9212

CO	REMARKS	DRWN CHKD	CHKD	DATE
PYF	INIT ISSUE	궃	FLB	06/01/09
IGH	REV. PER BCCO COMMENT KL	ᅶ	FLB	11/25/09
IT E	2010 FBC (09-REU-0001)	국	FLB	03/19/12
NGI		RWN	CSL	02/12/15
NEE	REV 2017 FBC	RWN	FLB	12/20/17
RIN	REV 2020 FBC	TAE	AJP	05/20/21
G EXP				
RES				

20-20983



thayer	
- 9:25am	

DESCRIPTION	record-usa PART NO.	MATERIAL	MANUFACTURER / REMARKS
CHANNEL, REINFORCEMENT (BEAM STILE)	4-51-1068	1½" X ½" X 1/8" BAR CHANNEL, M 1020 - MERCHANT QUALITY	SILVER METALLIC PAINT
CHANNEL, REINFORCEMENT (PIVOT STILE - SIDELITE)	4-51-1069	1½" X ½" X 1/8" BAR CHANNEL, M 1020 - MERCHANT QUALITY	SILVER METALLIC PAINT
PIN GUIDE THRESHOLD ASS'Y L.H.	4-51-0160		
PIN GUIDE THRESHOLD ASS'Y R.H.	4-51-0161		
PIN GUIDE THRESHOLD MACHINING - L.H.	4-51-4260	MAKE FROM 5-11-4008	PRODUCT REVISED
PIN GUIDE THRESHOLD MACHINING - R.H.	4-51-4261	MAKE FROM 5-11-4008	as complying with the Florida Building Code
PLATE, PIN GUIDE SUPPORT	4-51-7005	¾" X 1" TYPE 303 STAINLESS STEEL RECTANGULAR BAR	NOA-No. 21-0630.08
BUMPER, PIN GUIDE	9-70-0077	NYLATRON BGS	Expiration Date 03/20/2025
PIN, SIDELITE PIVOT (BOTTOM)	4-11-1031	3/4" AISI 12L14 STEEL HEX BAR STOCK, ZINC PLATE	By Ishaq I. Chank
BAR, ALIGNMENT (PIN GUIDE THRESHOLD	4-51-4009	1/4" X 5/8" 6061-T5 ALUMINUM RECTANGULAR BAR	Miami-Dade Product Control
BLOCK, SIDELITE PIVOT (BOTTOM)	4-51-4265	3/8" X 1" 6061-T5 ALUMINUM RECTANGULAR BAR	
THRESHOLD ASS'Y., BIPART	4-51-0164		
THRESHOLD MACHINING	4-51-4264	MAKE FROM 5-51-4021	
STRIKE PLATE, LOCKBOLT	4-51-7006	1/2" X 1" TYPE 303 STAINLESS STEEL RECTANGULAR BAR	POLYMER CORP. PROFILE 40-101
HEADER	5-51-4001	6063-T5 ALUMINUM	BONNELL ALUMINUM, INC.
COVER, HEADER	5-51-4002	6063-T5 ALUMINUM	BONNELL ALUMINUM, INC.
FILLER, HEADER SOFFIT	5-51-4003	6063-T5 ALUMINUM	BONNELL ALUMINUM, INC.
ROLLER TRACK	5-51-4004	6063-T5 ALUMINUM	BONNELL ALUMINUM, INC.
SIDE JAMB	5-60-1418	6063-T5 ALUMINUM	BONNELL ALUMINUM, INC.
FILLER, SIDE JAMB	5-60-1532	6063-T5 ALUMINUM	BONNELL ALUMINUM, INC.
PIN GUIDE, RAMPED	5-11-4008	6063-T5 ALUMINUM	BONNELL ALUMINUM, INC.
THRESHOLD, SADDLE	5-51-4021	6063-T5 ALUMINUM	BONNELL ALUMINUM, INC.
RAIL, TOP (SX PANEL)	5-51-4009	6063-T5 ALUMINUM	BONNELL ALUMINUM, INC.
RAIL, TOP (SO PANEL)	5-11-4034	6063-T5 ALUMINUM	BONNELL ALUMINUM, INC.
RAIL, BOTTOM - 6"	5-11-4036	6063-T5 ALUMINUM	BONNELL ALUMINUM, INC.
RAIL, BOTTOM - 10" (OPTIONAL)	5-51-4011	6063-T5 ALUMINUM	BONNELL ALUMINUM, INC.
STILE, TANDEM	5-11-4021	6063-T5 ALUMINUM	BONNELL ALUMINUM, INC.
STILE, FIXED	5-11-4022	6063-T5 ALUMINUM	BONNELL ALUMINUM, INC.
MUNTIN BAR	5-11-4031	6063-T5 ALUMINUM	BONNELL ALUMINUM, INC.
MUNTIN BAR (OPTIONAL)	5-11-4032	6063-T5 ALUMINUM	BONNELL ALUMINUM, INC.
DOOR CATCH	5-51-4006	6063-T5 ALUMINUM	BONNELL ALUMINUM, INC.

FRANK BENNARDO, P.E. PE# 0046549 CA# 9885 No 4

No 4

STATI STATE OF

CORPORATE OFFICE:
160 SW 12th AVE, SUITE 106
DEERFIELD BEACH, FL 33442
(954) 334-060 | (866) 396-9999
TEAM@ENGINEERINGEXPRESS.COM
ENGINEERINGEXPRESS.COM

RECORD-USA 4324 HARGETT COURT MONROE, NC 28110 PH: (704) 289-9212

SERIES 5500 ALUMINUM AUTOMATIC SLIDING GLASS DOORS NON IMPACT RESISTANT MIAMI-DADE NOTICE OF ACCEPTANCE

COPYRIGHT ENGINEERING EXPRESS®

20-20983

DESCRIPTION	record-usa PART NO.	MATERIAL	MANUFACTURER / REMARKS
BLOCK, SHEAR	5-11-4027	6063-T5 ALUMINUM	BONNELL ALUMINUM, INC.
GUTTER, ¼" SQUARE	5-11-4039	6063-T5 ALUMINUM	BONNELL ALUMINUM, INC.
SASH, SQUARE	5-11-4040	6063-T5 ALUMINUM	BONNELL ALUMINUM, INC.
GLAZING BULB	6-11-9011	SANTOPRENE / POLYPROPYLENE COEXTRUSION	CENTRAL PLASTICS, INC.
CHANNEL, WEATHER PILE	6-51-9002	GEON 8700 PVC	UNITED PLASTICS CORP.
WEATHER PILE W/FIN	9-99-7360	ULTRAFAB SOFT TOUCH FIN	ULTRAFAB, INC. P/N W31565NK0000
VINYL, SMOKE / AIR SEAL	6-59-9001	SANTOPRENE / POLYPROPYLENE COEXTRUSION	CENTRAL PLASTICS, INC.
SEAL, BULB W/FIN	6-11-9009	SANTOPRENE SHORE 67A, U.V. GRADE 121	ZERO INTERNATIONAL #870N
SEAL, SIDELITE (TOP)	9-99-7361	NEOPRENE FIN WITH ALUMINUM HOUSING	ZERO INTERNATIONAL #8194AA
DAMPER, ROLLER TRACK	9-51-0001	EPDM SHORE 85±5A, BLACK	CENTRAL PLASTICS, INC.
FLUSHBOLT, CYLINDER OPERATED	9-99-0067	ADAMS RITE 1871-2	ADAMS RITE MANUFACTURING CO.
HEADER BOLT SET	9-99-0075	INTERNATIONAL DOOR CLOSER INC. HB-4015-N	INTERNATIONAL DOOR CLOSER INC.
MORTISE KEY CYLINDER	9-99-0068	INTERNATIONAL DOOR CLOSER INC. CZ-1001	INTERNATIONAL DOOR CLOSER INC.
MORTISE THUMBTURN	9-99-0069	INTERNATIONAL DOOR CLOSER INC. TZ-3001	INTERNATIONAL DOOR CLOSER INC.
EXIT DEVICE, G86 C.V.R.	9-99-0094	ADAMS RITE G86 C.V.R. EXIT DEVICE	ADAMS RITE MANUFACTURING CO.
ESCUTCHEON, MORTISE KEY CYLINDER	9-99-0098	ADAMS RITE 8651 ESCUTCHEON	ADAMS RITE MANUFACTURING CO.
SCREW, <sup>5</sup> ⁄ <sub>16</sub> -18 X 1" FSHCS	81-0011-2720		
SCREW, 10-32 X ¾" PFHMS	81-0011-0558		
SCREW, 10-32 X 1/4" PFHMS	81-0011-0554		
SCREW, 10-32 X ½" PFHMS	81-0011-0562		
SCREW, 1/4-20 X 3/8" BFHCS	81-0017-2658		
SCREW, M6 X 16 HFHCS	9-99-1813		
SCREW, 1/4-20 X 1/2" PFHMS	81-0011-0662		
LOCK WASHER, SPLIT, #10	9-99-7249		
SCREW,10-32 X ¾" SHCS	81-0016-2258		
WASHER, ¼" FLAT	9-99-7346		
WASHER, ¼" LOCK SPLIT	9-99-7161		
SCREW, 1⁄4-20 X 1" HHMS - GR. 8	81-0088-3670		
SCREW, 10-32 X 1/2" SHCS	81-0016-2562		
SCREW, 8-18 X ½" PFHSMS, TYPE B	81-3511-0412-DB		
SCREW, 1/4-20 X 3/8" SFCHCS	81-0011-2658		

PRODUCT REVISED
as complying with the Florida
Building Code
NOA-No. 21-0630.08

Expiration Date  $\frac{03/20/2025}{}$ 

By Shaq I. Chank
Miami-Dade Product Control

REMARKS	DRWN CHKD	CHKD	DATE	
INIT ISSUE	작	FLB	06/01/09	
REV. PER BCCO COMMENT KL	국	FLB	11/25/09	
2010 FBC (09-REU-0001)	ΚL	FLB	03/19/12	
REV FBC 2014	RWN	CSL	02/12/15	
REV 2017 FBC	RWN	FLB	12/20/17	
REV 2020 FBC	TAE	AJP	05/20/21	L
				SEI
·				

20-20983



DESCRIPTION	record-usa PART NO.	MATERIAL	MANUFACTURER / REMARKS
SCREW, 1/4-20 X 1" SFCHCS	81-0011-2670		
SCREW, 10-24 X 3/4" PFHSMS, TYPE 23	81-4411-0516		
SCREW, 1/4-20 X 3" PPHMS	81-0014-0688		
SCREW, 1/4-20 X 3/4" HWHMS, GR. 8	81-0017-3666		
SCREW, 1/4-20 X 3/8" BSHCS - S.S.	81-0016-2658		
SCREW, 1/4-20 X 1" BSHCS - S.S.	81-0014-2670		
SCREW, 1/4-20 X 1/2" HWHMS, GR. 8	81-0017-3662		
SCREW, 1/4-20 X 5/8" HWHMS, GR. 8	81-0017-3664		
SCREW, 10-32 X 1/2" PFHMS	81-0011-0562		
SCREW, 1/4-20 X 3/4" HHMS, GR. 5 W/NYLOC STRIP	81-0718-3666		

PRODUCT REVISED
as complying with the Florida
Building Code
NOA-No. 21-0630.08

Expiration Date 03/20/2025

By Sheg I. Chank
Miami-Dade Product Control

20-20983