

DEPARTMENT OF REGULATORY AND ECONOMIC RESOURCES (RER) BOARD AND CODE ADMINISTRATION DIVISION

MIAMI-DADE COUNTY PRODUCT CONTROL SECTION

11805 SW 26 Street, Room 208 Miami, Florida 33175-2474 T (786) 315-2590 F (786) 315-2599

www.miamidade.gov/economy

NOTICE OF ACCEPTANCE (NOA)

Brava Roof Tile 915 E. Tyler Street Washington, IA 52353

SCOPE:

This NOA is being issued under the applicable rules and regulations governing the use of construction materials. The documentation submitted has been reviewed and accepted by Miami-Dade County RER - Product Control Section to be used in Miami Dade County and other areas where allowed by the Authority Having Jurisdiction (AHJ).

This NOA shall not be valid after the expiration date stated below. The Miami-Dade County Product Control Section (In Miami Dade County) and/or the AHJ (in areas other than Miami Dade County) reserve the right to have this product or material tested for quality assurance purposes. If this product or material fails to perform in the accepted manner, the manufacturer will incur the expense of such testing and the AHJ may immediately revoke, modify, or suspend the use of such product or material within their jurisdiction. RER reserves the right to revoke this acceptance, if it is determined by Miami-Dade County Product Control Section that this product or material fails to meet the requirements of the applicable building code.

This product is approved as described herein, and has been designed to comply with the Florida Building Code including the High Velocity Hurricane Zone of the Florida Building Code.

DESCRIPTION: Brava Shake Class C

LABELING: Each unit shall bear a permanent label with the manufacturer's name or logo, city, state and following statement: "Miami-Dade County Product Control Approved", unless otherwise noted herein.

RENEWAL of this NOA shall be considered after a renewal application has been filed and there has been no change in the applicable building code negatively affecting the performance of this product.

TERMINATION of this NOA will occur after the expiration date or if there has been a revision or change in the materials, use, and/or manufacture of the product or process. Misuse of this NOA as an endorsement of any product, for sales, advertising or any other purposes shall automatically terminate this NOA. Failure to comply with any section of this NOA shall be cause for termination and removal of NOA.

ADVERTISEMENT: The NOA number preceded by the words Miami-Dade County, Florida, and followed by the expiration date may be displayed in advertising literature. If any portion of the NOA is displayed, then it shall be done in its entirety.

INSPECTION: A copy of this entire NOA shall be provided to the user by the manufacturer or its distributors and shall be available for inspection at the job site at the request of the Building Official.

This NOA consists of pages 1 through 6.

The submitted documentation was reviewed by Alex Tigera.

MIAMI-DADE COUNTY
APPROVED

NOA No.: 21-1213.06 Expiration Date: 04/28/27 Approval Date: 04/28/22

Page 1 of 6

ROOFING ASSEMBLY APPROVAL

Category:RoofingSub-Category:Roofing ShakeMaterialsCompositeDeck Type:WoodMaximum Design Pressure-129.25 psf.

Fire Classification Pressure See General Limitation #1

TRADE NAMES OF PRODUCTS MANUFACTURED OR LABELED BY APPLICANT:

Product	Dimensions	<u>Test</u> Specifications	Product Description
Brava Shake Class C	Length: 24-1/4" Width: 12", 7", and 5" Thickness: 0.96" tapered to 0.22"	TAS 125	Shake looking composite shingle for use in mechanically attached systems.
Eave Starter	Length: 16" Width: 14" Thickness: 0.57" tapered to 0.135"	TAS 125	Composite shingle for use as a starter course with the Brava Shake Class C.

MANUFACTURING LOCATION:

1. Washington, IA.

EVIDENCE SUBMITTED:

Test Agency	Test Identifier	Test Name/Report	<u>Date</u>
ETC Laboratories	ETC-07-718-20130.0	ASTM D 2843	10/10/07
	ETC-07-718-20130.0	ASTM D 1929	10/10/07
	ETC-07-718-20130.0	ASTM D 635	10/10/07
PRI Construction Materials	TMIC-006-02-02	ASTM G 155	06/18/08
Technologies	TMIC-009-02-01	TAS 100	10/12/07
Southwest Research Institute	01.13537.01.301c	ASTM E 108	01/18/08
Hurricane Test Laboratory, LLC.	0497-0206-08	TAS 125	09/19/08
Intertek	J4657.02-106-18 RO	Physical Properties	12/02/19



NOA No.: 21-1213.06 Expiration Date: 04/28/27 Approval Date: 04/28/22

Page 2 of 6

APPROVED ASSEMBLIES:

System: Brava Shake Class C
Deck Type: Wood, Non-Insulated

Deck Description: $^{19}/_{32}$ " or greater plywood or wood plank.

Slope Range: 2": 12" or greater

Maximum Uplift

Pressure:

See Maximum Design Pressures Below

Deck Attachment:

In accordance with applicable building code, but in no case shall it be less than # 8d annular ring shank nails spaced 6" o.c. In reroofing, where the deck is less than $^{19}/_{32}$ " thick (Minimum $^{15}/_{32}$ ") the above attachment method must be in addition to existing attachment.

Underlayment: Minimum underlayment shall be an ASTM D 226 Type II installed with a minimum 4"

side-lap and 6" end-laps. Underlayment shall be fastened with corrosion resistant tin-caps and 12 gauge 1 ½" annular ring-shank nails, spaced 6" o.c. at all laps and two staggered rows 12" o.c. in the field of the roll. Or, any approved underlayment having a current NOA.

Fire Barrier: Any approved fire barrier having a current NOA. Refer to a current fire directory listing for

fire ratings of this roofing system assembly as well as the location of the fire barrier within

the assembly. See Limitation # 1.

Valleys: Valley construction shall be in compliance with Roofing Application Standard RAS 118

and with Brava Roof Tile's current published installation instructions.

Hips and Ridges: See Brava Roof Tile's current published installation instructions.

Eave Starter: Install starter over urethane caulk flush with the drip edge. Mechanically fasten the starter

with two (2) 1/8" diameter x 2" long stainless steel ring shank nails placed 10-1/2" from the

eave edge and 1-1/2" in from each side.

Shake Installation: Install the "Brava Shake Class C" and accessories in compliance with the current published

installation instructions and details in Brava Roof Tile's Installation Manual. Flashings, penetrations, valley construction and other details shall be constructed in compliance with

Roofing Application Standard RAS 133.

Each shake is installed with (2) two 1/8" diameter stainless steel ring shank nails of sufficient length to penetrate through the sheathing a minimum 3/16" of an inch, through the designated

nail holes. (See Detail A)

The adjoining shake is laid next to the existing shake with a 3/8" gap. The next row is laid

with an 8" exposure. (See Detail B).

Maximum Design

Pressure:

-129.25psf (See General Limitation #2)



NOA No.: 21-1213.06 Expiration Date: 04/28/27 Approval Date: 04/28/22 Page 3 of 6

GENERAL LIMITATIONS:

- 1. Fire classification is not part of this acceptance; refer to a current Approved Roofing Materials Directory for fire ratings of this product.
- 2. The maximum designed pressure limitation listed shall be applicable to all roof pressure zones (i.e. field, perimeters, and corners). Neither rational analysis, nor extrapolation shall be permitted for enhanced fastening at enhanced pressure zones (i.e. perimeters, extended corners and corners).
- 3. Each shake shall be permanently labeled with the manufacturer's name and/or logo, and the following statement: "Miami-Dade County Product Control Approved" **or** with the Miami-Dade County Product Control Seal as seen below.



4. All products listed herein shall have a quality assurance audit in accordance with the Florida Building Code and Rule 61G20-3 of the Florida Administrative Code.

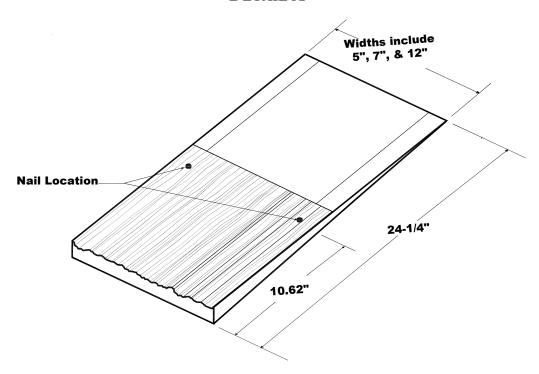


NOA No.: 21-1213.06 Expiration Date: 04/28/27 Approval Date: 04/28/22

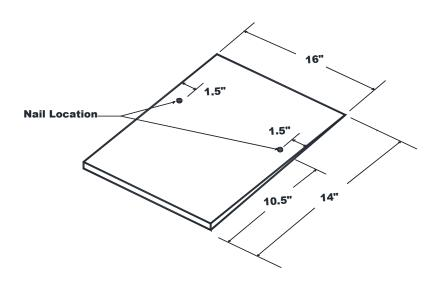
Page 4 of 6

PROFILE DRAWINGS

DETAIL A



BRAVA SHAKE CLASS C



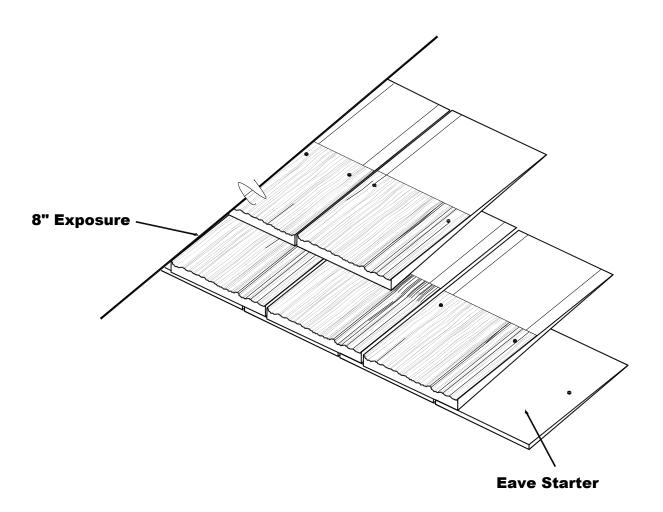
EAVE STARTER



NOA No.: 21-1213.06 Expiration Date: 04/28/27 Approval Date: 04/28/22

Page 5 of 6

DETAIL B



END OF THIS ACCEPTANCE



NOA No.: 21-1213.06 Expiration Date: 04/28/27 Approval Date: 04/28/22

Page 6 of 6