

DEPARTMENT OF REGULATORY AND ECONOMIC RESOURCES (RER) BOARD AND CODE ADMINISTRATION DIVISION

MIAMI-DADE COUNTY PRODUCT CONTROL SECTION

11805 SW 26 Street, Room 208 Miami, Florida 33175-2474 T (786) 315-2590 F (786) 315-2599

www.miamidade.gov/economy

NOTICE OF ACCEPTANCE (NOA)

Drexel Metals, Inc. 1234 Gardiner Lane Louisville, KY 40213

SCOPE:

This NOA is being issued under the applicable rules and regulations governing the use of construction materials. The documentation submitted has been reviewed and accepted by Miami-Dade County RER - Product Control Section to be used in Miami-Dade County and other areas, where allowed by the Authority Having Jurisdiction (AHJ).

This NOA shall not be valid after the expiration date stated below. The Miami-Dade County Product Control Section (In Miami-Dade County) and/or the AHJ (in areas other than Miami-Dade County) reserve the right to have this product or material tested for quality assurance purposes. If this product or material fails to perform in the accepted manner, the manufacturer will incur the expense of such testing and the AHJ may immediately revoke, modify, or suspend the use of such product or material within their jurisdiction. RER reserves the right to revoke this acceptance if it is determined by Miami-Dade County Product Control Section that this product or material fails to meet the requirements of the applicable building code.

This product is approved as described herein and has been designed to comply with the Florida Building Code including the High Velocity Hurricane Zone of the Florida Building Code.

DESCRIPTION: DMC 150 SS - 0.032in Aluminum Panel over Wood deck

LABELING: Each unit shall bear a permanent label with the manufacturer's name or logo, city, state and following statement: "Miami-Dade County Product Control Approved", unless otherwise noted herein.

RENEWAL of this NOA shall be considered after a renewal application has been filed and there has been no change in the applicable building code negatively affecting the performance of this product.

TERMINATION of this NOA will occur after the expiration date or if there has been a revision or change in the materials, use, and/or manufacture of the product or process. Misuse of this NOA as an endorsement of any product, for sales, advertising or any other purposes shall automatically terminate this NOA. Failure to comply with any section of this NOA shall be cause for termination and removal of NOA.

ADVERTISEMENT: The NOA number preceded by the words Miami-Dade County, Florida, and followed by the expiration date may be displayed in advertising literature. If any portion of the NOA is displayed, then it shall be done in its entirety.

INSPECTION: A copy of this entire NOA shall be provided to the user by the manufacturer or its distributors and shall be available for inspection at the job site at the request of the Building Official.

This NOA renews **NOA–No. 18–1024.11** and consists of pages 1 through 10. The submitted documentation was reviewed by Sifang Zhao, P.E.

05/04/2023

MIAMI-DADE COUNTY
APPROVED

NOA-No.: 23-0206.02 Expiration Date: 06/26/2028 Approval Date: 05/04/2023

Page 1 of 10

ROOFING SYSTEM APPROVAL:

<u>Category:</u> Roofing

Sub-Category: Metal, Panels (Non-Structural)

Material:AluminumDeck Type:WoodMaximum Design Pressure-180.00 psf

TRADE NAMES OF PRODUCTS MANUFACTURED OR LABELED BY APPLICANT:

<u>Product</u>	Dimensions	Test Specifications	Product <u>Description</u>
DMC 150 SS – 0.032" Aluminum Panel	Length: various Height: 1-1/2" Width: 16" Thickness 0.032" Min Yield Strength: 16ksi	TAS 110	Aluminum standing seam metal panel.
26 ga. DMC 150SS Fixed Clip	Length: 2" Height: 1-5/8" Width: 3/4" Thickness: 26ga		Stainless steel panel clip used for the field conditions of DMC 150 SS panel assembly System A.
Continuous Clip	Base: Length: 120" Height: 1-1/4" Width: 1" Thickness: 24ga Upper Clip: Length: 5.045" Height: 0.929" Width: 0.40" Thickness: 26ga		Two-piece panel clip (base and upper clip) used for the perimeter and corner conditions of DMC 150 SS panel assembly System A.
24 ga. DMC 150SS Fixed Clip	Length: 2-1/4" Height: 1-5/8" Base Width: 15/16" Thickness: 24ga		One-piece panel clip used for the field conditions of DMC 150 SS panel assembly System B.
22 ga. DMC 150SS Fixed Clip	Length: 6-1/4" Height: 1-5/8" Base Width: 3/4" Thickness: 22ga		One-piece panel clip used for the perimeter and corner conditions of DMC 150 SS panel assembly System B.



NOA-No.: 23-0206.02 Expiration Date: 06/26/2028 Approval Date: 05/04/2023

Page 2 of 10

TRADE NAMES OF PRODUCTS MANUFACTURED OR LABELED BY APPLICANT:

Product	Dimensions	Test	Product
		Specifications	<u>Description</u>
Bostik 70-05A	N/A	TAS 110	Heavy duty construction adhesive.

EVIDENCE SUBMITTED:

Test Agency	Test Identifier	Test Name/Report	Date
Akzo Nobel Coatings, Inc.	Lab Form	ASTM G 153	
PRI Asphalt Technologies, Inc.	AKZC-001-02-01 AKZC-001-02-02 AKZC-001-02-03	ASTM B 117	10/08/02
	AKZC-001-02-04 AKZC-001-02-05 DMC-005-02-01	TAS 125 TAS 100	04/26/13
Architecural Testing	DMC-008-02-01 56842.01-122-18	TAS 125	04/24/13 08/03/05
Architecural Testing	56842.02-122-18	TAS 100	08/02/05
Hurricane Test Laboratory, Inc.	0287-0513-07	TAS 125	05/10/07



NOA-No.: 23-0206.02 Expiration Date: 06/26/2028 Approval Date: 05/04/2023

Page 3 of 10

APPROVED ASSEMBLIES:

DMC 150SS 0.032" Aluminum 16" wide Panel **System A:**

Deck Type: Wood, Non-insulated

New Construction ¹⁹/₃₂" or greater plywood or wood plank. **Deck Description:**

2": 12" or greater **Slope Range: Maximum Uplift** See Table A below

Pressure:

Deck Attachment: In accordance with applicable Building Code, but in no case shall it be less than 8d annular

ring shank nails spaced 6" o.c. In reroofing, where the deck is less than ¹⁹/₃₂" thick (Minimum

¹⁵/₃₂") The above attachment method must be in addition to existing attachment.

Underlayment: Minimum underlayment shall be an ASTM D 226 Type II installed with a minimum 4" side-

> lap and 6" end-laps. Underlayment shall be fastened with corrosion resistant tin-caps and 12 gauge 1 1/4" annular ring-shank nails, spaced 6" o.c. at all laps and two staggered rows 12"

o.c. in the field of the roll or any approved underlayment having a current NOA.

Fire Barrier Board: Any approved fire barrier having a current NOA. Refer to a current fire directory listing for

fire ratings of this roofing system assembly as well as the location of the fire barrier within

the assembly. See Limitation # 1.

Valleys: Valley construction shall be in compliance with Roofing Application Standard RAS 133 and

with the current published installation instructions and details in DMC Association of

Regional Manufacturers Installation Manual.

Metal Panels and

Install the "DMC 150SS 0.032" Aluminum 16" wide Panel "including flashing penetrations, **Accessories:** valleys, end laps and accessories in compliance "DMC Association of Regional

Manufacturers" current, published installation instructions and in compliance with the

minimum requirements detailed in Roofing Application Standard RAS 133.

Field Conditions: Panels shall be secured along the male rib with approved clips fastened with two corrosion

> resistant #10 pancake head fasteners of sufficient length to penetrate through the sheathing a minimum of $^3/_{16}$ ". The panel clips shall be located at the maximum spacing listed in **Table**

A below.

	TABLE A MAXIMUM DESIGN PRESSURES	
Roof Areas	Field	Perimeter and Corner ¹
Maximum Design Pressures	-71.25 psf	-106.75 psf
Maximum Clip Spacing	12" o.c.	6" o.c. ²
Clip	26 ga. DMC 150SS Fixed Clip	Continuous Clip
Mechanical Seam	180°	180°
1. Extrapolation shall not be allo	wed	
2. Screws are alternated between	one (1) and two (2) at the o.c. spacing	



NOA-No.: 23-0206.02 Expiration Date: 06/26/2028 **Approval Date: 05/04/2023** Page 4 of 10

System B: DMC 150SS 0.032" Aluminum 16" wide Panel

Deck Type: Wood, Non-insulated

Deck Description: New Construction $^{19}/_{32}$ " or greater plywood or wood plank.

Slope Range: 2": 12" or greater

Maximum Uplift See Table B below

Pressure:

Deck Attachment: In accordance with applicable Building Code, but in no case shall it be less than 8d annular

ring shank nails spaced at a maximum distance specified below in **Table B**. In reroofing, where the deck is less than $^{19}/_{32}$ " thick (Minimum $^{15}/_{32}$ ") The above attachment method must

be in addition to existing attachment.

Underlayment: Minimum underlayment shall be an ASTM D 226 Type II installed with a minimum 4" side-

lap and 6" end-laps. Underlayment shall be fastened with corrosion resistant tin-caps and 12 gauge $1 \frac{1}{4}$ " annular ring-shank nails, spaced 6" o.c. at all laps and two staggered rows 12"

o.c. in the field of the roll or any approved underlayment having a current NOA.

Fire Barrier Board: Any approved fire barrier having a current NOA. Refer to a current fire directory listing for

fire ratings of this roofing system assembly as well as the location of the fire barrier within

the assembly. See Limitation # 1.

Valleys: Valley construction shall be in compliance with Roofing Application Standard RAS 133 and

with the current published installation instructions and details in DMC Association of

Regional Manufacturers Installation Manual.

Metal Panels and Accessories:

Install the "DMC 150SS 0.032" Aluminum 16" wide Panel "including flashing penetrations, valleys, end laps and accessories in compliance "DMC Association of Regional

Manufacturers" current, published installation instructions and in compliance with the

minimum requirements detailed in Roofing Application Standard RAS 133.

Panels shall be secured along the male rib with approved Panel clip listed below in **Table B** with two corrosion resistant #10 pancake head fasteners of sufficient length to penetrate through the sheathing a minimum of $^3/_{16}$ ". The panel clips are to be placed at a spacing listed below in **Table B**. The female rib of panel is placed over the male/clip assembly and seamed. See Detail B herein.

TABLE B MAXIMUM DESIGN PRESSURES				
Roof Areas	Field	Perimeter and Corner ¹		
Maximum Design Pressures	-90.00 psf	-180.00 psf		
Plywood Fastener Spacing	6" o.c.	4 o.c.		
Clip Type	24 ga. DMC 150SS Fixed Clip	22 ga. DMC 150SS Fixed Clip		
Maximum Clip Spacing	16" o.c.	8" o.c.		
Bostik Seam Sealant	None	(1) 1/4" bead		
Mechanical Seam	180°	180°		
1. Extrapolation shall not be allowed				



NOA-No.: 23-0206.02 Expiration Date: 06/26/2028 Approval Date: 05/04/2023

Page 5 of 10

LIMITATIONS

- 1. Fire classification is not part of this acceptance; refer to a current Approved Roofing Materials Directory for fire ratings of this product.
- 2. The maximum designed pressure listed herein shall be applicable to all roof pressure zones (i.e., field, perimeters, and corners). Neither rational analysis, nor extrapolation shall be permitted for enhanced fastening at enhanced pressure zones (i.e., perimeters, extended corners and corners).
- **3.** Panels may be rolls formed in continuous lengths from eave to ridge. Maximum lengths shall be as described in Roofing Application Standard RAS 133
- 4. All panels shall be permanently labeled with the manufacturer's name and/or logo, city and state, and the following statement: "Miami-Dade County Product Control Approved" or with the Miami-Dade County Product Control Seal as seen below. All clips shall be permanently labeled with the manufacturer's name and/or logo, and/or model.



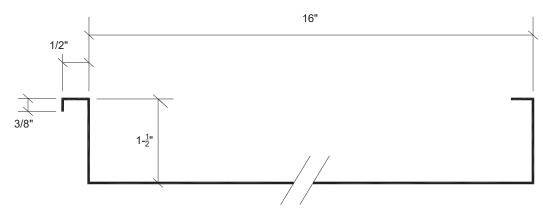
- 5. All products listed herein shall have a quality assurance audit in accordance with the Florida Building Code and Rule **61G20-3** of the Florida Administrative Code.
- 6. Panels may be jobsite roll formed with machine model # ('s) 20506 from DMC Association of Regional Manufacturers.



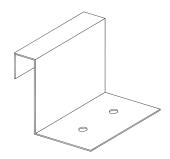
NOA-No.: 23-0206.02 Expiration Date: 06/26/2028 Approval Date: 05/04/2023

Page 6 of 10

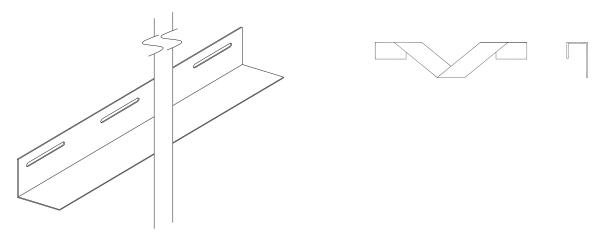
PROFILE DRAWINGS



DCM 150 SS 0.032" ALUMINUM PANEL



26 GA & 24 GA DMC 150SS FIXED CLIP

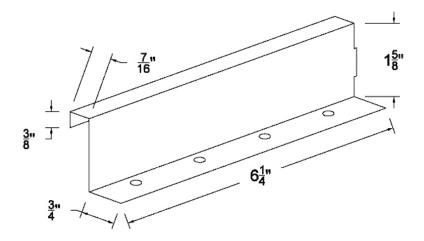


CONTINUOUS CLIP



NOA-No.: 23-0206.02 Expiration Date: 06/26/2028 Approval Date: 05/04/2023

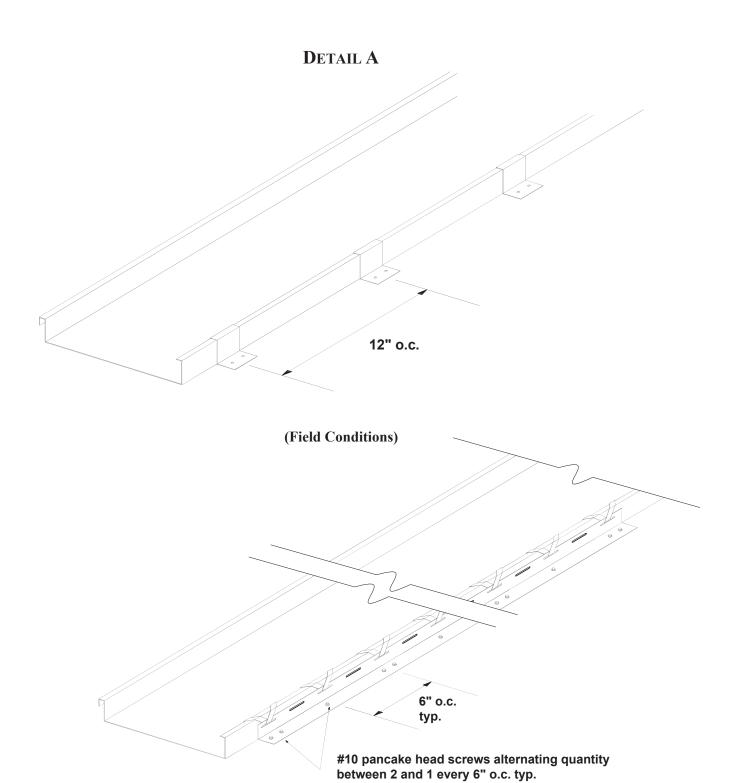
Page 7 of 10



22 GA DMC 150SS FIXED CLIP



NOA-No.: 23-0206.02 Expiration Date: 06/26/2028 Approval Date: 05/04/2023 Page 8 of 10



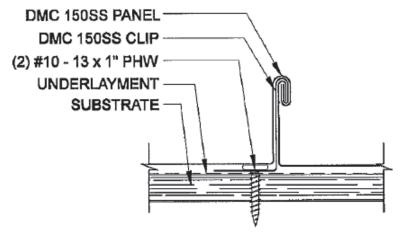
(Perimeter and Corner Conditions)



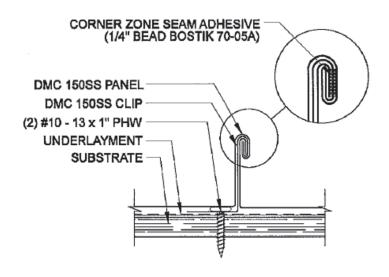
NOA-No.: 23-0206.02 Expiration Date: 06/26/2028 Approval Date: 05/04/2023

Page 9 of 10

DETAIL B



(Field Condition Seam Detail)



(Perimeter and Corner Condition Seam Detail)

END OF THIS ACCEPTANCE

MIAMI-DADE COUNTY
APPROVED

NOA-No.: 23-0206.02 Expiration Date: 06/26/2028 Approval Date: 05/04/2023

Page 10 of 10