

MIAMI-DADE COUNTY PRODUCT CONTROL SECTION

11805 SW 26 Street, Room 208 Miami, Florida 33175-2474 T (786) 315-2590 F (786) 315-2599

www.miamidade.gov/economy

DEPARTMENT OF REGULATORY AND ECONOMIC RESOURCES (RER) BOARD AND CODE ADMINISTRATION DIVISION

NOTICE OF ACCEPTANCE (NOA)

Sto Corporation 3800 Camp Creek Parkway Bldg. 1400 Suite 120 Atlanta, GA 30331

SCOPE:

This NOA is being issued under the applicable rules and regulations governing the use of construction materials. The documentation submitted has been reviewed and accepted by Miami-Dade County RER-Product Control Section to be used in Miami-Dade County and other areas where allowed by the Authority Having Jurisdiction (AHJ).

This NOA shall not be valid after the expiration date stated below. The Miami-Dade County Product Control Section (In Miami-Dade County) and/ or the AHJ (in areas other than Miami-Dade County) reserve the right to have this product or material tested for quality assurance purposes. If this product or material fails to perform in the accepted manner, the manufacturer will incur the expense of such testing and the AHJ may immediately revoke, modify, or suspend the use of such product or material within their jurisdiction. RER reserves the right to revoke this acceptance if it is determined by Miami-Dade County Product Control Section that this product or material fails to meet the requirements of the applicable building code.

This product is approved as described herein and has been designed to comply with the Florida Building Code, including the High Velocity Hurricane Zone.

DESCRIPTION: StoTherm ci with SToCast Wood EIFS System over 5/8" eXP Gypsum Sheathing

APPROVAL DOCUMENT: Drawing titled "StoTherm ci with SToCast Wood for Small Missile Impact Resistance", sheets 1 through 3 of 3, dated 05/05/2023, prepared by Sto Corporation, signed and sealed by William R Heiden III, P.E., bearing the Miami-Dade County Product Control approval stamp with the Notice of Acceptance number and expiration date by the Miami-Dade County Product Control Section.

MISSILE IMPACT RATING: Small Missile Impact Resistant.

LABELING: Each unit shall bear a permanent label with the manufacturer's name or logo, model (CI HI-SF/WF), city, state and following statement: "Miami-Dade County Product Control Approved", unless otherwise noted herein. Each container (bucket or drum) needs to be labeled. Unit is further defined as each roll of reinforcing mat or mesh.

RENEWAL of this NOA shall be considered after a renewal application has been filed and there has been no change in the applicable building code negatively affecting the performance of this product.

TERMINATION of this NOA will occur after the expiration date or if there has been a revision or change in the materials, use, and/ or manufacture of the product or process. Misuse of this NOA as an endorsement of any product, for sales, advertising or any other purposes shall automatically terminate this NOA. Failure to comply with any section of this NOA shall be cause for termination and removal of NOA.

ADVERTISEMENT: The NOA number preceded by the words Miami-Dade County, Florida, and followed by the expiration date may be displayed in advertising literature. If any portion of the NOA is displayed, then it shall be done in its entirety.

INSPECTION: A copy of this entire NOA shall be provided to the user by the manufacturer or its distributors and shall be available for inspection at the job site at the request of the Building Official.

This NOA consists of this page 1 and evidence page E-1, as well as approval document mentioned above. The submitted documentation was reviewed by **Carlos M. Utrera**, **P.E.**



Hum

NOA No. 23-0707.04 Expiration Date: September 28, 2028 Approval Date: September 28, 2023

Page 1

Sto Corporation

NOTICE OF ACCEPTANCE: EVIDENCE SUBMITTED

A. DRAWINGS

1. Drawing titled "StoTherm ci with SToCast Wood for Small Missile Impact Resistance", sheets 1 through 3 of 3, dated 05/05/2023, prepared by Sto Corporation, signed and sealed by William R Heiden III, P.E.

B. TESTS

- 1. Test reports on: 1) Air Infiltration Test, per FBC, TAS 202-94
 - 2) Uniform Static Air Pressure Test, Loading per FBC TAS 202-94
 - 3) Water Resistance Test, per FBC, TAS 202-94
 - 4) Small Missile Impact Test per FBC, TAS 201-94
 - 5) Cyclic Wind Pressure Loading per FBC, TAS 203-94

along with marked-up drawings and installation diagram of StoTherm ci with SToCast Wood EIFS Systems over 5/8" eXP Gypsum Sheathing, prepared by PEI Engineering Services, Inc., Test Report No. **2022-6081** (A), dated 08/04/2022, signed and sealed by Carl D. Fussner, P.E.

C. CALCULATIONS

1. None.

D. QUALITY ASSURANCE

1. Miami-Dade Department of Regulatory and Economic Resources (RER).

E. MATERIAL CERTIFICATIONS

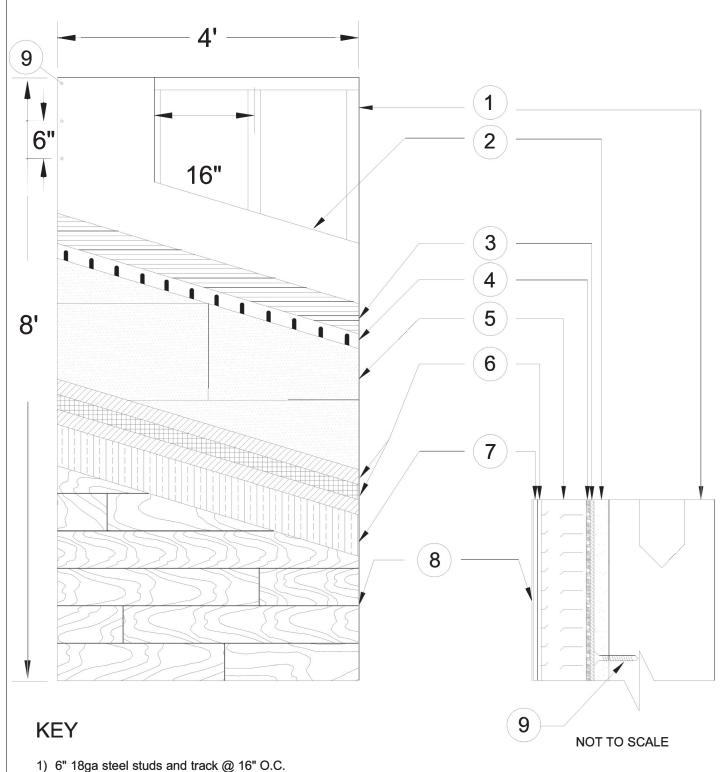
1. None.

F. STATEMENTS

- 1. Statement of code conformance to the 7th edition (2020) of the FBC, issued by William R Heiden III, P.E., dated 08/20/2023, signed and sealed by William R Heiden III, P.E.
- 2. Statement letter of no financial interest, issued by William R Heiden III, P.E., dated 08/20/2023, signed and sealed by William R Heiden III, P.E.

Carlos M. Utrera, P.E. Product Control Examiner NOA No. 23-0707.04

Expiration Date: September 28, 2028 Approval Date: September 28, 2023



2) 5/8" ASTM C 1177 sheathing

3) StoGuard with Sto Gold Coat

7) StoCast Wood Adhesive

5) EPS Board @ minimum 1" thick

6) Sto Primer/Adhesive-B with Sto Mesh (4.5oz/yd²)embedded

9) #8 1-1/4" Self Drill Screws @ 6" O.C. in field and perimeter

4) Sto TurboStick

8) StoCast Wood

Description

- 1.1 Substrates and Sto products approved with the system
- 1.1.1. ASTM C 1177 compliant sheathing over steel 6" 18ga studs (45 ksi) @ 16" O.C. w/ 6" 18ga steel track.

 ASTM C 1177 compliant sheathing fastened to the steel studs with # 8 1-1/4" self drill screws @ 6" O.C. in field and perimeter.
- 1.1.2. All substrates approved under this Notice of Acceptance shall be designed by a Florida Professional Engineer or Registered Architect according to the current Florida Building Code and supplements. Provisions for diaphragm action are necessary for gypsum wall substrate and the deflection shall be limited to L/240 on all cases.
- 1.2 Components of the System/Application
- 1.2.3. Sto Gold Coat A ready mixed flexible waterproof material applied to the dry Sto base coat via roller to approximately 10 wet mils.
- 1.2.4. Insulation Board-Minimum 1" thick EPS in compliance with ASTM C 578 type 1, 1lb cu ft density by Carpenter under Notice of Acceptance or other EPS supplier with valid Miami-Dade County NOA. The Sto TurboStick Adhesive is applied to the back of the insulation board using a dispensing pistol. Eight uniform ribbons of adhesive are formed on the insulation board parallel to the short dimension of the board. Ribbons are oriented vertically when insulation is installed to provide drainage. The boards shall be placed, applying pressure in a running bond pattern with the long dimension horizontal and from a level base starting line. Butt all joints tightly to avoid thermal breaks. Adhesive should not get between joints
- 1.2.4 Sto Mesh is embedded in the wet Sto base coat by troweling from the center of the mesh to the edges of the mesh and the excess Sto base coat is removed to provide a total minimum 1/16" thickness of the reinforced base coat. This process is repeated until the entire exposed area of the insulation board is covered with base coat and mesh which is then allowed to dry for a minimum of 12 hours.
- 1.2.5 StoCast Wood Finish Are thin, lightweight, flexible resin cast wood grain planks for the decoration and protection of exterior facades. Planks come in 6 ft long x 6 in wide pieces and are secured to the exterior surface using StoCast Wood adhesive. Apply StoCast Wood Adhesive with a ¼ x ¼ inch (6x6mm) V-notched trowel over the prepared substrate and allow the adhesive to fully dry before top coating with 2 coats of StoColor Wood Stain, StoTique with Sto Clear Coat Sealer, or other Sto finish coating.

General Notes

- 1) This system has been designed in accordance with the 2020 Florida Building Code and the latest supplement(s).
- 2) This system has been tested in accordance with the Florida Building Code Test Protocols TAS-201, TAS-202, and TAS-203 Small Missile Impact Structural and Cyclic Testing
- 3) This system shall be installed by a licensed plastering contractor following the recommendations of Sto Corp, this notice of acceptance and the applicable sections of the Florida Building Code.
- 4) The engineer and/or architect of record for each project using this system shall size all stud framing to ensure conformance with stud deflection and stress limitations as required by governing codes and this document.
- 5) Insulation boards shall be placed in a running bond pattern.
- 6) All studs used with this system shall be completely sheathed at the interior flange or bridged at maximum every 5 ft. of stud length or as specified by stud manufacturer.
- 7) All steel studs shall be structural with min 1-5/8" min. flange width and have minimum yield strength of 45000 PSI.
- 8) Details on page No. 2 and 3 are typical and show intent to prevent water infiltration into and behind the system. Alternate detailing and specific conditions not covered by the typical details are the responsibility of the licensed design professional in consultation with Sto Corp.

PRODUCT APPROVED
as complying with the Florida
Building Code
NOA-No. 23-0707.04
Approval Date 09/28/2023
By Huns

Miami-Dade Product Control

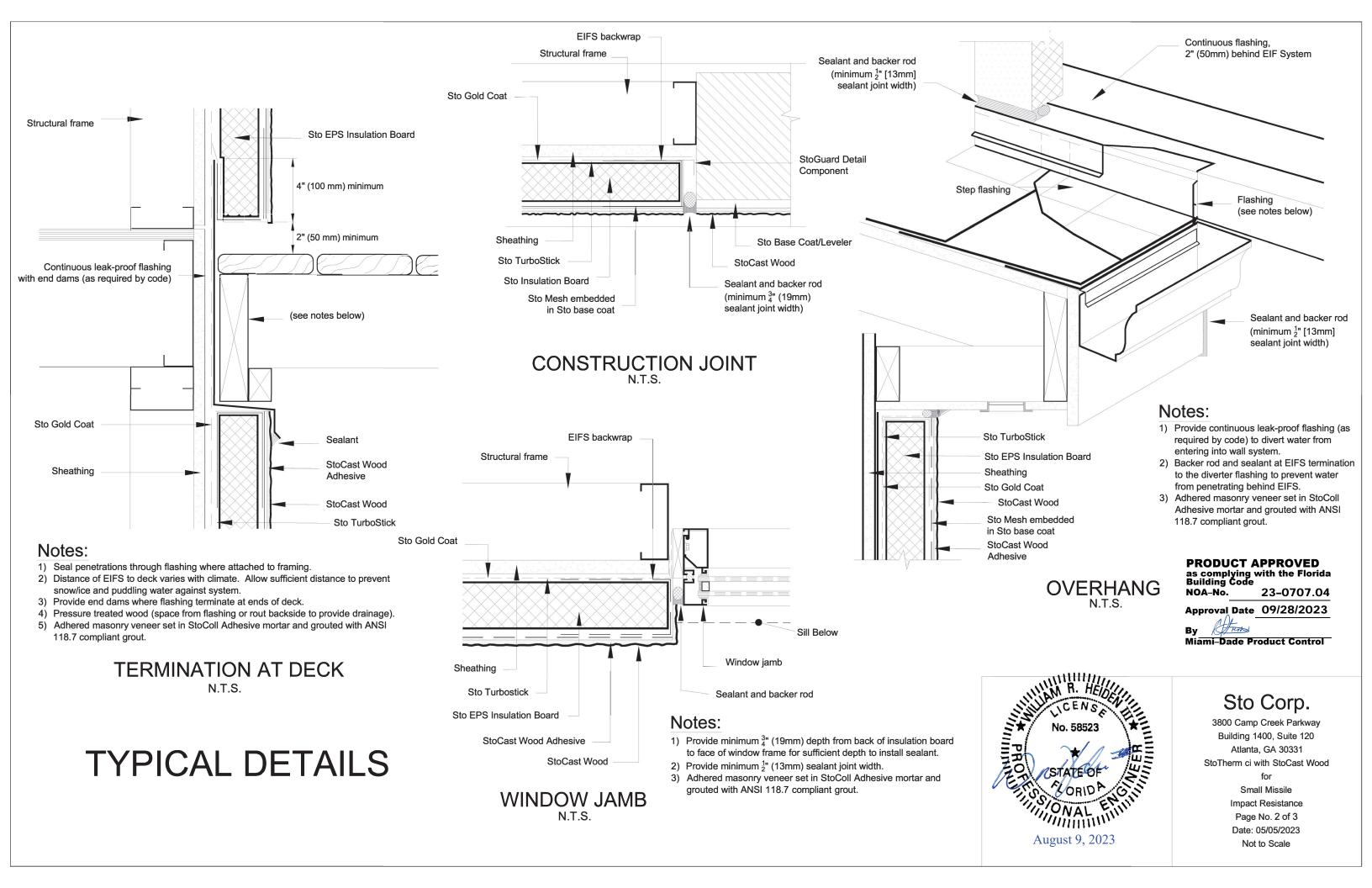
Sheathing (5/8" thickness)	PEI Report No.	Maximum Design Pressure (psf)
National Gypsum [®] , Gold Bond eXP [®]	2022-6081(A)	+/- 112

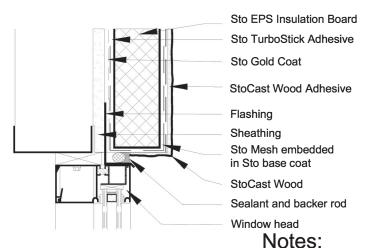
Sto Corp. No. 58523 Sto Corp. 3800 Camp Creek Parkway

August 9, 2023

Building 1400, Suite 120
Atlanta, GA 30331
StoTherm ci with StoCast Wood
for
Small Missile
Impact Resistance
Page No. 1 of 3

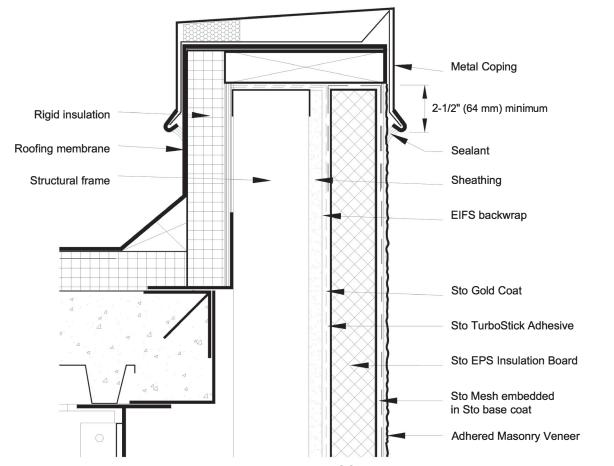
Date: 05/05/2023 Not to Scale





WINDOW HEAD

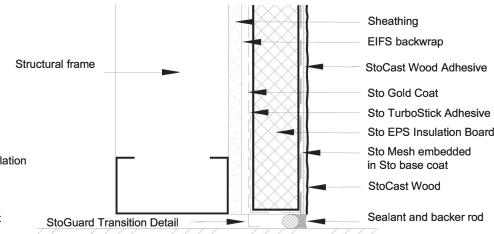
- 1) Provide minimum ³/₄" (19mm) depth from back of insulation board to face of window frame for sufficient depth to install sealant.
- 2) Provide minimum ½" (13mm) sealant joint width.
- Provide flashing as secondary barrier at sealant joint when called for by design professional.
- Adhered masonry veneer set in StoColl Adhesive mortar and grouted with ANSI 118.7 compliant grout.

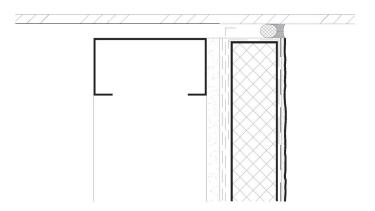


PARAPET N.T.S.

Notes:

- Protect exposed EIF System at parapet from weather damage during construction until permanently protected with coping.
- Extend dimension of coping overlap for multi-story construction/coastal regions to prevent wind driven rain from entering behind system.
- Adhered masonry veneer set in StoColl Adhesive mortar and grouted with ANSI 118.7 compliant grout.





TERMINATION AT PENETRATION N.T.S.

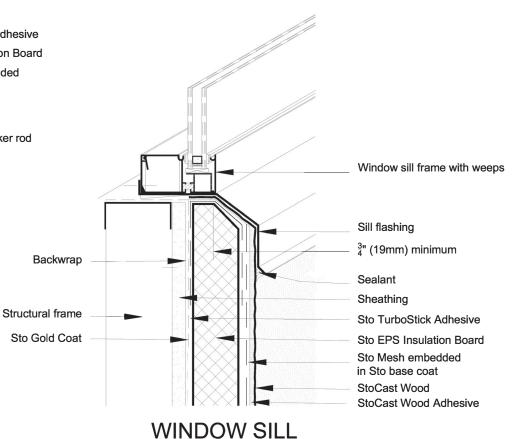
Notes:

- 1) Provide minimum ½" (13mm) sealant joint width.
- Adhered masonry veneer set in StoColl Adhesive mortar and grouted with ANSI 118.7 compliant grout.

TYPICAL DETAILS

Notes:

- Protect exposed EIF System at sill from weather damage during construction until permanently protected with sill flashing and sealant.
- 2) Pan up flashing @ jamb.
- Adhered masonry veneer set in StoColl Adhesive mortar and grouted with ANSI 118.7 compliant grout.



N.T.S. PRODUCT APPROVED as complying with the Florida Building Code

NOA-No. 23-0707.04 Approval Date 09/28/2023

pproval Date 09/28/20

Miami-Dade Product Control



Sto Corp.

3800 Camp Creek Parkway
Building 1400, Suite 120
Atlanta, GA 30331
StoTherm ci with StoCast Wood
for
Small Missile
Impact Resistance
Page No. 3 of 3
Date: 05/05/2023

Not to Scale