

DEPARTMENT OF REGULATORY AND ECONOMIC RESOURCES (RER)

BOARD AND CODE ADMINISTRATION DIVISION

11805 SW 26 Street, Room 208 Miami, Florida 33175-2474 T (786) 315-2590 F (786) 315-2599

PRODUCT CONTROL SECTION

www.miamidade.gov/building

MIAMI-DADE COUNTY

NOTICE OF ACCEPTANCE (NOA)

Custom Window Systems, Inc. 1900 SW 44th Avenue **Ocala, FL 34474**

SCOPE:

This NOA is being issued under the applicable rules and regulations governing the use of construction materials. The documentation submitted has been reviewed and accepted by Miami-Dade County RER -Product Control Section to be used in Miami Dade County and other areas where allowed by the Authority Having Jurisdiction (AHJ).

This NOA shall not be valid after the expiration date stated below. The Miami-Dade County Product Control Section (In Miami-Dade County) and/ or the AHJ (in areas other than Miami-Dade County) reserve the right to have this product or material tested for quality assurance purposes. If this product or material fails to perform in the accepted manner, the manufacturer will incur the expense of such testing and the AHJ may immediately revoke, modify, or suspend the use of such product or material within their jurisdiction. RER reserves the right to revoke this acceptance if it is determined by Miami-Dade County Product Control Section that this product or material fails to meet the requirements of the applicable building code.

This product is approved as described herein and has been designed to comply with the Florida Building Code, including the High Velocity Hurricane Zone.

DESCRIPTION: Series "CWS-310 (Flange Frame)" Aluminum Single Hung Window - N.I.

APPROVAL DOCUMENT: Drawing No. CWS-1224, titled "CWS 310 Non-Impact Aluminum Single Hung Flange Frame Window", sheets 1 through 5 of 5, dated 11/17/23, prepared by the manufacturer, signed and sealed by Thomas J. Sotos, P.E., bearing the Miami-Dade County Product Control Revision stamp with the Notice of Acceptance number and expiration date by the Miami-Dade County Product Control Section.

MISSILE IMPACT RATING: None

LABELING: Each unit shall bear a permanent label with the manufacturer's name or logo, city, state, series, and following statement: "Miami-Dade County Product Control Approved", unless otherwise noted herein.

RENEWAL of this NOA shall be considered after a renewal application has been filed and there has been no change in the applicable building code negatively affecting the performance of this product.

TERMINATION of this NOA will occur after the expiration date or if there has been a revision or change in the materials, use, and/ or manufacture of the product or process. Misuse of this NOA as an endorsement of any product, for sales, advertising or any other purposes shall automatically terminate this NOA. Failure to comply with any section of this NOA shall be cause for termination and removal of NOA.

ADVERTISEMENT: The NOA number preceded by the words Miami-Dade County, Florida, and followed by the expiration date may be displayed in advertising literature. If any portion of the NOA is displayed, then it shall be done in its entirety.

INSPECTION: A copy of this entire NOA shall be provided to the user by the manufacturer or its distributors and shall be available for inspection at the job site at the request of the Building Official.

This NOA revises NOA No. 23-1017.06 and consists of this page 1 and evidence pages E-1, E-2 and E-3, as well as approval document mentioned above.

The submitted documentation was reviewed by Manuel Perez, P.E.

MIAMI-DADE COUNTY

NOA No. 24-0116.14 **Expiration Date: September 01, 2025** Approval Date: February 01, 2024

Page 1

NOTICE OF ACCEPTANCE: EVIDENCE SUBMITTED

1. EVIDENCE SUBMITTED UNDER PREVIOUS NOA's

A. DRAWINGS

- 1. Manufacturer's die drawings and sections. (Submitted under NOA's No. 05-0324.07 and 0-7-0925.11)
- 2. Drawing No. L7600-0401, titled "SH-7500 Single Hung Flange Window", sheets 1 through 5 of 5, dated 09/20/04, with revision I dated 10/11/23, prepared by manufacturer, signed and sealed by Thomas J. Sotos, P.E. (Submitted under NOA No. 23-1017.06)

B. TESTS

- 1. Test reports on: 1) Uniform Static Air Pressure Test, Loading per FBC, TAS 202-94
 - 2) Large Missile Impact Test per FBC, TAS 201-94
 - 3) Cyclic Wind Pressure Loading per FBC, TAS 203-94 along with marked-up drawings and installation diagram of a series SH-7700 aluminum single hung window and a series PW-4000/6000 aluminum fixed window, prepared by Hurricane Engineering & Testing, Inc., Test Reports No. **HETI-23-8049** and **HETI-23-8048**, both dated 07/24/23, signed and sealed by Ram N. Tewari, P.E. (Submitted under NOA No. 23-1017.06)
- 2. Test reports on: 1) Uniform Static Air Pressure Test, Loading per FBC TAS 202-94
 2) Forced Entry Test, per FBC 2411.3.2.1, and TAS 202-94
 along with marked-up drawings and installation diagram of an aluminum single hung windows (fin/flange mounted), prepared by Fenestration Testing Laboratories, Inc., Test Report No. FTL-5283, dated 08/24/07, signed and sealed by Carlos S. Rionda, P.E. (Submitted under NOA No.07-0925.11)
- 3. Test reports on: 1) Air Infiltration Test, per FBC, TAS 202-94
 - 2) Uniform Static Air Pressure Test, Loading per FBC TAS 202-94
 - 3) Water Resistance Test, per FBC, TAS 202-94
 - 4) Forced Entry Test, per FBC 2411.3.2.1, and TAS 202-94

along with marked-up drawings and installation diagram of aluminum single hung windows - (flange mounted), prepared by Fenestration Testing Laboratory, Inc., Test Reports No. FTL-4323, FTL-4343, FTL-4344, FTL-4345, FTL-4346, FTL-4350, FTL-4351, FTL-4363 and FTL-4364, all dated 11/08/04 and FTL-4505 dated 01/25/05, all signed and sealed by Edmundo J. Largaespada, P.E. (Submitted under NOA No.05-0324.07)

C. CALCULATIONS

1. Anchor verification calculations and structural analysis, complying with FBC, dated 08/03/09, prepared by manufacturer, signed and sealed by Thomas J. Sotos, P.E. (Submitted under NOA No. 09-0720.06)

2. Glazing complies with ASTM E1300-04/09

Manuel Perez, P.E. Product Control Examiner NOA No. 24-0116.14

Expiration Date: September 01, 2025 Approval Date: February 01, 2024

Custom Window Systems, Inc.

NOTICE OF ACCEPTANCE: EVIDENCE SUBMITTED

- 1. EVIDENCE SUBMITTED UNDER PREVIOUS NOA'S (CONTINUED)
- D. QUALITY ASSURANCE
 - 1. Miami-Dade Department of Regulatory and Economic Resources (RER).

E. MATERIAL CERTIFICATIONS

1. None.

F. STATEMENTS

1. Statement letter of conformance, complying with FBC 8th Edition (2023), dated October 11, 2023, issued by the manufacturer, signed and sealed by Thomas J. Sotos, P.E.

(Submitted under NOA No. 23-1017.06)

- 2. Statement letter of no financial interest, dated October 11, 2023, issued by the manufacturer, signed and sealed by Thomas J. Sotos, P.E.
 - (Submitted under NOA No. 23-1017.06)
- 3. Proposal No. 23-0461R issued by Product Control Section, dated June 13, 2023, and revised on June 16, 2023, signed by Manuel Perez, P.E. (Submitted under NOA No. 23-1017.06)

G. OTHERS

1. Notice of Acceptance No. **20-0713.02**, issued to Lawson Industries, Inc. for their Series "SH-7500 (Flange Frame)" Aluminum Single Hung Window – N.I., approved on 08/20/20 and expiring on 09/01/25.

Manuel Perez, P.E. Product Control Examiner NOA No. 24-0116.14

Expiration Date: September 01, 2025 Approval Date: February 01, 2024

Custom Window Systems, Inc.

NOTICE OF ACCEPTANCE: EVIDENCE SUBMITTED

2. NEW EVIDENCE SUBMITTED

A. DRAWINGS

1. Drawing No. **CWS-1224**, titled "CWS 310 Non-Impact Aluminum Single Hung Flange Frame Window", sheets 1 through 5 of 5, dated 11/17/23, prepared by manufacturer, signed and sealed by Thomas J. Sotos, P.E.

B. TESTS

1. None.

C. CALCULATIONS

1. None.

D. QUALITY ASSURANCE

1. Miami-Dade Department of Regulatory and Economic Resources (RER)

E. MATERIAL CERTIFICATIONS

1. None.

F. STATEMENTS

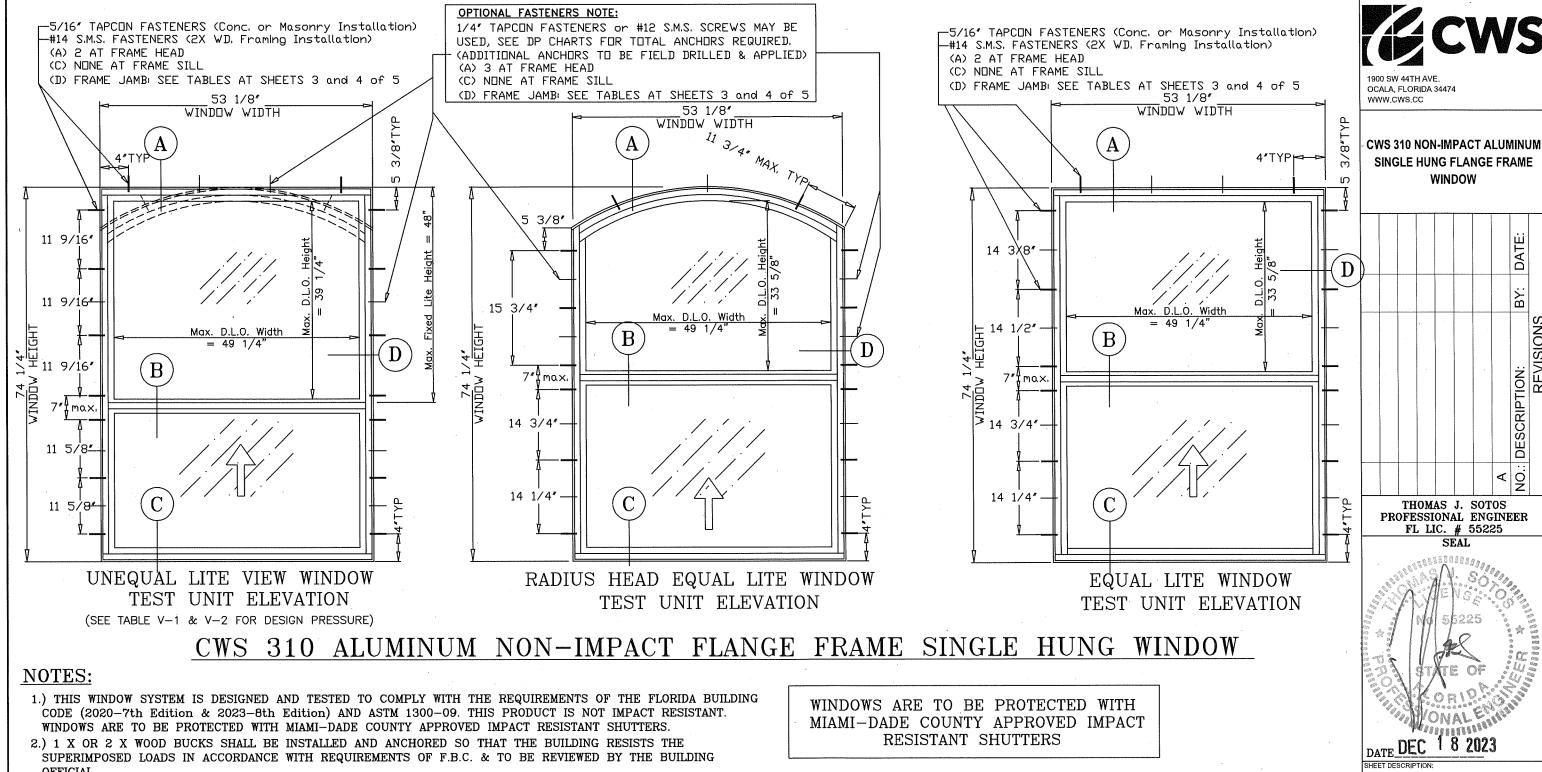
- 1. Statement letter of conformance, complying with **FBC 8th Edition (2023)**, dated December 18, 2023, issued by the manufacturer, signed and sealed by Thomas J. Sotos, P.E.
- 2. Statement letter of no financial interest, dated December 18, 2023, issued by the manufacturer, signed and sealed by Thomas J. Sotos, P.E.
- **3.** Private Labeling Agreement document in conformance to Product Control guidelines dated 01/11/24, signed by Kevin E. Pine, vice president.

G. OTHERS

1. Notice of Acceptance No. **23-1017.06**, issued to Lawson Industries, Inc. for their Series "SH-7500 (Flange Frame)" Aluminum Single Hung Window – N.I., approved on 11/16/23 and expiring on 09/01/25.

Manuel Perez, P.E. Product Control Examiner NOA No. 24-0[16.14]

Expiration Date: September 01, 2025 Approval Date: February 01, 2024



- 3.) ANCHORS SHOWN ABOVE ARE AS PER TEST UNITS. INTERIOR ANCHOR SPACINGS WILL VARY WITH UNIT DIMENSIONS, AND THE NUMBER OF ANCHORS REQUIRED, AS SPECIFIED ON THE LOAD TABLES
- 4.) ANCHOR CONDITIONS NOT DESCRIBED IN THESE DRAWING'S ARE TO BE ENGINEERED ON A SITE SPECIFIC BASIS, UNDER SEPARATE APPROVAL AND TO BE REVIEWED BY BUILDING OFFICIAL.
- 5.) RADIUS HEAD WINDOWS ARE QUALIFIED FOR USE WITH ALL GLASS TYPES TABULATED HEREIN.
- 6.) VIEW WINDOWS ARE QUALIFIED FOR USE WITH 3/16" ANNEALED & 3/16" TEMPERED GLASS USING THE HEAVY DUTY MEETING RAIL ONLY.
- 7.) SEE PAGE 4 FOR LOCK OPTIONS.
- 8.) APPROVAL APPLIES TO SINGLE UNITS OR MULTIPLE UNITS AND MAY BE MULLED VERTICALLY OR HORIZONTALLY.
- 9.) MULLING SINGLE HUNG WINDOWS WITH OTHER TYPES OF MIAMI-DADE COUNTY APPROVED WINDOWS USING A MIAMI-DADE COUNTY APPROVED MULLION IN BETWEEN ARE ACCEPTABLE BUT THE LOWER DESIGN PRESSURE FROM THE WINDOWS OR MULLION APPROVAL WILL APPLY TO THE ENTIRE MULLED SYSTEM.

10.) SEE SHEET # 4 FOR MULLION/METAL ATTACHMENT DETAILS & NOTES.

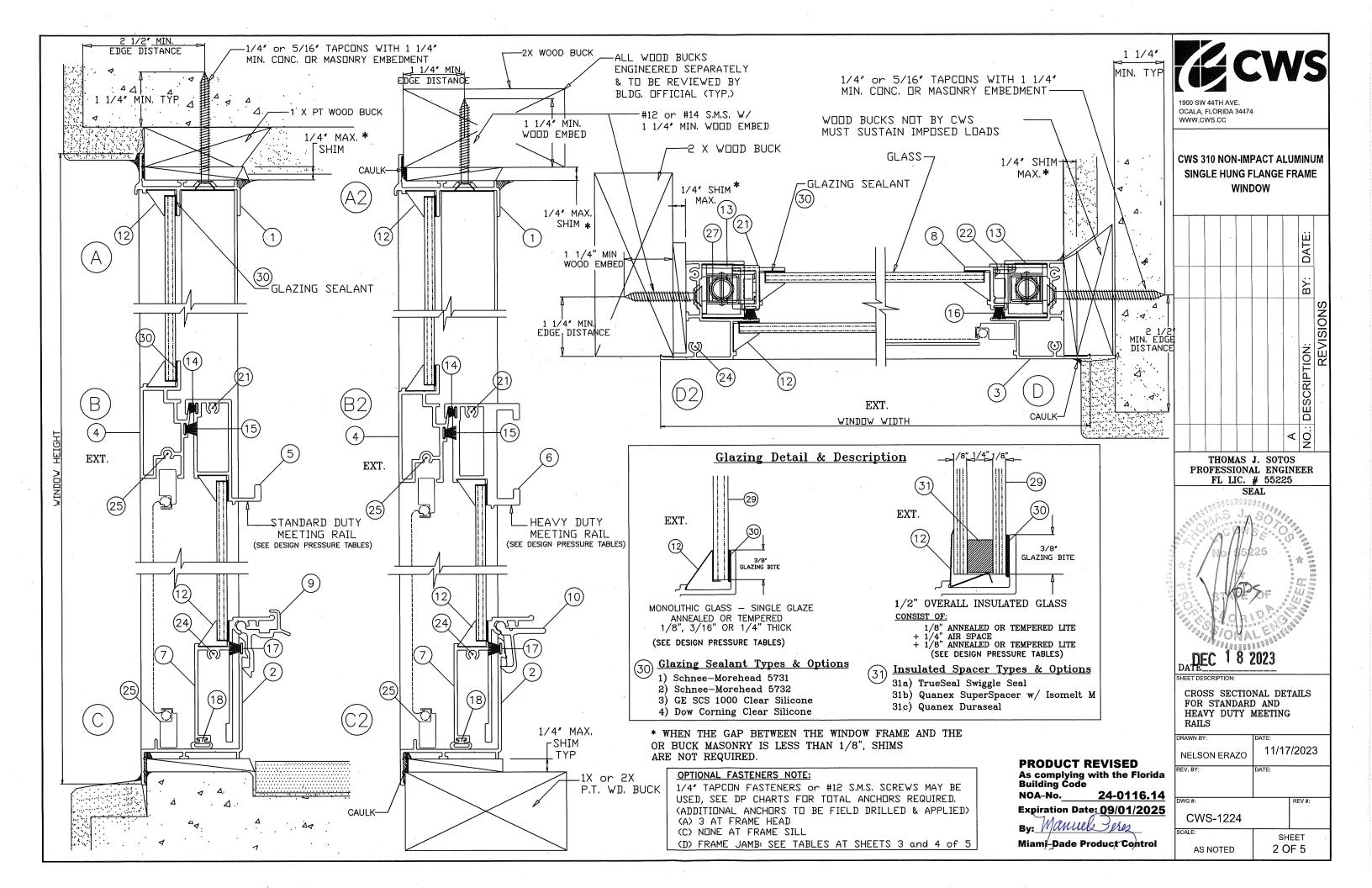
PRODUCT REVISED As complying with the Florida Building Code NOA-No. 24-0116.14 **Expiration Date: 09/01/2025** By: Manuel Perez

Miami-Dade Product Control

11/17/2023 **NELSON ERAZO** CWS-1224 SHEET AS NOTED 1 OF 5

APPROVED ELEVATIONS,

CONFIGURATIONS AND GENERAL NOTES



Flange Frame w/ Standard Meeting Rail Test #FTL 4505 - 3/16' Annealed

Negative Pressure Limited to 100psf.

P(-)

psf

100,0

100.0

100.0

100.0

100.0

100.0

100.0

76.8

100.0

100.0

100.0

62.6

100,0

100.0

98.3

57.3

100.0

100.0

92.1

54.5

100.0

100.0

85,6

50.0

Width

(in)

19,125

26.5

37

53,125

53.125

19.125

26.5

53.125

19,125

26.5

37

53, 125

19.125

26.5

37

53.125

19.125

26.5

37

53, 125

Height

(in)

26

26

26

26

38.375

38.375

38.375

38.375

50.625

50,625

50,625

50,625

58

58

58

58

63

63

63

63

74.25

74.25

74.25

74.25

P(+)

psf

70.0

70.0

70.0

70.0

70.0

70.0

70.0

70.0

70.0

70.0

70.0

62.6

70.0

70.0

70.0

57.3

70.0

70.0

70.0

54.5

70.0

70.0

70.0

50.0

#14 or 5/16" Tapcons

Anchors Anchors

Head

2

2

2

2

2

2

2

2

2

2

2

2

2

2

2

Jamb

2

2

3

3

4

3

4

3

3

5

3

3

5

4

3

4

5

4

#12 or 1/4" Tapcons

Head

Anchors

2

3

3

2

3

3

2

2

3

3

2

3

3

2

3

2

Width

(in)

19,125

26.5

37

53,125

19.125

26.5

37

53.125

19.125

26.5

37

53,125

19.125

26.5

37

53.125

19.125

26.5

37

53.125

19,125

26.5

37

53,125

Height

(in)

26

26

26

26

38.375

38.375

38.375

38.375

50.625

50,625

50,625

50.625

58

58

58

58

63

63

63

63

74.25

74.25

74.25

74.25

psf

70.0

70.0

70.0

70.0

70.0

70.0

70.0

70.0

70.0

70.0

70.0

70.0

70.0

70.0

70.0

66.1

70.0

70.0

70.0

62.9

70.0

70.0

:70.0

57.7

Jamb

Anchors

4

5

3

4

5

6

3

5

7

6

4

6

8

4

6

8

7

5

Flange Frame w/	Standa	ard Mee	ing Rail.
Test#FTL 528	3A-1 -	1/4" An	nealed

psf

100.0

100.0

100.0

100,0

100.0

100.0

100.0

88.6

100,0

100.0

100.0

723

100.0

100.0

100.0

66.1

100.0

100.0

100.0

629

100.0

100.0

100.0

57.7

#14 or 5/16" Tapcons

Anchors Anchors

Head

2

2

2

2

2

2

2

2

2

2

2

2

2

2

2

2

2

2

2

10

8

Jamb

2

2

3

3

4

3

4

4

3

3

5

4

3

3

5

4

3

4

6

5

Flange Frame w Standard Duty Rail

st#FTL 5283 A-1 - 1/4" Annealed	Test#FTL 5283 A-2 & A-4 - 1/8" Annealed
Negative Pressure Limited to 100psf.	Negative Pressures limited to 100psf.

74.25

74.25

53,125

53.8

29.0

			Negative Pressures limited to 100psf.										
	#12 or 1/4	"Tapcons			J		#14 or 5/16	"Tapcons	#12 or 1/4	"Tapcons			
	Jamb Anchors	Head Anchors	Width (in)	Height (in)	P(+) psf	P(-) psf	Jamb Anchors	Head Anchors	Jamb Anchors	Head Anchors			
	2	2	19.125	26	70.0	100.0	2	2	2	2			
	2	2	26.5	26	70.0	100.0	2	2	2	2			
	4	2	37	26	70.0	93.8	2	2	4	2			
-	5	3	53.125	26	61.4	61.4	2	2	2	2			
	3	2	19.125	38.375	70.0	100.0	2	2	3	2			
	4	2	26.5	38.375	70.0	100.0	2	2	4	2	M		
_	5	2	37	38.375	70.0	70.8	2	2	4	2			
_	6	3	53.125	38.375	44.6	44.6	2	2	4	2	ı		
	3	2	19.125	50.625	70.0	100.0	`2	2	3	2			
_	5	2	265	50.625	70.0	95,6	3	2	5	2			
_	7	3	37	50.625	60,4	60.4	2	2	4	2			
	7	3	53.125	50.625	36.3	36.3	2	2	4	2			
_	4	2	19.125	58	70.0	100.0	3	2	4	2			
_	6	2	26.5	58	70.0	86.7	3	2	5	2			
_	8	3	37	58	57.0	57.0	2	2	5	2			
_	7	3	53.125	58	33.2	33.2	2	2	4	2			
_	4	2	19.125	ස	70.0	92,3	3	2	4	2	H		
_	6	2	265	ස	70.0	81.1	3	2	5	2	I		
_	9	3	37	හ	55.6	55.6	3	2	5	2	il		
_	7	3	53.125	- 63	31.6	31.6	2	2	4	2			
	5	2	19.125	74.25	70.0	81.6	3	2	4	2			
_	7	2	26.5	74.25	67.4	67.4	3	2	5	2	I		
-						1		_		_	41		


EXT.

MONOLITHIC GLASS - SINGLE GLAZE ANNEALED OR TEMPERED 1/8", 3/16" OR 1/4" THICK (SEE DESIGN PRESSURE TABLES)

GLAZING DETAIL



CWS 310 NON-IMPACT ALUMINUM SINGLE HUNG FLANGE FRAME **WINDOW**



THOMAS J. SOTOS PROFESSIONAL ENGINEER FL LIC. # 55225

SEAL

GLASS LOAD CHARTS & MONOLITHIC GLAZING DETAIL

DRAWN BY:	DATE:
NELSON ERAZO	11/17/2023
REV. BY:	DATE:
DWG #:	REV#:
CWS-1224	

SCALE:

SHEET AS NOTED 3 OF 5

Flange Frame w Heavy Duty Rail - TABLE V-1 Test#FTL 4363 - 3/16' Annealed View

Negative Pressures Limited to 100psf.

	"Tapcons	#12 or 1/4	Tapcons	#14 or 5/16					
	H&S	Jamb	H&S	Jamb	P(-)	P(+)	Height	Width	OODE
į	Anchars	Anchors	Anchors	Anchors	psf	psf	(in)	(in)	SIZE
	2	5	2	3	100,0	70.0	50,625	19,125	14-2
	2	6	2	4	100.0	70.0	50,625	19.125	14-3
	2	6	2	4	100.0	70.0	ස	19.125	15-3
	2	7	2	4	100.0	70.0	ස	19.125	15-4
	2	7	2	4	100.0	70.0	74 <i>2</i> 5	19.125	16-4
	2	7	. 2	4	100.0	70.0	74.25	19.125	16-45
	2	7	2	4	100.0	70.0	74.25	19.125	16-5
	2	4	2	3	100.0	70.0	50.625	26.5	H34-2
	2	5	2	4	100.0	70.0	50.625	26.5	HB4-3
	2	5	2	3.	86.7	70.0	ස	26.5	H35-3
	2	6	2	4	100.0	70.0	63	26.5	HB5-4
	2	5	2	3	78.0	70.0	74.25	26.5	HB6-4
	2	5	2	3	84.9	70.0	74 <i>2</i> 5	26.5	H36-45
	2	6	2	3	889	70.0	74 <i>2</i> 5	26.5	H36-5
	2	6	2	4	100.0	70.0	50.625	37	24-2
	2	5	2	3	90,6	70,0	50.625	37	24-3
	2	5	2	3	73.3	70.0	63	37	25-3
	2	6	2	3	83.6	70.0	63	37	25-4
	2	5	2	4	64.4	64.4	74.25	37	26-4
	2	6	2	4	71.7	70.0	74.25	37	26-45
	2	6	2	4	75.3	70.0	74.25	37	26-5
	2	4	2	3	59,0	59.0	50.625	53.125	34-2
	2	4	2	3	624	624	50,625	53,125	34-3
	2	5	2	3	55,3	55,3	63	53,125	35-3
	2	5	2	3	54.8	54.8	ස	53,125	35-4
	2	5	2	3	51.0	51.0	74.25	53,125	36-4
	2	5	2	3	50,8	50,8	74.25	53,125	36-45
	2	5	2	3	50.0	50,0	74.25	53,125	36-5

Flange Frame w/ Heavy Duty Rail Test # FTL 4323 - 3/16" Tempered

Negative Pressure Limited to 100psf.

				#14 or 5/16" Tapcons		#12 or 1/4	"Tapcons	000	
Width	Height	P(+)	P(-)	Jamb	Head	Jamb	Head	CODE SIZE	VVic
(in)	(in)	psf	psf	Anchors	Anchors	Anchors	Anchors	14-2	19.1
19.125	26	70.0	100.0	2	2	2	2	14-3	19.1
26.5	26	70.0	100.0	2	2	2	2	15-3	19.
37	26	70.0	100.0	2	2	4	2	15-4	19.1
53.125	26	70.0	100.0	2	2	5	3	16-4	19.1
19.125	38,375	70.0	100.0	2	2	3	2	16-45	19.
26.5	38,375	70.0	100.0	2	2	4	2	16-5	19.1
37	38.375	70.0	100.0	2	2	5	2	H34-2	26
53,125	38,375	70.0	100.0	4	2	7	4	H34-3 H35-3	26 26
19.125	50,625	70.0	100.0	2	2	3	2	H35-4	26
26,5	50,625	70.0	100.0	3	2	5	2	H36-4	26
37	50,625	70.0	100.0	4	2	7	3	H36-45	26
53,125	50,625	70.0	100.0	6	2	8	4	HB6-5	26
19,125	58	70.0	100.0	3	2	4	2	24-2	3
26.5	58	70,0	100.0	3	2	6	2	24-3	3
37	58	70.0	100.0	5	2	8	3	25-3	3
53.125	58	70.0	91.6	6	2	9	4	25-4 26-4	3
19.125	63	70.0	100.0	3	2	4	2	26-45	3
26.5	<u> </u>	70.0	100.0	3	2	6	2	26-5	3
37	63	70.0	100.0	5	2	8	4	34-2	53.
53,125	<u> </u>	70.0	87.2	6	2	9	4	34-3	53.
19.125	74.25	70.0	100.0	3	2	5	2	35-3	53.
26.5	74.25	70.0	100.0	4	2	7	2	35-4	53
37	74.25	70.0	100.0	6	2	10	3	36-4	53
53.125	74.25	70.0	80.0	6	2	10	4	36-45 36-5	53: 53:
30.120	رح.د۱	10.0	1 00.0			10		36-5	<u> </u>

Plange Frame w/ Heavy Duty Rail - TABLE V-2 Test#FTL4345-3/16" Tempered View

2

2

Negative Pressure Limited to 100 ps

53,8

29.0

	Negative Pressure Limited to 100 pst.												
		#14 or 516" Tapoons #12 or 1/4" Tapoons											
4	CODE	Width Height P(+) P(-)			Jamb	Head	Jamb	Head					
ľ	SIZE	(in)	(in)	psf	psf	Anchars	Anchors	Anchors	Anchors				
┛	14-2	19,125	50,625	70.0	100,0	2	2	3	2 ·				
┛	14-3	19.125	50,625	70.0	100.0	2	2	3	2				
	15-3	19.125	63	70.0	100.0	3	2	4	2				
٦	15-4	19.125	63	70.0	100.0	3	2	4	2				
1	16-4	19.125	74.25	70.0	100.0	3	2	5	2				
1	16-45	19.125	74.25	70.0	100.0	3	2	5	2				
1	16-5	19.125	74,25	70.0	100,0	3	2	5	2				
┨	H34-2	26.5	50,625	70,0	100.0	3	2	4	2				
4	H34-3	26.5	50.625	70.0	100.0	3	2	5	2				
	H35-3	26.5	63	70.0	100.0	3	2	6	2				
╛	H35-4	26.5	63	70.0	100.0	3	2	6	2				
l	H36-4	26.5	74.25	70.0	100,0	4	2	7	2				
1	H36-45	26.5	74.25	70.0	100.0	4	2	7	2				
1	H36-5	26,5	74,25	70,0	100,0	4	2	7	2				
١	24-2	37	50,625	70,0	100,0	3	2	6	2				
┥	24-3	37	50,625	70.0	100.0	4	2	6	2				
-	25-3	37	ෙස	70.0	100.0	5	2	8	2				
	25-4	37	63	70.0	100.0	5	2	9	3				
┛	26-4	37	74.25	70.0	100.0	6	2	9 .	4				
╛	26-45	37	74.25	70.0	100.0	6	2	9	4				
]	26-5	37	74.25	70.0	100.0	6	2	9	4				
٦	34-2	53.125	50.625	70.0	100.0	5	2	8	2				
٦	34-3	53.125	50,625	70.0	100,0	5	2	8	3				
┥	35-3	53.125	ස	70.0	93,0	6	2	9	4				
┨	35-4	53,125	ස	70.0	87.6	5	2	9	4				
4	36-4	53.125	74,25	70.0	84.1	6	2	9	4				
4	36-45	53.125	74.25	70.0	81.3	6	2	10	4				
J	36-5	53,125	74.25	70.0	80.0	6	2	10	4				

PRODUCT REVISED As complying with the Florida **Building Code** NOA-No. 24-0116.14

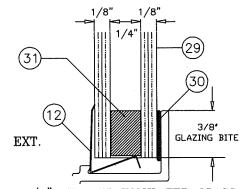
Expiration Date: 09/01/2025 By: Manuel Peres

Miami-Dade Product Control

Flange Frame w/ Standard Meeting Rail Test # FTL 5283 A-5 - 1/8" Tempered

Negative Pressure Limited to 100psf.

				#14 or 5/16	6" Tapcons	#12 or 1/4" Tapcons		
Width	Height	P(+)	P(-)	Jamb	Head	Jamb	Head	
(in)	(in)	psf	psf	Anchors	Anchors	Anchors	Anchors	
19,125	26	70.0	100.0	2	2	2	2	
26,5	26	70.0	100.0	2	2	2	2	
37	26	70.0	100.0	2	2	4	2	
53.125	26	70.0	100.0	2	2	5	3	
19.125	38.375	70.0	100.0	2	2	3 .	2	
26.5	38.375	70.0	100.0	2	2 .	4	2	
37	38.375	70.0	100.0	2	2	5	2	
53.125	38.375	70.0	88.6	3	2	6	3	
19.125	50.625	70.0	100.0	2	2	3	2	
26.5	50.625	70.0	100.0	3	2	5	2	
37	50.625	70.0	100.0	3	2	7	3	
53.125	50.625	70.0	72.3	3	2	7	3 -	
19.125	58	70.0	100.0	3	2	4	2	
26.5	- 58	70.0	100.0	3	2	6	2	
37	58	70.0	100.0	. 4	2	8	3.	
53.125	58	66.1	66.1	3	2	7	3	
19.125	63	70.0	100.0	3	2	4	2	
26.5	හ	70.0	100.0	3	2	6	- 2	
37	63	70.0	100.0	4	2	9	3	
53.125	63	62.9	62.9	3	2	5	3	
19.125	74.25	70.0	100.0	3	2	- 5	2	
26.5	74.25	70.0	100.0	4	2	7	2	
37	74.25	70.0	100.0	5	2	10	3	
53.125	74.25	57.7	57.7	4 .	2	.9	3	



1/2" OVERALL INSULATED GLASS

CONSIST OF:

- 1/8" ANNEALED OR TEMPERED LITE
- + 1/4" AIR SPACE + 1/8" ANNEALED OR TEMPERED LITE (SEE CORRESPONDING DESIGN PRESSURE CHARTS)

GLAZING DETAIL & DESCRIPTION

Insulated Spacer Types & Options

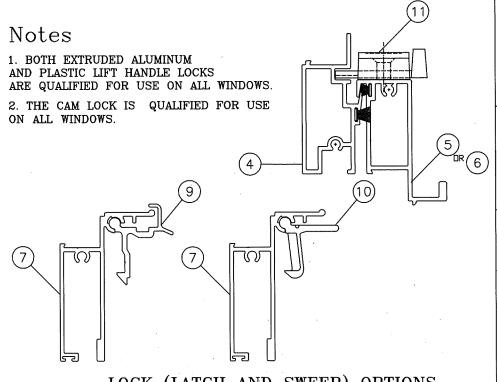
- 31 a) "TrueSeal" Swiggle Seal
- 31 b) "Quanex" SuperSpacer w/ Isomelt M
- 31 c) "Quanex" Duraseal

Flange Frame w/ Standard Meeting Rail Test # FTL 5283 A-3 - 1/2" Overall Insulated w/ 1/8" Annealed

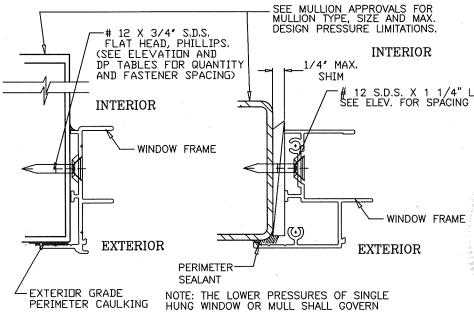
Negative Pressure Limited to 100psf.

				#14 or 5/10	6" Tapcons	#12 or 1/4	" Tapcons				#14 or 5/16" Tapcons		#12 or 1/4" Tapcons		
Width	Height	P(+)	P(-)	Jamb	Head	Jamb	Head	Width	Height	P(+)	P(-)	Jamb	Head	Jamb	Head
(in)	(in)	psf	psf	Anchors	Anchors	Anchors	Anchors	(in)	(in)	psf	psf	Anchors	Anchors	Anchors	Anchors
19,125	26	70.0	100.0	2	2	4	2	19.125	26	70.0	100.0	2	2	2	2
26.5	26	70.0	100.0	3	2	5	2	26.5	26	70.0	100.0	2	2	2	2
37	26	70.0	100.0	4	2	6	3	37	26	70.0	100.0	2	2	4	2
53.125	26	70.0	100.0	3	2	6	3	53.125	26	70.0	100.0	3	2	4	4
19.125	38.375	70.0	100.0	3	2	6	. 2	19.125	38.375	70.0	100.0	2 .	2 -	3	2
26.5	38.375	70.0	100.0	5	2	8	3	26.5	38.375	70.0	100.0	2	2	4	2
37	38.375	70.0	100.0	4	2	7	3	37	38.375	70.0	100.0	3	2	5	2
53.125	38.375	70.0	80.7	4	2	6	3	53.125	38.375	70.0	100.0	- 4	2	7	4
19.125	50.625	70.0	100.0	4	2	7	2	19.125	50.625	70.0	100.0	2	2	3	2
26.5	50.625	70.0	100.0	5	2	8	3	26.5	50.625	70.0	100.0	3	2	5	2
37	50.625	70.0	100.0	5 .	2	8	3	37	50.625	70.0	100.0	4	2	7	3
53.125	50.625	65.8	65.8	4	2	7	3	53.125	50.625	70.0	100.0	5	2	8	4
19.125	58	70.0	100.0	4	2	8	. 2	19.125	58	70.0	100.0	3	2	4	2
26.5	58	70.0	100.0	5	2	8	2	26.5	58	70.0	100.0	3	2	6	2
37	58	70.0	100.0	5	2	8	3	37	58	70.0	100.0	5	2	8	3
53.125	58	60.1	60.1	4	2	7	3	53.125	58	70.0	91.6	5	2	9	4
19.125	63	70.0	100.0	4	2	7	2	19.125	භ	70.0	100.0	3	2	4	2
26.5	63	70.0	100.0	5	2	8	2	26.5	ස	70.0	100.0	3	2	6	2
37	හ	70.0	100.0	5	2	9	3	37	63	70.0	100.0	5	2	8	4
53.125	63	57.2	57.2	4	2	`7	3	53.125	63	70.0	87.2	5	2 .	9	4
19,125	74.25	70.0	100.0	4	2	7	2	19,125	74.25	70.0	100.0	3	2	5	2
26.5	74.25	70.0	100.0	5	2	8	2	26.5	74.25	70.0	100.0	4	2	- 7	2
37	74.25	70.0	96.9	6	2	10	3	37	74.25	70.0	100,0	6	2	10	3
53, 125	74.25	52.5	52,5	5	2	8	3	53,125	74.25	70.0	80.0	6	2	10	4





LOCK (LATCH AND SWEEP) OPTIONS



1. ALL STEEL IN CONTACT WITH ALUM. TO BE PAINTED OR PLATED. 2. METAL STRUCTURES:

(STEEL OR ALUM. 1/8" MIN. THICK)

A) STEEL : Fy = 36 KSI MIN. B) ALUMINUM: 6063-T5 MIN.

MULLION & METAL STRUCTURE ATTACHMENT DETAIL

 (\mathbf{E})

PRODUCT REVISED As complying with the Florida Building Code NOA-No. 24-0116.14

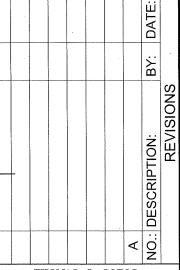
Expiration Date: 09/01/2025

By: Manuel Peres Miami-Dade Product Control



OCALA, FLORIDA 34474 www.cws.cc

CWS 310 NON-IMPACT ALUMINUM SINGLE HUNG FLANGE FRAME WINDOW



THOMAS J. SOTOS PROFESSIONAL ENGINEER FL LIC. # 55225



GLASS LOAD CHARTS. INSULATED GLAZING DETAIL & LOCK OPTIONS

AS NOTED

11/17/2023 **NELSON ERAZO** REV#: CWS-1224 SHEET

4 OF 5

