

DEPARTMENT OF REGULATORY AND ECONOMIC RESOURCES (RER) BOARD AND CODE ADMINISTRATION DIVISION

MIAMI-DADE COUNTY PRODUCT CONTROL SECTION

11805 SW 26 Street, Room 208 Miami, Florida 33175-2474 T (786) 315-2590 F (786) 315-2599

www.miamidade.gov/economy

NOTICE OF ACCEPTANCE (NOA)

Southern Coast Metals, Inc. 10420 SW 60 ST Miami, FL 33173

SCOPE:

This NOA is being issued under the applicable rules and regulations governing the use of construction materials. The documentation submitted has been reviewed and accepted by Miami-Dade County RER - Product Control Section to be used in Miami-Dade County and other areas, where allowed by the Authority Having Jurisdiction (AHJ).

This NOA shall not be valid after the expiration date stated below. The Miami-Dade County Product Control Section (In Miami-Dade County) and/or the AHJ (in areas other than Miami-Dade County) reserve the right to have this product or material tested for quality assurance purposes. If this product or material fails to perform in the accepted manner, the manufacturer will incur the expense of such testing and the AHJ may immediately revoke, modify, or suspend the use of such product or material within their jurisdiction. RER reserves the right to revoke this acceptance if it is determined by Miami-Dade County Product Control Section that this product or material fails to meet the requirements of the applicable building code.

This product is approved as described herein and has been designed to comply with the Florida Building Code including the High Velocity Hurricane Zone of the Florida Building Code.

DESCRIPTION: DMC 175 S - 0.032in Aluminum Panel over Wood deck

LABELING: Each unit shall bear a permanent label with the manufacturer's name or logo, city, state and following statement: "Miami-Dade County Product Control Approved", unless otherwise noted herein.

RENEWAL of this NOA shall be considered after a renewal application has been filed and there has been no change in the applicable building code negatively affecting the performance of this product.

TERMINATION of this NOA will occur after the expiration date or if there has been a revision or change in the materials, use, and/or manufacture of the product or process. Misuse of this NOA as an endorsement of any product, for sales, advertising or any other purposes shall automatically terminate this NOA. Failure to comply with any section of this NOA shall be cause for termination and removal of NOA.

ADVERTISEMENT: The NOA number preceded by the words Miami-Dade County, Florida, and followed by the expiration date may be displayed in advertising literature. If any portion of the NOA is displayed, then it shall be done in its entirety.

INSPECTION: A copy of this entire NOA shall be provided to the user by the manufacturer or its distributors and shall be available for inspection at the job site at the request of the Building Official.

This NOA consists of pages 1 through 7.

The submitted documentation was reviewed by Rafael Macedo.

MIAMI-DADE COUNTY
APPROVED

NOA-No.: 25-0508.08 Expiration Date: 06/26/30 Approval Date: 06/26/25

Page 1 of 7

ROOFING SYSTEM APPROVAL:

Category: Roofing

Sub-Category: Metal, Panels (Non-Structural)

Material:AluminumDeck Type:WoodMaximum Design Pressure-153.5 psf

TRADE NAMES OF PRODUCTS MANUFACTURED OR LABELED BY APPLICANT:

Product	<u>Dimensions</u>	Test Specifications	Product <u>Description</u>
DMC 175S – 0.032" Aluminum Panel	Length: various Height: 1-3/4" Width: 12" to 18" Thickness 0.032" Min Yield Strength: 27 ksi	TAS 110	Corrosion resistant, aluminum snap-lock panel.
Snap Lock Clip	Length: 3-3/4" Height: 1-7/8" Width: 2" Thickness 18 ga.	TAS 110	Corrosion resistant, 18 gauge steel clip.
Snapclad Clip	Length: 3-1/2" Height: 1.875" Width: 1.982" Thickness 20 ga.	TAS 110	Corrosion resistant, 20 gauge steel clip.
MetShield HT	3' x 66' rolls	ASTM D 1970	Self-adhering reinforced membrane for use as an underlayment in sloped roof assemblies. (Refer to current NOA for limitations.)

EVIDENCE SUBMITTED:

Test Agency	<u>Test Identifier</u>	Test Name/Report	<u>Date</u>
Intertek	H3245.02-450-18 R0	TAS 100	11/22/17
	H3245.01-450-18 R0	TAS 125	11/22/17
	D0841.03-450-18 R0	TAS 125	08/04/23
PRI Asphalt Technologies, Inc.	282T0001	TAS 100	07/02/19



NOA-No.: 25-0508.08 Expiration Date: 06/26/30 Approval Date: 06/26/25

Page 2 of 7

APPROVED ASSEMBLIES:

System A: Snap Lock Panel 0.032" Aluminum 12" to 18" wide

Deck Type: Wood, Non-insulated

Deck Description: New Construction $^{19}/_{32}$ " or greater plywood or wood plank.

Slope Range: 2": 12" or greater

Maximum Uplift See Table A Below

Pressure:

Deck Attachment:

In accordance with applicable Building Code, but in no case shall it be less than 8d annular ring shank nails spaced 6" o.c. In reroofing, where the deck is less than $^{19}/_{32}$ " thick (Minimum $^{15}/_{32}$ ") The above attachment method must be in addition to existing attachment.

Underlayment:

Minimum underlayment shall be an ASTM D 226 Type II installed with a minimum 4" sidelap and 6" end-laps. Underlayment shall be fastened with corrosion resistant tin-caps and 12 gauge 1 1/4" annular ring-shank nails, spaced 6" o.c. at all laps and two staggered rows 12" o.c.

Apply one layer of a MetShield HT self-adhered underlayment over the ASTM D 226 Type

Fire Barrier Board:

Any approved fire barrier having a current NOA. Refer to a current fire directory listing for fire ratings of this roofing system assembly as well as the location of the fire barrier within the assembly. See Limitation # 1.

Valleys:

Valley construction shall be in compliance with Roofing Application Standard RAS 133 and with the current published installation instructions and details in DMC Association of Regional Manufacturers Installation Manual.

Metal Panels and Accessories:

Install the "DMC 175 S - 0.032" Aluminum Panel "panels including flashing penetrations, valleys, end laps and accessories in compliance "DMC Association of Regional Manufacturers" current, published installation instructions and in compliance with the minimum requirements detailed in Roofing Application Standard RAS 133.

Panels shall be secured along the male rib with **Snap Lock Clips** and two corrosion resistant #10 pancake head fasteners of sufficient length to penetrate through the sheathing a minimum of $^{3}/_{16}$ ". The panel clips were placed at a spacing listed below in **Table A** starting 3" from panel end. A bead of an approved sealant with current NOA shall be applied at the end of each panel seam. The female rib of panel is snapped over the male rib of panel.

TABLE A MAXIMUM DESIGN PRESSURES				
Roof Areas	Field	Perimeter and Corner ¹		
Maximum Design Pressures	−74.75 psf	-131.00 psf		
Maximum Clip Spacing	24" o.c.	6" o.c.		
Extrapolation shall not be allowed				

System B: Snap Lock Panel 0.032" Aluminum 12" to 18" wide



NOA-No.: 25-0508.08 Expiration Date: 06/26/30 Approval Date: 06/26/25 Page 3 of 7 **Deck Type:** Wood, Non-insulated

New Construction ¹⁹/₃₂" or greater plywood or wood plank. **Deck Description:**

2": 12" or greater **Slope Range: Maximum Uplift** See Table B Below

Pressure:

In accordance with applicable Building Code, but in no case shall it be less than 8d annular **Deck Attachment:**

ring shank nails spaced 6" o.c. In reroofing, where the deck is less than ¹⁹/₃₂" thick (Minimum

 $\frac{15}{32}$ ") The above attachment method must be in addition to existing attachment.

Underlayment: Minimum underlayment shall be an ASTM D 226 Type II installed with a minimum 4" side-

> lap and 6" end-laps. Underlayment shall be fastened with corrosion resistant tin-caps and 12 gauge 1 1/4" annular ring-shank nails, spaced 6" o.c. at all laps and two staggered rows 12"

o.c.

Apply one layer of a MetShield HT self-adhered underlayment over the ASTM D 226 Type

II.

Fire Barrier Board: Any approved fire barrier having a current NOA. Refer to a current fire directory listing for

fire ratings of this roofing system assembly as well as the location of the fire barrier within

the assembly. See Limitation # 1.

Valley construction shall be in compliance with Roofing Application Standard RAS 133 and Valleys:

with the current published installation instructions and details in DMC Association of

Regional Manufacturers Installation Manual.

Metal Panels and

Install the "DMC 175 S - 0.032" Aluminum Panel "panels including flashing penetrations, **Accessories:** valleys, end laps and accessories in compliance "DMC Association of Regional

Manufacturers" current, published installation instructions and in compliance with the

minimum requirements detailed in Roofing Application Standard RAS 133.

Panels shall be secured along the male rib with **Snapclad Clips** and two corrosion resistant #10 pancake head fasteners of sufficient length to penetrate through the sheathing a minimum of $^{3}/_{16}$ ". The panel clips were placed at a spacing listed below in **Table B** starting 3" from panel end. A bead of an approved sealant with current NOA shall be applied at the end of

each panel seam. The female rib of panel is snapped over the male rib of panel.

TABLE B MAXIMUM DESIGN PRESSURES				
Roof Areas	Field	Perimeter and Corner ¹		
Maximum Design Pressures	-86 psf	−153.5 psf		
Maximum Clip Spacing	24" o.c.	6" o.c.		
Extrapolation shall not be allowed		•		



NOA-No.: 25-0508.08 Expiration Date: 06/26/30 Approval Date: 06/26/25

Page 4 of 7

LIMITATIONS

- 1. Fire classification is not part of this acceptance; refer to a current Approved Roofing Materials Directory for fire ratings of this product.
- 2. The maximum designed pressure listed herein shall be applicable to all roof pressure zones (i.e., field, perimeters, and corners). Neither rational analysis, nor extrapolation shall be permitted for enhanced fastening at enhanced pressure zones (i.e., perimeters, extended corners and corners).
- **3.** Panels may be rolls formed in continuous lengths from eave to ridge. Maximum lengths shall be as described in Roofing Application Standard RAS 133
- 4. All panels shall be permanently labeled with the manufacturer's name and/or logo, city and state, and the following statement: "Miami-Dade County Product Control Approved" or with the Miami-Dade County Product Control Seal as seen below. All clips shall be permanently labeled with the manufacturer's name and/or logo, and/or model.



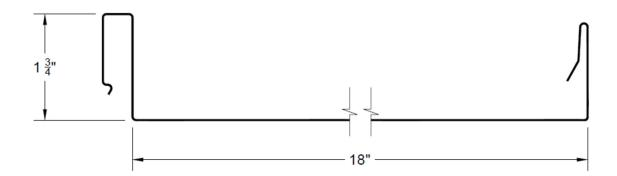
- 5. All products listed herein shall have a quality assurance audit in accordance with the Florida Building Code and Rule 61G20-3 of the Florida Administrative Code.
- **6.** Panels may be jobsite roll formed with machine model #'s <u>12500225</u> from DMC Association of Regional Manufacturers.

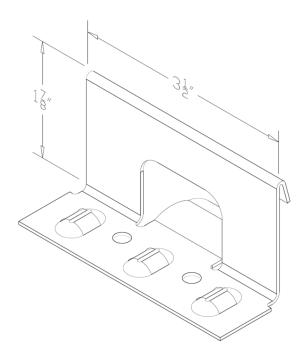


NOA-No.: 25-0508.08 Expiration Date: 06/26/30 Approval Date: 06/26/25

Page 5 of 7

PROFILE DRAWINGS

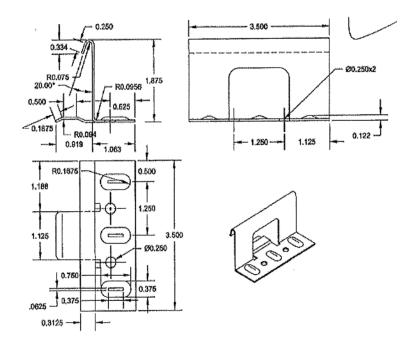




SNAP LOCK CLIP



NOA-No.: 25-0508.08 Expiration Date: 06/26/30 Approval Date: 06/26/25 Page 6 of 7



SNAPCLAD CLIP

END OF THIS ACCEPTANCE



NOA-No.: 25-0508.08 Expiration Date: 06/26/30 Approval Date: 06/26/25

Page 7 of 7