

The information contained in this "Annual Report to Bondholders" is only updated through September 30, 2010. Any subsequent change to that information will be reported in the September 30, 2011 "Annual Report to Bondholders." Any requests for updated information prior to that time may be obtained by calling the Finance Department - Division of Bond Administration at (305) 375-5147. The County does not publish monthly, quarterly or semi-annual financial statements.

Some debt service tables in this Report will not total due to rounding.

We wish to thank

Photographer

Dorothea E. Belz

Miami-Dade County Office of Film & Entertainment who supplied the outstanding photographs used in this Report.

ANNUAL REPORT TO BONDHOLDERS

FOR THE FISCAL YEAR ENDED September 30, 2010

VOLUME 1



MIAMI-DADE COUNTY, FLORIDA FINANCE DEPARTMENT

L. CARTER HAMMER Finance Director

GRACIELA CESPEDES, CPA

Deputy Finance Director

LIDIA P. MONZON-AGUIRRE Director, Division of Bond Administration

FRANK P. HINTON, Bond Analyst
ARLESA LEVERETTE, Bond Analyst
NIQUETTE SENGUPTA, Accountant 3, Division of Bond Administration
ANA T. GONZALEZ, Accountant 1, Division of Bond Administration
DENNISE SUAREZ, Executive Assistant to the Finance Director

Support Staff:

VERONICA L. SMITH - GLADYS ADAN

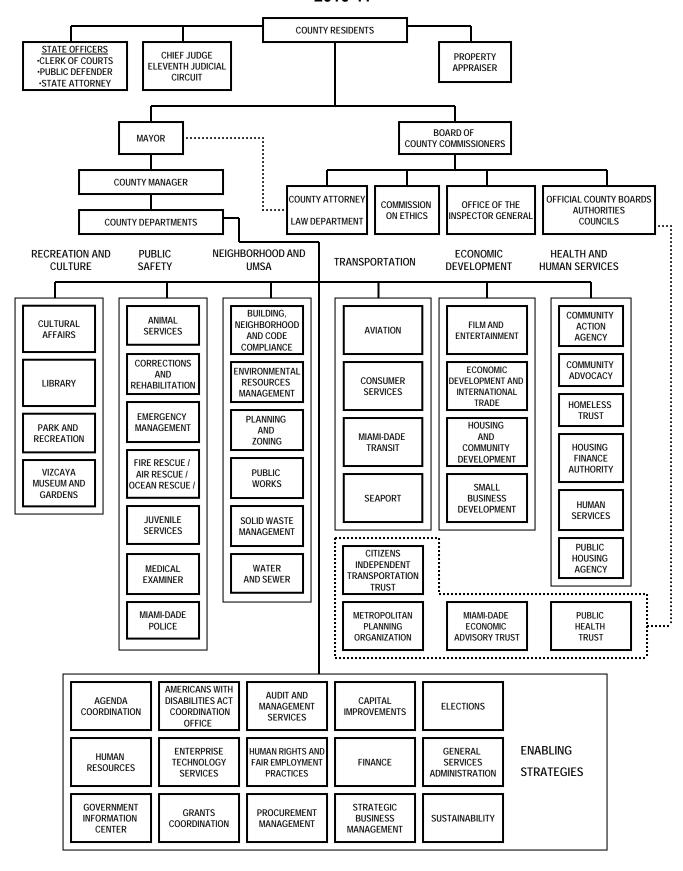
OFFICE OF THE COUNTY ATTORNEY

GERALD T. HEFFERNAN Assistant County Attorney

JULIETTE ANTOINE
Assistant County Attorney

MIAMI-DADE COUNTY TABLE OF ORGANIZATION

2010-11





Office of the Chair Chairman Joe A. Martinez Miami-Dade Board of County Commissioners

May 17, 2011

Dear Investors and Bondholders:

As Chairman of the Board of County Commissioners, I take pleasure in submitting this year's Annual Report to Bondholders, and I want to thank you for your confidence in Miami-Dade County. This 15th annual report not only complies with the continuing disclosure rulings of the Securities and Exchange Commission but also provides important information regarding the County's municipal bonds.

Given the unstable economic environment in which we operate, our government continues to deliver essential services to our community. I am extremely confident in Miami-Dade County's future. As we move forward, we will continue to work to ensure that we maintain the level of services that our residents deserve and our investors expect.

Thank you for your investment in Miami-Dade County.

Joe X. Martinez

Chairman

Miami-Dade Board of County Commissioners



HARVEY RUVIN MIAMI-DADE CLERK COURTS • COMMISSION • RECORDER • FINANCE

Telephone: (305) 349-7333 Fax: (305) 349-7403

E-Mail: clerk@miami-dadeclerk.com

Web Site: http://www.miami-dadeclerk.com

DADE COUNTY COURTHOUSE ROOM 242

73 West Flagler Street Miami, FL 33130

From the Clerk:

In these generally difficult financial times, Miami-Dade continues to carefully apply a conservative fiscal management approach.

The Clerk's Office continues to move forward in advancing technology to improve efficiencies and access to the public and official records. Our motto being "we want to serve more and more of the public 'on-line' rather than 'in-line'." Saving tax dollars through technology is a proven element for budgetary success.

With the world's first fully paperless traffic court under our belt, we are moving forward toward the goal of eliminating all paper files eventually. This will save money, time and space and increase efficiencies and public accessibility.

As always, I deeply appreciate our Finance Department staff, in particular its Bond Administration Division, for the pride and thoroughness apparent in the preparation of this fully compliant <u>Annual Report to Bondholders</u>.

Sincerely,

Clerk



County Executive Office County Manager

111 NW 1st Street • Suite 2910 Miami, Florida 33128-1994 T 305-375-5311 F 305-375-1262

miamidade.gov

June 1, 2011

Dear Bondholders:

It is with pleasure that I submit to you the 15th edition of the Annual Report to Bondholders. This report covers all outstanding municipal bonds issued by Miami-Dade County through the fiscal year ending September 30, 2010, and all relevant updated information on Miami-Dade County as required by the Securities and Exchange Commission, Rule 15-c2-12.

In light of the various changes that have occurred at Miami-Dade County, our commitment has not wavered from our mission of "Delivering Excellence Every Day." I trust that this disclosure document will instill confidence and interest from you, the investment community, to continue to invest in Miami-Dade County's municipal bonds. It is our intention to continue to maintain your confidence in the County and to carry on the strong financial relationship we have through your investment in Miami-Dade County's municipal bonds.

This fiscal year has been difficult for all, continuing to challenge us to do more with less. The professional staff of the Finance Department, in particular the Division of Bond Administration, have remained steadfast in their dedication and commitment to you, the investment community.

Sincerely,

Alina T. Hudak County Manager

Delivering Excellence Every Day



Finance Department Office of the Finance Director

111 NW 1 Street • Suite 2550 Miami, Florida 33128-1995 T 305-375-5147 F 305-375-5659

miamidade.gov

June 1, 2011

Dear Bondholders:

It is with pleasure that we submit to you the fifteenth edition of Miami-Dade County's <u>Annual Report to Bondholders</u> as required by the Securities and Exchange Commission's Rule 15-c2-12.

The Finance Department and specifically it's Division of Bond Administration, are pleased to present a comprehensive report that represents a compilation of all the pertinent financial information on the County's debt as of the closing of Fiscal Year 2010. The underlying ratings on all related bonds are also included when applicable. This Annual Report will provide you with essential information to assist when making sound and confident decisions relating to Miami-Dade County investments.

This Fiscal Year 2010 Annual Report may also be accessed at www.dacbond.com, as well as directly with the MSRB Gateway passport (EMMA) at http://www.msrb.org/. As in previous years, this report is also available through our Internet site at http://www.miamidade.gov/finance/reports.asp

We thank you for your continued support.

Respectfully submitted,

Carter Hammer

Finance Director

Lidia P. Monzon-Aguirre, Director Division of Bond Administration

Delivering Excellence Every Day

MIAMI-DADE COUNTY, FLORIDA ANNUAL REPORT TO BONDHOLDERS

FISCAL YEAR 2010

Table of Contents

MIAMI-DADE COUNTY, FLORIDA ANNUAL REPORT TO BONDHOLDERS SERIES 15

FOR FISCAL YEAR ENDING SEPTEMBER 30, 2010

TABLE OF CONTENTS

VOLUME 1	Page No
GENERAL INFORMATION ON MIAMI-DADE COUNTY	1
CONTINUING DISCLOSURE AGREEMENT AND INVESTMENT POLICY	17
BOND CONSULTANTS	25
GENERAL OBLIGATION BONDS	31
Criminal Justice Program	43
Parks Program	57
Building Better Communities Program	79
SPECIAL OBLIGATION BONDS/NOTES	105
Budget and Appropriate (Capital Acquisition) Bonds	111
Budget and Appropriate (Capital Acquisition) Notes	161
Convention Development Tax Receipts	171
County Court Pledge Filing and Service Charges Revenues	215
Fire District Ad Valorem Tax Receipts	243
Guaranteed Entitlement Receipts	259
Professional Sports Franchise Facility Tax	269
Public Service Tax Receipts	295
Stormwater Utility Fees	317
VOLUME 2	
REVENUE BONDS	
Aviation – General Obligation	335
Aviation – Revenue	343
Public Facilities	467
Seaport - General Obligation	501
Seaport - Revenue	509
Solid Waste System	525
Transit System	553
Water and Sewer System	585
OTHER FINANCINGS	
Sunshine State Loans	635



MIAMI-DADE COUNTY, FLORIDA ANNUAL REPORT TO BONDHOLDERS

FISCAL YEAR 2010

General Information on Miami-Dade County

GENERAL INFORMATION RELATIVE TO MIAMI-DADE COUNTY, FLORIDA

Set forth below is certain general information concerning County government and certain governmental services provided by the County.

History

Miami-Dade County, Florida (the "County") is the largest county in the southeastern United States in terms of population. The County currently covers 2,209 square miles, located in the southeastern corner of the State of Florida (the "State"), and includes, among other municipalities, the cities of Miami, Miami Beach, Coral Gables and Hialeah. In 2010, the population of the County was estimated at 2,563,885.

The County was created on January 18, 1836 under the Territorial Act of the United States. It included the land area now forming Palm Beach and Broward Counties, together with the land area of the present County. In 1909, Palm Beach County was established from the northern portion of what was then Dade County. In 1915, Palm Beach County and the County contributed nearly equal portions of land to create what is now Broward County. There have been no significant boundary changes to the County since 1915.

County Government

The State Legislature in 1955 approved and submitted to a general election a constitutional amendment designed to give a new form of government to the County. The amendment was approved in a statewide general election in November 1956. A Dade County Charter Board was constituted and, in April 1957, completed a draft charter for the County. The proposed charter (the "Charter") was adopted in a countywide election in May 1957 and became effective on July 20, 1957. The electors of the County were granted power to revise and amend the Charter from time to time by countywide vote.

Over the last several years, the electors have amended the County Charter to materially change how the County is governed. Previously, the County was governed by a Board of County Commissioners ("Board") with all administrative matters handled by a County Manager who reported to the Board. Under this form of government, the elected Mayor had limited powers. As a result of three Charter amendments, the electors have established a "strong mayor" form of government. All administrative matters were transferred from the County Manager to the Mayor and the office of County Manager was eliminated as a charter office. The Mayor has authority over all departments including the appointment of each director. Currently, the Mayor continues to utilize a County Manager as a chief administrator. The Mayor has the authority to hire, fire and set the salary of the County Manager.

The County has home rule powers, subject only to the limitations of the Constitution and general laws of the State. The County, in effect, is both (1) a county government with certain powers effective throughout the entire County, including 35 municipalities, and (2) a municipal government for the unincorporated area of the County. The County has not displaced or replaced the cities, but supplements them. The County can take over particular activities of a city's operations if the services fall below minimum standards set by the Board of County Commissioners of Miami-Dade County (the "Board"), or with the consent of the governing body of a particular city.

The County has assumed responsibility on a countywide basis for an increasing number of functions and services, including the following:

- (a) Countywide police services, complementing the municipal police services within the cities and providing full-service police protection for the unincorporated areas of the County, with direct access to the National Crime Information Center in Washington, D.C. and the Florida Crime Information Center.
- (b) Uniform system of fire protection, complementing the municipal fire protection services within five municipalities and providing full-service fire protection for the Miami-Dade Fire and Rescue Service District, which includes the unincorporated area of the County and the 30 municipalities which have consolidated

their fire departments within the Miami-Dade Fire and Rescue Department. The Miami-Dade Fire and Rescue Department also provides emergency medical services by responding to and providing on-site treatment to the seriously sick and injured.

- (c) Certain expenses of the State's consolidated two-tier court system (pursuant to Florida Statutes §29.008), are the responsibility of the County. The two-tier court system consists of the higher Circuit Court and the lower County Court. The Circuit Court handles domestic relations, felonies, probate, civil cases where the amount in dispute is \$15,000 or more, juvenile cases, and appeals from the County Court. The County Court handles violations of municipal ordinances, misdemeanors and civil cases where the amount in dispute is less than \$15,000.
 - (d) Countywide water and sewer system operated by the Water and Sewer Department.
- (e) Jackson Memorial Hospital ("JMH") which is operated, maintained and governed by an independent governing body called the Public Health Trust (the "Trust"). Based on the number of admissions to a single facility, JMH is one of the nation's busiest medical centers. The Board appoints members of the Board of Trustees for the Trust and also approves the budget of the Trust. The County continues to subsidize treatment of indigent patients on a contractual basis with the Trust.
- (f) Unified transit system, consisting of various surface public transportation systems, a 22.4 mile long rapid transit system, the Metromover component of the rapid rail transit system with 4.4 miles of an elevated double-loop system, and Metrobus operating over 29.0 million miles annually.
- (g) Combined public library system consisting of the Main Library, 47 branches and 4 mobile libraries offering educational, informational and recreational programs and materials. It is anticipated that the newly constructed Arcola Lakes Branch, will open in summer 2011. On an annual basis, approximately 8 million people visit the libraries, and check out more than 9.2 million items such as books, DVDs, books on tape, CDs and other library materials, while reference librarians answer over 9 million questions. The library system is the largest free Internet provider in South Florida, registering more than 2 million Internet sessions. Its web page offers an extensive digital library of more than 1500 downloadable e-books, videos and music that is available 24/7.
- (h) Property appraisal services are performed by the County's Property Appraiser's office. Tax collection services are performed by the Miami-Dade Tax Collector. All collected taxes are distributed directly to each governmental entity, according to its respective tax levy. The municipalities, the Board of Public Instruction and several State agencies use data furnished to them by the Miami-Dade Tax Collector for the purpose of budget preparations and for their governmental operations.
- (i) Minimum standards, enforceable throughout the County, in areas such as environmental resources management, building and zoning, consumer protection, health, housing and welfare.
- (j) Garbage and trash collection, to an average of 324,000 households during Fiscal Year 2010 within the unincorporated area and certain municipalities of the County, and disposal services to public and private haulers countywide.
- (k) The Dante B. Fascell Port of Miami (the "Port") is owned and operated by the County through the Seaport Department. The Port is the world's largest multi-day cruise port in terms of cruise passengers, handling over 4,145,053 passengers in Fiscal Year 2010. As of September 2010, the Port had the largest container cargo port in the State, and is within the top ten in the United States in total number of containers held.
- (I) The following airport facilities: (i) the Miami International Airport the principal commercial airport serving South Florida; (ii) the Opa-locka Executive Airport, a 1,810 acre facility; (iii) the Opa-locka West Airport, a 420 acre facility that has been decommissioned, (iv) the Kendall-Tamiami Executive Airport, a 1,380-acre facility, (v) the Homestead General Aviation Airport, a 960-acre facility; and (vi) the Training and Transition Airport, a facility of approximately 24,300 acres located in Collier and Miami-Dade Counties. All of these facilities are County-owned and operated by the Miami-Dade Aviation Department.
 - (m) Several miscellaneous services, including mosquito and animal control.

Economy

The County's economy has transitioned from mixed service and industrial in the 1970s to a knowledge-based economy. The shift to knowledge-based sectors, such as life sciences, aviation, financial services and IT/Telecom has diversified the local economy. Other important sectors include international trade, health services and the tourism industry which remains one of the largest sectors in the local economy. Wholesale and retail trades are strong economic forces in the local economy, as well and are projected to continue, which is reflective of the County's position as a wholesale center in Southeast Florida, serving a large international market. The diversification of the economy creates a more stable economic base.

In an effort to further strengthen and diversify the County's economic base, the County commissioned a private consulting firm in 1984 to identify goals and objectives for various public and private entities. The Beacon Council was established as a public private partnership to promote these goals and objectives.

International Commerce

The Greater Miami Area is the center for international commerce for the southeastern United States. Its proximity to the Caribbean, Mexico, Central and South America makes it a natural center for trade to and from North America. Approximately, 1,200 multinational corporations are established in South Florida. In addition, the international background of many of its residents is an important labor force characteristic for multinational companies which operate across language and cultural differences.

Trade with Latin America, Europe and Caribbean countries has generated substantial growth in the number of financial institutions conducting business in the County. The large Spanish-speaking labor force and the County's proximity to Latin America have also contributed to the growth of the banking industry in the County. According to the Federal Reserve Bank of Atlanta, as of September 30, 2010, there were 13 Edge Act Banks throughout the United States; five of those institutions were located in the County with over \$10.2 billion on deposit. Edge Act Banks are federally chartered organizations offering a wide range of banking services, but limited to international transactions only. These banking institutions are: Bancafe International; Banco Itau Europa International; Banco Santander International; HSBC Private Bank International; and Standard Chartered Bank International America.

The County had the highest concentration of international bank agencies on the east coast south of New York City, with a total of 22 foreign chartered banks and over \$9.9 billion on deposit as of September 30, 2010, according to the Florida Department of Financial Services, Office of Financial Regulations.

Corporate Expansion

The favorable geographic location of the County, a well-trained labor force and the favorable transportation infrastructure have allowed the economic base of the County to expand by attracting and retaining many national and international firms doing business with Latin America, the Caribbean, the United States and the rest of the world. Among these corporations with world and/or national headquarters in the County are: Burger King, Carnival Cruise Lines, Royal Caribbean Cruises, and Lennar. Those corporations with Latin American regional headquarters include: Federal Express Corporation, Kraft Foods International, Porsche Latin America, Telefonica, and Caterpillar.

Industrial Development

The role of the Miami-Dade County Industrial Development Authority (the "IDA") is the development and management of the tax-exempt industrial development revenue bond program which serves as a financial incentive to support private sector business and industry expansion and location. Programs developed are consistent with the IDA's legal status and compatible with the economic development goals established by the Board and other economic development organizations operating in the County.

Between 1979 and the creation of the Beacon Council in 1986, the IDA provided expansion and location assistance to 195 private sector businesses, accounting for a capital investment of \$695 million and the creation of over 11,286 new jobs.

The IDA's principal program, the Tax-Exempt Industrial Development Revenue Bond Program, has generated 442 applications through April 2011. From 1986 to December 2010, bonds for 229 company projects have been issued in an aggregate principal amount in excess of \$2.0 billion. Approximately 10,073 new jobs have been generated by these projects. The IDA continues to manage approximately 43 outstanding Industrial Development Revenue Bond Issues, approximating \$816 million in capital investment.

Other Developmental Activities

In October 1979, the Miami-Dade County Health Facilities Authority (the "Health Authority") was formed to assist local not-for-profit health care corporations to acquire, construct, improve or refinance health care projects located in the County through the issuance of tax-exempt bonds or notes. As of April 2011, the total amount of revenue bonds issued by the Health Authority was over \$2.0 billion.

In October 1969, the Board created the Miami-Dade County Educational Facilities Authority (the "EFA") to assist institutions of higher learning within the County to have an additional means to finance facilities and structures needed to maintain and expand learning opportunities and intellectual development. As of April 2011, the EFA had issued 52 series of bonds totaling over \$1.7 billion.

In December 1978, the Housing Finance Authority of Miami-Dade County (Florida) (the "HFA") was formed to issue bonds to provide the HFA with moneys to purchase mortgage loans secured by mortgages on single family residential real property owned by low and moderate income persons residing in the County. Since its inception the HFA has generated \$1.20 billion in mortgage funds through the issuance of revenue bonds under the Single Family Mortgage Revenue Bond Program. As of April 2011, under the HFA's Multi-Family Mortgage Revenue Bond Program, revenue bonds aggregating approximately \$955 million had been issued for new construction or rehabilitation of 17,106 units.

The bonds issued by the foregoing authorities and the IDA are not debts or obligations of the County or the State or any political subdivision thereof, but are payable solely from the revenues provided by the respective private activity borrower as security therefor.

Film Industry

Miami-Dade County film and entertainment industry rebounded from the major downturn suffered in 2009, with spending in the County by the film, television, commercial advertising and still photos shoots up 25% over the past year. With Florida's new \$242 million production incentive program (which began July 1) offering productions 20-30% of their Florida budget, expectations for even further industry gains are high. In the past year Television continued to be the bright spot in Miami-Dade County's productions economy with \$75 million spent locally. USA Network' hit series "Burn Notice" filmed its 13 episode 4th season entirely in South Florida, as did A&E Networks' "The Glades," both of which will be back in production in South Florida in 2011. Numerous reality TV series and the very active Spanish language television business also contributed to a 30% uptick in TV production from the same period 2009. The commercial advertising and still photo sectors contributed about \$30 million to the bottom line during 2010, up about 17% from the previous year. In all more than 900 productions have been filmed on location in Miami-Dade County in 2010, spending an estimated \$115 million in the local economy.

Surface Transportation

The County owns and operates through its Transit Department a unified multi-modal public transportation system. Operating in a fully integrated configuration, the County's Transit Department provides public transportation services through: (i) Metrorail - a 22.6-mile, 22-station elevated electric rail line connecting South Miami-Dade and the City of Hialeah with the Downtown and Civic Center areas, providing 17.4 million passenger trips annually; (ii) Metromover - a fully automated, driverless, 4.4-mile elevated electric double-loop people-mover system interfaced with Metrorail and completing approximately 8.1 million passenger trips annually throughout 21 stations in the central business district and south to the Brickell international banking area and north to the Omni area; and (iii) Metrobus, including both directly operated and contracted conventional urban bus service, operating over 29.8 million miles per year, interconnecting with all Metrorail stations and key Metromover stations, and providing over 70.5 million passenger trips annually.

The County also provides Para-transit service to qualified elderly and handicapped riders through its Special Transportation Service, which supplies over 1.55 million passenger trips per year in a demand-response environment.

Additionally, the County's Transit Department is operating the Bus Rapid Transit (BRT) on the South Miami-Dade Busway, a dedicated-use BRT corridor that runs parallel to US1/South Dixie Highway. Service commenced in 1997 and was extended from North Kendall Drive/SW 88th Street to SW 244th Street. A final segment was completed in December 2007. The South Miami-Dade Busway traverses over twenty miles, connecting Florida City (SW 344th Street) with the Metrorail system, with connection to downtown Miami.

Airport

The County owns and operates the Miami International Airport (the "Airport"), the principal commercial airport serving Southeast Florida. The Airport has also the second highest international passenger traffic in the U.S. During Fiscal Year 2010, the Airport handled 35,029,106 passengers and 1,991,467 tons of air freight. The Airport is classified by the Federal Aviation Administration as a large hub airport, the highest classification given by that organization. The Airport is also one of the principal maintenance and overhaul bases, as well as a principal training center, for the airline industry in the United States, Central and South America, and the Caribbean.

A five year summary of the passengers served and cargo handled by the Airport is shown below:

Passengers and Cargo Handled by Airport 2006-2010

Passengers (in thousands)	Cargo Tonnage (in millions)	Total Landed Weight (millions lbs.)
32,094	1.97	30,735
33,278	2.10	31,420
34,066	2.08	31,590
33,875	1.70	30,172
35,029	1.99	31,148
	(in thousands) 32,094 33,278 34,066 33,875	(in thousands) (in millions) 32,094 1.97 33,278 2.10 34,066 2.08 33,875 1.70

SOURCE: Miami-Dade County Aviation Department

Seaport

The Port is an island port, which covers 640 acres of land, operated by the Seaport Department. It is the world's largest multi-day cruise port. Embarkations and debarkations on cruise ships totaled over 4.1 million passengers for Fiscal Year 2010. With the increase in activity from the Far-East markets and South and Central America, cargo tonnage transiting the Port amounted to approximately 7.3 million tons for Fiscal Year 2010.

The following table sets forth a five-year summary of both cruise passengers served and cargo handled:

Passengers and Cargo Handled by Port 2006-2010

	Cruise Passengers	Cargo Tonnage
Fiscal Year	(in thousands)	(in millions)
2006	3,731	8.65
2007	3,787	7.83
2008	4,137	7.42
2009	4,110	6.83
2010	4,145	7.38

SOURCE: Miami-Dade County Seaport Department

Tourism

The Greater Miami Area is a leading center for tourism in the State. Miami was the primary destination for domestic air travelers after Orlando according to the Florida Division of Tourism. It is also the principal port of entry in the State for international air travelers. During 2009, approximately 69% of international air travelers entering Florida arrived through the Airport. The Airport has the second highest international passenger traffic behind New York's John F. Kennedy International Airport.

An estimated 11.9 million visitors spent at least one night in Greater Miami and the Beaches in 2009. Due to the economy's impact on travel, Miami visitors were down -1.6% in 2009 compared to 2008. Domestic visitors accounted for 52% of all overnight visitors and were down -1.4% compared to the previous year. International visitors were down -1.8% in 2009 compared to 2008 and made up 48% of all overnight visitors.

While the majority of international visitors to Greater Miami and the Beaches continue to originate from Latin America, visitors originating from Europe accounted for 1.2 million in 2009, a decline from 1.4 in 2008. Visitors from Canada/Japan were also accounted for in 2009, with 656,000 visitors in total.

The following is a five-year schedule of domestic and international visitors, including a further breakdown of international visitors by region of origin, and the estimated economic impact produced by those visitors:

Tourism Statistics 2006-2010

	Visitors			Estima	ted Economic	Impact
(in thousands)				(in millions)		
	<u>Domestic</u>	<u>Int'l</u>	<u>Total</u>	Domestic	<u>Int'l</u>	<u>Total</u>
2006	6,263	5,322	11,585	\$ 7,688	\$ 9,108	\$ 16,796
2007	6,473	5,493	11,966	7,146	10,759	17,905
2008	6,341	5,787	12,128	6,557	10,745	17,302
2009	6,251	5,684	11,935	5,954	11,156	17,110
2010	6,544	6,060	12,604	6,485	12,430	18,915

SOURCE: Greater Miami Convention and Visitors Bureau

International Visitors by Region 2006-2010 (in thousands)

Year	European	Caribbean	Latin American	Canada Japan/Other	<u>Total</u>
2006	1,224	665	2,778	655	5,322
2007	1,294	683	2,835	680	5,492
2008	1,361	702	3,020	704	5,787
2009	1,279	682	3,067	656	5,684
2010	(*)	(*)	(*)	(*)	(*)

SOURCE: Greater Miami Convention and Visitors Bureau

^{(*) &}quot;Data not available as of the issuance of this report."

Employment

The following table illustrates the economic diversity of the County's employment base. No single industry dominates the County's employment market, and there have not been any significant decreases within the industry classifications displayed for the latest years for which information is available:

ESTIMATED EMPLOYMENT IN NON-AGRICULTURAL ESTABLISHMENTS 2008-2010

	Sept. 2008	Percent	Sept. 2009	Percent	Sept. 2010	Percent
Goods Producing Sector			-		<u>-</u>	
Construction	45,600	4.4	35,300	3.6	33,100	3.4
Manufacturing	43,600	4.2	36,600	3.8	34,500	3.5
Mining & Natural Resources	400	0	300	0.0	300	0.0
Total Goods-Producing Sector	89,600	8.6	72,200	7.4	67,900	6.9
Service Providing Sector						
Transportation, Warehousing,						
and Utilities	60,300	5.9	57,100	5.9	57,100	5.8
Wholesale Trade	72,800	7.1	67,500	6.9	70,100	7.2
Retail Trade	125,800	12.2	118,300	12.1	119,700	12.2
Information	19,600	1.9	17,600	1.8	16,400	1.7
Finance Activities	69,700	6.7	64,000	6.6	61,700	6.3
Professional and Business Services	138,900	13.5	127,700	13.1	131,400	13.4
Education and Health Services	155,100	15.0	157,900	16.1	162,500	16.6
Leisure and Hospitality	102,500	9.9	101,200	10.4	102,100	10.4
Other Services	42,000	4.1	38,700	4.0	37,500	3.8
Government	154,300	15.0	153,100	15.7	151,000	15.4
Total Service Providing Sector	941,000	91.3	903,100	92.6	909,500	92.8
Total Non-Agricultural Employment	1,030,600	100%	975,300	100%	977,400	100%

SOURCE: Florida Agency for Workforce Innovation, Labor Market Statistics, Current Employment Statistics Program (in cooperation with the U.S. Department of Labor, Bureau of Labor Statistics). Miami-Dade County Department of Planning and Zoning, Research Section, 2010.

County Demographics

Miami-Dade County Estimates of Population by Age 2000 to 2030

Age Group	2000	2005	2010	2015	2020	2025	2030
Under 16	495,375	522,784	537,561	572,850	593,548	630,244	654,791
16-64	1,457,435	1,558,892	1,683,790	1,776,675	1,877,694	1,947,052	2,023,662
65 & Over	300,552	321,796	342,534	375,098	414,197	468,786	527,834
Total	2,253,362	2,403,472	2,563,885	2,724,623	2,885,439	3,046,082	3,206,287

SOURCE:

U.S. Census Bureau, Decennial Census Report for 2000. Projections provided by Miami-Dade County, Department of Planning and Zoning, Research Section, 2010.

Trend and Forecasts, Population in Incorporated and Unincorporated Area 1960-2015

<u>Year</u>	Population in Incorporated <u>Areas</u>	Population in Unincorporated <u>Areas</u>	<u>Total</u>	Percentage Growth in Population
Trends:				
1960	582,713	352,334	935,047	N/A
1970	730,425	537,367	1,267,792	36.5 %
1980	829,881	795,900	1,625,781	28.2
1990	909,371	1,027,723	1,937,094	19.1
1995	973,912	1,110,293	2,084,205	7.6
2000	1,049,074	1,204,288	2,253,362	8.1
2001	1,087,033	1,202,189	2,289,222	1.6
2002	1,095,529	1,221,147	2,316,676	1.2
2003	1,127,234	1,216,799	2,344,033	1.2
2004	1,271,676	1,099,261	2,370,937	1.1
2005	1,298,454	1,105,018	2,403,472	1.4
2006	1,350,926	1,084,591	2,435,517	1.3
2007	1,372,281	1,095,302	2,467,583	1.3
2008	1,398,177	1,101,490	2,499,667	1.3
2009	1,418,558	1,113,211	2,531,769	1.3
2010	1,417,608	1,146,277	2,563,885	1.3

SOURCE: U.S. Census Bureau, Decennial Census Reports for 1960-2000. Projections provided by Miami-Dade County, Department of Planning and Zoning, Research Section 2010.

Miami-Dade County Population By Race and Ethnic Group⁽¹⁾ 1970 - 2020 (in thousands)

		(iii iii dadaii da)		Non-Hispanic Whites and
<u>Year</u>	Total ⁽²⁾	<u>Hispanic⁽¹⁾</u>	Black ⁽¹⁾	<u>Others</u>
1970	1,268	299	190	782
1975	1,462	467	237	765
1980	1,626	581	284	773
1985	1,771	768	367	656
1990	1,967	968	409	618
1995	2,084	1,155	446	519
2000	2,253	1,292	457	534
2005	2,402	1,455	461	497
2010	2,551	1,621	526	442
2015 ⁽³⁾	2,703	1,794	554	395
2020 ⁽³⁾	2,858	1,972	583	347
		(In Percentages)		
1970 ⁽²⁾	100%	24%	15%	62%
1975 ⁽²⁾	100	32	16	52
1980 ⁽²⁾	100	36	17	48
1985 ⁽²⁾	100	43	21	37
1990 ⁽²⁾	100	49	21	31
1995 ⁽²⁾	100	55	21	25
2000 ⁽²⁾	100	57	20	24
2005 ⁽²⁾	100	61	21	20
2010 ⁽²⁾	100	64	21	17
2015 ⁽³⁾	100	66	21	15
2020 ⁽³⁾	100	69	20	12

Notes:

SOURCE: U.S. Census Bureau, Census of Population Reports for 1970-2000.

Projections provided by Miami-Dade, Department of Planning and Zoning, Research Section 2010.

Persons of Hispanic origin may be of any race. Hispanic Blacks are counted as both Hispanic and Black. Other Non-Hispanics are grouped with Non-Hispanic White category. Sum of components exceeds total.

Numbers may not add due to rounding

⁽³⁾ Projections

The following tables set forth the leading public and private County employers for 2010:

Fifteen Largest Public Employers

Employers' Name	Number of Employees
Miami-Dade County Public Schools. Miami-Dade County U.S. Federal Government Florida State Government Jackson Health System. Florida International University Miami-Dade Community College City of Miami Homestead Airforce Base VA Healthcare System City of Miami Beach City of Hialeah U.S. Southern Command City of Coral Gables City of North Miami Beach	48,571 29,000 19,500 17,100 12,571 8,000 6,200 4,309 2,700 2,385 1,900 1,700
Oity Of NOTH I WHATH DEACH	020

Fifteen Largest Private Employers

-	Number of
Employers' Name	<u>Employees</u>
University of Miami	16,000
Baptist Health Systems of South Florida	13,376
Publix Super Markets	10,800
American Airlines	9,000
Precision Response Corporation	5,000
Florida Power & Light Company	3,840
Carnival Cruise Lines	3,500
Winn Dixie Stores	3,400
AT&T	3,100
Mount Sinai Medical Center	3,000
Miami Children's Hospital	2,800
Sedano's Supermarkets	2,500
Wachovia, A Wells Fargo Co	2,179
Assurant Solutions	2,100
Bank of America	2,000

SOURCE: The Beacon Council/Miami-Dade County, Florida, Miami Business Profile & Relocation Guide 2011 The following table sets forth the unemployment rates for the last five years and comparative rates for the United States, the State of Florida and the County:

UNEMPLOYMENT RATES 2006- 2010

Area	<u>2006</u>	<u>2007</u>	<u>2008</u>	<u>2009</u>	<u>2010*</u>
USA	4.6%	4.6%	5.8%	9.7%	9.7%
Florida	3.4	4.1	6.2	11.6	11.9
Miami-Dade County	4.1	4.4	5.8	11.3	12.4

^{*}Nine month average through September 2010.

Sources: Labor Market Statistics, LAUS Program and Miami-Dade County, Department of Planning and Zoning, Research Section, November 2010.

The following table sets forth the Per Capita Personal Income for the last five years for the United States, the Southeastern region and the State of Florida, as well as for the County.

PER CAPITA PERSONAL INCOME 2005 - 2009

<u>Year</u>	<u>USA</u>	<u>Southeastern</u>	<u>Florida</u>	<u>Miami-Dade</u>
2005	\$35,424	\$32,442	\$35,605	\$32,058
2006	37,698	34,426	38,161	34,934
2007	39,392	35,695	39,036	35,368
2008	40,166	36,196	39,064	35,887
2009	39,635	36,096	38,965	36,357

^{*}Note that this this table contains the most current information available as of the date of this Report.

Sources: U.S. Department of Commerce Economic and Statistic Administration Bureau of Economic Analysis/Regional Economic Information System.





Delivering Excellence Every Day

MIAMI-DADE COUNTY, FLORIDA ANNUAL REPORT TO BONDHOLDERS

FISCAL YEAR 2010

Continuing Disclosure Agreement and Investment Policy

CONTINUING DISCLOSURE

The County has agreed, in accordance with the provisions of, and to the degree necessary to comply with, the secondary disclosure requirements of Rule 15c2-12 (the "Rule") promulgated by the Securities and Exchange Commission ("SEC"), to provide or cause to be provided for the benefit of the Beneficial Owners of any Series of Bonds issued after July 3, 1995 to the Municipal Securities Rulemaking Board ("MSRB"), in an electronic format prescribed by the MSRB or such other municipal securities information repository as may be required by law or applicable regulation, from time to time (each such information repository, a "MSIR"), the following annual financial information or operating data (the "Annual Information"), commencing with the Fiscal Year ending September 30, 1996:

- (1) Historical collections of the Pledged Revenues in a form which is generally consistent with the presentation of such information as it appears in the Official Statement for any Series of Bonds issued after July 3, 1995.
- (2) The County's Comprehensive Annual Financial Report utilizing generally accepted accounting principles applicable to local governments.

The information in subparagraphs (1) and (2) above will be available on or before June 1, after the end of such Fiscal Year, and shall be made available to each MSIR, and to each Beneficial Owner of any Series of Bonds issued after July 3, 1995 who requests such information in writing. The County's Comprehensive Annual Financial Report referred to in subparagraph (2) above is expected to be available separately from the information in subparagraph (1) above and will be provided by the County as soon as practical after acceptance of such statements by the County's auditors. If not, unaudited information will be provided within the time frame set forth above and audited financial statements will be provided as soon after such time as they become available. The County's Comprehensive Annual Financial Report is generally available within eight (8) months from the end of the Fiscal Year.

The County has agreed to provide or cause to be provided, in a timely manner, to each MSIR, not in excess of ten (10) business days after the occurrence of the event, to each MSIR in the appropriate format required by law or applicable regulation, notice of the occurrence of any of the following events with respect to any Series of Bonds issued after July 3, 1995, if, in the judgment of the County, such event is material:

- (1) Principal and interest payment delinquencies;
- (2) non-payment related defaults; if material
- (3) unscheduled draws on debt service reserves reflecting financial difficulties;
- (4) unscheduled draws on credit enhancements reflecting financial difficulties;
- (5) substitution of credit or liquidity providers, or their failure to perform;
- (6) adverse tax opinions or events affecting the tax-exempt status of the bonds;
- (7) modifications to rights of holders of the bonds;
- (8) bond calls: if material, and tender offers
- (9) defeasance:
- (10) release, substitution, or sale of any property securing repayments of the bonds; and
- (11) rating changes
- (12) bankruptcy, insolvency, receivership or similar event of the County (which is considered to occur when any of the following occur: the appointment of a receiver, fiscal agent or similar officer for the County in a proceeding under the U.S. Bankruptcy Code or in any other proceeding under state or federal law in which a court or governmental authority has assumed jurisdiction over substantially all of the assets or business of the County, or if such jurisdiction has been assumed by leaving the existing governing body and officials or officers in possession but subject to the supervision and orders of a court or governmental authority, or the entry of an order confirming a plan of reorganization, arrangement or liquidation by a court or governmental authority having supervision or jurisdiction over substantially all of the assets or business of the County);

- (13) the consummation of a merger, consolidation, or acquisition involving the County or the sale of all or substantially all of the assets of the County, other than in the ordinary course of business, the entry into a definitive agreement to undertake such an action or the termination of a definitive agreement relating to any such actions, other than pursuant to its terms, if material; and
- (14) appointment of a successor or additional trustee or the change of name of the trustee, if material.

The County has agreed to provide or cause to be provided, in a timely manner, to each MSIR, in the appropriate format required by law or applicable regulation, notice of its failure to provide the Annual Information with respect to itself on or prior to June 1 following the end of the preceding Fiscal Year.

The foregoing obligation of the County shall remain in effect only so long as any Series of Bonds issued after July 3, 1995 are outstanding. The County has reserved the right to terminate its obligation to provide the Annual Information and notices of material events, as set forth above, if and when the County no longer remains an "obligated person" with respect to any Series of Bonds issued after July 3, 1995 within the meaning of the Rule.

The County has agreed that its undertaking pursuant to the Rule set forth in this Section is intended to be for the benefit of the Beneficial Owners of any Series of Bonds issued after July 3, 1995 and shall be enforceable by such Beneficial Owners if the County fails to cure a breach within a reasonable time after receipt of written notice from a Beneficial Owner that a breach exists; provided that any such Beneficial Owner's right to enforce the provisions of this undertaking shall be on behalf of all Beneficial Owners and shall be limited to a right to obtain specific performance of the County's obligations in a Federal or State court located within the County and any failure by the County to comply with the provisions of this undertaking shall not be a default with respect to any Series of Bonds issued after July 3, 1995.

Notwithstanding the foregoing, each MSIR to which information will be provided shall include each MSIR approved by the SEC with respect to any Series of Bonds issued after July 3, 1995. In the event that the SEC approves any additional MSIRs after the date of issuance of any Series of Bonds issued after July 3, 1995, the County will, if the County is notified of such additional MSIRs, provide such information to the additional MSIRs. Failure to provide such information to any new MSIR whose status as a MSIR is unknown to the County will not constitute a breach of the County's continuing disclosure undertakings with respect to any Series of Bonds issued after July 3, 1995.

The requirements of filing the Annual Information do not necessitate the preparation of any separate annual report addressing only any Series of Bonds issued after July 3, 1995. The requirements may be met by the filing of an annual information statement or the County's Comprehensive Annual Financial Report, provided such report includes all of the required annual information and is available by June 1 of each year for the preceding Fiscal Year. Additionally, the County may incorporate any information in any prior filing with each MSIR or included in any official statement of the County, provided such official statement is filed with the MSRB.

The County has reserved the right to modify, from time to time, the specific types of information provided or the format of the presentation of such information, to the extent necessary or appropriate in the judgment of the County, provided that the County has agreed that any modification will be done in a manner consistent with the Rule.

Except to cure any ambiguity, inconsistency or formal defect or omission in the continuing disclosure undertaking, the County covenants as to secondary disclosure (the "Covenants") may only be amended if:

(1) the amendment is made in connection with a change in circumstances that arises from a change in legal requirements, change in law or change in the identity, nature or status of the County or type of business conducted; the Covenants, as amended, would have complied with the requirements of

the Rule at the time of award of any Series of Bonds issued after July 3, 1995, after taking into account any amendments or change in circumstances; and the amendment does not materially impair the interests of the Beneficial Owners, as determined by Bond Counsel or other independent counsel knowledgeable in the area of Federal securities laws and regulations; or

(2) all or any part of the Rule, as interpreted by the staff of the SEC at the date of the adoption of the Series Resolution, ceases to be in effect for any reason, and the County elects that the Covenants shall be deemed amended accordingly.

Any assertion of beneficial ownership must be filed, with full documentary support, as part of the written request described above.

The Board further authorizes and directs the Finance Director to cause all other Covenants to be made or action to be taken as required in connection with meeting the County's obligations as to the Covenants.

The County is presently in compliance with its prior continuing disclosure undertakings pursuant to the Rule.

On December 5, 2008, the SEC issued Release Number 34-59062 —implementing the MSRB's new filing requirements through its Electronic Municipal Market Access ("EMMA") System, going into effect on July 1, 2009, to receive electronic submissions of continuing disclosure documents and related information from issuers, obligated persons and their agents and to make these publicly available on the Internet on the EMMA website at emma.msrb.org. The County adheres to this new filing requirement accordingly.

Additionally, the County entered into an agreement with Digital Assurance Certification LLC as its securities continuing disclosure dissemination agent for the purpose of disseminating and providing all filings of ongoing financial information, material event notices, any irrevocable failure to file notices, management discussions, and supplemental information to EMMA.



INVESTMENT POLICY

Florida Statutes §218.415, an act relating to investment of public funds, and Miami-Dade County, Florida's Ordinance No. 84-47, require the implementation of a written investment policy by the Board. On September 9, 2004, the Board adopted Resolution No. R-1074-04, approving a new Investment Policy (the "Policy").

The Investment Policy applies to all funds held by or for the benefit of the Board in excess of those required to meet short-term expenses, except for proceeds of bond issues which are deposited in escrow and debt service funds governed by their respective bond indentures.

The primary objectives of the Policy, listed in order of importance are:

- 1. The safety of principal;
- 2. The liquidity of funds; and
- The maximization of investment income.

The Policy states that to the extent possible an attempt will be made to match investment maturities with known cash needs and anticipated cash flow requirements. Current operating funds shall maintain a weighted-average maturity of no longer than twelve (12) months. No single investment maturity in the portfolio may exceed five (5) years. The Policy allows investments in repurchase agreements with a maximum length to maturity of 14 days from the date of purchase; the collateral shall be "marked to market" as needed.

To enhance safety, the Policy requires the diversification of the portfolio to reduce the risk of loss resulting from over-concentration of assets in a specific maturity, issuer or class of security. The Policy also requires that monthly performance reports be presented to the County Clerk and to the County's Finance Director; quarterly performance reports be submitted to the Investment Advisory Committee established by the Board; and an annual report be presented to the Board within 120 days of the end of the Fiscal Year.

On February 1, 2009 a new Investment Policy took effect pursuant to Resolution No. R-31-09, adopted by the Board of County Commissioners on January 22, 2009, with the following additions or changes to the Policy:

- Limits the County's purchase of commercial paper to very few, prime quality issues ensuring the safety of principle over maximization of greater returns;
- Adds municipal securities issued by the US government and others, rated AA or better as permissible investments, thus allowing for safer investment options;
- Changes the performance measure used to compare the County's return on investments from the current SBA Local Government Funds Trust Fund to the six-month average of the 180-day T-Bill;
- Requires highest rating from at least two rating agencies for various investments ensuring further safeguards surrounding the investment decisions;
- Updates investment policy language to use current banking terminology; and
- Directs staff to receive Board approval prior to investing in the Local Government Surplus Fund Trust Fund.

The Investment Policy may be modified by the Board, as it deems appropriate to meet the needs of the County. The Policy may be accessed at http://www.miamidade.gov/finance/library/policy.pdf.



Delivering Excellence Every Day

MIAMI-DADE COUNTY, FLORIDA ANNUAL REPORT TO BONDHOLDERS

FISCAL YEAR 2010

Bond Consultants

BOND CONSULTANTS

Underwriters

Ordinance No. 99-73, as amended by Ordinance No. 04-202 (the "Underwriters Ordinance"), enables the County Manager to issue a Request for Qualifications to establish a Municipal Bond Underwriting Pool (the "Pool") of eligible and qualified underwriting firms. Firms are selected based on each firm's capital strength and ability to underwrite and market bonds effectively. The Pool is divided into two divisions: a small firms division (Division 1) and a large firms division (Division 2). Negotiated bond transactions are senior managed based on the size of the transaction. Any bond transaction less than \$75 million is senior managed by a firm from Division 1 and any bond transaction in excess of \$75 million is senior managed by a firm in Division 2. Co-managers and senior co-managers are assigned to all negotiated County bond transactions from both divisions according to the size of the transaction. Additionally, any firm, whether or not in the Pool, that submits an unsolicited proposal that subsequently becomes a County bond transaction shall be the senior manager. The current Pool became effective on May 13, 2011 with the adoption of Resolution No. R-323-11 for a five year term. Underwriters for bond issuances for the County's peripheral authorities are not selected from this Pool.

Bond Counsel Pools

The County utilizes three pools of law firms as bond counsel, disclosure counsel and authority counsel, to represent the County and its peripheral authorities. No law firm is permitted to serve in more than one pool. The legal firms in each pool were selected through a competitive process. Bond Counsel and Disclosure Counsel Pools commenced February 12, 2010 Authority Counsel commenced May 5, 2010, for a seven year period. The expiration date for the Authority Counsel Pool conforms with the expiration date of both the County Bond Counsel and Disclosure Counsel Pools of February 11, 2017. One pool serves as Bond Counsel to the County (the "County Bond Counsel Pool") and another pool serves as Bond Counsel to the County's peripheral authorities (the "Authority Counsel Pool.") The County's Bond Counsel pool consists of three joint ventures whereas, the Authority Counsel Pool consist of four joint ventures each structured by a nationally recognized law firm in association with a local bond counsel firm whose gross annual revenues is less than \$5 million. The third pool, Disclosure Counsel Pool, also consist of three joint ventures each structured by a nationally recognized disclosure counsel firm and local disclosure counsel firms with gross annual revenues of \$5 million or less. Bond and disclosure counsel assignments for County and peripheral authorities transactions are rotated among the firms based on the amount of prior compensation.

Financial Advisors

The County selected three qualified firms to serve as financial advisors through a competitive process. Each selected firm provides financial advisory services on a separate segment: The General Segment firm provides services to the County on all general financial matters excluding the Departments covered by the other segments. The Aviation Segment firm provides services to the Aviation Department; and the Enterprise Segment provides services to the Seaport, Solid Waste, Transit, and Water and Sewer Departments. The current contracts for each segment commenced November 2, 2006 for a three-year period, with two options to renew for two-year each at the County's sole discretion. The first option to renew extended the current contract to November 1, 2011. After November 1, 2011 there will remain one option to renew at the County's sole discretion.

To provide financial advisory service regarding swaps and other derivative products, a fourth qualified firm was selected by the County, also through a competitive process. The original contract was issued on September 29, 2003. Prior to expiration, a new solicitation for these services was issued and on April 5, 2009, the County entered into a new agreement with the selected firm for a period of three years with two options to renew for two additional years each at the County's sole discretion.

All Other Consultants and Bond Transaction Participants

The County selects all of its other consultants (i.e., paying agents, registrars, escrow agents, swap providers, etc.) through competitive bid.

BOND CONSULTANTS

LEGAL COUNSEL POOLS

Effective February 12, 2010:

Senior Firms **Junior Firms**

COUNTY BOND COUNSEL

Greenberg Traurig P.A. Hogan & Hartson L.L.P. Squire, Sanders & Dempsey, LLP

Edwards & Associates, P.A. Law Offices of Steve E. Bullock, P.A. Y3K Holdings, Inc. d/b/a KnoxSeaton

COUNTY DISCLOSURE COUNSEL

Edwards Angell Palmer & Dodge LLP Hunton & Williams LLP Nabors Giblin & Nickerson, P.A.

Rasco, Reininger, Perez, Esquenazi & Vigil, P.L. Law Offices Thomas H. Williams, Jr., P.L. Liebler, Gonzalez & Portuondo, P.A.

Effective May 15, 2010:

COUNTY AUTHORITY BOND COUNSEL

Adorno & Yoss, LLP Akerman Senterfitt Bryant Miller & Olive P.A. Foley & Lardner LLP

General County

Clyne & Associates, P.A. Law Offices of Michael Diaz Manuel Alonso-Poch, P.A. Richard Kuper, P.A.

FINANCIAL ADVISORS

Effective November 2, 2006

Seaport, Solid Waste, Transit and Water & Sewer

Public Financial Management, Inc. First Southwest Co. and

Frasca & Associates, a Joint Venture

Airport

Public Resources Advisor Group, Inc.

Swap Financial Advisors:

(Effective April 5, 2009)

SWAP Financial Group, LLC

BOND CONSULTANTS

(continued)

UNDERWRITERS' POOL

Effective March 31, 2006

STRUCTURE AS OF 9/30/10

DIVISION I:

Ramirez & Co., Inc.
Jackson Securities
M.R. Beal & Company
Estrada Hinojosa & Company, Inc.
Apex Pryor/Rice Financial Products Co.

DIVISION II:

Bank of America Merrill Lynch
Barclays Capital
Citigroup Global Markets, Inc.
Goldman Sachs & Co.
J.P. Morgan
Loop Capital Markets, LLC
Morgan Keegan & Company, Inc.
Morgan Stanley
Raymond James Associates, Inc.
RBC Capital Markets Corporation
Siebert Brandford Shank & Co., LLC
Stifel, Nicolaus & Company, Incorporated
Wells Fargo Securities

UNDERWRITERS' POOL

Effective May 13, 2011

DIVISION I:

Estrada Hinojosa & Company, Inc. Rice Securities, LLC d/b/a Rice Financial Products M.R. Beal & Company Blaylock Robert Van, LLC Cabrera Capital Markets, LLC Jackson Securities, LLC

DIVISION II:

J.P. Morgan Securities LLC
Citigroup Global Markets, Inc
Merrill Lynch, Pierce, Fenner & Smith, Inc.
Raymond James Associates, Inc.
Morgan Stanley & Co., Inc.
Goldman Sachs & Co.
Barclays Capital
Morgan Keegan & Company, Inc.
Wells Fargo Securities
RBC Capital Markets Corporation
Loop Capital Markets, LLC
Siebert Brandford Shank & Co., LLC
Southwest Securities
Jefferies & Company, Inc
Ramirez & Co., Inc.



MIAMI-DADE COUNTY, FLORIDA ANNUAL REPORT TO BONDHOLDERS

FISCAL YEAR 2010

General Obligation Bonds

MIAMI-DADE COUNTY, FLORIDA General Obligations of Miami-Dade County

SECURITY AND SOURCES OF PAYMENT ON GENERAL OBLIGATION BONDS

General Obligation Pledge

General Obligation Bonds are general obligations of the County and are payable from unlimited ad valorem taxes on all taxable real and tangible personal property within the County (excluding exempt property as required by Florida law). The full faith, credit and taxing power of the County are irrevocably pledged for the prompt payment of both principal of and interest on the Bonds as they become due and payable. Pursuant to the Florida Constitution, there is no limit on the amount of ad valorem taxes a county may levy for the payment of General Obligation Bonds.

In a special County-wide election held by the County on November 2, 2004, its voters approved eight general obligation bond questions in the aggregate principal amount of \$2,925,750,000 ("Building Better Communities Bonds"). The Building Better Communities Bonds will be issued to pay a portion of the cost of construction and improving: water, sewer and flood control systems; park and recreational facilities; bridges, public infrastructure and neighborhood improvements; public safety facilities, emergency and health care facilities; public services and outreach facilities; housing for the elderly and families; and cultural, library and multicultural educational facilities, all located within the County. The County anticipates issuing the Building Better Communities Bonds in various series over the next **thirteen (13)** years. As of September 30, 2010, the County has issued \$750,580,000 under the Building Better Communities Program.

MIAMI-DADE COUNTY, FLORIDA **REVENUE CAPACITY**

ACTUAL VALUE AND ASSESSED VALUE OF TAXABLE PROPERTY LAST TEN FISCAL YEARS

(in thousands)

		Real Property		<u>-</u>	Total Actual	Dool Droporty	Exemptions 1			
Fiscal Year Ended Sept 30,	Residential Property	Commercial / Industrial Property	Government / Institutional	Personal Property	and Assessed Value of Taxable Property	Real Property - Amendment 10 Excluded Value ²	Real Property - Other Exemptions	Personal Property	Total Taxable Assessed Value	Total Direct Tax Rate
2001	76,087,033	26,668,298	11,363,847	12,297,090	126,416,268	3,726,657	23,833,488	3,297,721	95,558,402	9.563
2002	85,606,675	28,553,272	12,031,675	12,579,974	138,771,596	6,822,996	24,759,993	3,305,120	103,883,487	9.450
2003	99,013,490	30,575,866	12,772,725	14,081,331	156,443,412	12,130,872	25,879,693	4,420,409	114,012,438	9.409
2004	116,239,333	33,758,008	13,853,198	14,130,977	177,981,516	18,795,770	27,463,005	4,526,608	127,196,133	9.329
2005	139,613,985	38,815,238	15,207,320	14,189,142	207,825,685	28,070,316	30,189,372	4,575,028	144,990,969	9.009
2006	169,866,793	47,406,357	17,847,477	14,623,349	249,743,976	38,586,357	34,190,689	4,624,481	172,342,449	9.120
2007	215,572,532	57,763,162	20,904,964	14,957,659	309,198,317	57,656,531	39,258,084	4,650,725	207,632,977	8.732
2008	258,170,144	64,690,401	23,385,545	15,318,056	361,564,146	74,022,146	43,736,755	4,718,343	239,086,902	7.233
2009 ⁽³⁾	256,121,227	68,075,357	24,094,571	15,983,145	364,274,300	65,907,609	54,811,316	5,719,250	237,836,045	7.461
2010 ⁽⁴⁾	208,920,305	68,756,424	23,299,841	15,855,885	316,832,454	36,979,525	53,112,770	5,483,779	221,256,380	7.412

NOTE: Property in the County is reassessed each year. Property is assessed at actual market value. Tax rates are per \$1,000 of assessed value.

SOURCE: Miami-Dade County Property Appraiser.

⁽¹⁾ Exemptions for real property include: \$25,000 homestead exemption; an additional \$25,000 homestead exemption (excluding School Board taxes) in FY 2009; widows/widowers exemption; governmental exemption; disability/blind age 65 and older exemption: institutional exemption: economic development exemption: and other exemptions as allowed by law.

Amendment 10 was an amendment to the Florida Constitution in 1992 which capped the assessed value of properties with homestead exemption to increases of 3% per year or the Consumer Price Index, whichever is less (193.155, F.S.) (commonly referred to as the "Save Our Homes Provisions").

(3) Total actual and assessed values for FY 2009 were updated to reflect the Final 2008 Tax Roll certified May 2010.

⁽⁴⁾ Total actual and assessed values are estimates based on the First Certified 2009 Tax roll made in October 2009; prior to any adjustments processed by the Value Adjustment Board. The Final Certified Tax Roll for 2009 has not been released as of the date of this report.

Property Tax Levies and Collections Fiscal Years 2001-2010 (in thousands)

					Net Coll	ections	
Fiscal Year Ended Sept. 30	Total County ⁽¹⁾	Total Adjusted ⁽²⁾	Gross Collections Before Discounts	Discounts Allowed	Miami-Dade County	Other Taxing Districts ⁽³⁾	Percent of Tax Roll Collected
2001	11.953	\$1,917,058	\$1,910,147	\$58,638	\$877,618	\$973,891	99.6%
2002	11.915	2,058,787	2,039,313	63,243	943,440	1,032,630	99.1
2003	11.873	2,242,920	2,217,608	69,622	1,029,161	1,118,825	98.9
2004	11.848	2,538,949	2,525,040	78,980	1,145,389	1,300,671	99.5
2005	11.814	2,797,336	2,774,059	88,374	1,274,801	1,401,882	99.2
2006	11.714	3,267,623	3,228,549	108,277	1,494,417	1,625,854	98.8
2007	11.484	3,800,764	3,739,610	109,643	1,744,046	1,885,921	98.4
2008	9.539	3,987,661	3,902,484	105,905	1,669,219	2,127,360	97.9 ⁽⁴⁾
2009	9.741	4,123,839	3,961,175	109,500	1,705,396	2,146,278	96.1 ⁽⁴⁾
2010	9.741	3,797,980	3,617,060	107,043	1,515,464	1,994,553	95.2 ⁽⁴⁾

SOURCE: Miami-Dade County Finance Department, Tax Collector's Division.

¹ Includes the millage levy for County-wide operating expenses, County debt service on voter approved debt, unincorporated area operating expenses, Fire District and the Public Library District rounded three decimal places.

² Includes the County, Miami-Dade County School Board, South Florida Water Management District, Public Library District, and Special Benefit Districts, but excludes the municipalities in the County for which the County collects taxes.

Includes Miami-Dade County School Board, South Florida Water Management District, and Special Benefit Districts, but excludes the municipalities in the County for which the County collects taxes.

The tax collection amounts for Fiscal Years 2008, 2009 and 2010 are inclusive of tax certificate sales. The collection rate is down due to the high number of Value Adjustment Board cases.

Principal Taxpayers for the Fiscal Year Ended September 30, 2010* (in thousands)

	Net Assessed Real and Personal Property <u>Value</u>	% of Total Real & Personal Personal <u>Property Value</u>
Florida Power & Light Company	\$3,141,911	1.42%
BellSouth Telecommunications, Inc.	623,054	0.28
The Graham Companies	369,766	0.17
SDG Dadeland Associates Inc.	341,200	0.15
Aventura Mall Venture	316,800	0.14
200 S. Biscayne TIC I LLC	304,500	0.14
MB Redevelopment	280,000	0.13
Dolphin Mall Assoc. LTD Partnership	259,200	0.12
Teachers Ins and Annu Assoc of Amer	255,054	0.12
Metropolitan Life Insurance Co	<u>231,471</u>	<u>0.10</u>
Total	<u>\$6,122,956</u>	<u>2.77%</u>
Total Net Assessed Real and Personal Property Value	\$221,256,380	<u>100.00%</u>

^{*}Preliminary

SOURCE: Miami-Dade County Property Appraiser.

Bonded Indebtedness, Various Debt Ratios and General Fund Summary

The following tables show the details of the County's general obligation bonds, special obligation bonds, certificates and notes, principal and interest requirements of general obligation and special obligation debt, and significant comparative ratios of debt to population and to the County's tax base.

In addition to the County's existing general obligation bonds, on November 4, 1986, the voters of the County approved the issuance of general obligation bonds in the principal amount of \$131,474,000 to finance capital improvements to the County's Water and Sewer System and to refund previously issued water and sewer system bonds; \$153,513,500 to finance capital improvements to the Port of Miami, which is owned and operated by the County, and to refund previously issued bonds for the Port of Miami; and \$247,500,000 to finance capital improvements to the County's airports and to refund previously issued bonds for the airports. Said general obligation bonds are payable first from revenues of the County's Water and Sewer System, the Port and the County's airports, respectively, and, to the extent such revenues are insufficient, from unlimited ad valorem taxes. Of the amounts approved by the voters, only the general obligation bonds in the amount of \$131,474,000 approved for the water and sewer system have not been issued to date.

General Obligation Bonds Outstanding⁽¹⁾⁽²⁾ as of September 30, 2010

	Issue's	Final Maturity	Original Principal	Amount
Bonds Issued	Dated Date	<u>Date</u>	Amount	Outstanding
Criminal Justice Program:				
Public Improvement Bonds, Series "CC"	10/01/86	10/01/16	\$33,876,000	\$14,671,000
Public Improvement Bonds, Series "DD"	10/01/88	10/01/18	51,124,000	28,055,000
Parks Program:				
General Obligation Bonds, Series 1999	11/01/99	11/01/24	25,615,000	19,045,000
General Obligation Bonds, Series 2001	08/01/01	11/01/26	28,500,000	22,465,000
General Obligation Bonds, Series 2002	12/01/02	11/01/13	11,355,000	2,305,000
General Obligation Bonds, Series 2005	06/09/05	11/01/30	55,700,000	55,700,000
Building Better Communities Program:				
General Obligation Bonds, Series 2005	07/21/05	07/01/35	250,000,000	250,000,000
General Obligation Bonds, Series 2008A	04/30/08	07/01/38	99,600,000	96,175,000
General Obligation Bonds, Series 2008B	12/18/08	07/01/28	146,200,000	139,205,000
General Obligation Bonds, Series 2008B-1	03/19/09	07/01/38	203,800,000	203,080,000
General Obligation Bonds, Series 2010A	02/04/10	07/01/39	<u>50,980,000</u>	<u>50,575,000</u>
Total General Obligation Bonds (1)(2)			<u>\$956,750,000</u>	\$881,276,000

SOURCE: Miami-Dade County Finance Department

⁽¹⁾ Excludes the Seaport General Obligation Refunding Bonds, Series 1996 (the "Series 1996 Bonds") issued in the amount of \$149,950,000 and currently outstanding in the amount of \$121,145,000. The Series 1996 Bonds are being paid by the Seaport Department's Net Revenues. However, to the extent that the Net revenues of the Seaport Department are insufficient to pay debt service on the Series 1996 Bonds, such debt service will be payable from unlimited ad valorem taxes. (See "Seaport General Obligation Refunding Bonds, Series 1996" in the Revenue Bonds Seaport General Obligations section of this Report).

⁽²⁾ Excludes the Aviation Double-Barreled General Obligation Bonds, Series 2010 (the "Series 2010 Bonds") issued in the amount of \$239,755,000, all of which are currently outstanding. The Series 2010 Bonds are first paid by the Aviation Department's "Net Available Airport Revenues". If at any time "Net Available Revenues" are insufficient to pay debt service on the Series 2010 Bonds, debt service will be payable from unlimited ad valorem taxes.

\$956,750,000

Miami-Dade County, Florida

General Obligation Bonds

Criminal Justice Series CC, DD, Parks Series 1999, 2001, 2002 & 2005 and Building Better Communities Series 2005, 2008A, 2008B, 2008B-1 and 2010A Combined Debt Service Schedule

						Percent
						Outstanding
Fiscal Year	Effective				Outstanding	of Total
Ending	Interest			Total Debt	Principal	Bonds
Sept. 30,	Rate	Principal	Interest	Service	Balance	Issued
2011	5.228%	\$ 14,935,000	\$ 46,075,821	\$ 61,010,821	\$ 881,276,000	92.11%
2012	5.229	15,655,000	45,303,970	60,958,970	866,341,000	90.55
2013	5.230	16,075,000	44,488,499	60,563,499	850,686,000	88.91
2014	5.228	16,520,000	43,633,091	60,153,091	834,611,000	87.23
2015	5.223	17,300,000	42,724,962	60,024,962	818,091,000	85.51
2016	5.215	18,225,000	41,761,081	59,986,081	800,791,000	83.70
2017	5.205	19,241,000	40,734,727	59,975,727	782,566,000	81.79
2018	5.206	17,580,000	39,736,733	57,316,733	763,325,000	79.78
2019	5.198	18,545,000	38,761,726	57,306,726	745,745,000	77.95
2020	5.210	23,040,000	37,885,695	60,925,695	727,200,000	76.01
2021	5.211	24,215,000	36,694,120	60,909,120	704,160,000	73.60
2022	5.218	25,425,000	35,481,309	60,906,309	679,945,000	71.07
2023	5.226	26,715,000	34,205,115	60,920,115	654,520,000	68.41
2024	5.234	31,570,000	32,861,815	64,431,815	627,805,000	65.62
2025	5.238	34,970,000	31,227,878	66,197,878	596,235,000	62.32
2026	5.246	36,755,000	29,444,309	66,199,309	561,265,000	58.66
2027	5.242	38,700,000	27,495,346	66,195,346	524,510,000	54.82
2028	5.244	40,715,000	25,475,788	66,190,788	485,810,000	50.78
2029	5.238	42,880,000	23,314,785	66,194,785	445,095,000	46.52
2030	5.262	45,030,000	21,163,972	66,193,972	402,215,000	42.04
2031	5.279	47,340,000	18,854,342	66,194,342	357,185,000	37.33
2032	5.346	49,635,000	16,562,894	66,197,894	309,845,000	32.39
2033	5.370	52,220,000	13,972,531	66,192,531	260,210,000	27.20
2034	5.407	54,945,000	11,246,388	66,191,388	207,990,000	21.74
2035	5.454	57,845,000	8,347,481	66,192,481	153,045,000	16.00
2036	5.563	29,080,000	5,295,881	34,375,881	95,200,000	9.95
2037	5.556	30,705,000	3,673,394	34,378,394	66,120,000	6.91
2038	5.527	32,420,000	1,957,500	34,377,500	35,415,000	3.70
2039	4.750	2,995,000	142,263	3,137,263	2,995,000	0.31
Totals		\$ 881,276,000	\$ 798,523,414	\$ 1,679,799,414		

Ratio of Net General Obligation Bonded Debt to Net Assessed Property Value and Net General Obligation Bonded Debt per Capita Last Ten Fiscal Years

Fiscal Year Ended Sept. 30	•	oulation 000's)	Net Assessed Property Value (000's)	C	Gross General Obligation Bonded Debt (000's)	Less Sinking Fund (000's)	Net General Obligation Bonded Debt (000's)	Net Ob B Del As	atio of General Digation Sonded bt to Net ssessed roperty Value	OI E	Net General oligation Bonded Pebt Per Capita
2000	\$	2,209	\$ 90,895,796	\$	328,426	\$ 23,780	\$ 304,646	(0.0034	\$	137.91
2001		2,283	95,558,403		285,161	20,397	264,764	(0.0028		115.97
2002		2,313	103,883,487		270,986	13,964	257,022	(0.0025		111.12
2003		2,343	114,012,438		247,541	5,454	242,087	(0.0021		103.32
2004		2,372	127,196,133		225,581	4,027	221,554	(0.0017		93.40
2005		2,422	144,990,968		519,126	18,764	500,362	(0.0035		206.59
2006		2,432	172,342,449		507,316	28,845	478,471	(0.0028		196.74
2007		2,468	207,632,977		472,236	25,500	446,735	(0.0022		181.01
2008		2,500	239,086,902		523,596	19,255	504,341	(0.0021		201.74
2009		2,532	237,836,045		843,961	21,734	822,227	(0.0035		324.73
2010*		2,564	221,256,380		881,276	21,783	859,493	(0.0039		335.22

^{*}Preliminary

SOURCES: Miami-Dade County's Department of Planning and Zoning, Property Appraiser and Finance.

General Fund Five Year Summary of Operations and Financial Position and Approved Budget for the Fiscal Year Ending September 30, 2011 (in thousands)

	<u>2006</u>	<u>2007</u>	2008	<u>2009</u>	<u>2010</u>	Approved Budget 2011
REVENUES						
Taxes	\$1,331,654	\$1,519,225	\$1,416,578	\$1,438,456	\$1,308,780	\$1,279,312
Licenses & Permits	94,609	80,857	112,950	106,217	106,366	108,547
Intergovernmental Revenues	227,416	224,229	230,478	204,635	201,001	187,184
Fines & Forfeitures	13,078	14,357	12,066	11,877	14,097	13,517
Charges for Services	265,114	262,538	237,373	233,542	227,143	256,950
Interest Income	25,873	33,957	20,627	9,092	3,295	4,882
Miscellaneous Revenue (1)	<u>59,974</u>	<u>80,925</u>	<u>86,867</u>	<u>87,588</u>	<u>109,588</u>	<u>324,975</u>
Total Revenues	<u>\$2,017,718</u>	<u>\$2,216,088</u>	<u>\$2,116,939</u>	<u>\$2,091,407</u>	<u>\$1,970,270</u>	<u>\$2,175,367</u>
EXPENDITURES						
General Government	\$338,856	\$414,641	\$423,505	\$367,970	\$330,687	\$429,703
Public Safety	850,199	924,446	933,452	916,074	852,139	922,050
Highway & Streets	36,799	42,906	42,025	36,950	34,159	37,095
Health	28,835	26,682	31,653	33,142	28,320	37,965
Physical Environment	73,600	72,270	73,025	71,759	66,810	162,444
Welfare & Social Services	11,139	12,897	13,281	90,047	74,544	74,494
Recreational, Cultural & Educational	101,787	98,107	104,710	99,064	87,911	83,764
Capital Outlay	24,772	39,179	23,518	23,179	20,304	0
Transfers, Net	<u>458,886</u>	<u>542,130</u>	<u>512,786</u>	<u>524,106</u>	<u>475,330</u>	<u>427,852</u>
Total Expenditures	<u>\$1,924,873</u>	<u>\$2,173,258</u>	<u>\$2,157,955</u>	<u>\$2,162,291</u>	\$1,970,204	<u>\$2,175,367</u>
EXCESS (DEFICIENCY) REVENUES						
OVER EXPENDITURES	<u>\$92.845</u>	<u>\$42.829</u>	<u>(\$41.016)</u>	<u>(\$70.884)</u>	<u>\$66</u>	<u>\$0</u>
ASSETS						
Cash & Cash Equivalents	\$48,392	\$123,070	\$45,592	\$34,060	\$53,450	
Investments	111,299	117,703	152,140	155,798	96,811	
Net Accounts & Taxes Receivables	3,744	5,176	11,808	11,827	19,441	
Due from Other Funds	222,661	199,153	156,468	161,488	152,731	
Due from other Governments	51,775	54,325	78,119	45,090	51,769	
Long-term advances receivable	40,000	44,678	72,000	42,380	55,052	
Inventory	19,113	18,463	19,777	21,804	21,901	
Other assets				10,092	94	
Investments-restricted					9,422	
Total Assets	<u>\$496,984</u>	<u>\$562,568</u>	<u>\$535,904</u>	<u>\$482,539</u>	<u>\$460,671</u>	
LIABILITIES						
Accounts Payable & Accrued Exp.	\$85,544	\$92,349	\$102,856	\$98,674	\$101,132	
Due to Other Funds or Other Gov't.	39,210	44,565	35,016	80,920	44,848	
Deferred Taxes or Revenues	<u>2,815</u>	<u>20,766</u>	<u>32,845</u>	<u>6,615</u>	<u>18,198</u>	
Total Liabilities	<u>\$127,569</u>	<u>\$157,680</u>	<u>\$170,717</u>	<u>\$186,209</u>	<u>\$164,178</u>	
FUND EQUITY	0040.000	# 004.054	# 040.404	0005 574	# 000 050	
Reserved Unreserved	\$210,890	\$221,051	\$240,464 124,723	\$205,574 90,756	\$220,050	
	158,525 \$360,415	183,838 \$404,880	124,723 \$265,197		76,443	
Total Fund Equity	\$369,415 \$406,084	\$404,889 \$562,560	\$365,187 \$535,004	\$296,330 \$482,530	\$296,493 \$460,671	
Total Liabilities and Fund Equity	<u>\$496.984</u>	<u>\$562.569</u>	<u>\$535.904</u>	<u>\$482.539</u>	<u>\$460.671</u>	

SOURCE: Miami-Dade County Finance Department.

⁽¹⁾ Included in the Miscellaneous Revenue under the Approved Budget 2011 Fiscal Year column in the table above are all the unencumbered funds carried forward from the prior Fiscal Year available for the appropriation for 2011 expenditures. State law permits counties and municipalities to appropriate 95% of estimated revenues to be collected in the ensuing Fiscal Year plus the excess funds from prior years, as the basis for authorizing levels of expenditures. Excess funds from prior years considered in the budgetary process are not presented as revenues for financial reporting purposes and generally accepted accounting principles.





MIAMI-DADE COUNTY, FLORIDA ANNUAL REPORT TO BONDHOLDERS

FISCAL YEAR 2010

Criminal Justice Program

MIAMI-DADE COUNTY, FLORIDA Public Improvement Bonds General Obligations of Miami-Dade County (Criminal Justice Projects)

SECURITY AND SOURCES OF PAYMENT ON THE BONDS

General Obligation Pledge

The Criminal Justice General Obligation Bonds (the "Bonds") are general obligations of the County and are payable from unlimited ad valorem taxes on all taxable real and tangible personal property within the County (excluding exempt property as required by Florida law). The full faith, credit and taxing power of the County are irrevocably pledged to the prompt payment of both principal of and interest on the Bonds as they become due and payable. Pursuant to the Florida Constitution, there is no limit on the amount of ad valorem taxes a county may levy for the payment of general obligation bonds.

THE CRIMINAL JUSTICE FACILITIES PROGRAM

Purposes

On November 2, 1982, the electorate of the County approved by a 3-2 margin the issuance of General Obligation Public Improvement Bonds, also known as the Criminal Justice Facilities Bond Program, in the maximum amount of \$200,000,000. All of the authorized Bonds have been issued. The funds have been allocated as described below for the following programs:

Corrections - \$26,931,428 for the Turner Guilford Knight 1,000 bed jail next to the Stockade on N.W. 36 Street at N.W. 72 Avenue; \$92,678 to study the feasibility of a new jail in the Civic Center; a \$200,000 renovation of the Civic Center jail's 10th floor; \$27,662,000 toward construction of the Metro West Detention Center, a 2,200 bed jail located on N.W. 41 Street at N.W. 138 Avenue; \$4,083,000 for security control upgrades, \$4,000,000 for a 300 bed capacity expansion and \$1,187,000 for kitchen and laundry upgrades at the Turner Guilford Knight jail; \$3,600,000 for medical facility modifications at the Pretrial Detention Center, the Women's Detention Center and the Turner Guilford Knight jail; \$1,700,000 for a substance abuse offender rehabilitation facility; \$710,000 for a boot camp facility at the existing Stockade; \$1,769,000 to construct the Ward D jail medical facility at Jackson Memorial Hospital; a \$745,000 renovation of the Women's Detention Center; and \$15,164,894 for utility infrastructure and site preparation for future jail facilities at Krome Avenue and S.W. 8 Street.

Law Enforcement - \$28,056,000 for the combined Headquarters and Doral District Police station located at N.W. 25 Street and N.W. 92 Avenue; \$2,123,000 for the Hammocks District station located at S.W. 142 Avenue and S.W. 100 Street; \$4,290,000 for the Police Training Center located at N.W. 58 Street and N.W. 96 Avenue; and \$4,000,000 allocated to construct the new District 9 station on N.W. 27 Avenue north of N.W. 183 Street.

Courts and Court Related - \$6,670,000 for the construction of the North Miami-Dade Justice Center located at 15555 N.E. Biscayne Boulevard; \$8,220,000 toward the renovation of the State's Graham Office Building in the Civic Center for the State Attorney; \$4,700,000 for the renovation of the former Metro Police building housing the Public Defender in the Civic Center; \$3,800,000 for life safety renovations and courtroom remodeling in the Miami-Dade County Courthouse; \$877,000 for renovations in the Juvenile Justice Center at 3300 N.W. 27 Avenue; and \$19,055,000 for life safety renovations and twelve new courtrooms in the Richard E. Gerstein Justice Building located in the Civic Center.

Other Facilities - \$1,660,000 for the Criminal Justice Institute at Miami-Dade Community College; a \$134,000 design study of the Justice Center area in the Civic Center; \$12,000,000 toward the construction of the Medical Examiner's facility located at One Bob Hope Road; \$1,647,000 for the Clerk of the Court's Record Center located at 9350 N. W. 12 Street; \$5,249,000 for construction of the South Miami-Dade Government Center Court Annex; and \$9,674,000 of infrastructure improvements in the Justice Center area including an energy complex to serve all court-related facilities.

The allocations above within project categories were estimates of expected expenditures for each project category. The table below shows the final allocation of bond proceeds within the above project categories.

MIAMI-DADE COUNTY, FLORIDA CRIMINAL JUSTICE BOND PROGRAM ALLOCATION BY SERIES OF BONDS ISSUED AND PROJECTS (in thousands)

Series of		Law	Courts and	Other	
Bonds	Corrections	Enforcement	Court Related	<u>Facilities</u>	<u>Total</u>
Series AA	\$12,500	\$6,350	\$4,000	\$12,150	\$35,000
Series BB	4,840	26,190	1,900	11,070	44,000
Series CC	10,200	0	23,676	0	33,876
Series DD	41,894	1,930	7,000	300	51,124
Series EE	<u>18,405</u>	4,000	<u>13,595</u>	<u>0</u>	36,000
Total	<u>\$87,839</u>	<u>\$38,470</u>	<u>\$50,171</u>	\$23,520	\$200,000

\$85,000,000

Dade County, Florida

Public Improvement Bonds (Criminal Justice Program) Series CC and DD

Combined Debt Service Schedule

Combined Debt Service Schedule O										Percent Outstanding
Fiscal Year Ending Sept. 30,	Effective Interest Rate		Principal		Interest		Total Debt Service		Outstanding Principal Balance	of Total Bonds Issued
2011	7.180%	\$	3,965,000	\$	3,066,678	\$	7,031,678	\$	42,726,000	50.27%
2012	7.120		4,260,000		2,760,078		7,020,078		38,761,000	45.60
2013	7.050		4,575,000		2,430,711		7,005,711		34,501,000	40.59
2014	6.940		4,915,000		2,076,889		6,991,889		29,926,000	35.21
2015	6.780		5,285,000		1,695,786		6,980,786		25,011,000	29.42
2016	6.520		5,675,000		1,285,477		6,960,477		19,726,000	23.21
2017	6.010		6,101,000		844,566		6,945,566		14,051,000	16.53
2018	5.890		3,825,000		467,905		4,292,905		7,950,000	9.35
2019	3.880		4,125,000		159,844		4,284,844		4,125,000	4.85
Totals		\$	42,726,000	\$	14,787,934	\$	57,513,934			



\$33,876,000 Dade County, Florida Public Improvement Bonds (Series CC) General Obligations of Dade County

Dated: October 1, 1986 Final Maturity: 2016

Purpose:

The Series CC Bonds were issued as the third Series of the Criminal Justice Facilities Bond Program approved by the voters of Miami-Dade County on November 2, 1982 to provide financing for criminal justice facilities in the aggregate principal amount of \$200,000,000. The Series CC Bonds were issued pursuant to Resolution Nos. R-1487-82 and R-1483-86.

Security:

The Series CC Bonds are general obligations of the County and are payable from unlimited ad valorem taxes on all taxable real and tangible property within the County (excluding exempt property as required by Florida law). The full faith, credit and taxing power of the County are irrevocably pledged to the payment of principal of and interest on the Series CC Bonds.

Form:

The Series CC Bonds are issuable as fully registered bonds in denominations of \$5,000 or any integral multiples of \$5,000. The interest on the Series CC Bonds is payable semi-annually on April 1 and October 1 of each year, commencing April 1, 1987.

Agents:

Registrar: Wachovia Bank, National Association, Miami, Florida

Successor Registrar:

Effective September 2, 2006: U.S. Bank National Association, St. Paul, MN
Paying Agent: Wachovia Bank, National Association, Miami, Florida

Successor Paying Agent:

Effective September 2, 2006: U.S. Bank National Association, St. Paul, MN Greenberg, Traurig, Askew, Hoffman, Lipoff, Rosen &

Quentel, P.A., Miami, Florida Chapman Cutler, Chicago, Illinois

Insurance Provider: NONE

Underlying Ratings:

Moody's: Aa2 Standard & Poor's: AA-

Call Provisions:

Optional Redemption:

The Series CC Bonds were remarketed on August 26, 1997 as Non-Callable Bonds. The Optional Redemption was removed at that time. THE SERIES CC BONDS ARE NOT SUBJECT TO OPTIONAL REDEMPTION BY THE COUNTY.

Mandatory Redemption:

The Series CC Bonds maturing on October 1, 2011 and October 1, 2016 are subject to mandatory redemption in the principal amounts on October 1 in each of the years set forth in the following schedule at 100% of the principal amount plus interest accrued to the date of redemption, and without premium.

Redemption Dates	Amount
2007	\$ 1,375,000
2008	1,470,000
2009	1,575,000
2010	1,690,000
2011 (Final Maturity-2011 Term)	1,810,000
2012	1,940,000
2013	2,075,000
2014	2,225,000
2015	2,380,000
2016 (Final Maturity-2016 Term)	2,551,000

Projects Funded with Proceeds:

Projects include the design, renovation and construction of the Justice Center Jail, State Attorney's Office/Graham Building, Metro Justice Building, the Public Defender's Office, Miami-Dade Police Headquarters, Juvenile Justice Improvements, and the North Miami-Dade Branch Courts.

Refunded Bonds: NOT APPLICABLE

Refunded Bonds Call Date: NOT APPLICABLE

\$33,876,000 Dade County, Florida Public Improvement Bonds Series CC Debt Service Schedule

Fiscal Year						
Ending		CUSIP	Interest			Total Debt
Sept. 30,	Type	Number	Rate	Principal	Interest	Service
2011	Term 1	233433YZ8	7.125%	\$ 1,690,000	\$ 985,103	\$ 2,675,103
2012	Term 1	233433YZ8	7.125	1,810,000	860,415	2,670,415
2013	Term 2	233433ZE4	7.125	1,940,000	726,821	2,666,821
2014	Term 2	233433ZE4	7.125	2,075,000	583,787	2,658,787
2015	Term 2	233433ZE4	7.125	2,225,000	430,599	2,655,599
2016	Term 2	233433ZE4	7.125	2,380,000	266,546	2,646,546
2017	Term 2	233433ZE4	7.125	2,551,000	90,879	2,641,879
Totals				\$14,671,000	\$ 3,944,150	\$ 18,615,150



\$51,124,000

Dade County, Florida Public Improvement Bonds (Series DD) General Obligations of Dade County

Dated: October 1, 1988 Final Maturity: 2018

Purpose:

The Series DD Bonds were issued as the fourth Series of the Criminal Justice Facilities Bond Program approved by the voters of Miami-Dade County on November 2, 1982 to provide financing for criminal justice facilities in the aggregate principal amount of \$200,000,000. The Series DD Bonds were issued pursuant to Resolution Nos. R-1487-82, R-808-88 and R-1045-88.

Security:

The Series DD Bonds are general obligations of the County and are payable from unlimited ad valorem taxes on all taxable real and tangible property within the County (excluding exempt property as required by Florida law). The full faith, credit and taxing power of the County are irrevocably pledged to the payment of principal of and interest on the Series DD Bonds.

Form:

The Series DD Bonds are issuable as fully registered bonds in denominations of \$5,000 or any integral multiple of \$5,000. The interest on the Series DD Bonds is payable semi-annually on each April 1 and October 1 of each year, commencing April 1, 1989.

Agents:

Registrar: Wachovia Bank, National Association, Miami, Florida

Successor Registrar:

Effective September 2, 2006: U.S. Bank National Association, St. Paul, MN
Paying Agent: Wachovia Bank, National Association, Miami, Florida

Successor Paying Agent:

Effective of September 2, 2006: U.S. Bank National Association, St. Paul, MN

Bond Counsel: Greenberg, Traurig, Askew, Hoffman, Lipoff, Rosen &

Quentel, P.A, Miami, Florida

Ballard, Spahr, Andrews & Ingersoll,

Philadelphia, Pennsylvania

Insurance Provider: Municipal Bond Investors Assurance Corporation

Original Insured Ratings:

Moody's: Aaa Standard & Poor's: AAA

Underlying Ratings:

Moody's: Aa2 Standard & Poor's: AA-

Call Provisions:

Optional Redemption:

The Series DD Bonds were remarketed on August 26, 1997 as Non-Callable Bonds. The Optional Redemption was removed at that time. THE SERIES DD BONDS ARE NOT SUBJECT TO OPTIONAL REDEMPTION BY THE COUNTY.

Mandatory Redemption:

The Series DD Bonds maturing on October 1, 2013 and October 1, 2018 are subject to mandatory redemption in the principal amounts on October 1 in each of the years set forth in the following schedule at 100% of the principal amount plus interest accrued to the date of redemption without premium.

Redemption Dates	Amount
2010	\$ 2,275,000
2011	2,450,000
2012	2,635,000
2013 (Final Maturity-2013 Term)	2,840,000
2014	3,060,000
2015	3,295,000
2016	3,550,000
2017	3,825,000
2018 (Final Maturity-2018 Term)	4,125,000

Projects Funded with Proceeds:

Projects include various stages of design, acquisition, renovation and construction of the Miami-Dade Police Department South District Station, Miami-Dade Courthouse interim renovations, the Judicial Administration Building, the 1,000 Bed Stockade Expansion Program, renovations to existing Stockade, the Justice Center Jail, an addition to the Women's Detention Center, and the financing of the Court Support Program.

Refunded Bonds: NOT APPLICABLE

Refunded Bonds Call Date: NOT APPLICABLE

\$51,124,000

Dade County, Florida Public Improvement Bonds Series DD

Debt Service Schedule

Fiscal Year Ending Sept. 30,	Туре	CUSIP Number	Interest Rate	Principal	Interest	-	Total Debt Service
2011	Term 1	233433G70	7.700%	\$ 2,275,000	\$ 2,081,575	\$	4,356,575
2012	Term 1	233433G70	7.700	2,450,000	1,899,663		4,349,663
2013	Term 1	233433G70	7.700	2,635,000	1,703,890		4,338,890
2014	Term 1	233433G70	7.700	2,840,000	1,493,102		4,333,102
2015	Term 2	233433H46	7.750	3,060,000	1,265,187		4,325,187
2016	Term 2	233433H46	7.750	3,295,000	1,018,931		4,313,931
2017	Term 2	233433H46	7.750	3,550,000	753,687		4,303,687

3,825,000

4,125,000

\$ 28,055,000

467,905

159,844

\$ 10,843,784

4,292,905

4,284,844

38,898,784

7.750

7.750

Term 2

Term 2

233433H46

233433H46

2018

2019

Totals



MIAMI-DADE COUNTY, FLORIDA ANNUAL REPORT TO BONDHOLDERS

FISCAL YEAR 2010

Parks Program

MIAMI-DADE COUNTY, FLORIDA

General Obligations Bonds (Parks Program)

SECURITY AND SOURCES OF PAYMENT ON THE BONDS

General Obligation Pledge

The Parks Program General Obligation Bonds (the "Bonds") are general obligations of the County and are payable from unlimited ad valorem taxes on all taxable real and tangible personal property within the County (excluding exempt property as required by Florida law). The full faith, credit and taxing power of the County are irrevocably pledged to the prompt payment of both principal of and interest on the Bonds as they become due and payable. Pursuant to the Florida Constitution, there is no limit on the amount of ad valorem taxes a county may levy for the payment of general obligation bonds.

THE PARKS PROGRAM

Purposes:

On November 5, 1996, a referendum authorized the issuance of the Bonds in the amount of \$200,000,000 to provide funds to be used to pay for the following projects. As of September 30, 2005, all Bonds have been issued.

- (1) \$37,268,000 to 14 municipalities to be used on 76 specific parks projects;
- (2) \$50,732,000 to be spent in the unincorporated municipal services areas on 33 specific park projects;
- (3) \$77,050,000 to the Park and Recreation Department (the "Department") for development, improvement, restoration, rehabilitation or acquisition of real property for (a) beaches and Biscayne Bay access consisting of eight specific projects; and (b) for regional parks, regional recreation or heritage facilities and natural preserves consisting of 24 specific projects, including four specific projects totaling \$14,000,000 of park development to promote juvenile crime prevention;
- (4) \$9,700,000 to be divided among the incorporated municipalities on a per capita basis;
- (5) \$10,250,000 to the County as its per capita municipal share; and
- (6) \$15,000,000 for challenge grants to public agencies and not-for-profit organizations to be used for (a) land acquisition, construction and development of youth recreation and service facilities (\$7,000,000) and (b) natural areas, recreation and open space land acquisition and development (\$8,000,000).

The Board created the Citizen Oversight Committee (the "Committee"), consisting of 13 members, one appointed from each of the 13 respective County Commission districts pursuant to Ordinance No. 96-115 (the "Bond Referendum"). The chief functions of the Committee are to designate the portions of the Parks Program to be financed from each Series of Bonds and to monitor the application of Bond proceeds to ensure that the proceeds are being spent in accordance with the Bond Referendum.

The Committee has allocated the proceeds of the Bonds to the categories shown in the following chart:

MIAMI-DADE COUNTY, FLORIDA PARKS PROGRAM ALLOCATION BY SERIES OF BONDS ISSUED AND PROJECTS (in thousands)

Numbered Category

_	(1)	(2)	(3)	(4)	(5)	(6)	Total
Authorized:	\$37,268	\$50,732	\$77,050	\$9,700	\$10,250	\$15,000	\$200,000
Bonds Issued							
Series 1997	\$17,618	\$12,900	\$11,297	\$5,519	\$2,666	\$0	\$50,000
Series 1998	7,022	700	2,325	653	300	15,000	26,000
Series 1999	5,597	5,273	10,760	954	3,031	0	25,615
Series 2001	2,909	7,252	15,383	2,363	593	0	28,500
Series 2002	153	1,482	8,777	171	772	0	11,355
Series 2005	3,969	23,125	28,508	40	2,888	0	58,530
Total Issued	\$37,268	\$50,732	\$77,050	\$9,700	\$10,250	\$15,000	\$200,000

NOTE: The Series 2005 Bonds were the sixth and final series of Bonds issued under the Parks Program.

\$121,170,000 Miami-Dade County, Florida General Obligation Bonds (Parks Program) Series 1999, 2001, 2002 & 2005 Combined Debt Service Schedule

						Percent
						Outstanding
Fiscal Year	Effective				Outstanding	of Total
Ending	Interest			Total Debt	Principal	Bonds
Sept. 30,	Rate	Principal	Interest	Service	Balance	Issued
2011	4.746%	\$ 2,590,000	\$ 4,723,207	\$ 7,313,207	\$ 99,515,000	82.13%
2012	4.759	2,665,000	4,612,793	7,277,793	96,925,000	79.99
2013	4.775	2,405,000	4,501,152	6,906,152	94,260,000	77.79
2014	4.783	2,105,000	4,393,166	6,498,166	91,855,000	75.81
2015	4.774	2,105,000	4,284,333	6,389,333	89,750,000	74.07
2016	4.757	2,205,000	4,169,699	6,374,699	87,645,000	72.33
2017	4.738	2,325,000	4,047,956	6,372,956	85,440,000	70.51
2018	4.718	2,450,000	3,921,748	6,371,748	83,115,000	68.59
2019	4.699	2,580,000	3,790,746	6,370,746	80,665,000	66.57
2020	4.676	2,715,000	3,651,102	6,366,102	78,085,000	64.44
2021	4.514	6,850,000	3,402,034	10,252,034	75,370,000	62.20
2022	4.433	7,210,000	3,037,378	10,247,378	68,520,000	56.55
2023	4.353	7,565,000	2,668,621	10,233,621	61,310,000	50.60
2024	4.276	7,930,000	2,298,121	10,228,121	53,745,000	44.36
2025	4.168	8,315,000	1,909,359	10,224,359	45,815,000	37.81
2026	4.107	6,810,000	1,540,040	8,350,040	37,500,000	30.95
2027	3.880	7,160,000	1,190,790	8,350,790	30,690,000	25.33
2028	3.797	5,510,000	893,325	6,403,325	23,530,000	19.42
2029	3.614	5,750,000	651,235	6,401,235	18,020,000	14.87
2030	3.248	6,005,000	398,503	6,403,503	12,270,000	10.13
2031	2.150	6,265,000	134,698	6,399,698	6,265,000	5.17
Totals		\$ 99,515,000	\$ 60,220,006	\$ 159,735,006		



\$25,615,000 Miami-Dade County, Florida General Obligation Bonds (Parks Program) Series 1999

Dated: November 1, 1999 Final Maturity: 2024

Purpose:

The Series 1999 Bonds were issued as a Series of the Parks Bond Program approved by the voters of the County on November 5, 1996 to pay part of the cost of a capital improvement program to improve and acquire, neighborhood and regional parks, beaches, natural areas, and recreation and heritage facilities in the aggregate principal amount of \$200,000,000. The Series 1999 Bonds were issued pursuant to Ordinance No. 96-115, and Resolution Nos. R-1193-97, R-1183-98, R-528-99 and R-1092-99.

Security:

The Series 1999 Bonds are general obligations of the County and are payable from unlimited ad valorem taxes on all taxable real and tangible property within the County (excluding exempt property as required by Florida law). The full faith, credit and taxing power of the County are irrevocably pledged to the payment of principal of and interest on the Series 1999 Bonds.

Form:

The Series 1999 Bonds were issued as fully registered bonds, without coupons and registered in the name of The Depository Trust Company, New York, New York. The Series 1999 Bonds were in bookentry form and issued in denominations of \$5,000 or any integral multiples of \$5,000. The interest on the Series 1999 Bonds is payable semi-annually on May 1 and November 1 of each year, commencing May 1, 2000.

Agents:

Registrar: Wachovia Bank, National Association, Miami, Florida

Successor Registrar:

Effective September 2, 2006: U.S. Bank National Association, St. Paul, MN Wachovia Bank, National Association, Miami, Florida

Successor Paying Agent:

Effective September 2, 2006:Bond Counsel: **U.S. Bank National Association, St. Paul, MN**Squires, Sanders & Dempsey L.L.P., Miami, Florida

McCrary & Mosley, Miami, Florida

Insurance Provider: Financial Guaranty Insurance Company

Original Insured Ratings:

Moody's: Aaa Fitch: AAA

Underlying Ratings:

Moody's: Aa2 Standard & Poor's: AA-Fitch: AA

Call Provisions:

Optional Redemption:

The Series 1999 Bonds maturing on or after November 1, 2010 are subject to redemption prior to maturity, at the option of the County, in whole or in part, on any date, on or after November 1, 2009, in such order of maturity as the County shall select and by lot within any maturity, at the following redemption prices (expressed as a percentage of the principal amounts of the Series 1999 Bonds, or portions of the Series 1999 Bonds being redeemed), plus accrued interest to the date of redemption:

Redemption DatesRedemption PriceNovember 1, 2009 to October 31, 2010101%November 1, 2010 to October 31, 2011100½November 1, 2011 and thereafter100

Mandatory Redemption:

The Series 1999 Term Bonds maturing on November 1, 2024 are subject to mandatory sinking fund redemption, in part by lot at the times and in the amounts set forth below at a redemption price equal to 100% of the principal amount of the Series 1999 Bonds being redeemed, plus accrued interest to the date of redemption and without a premium:

Redemption Dates	
(November 1,)	<u>Amount</u>
2021	\$ 1,540,000
2022	1,625,000
2023	1,720,000
2024 (Final Maturity)	1,820,000

Mandatory Tender for Purchase:

The Series 1999 Bonds are also subject to mandatory tender for purchase, at the option of the County, at the same times and prices as established for optional redemption.

Projects Funded with Proceeds:

The Parks Program consists of the construction or acquisition of: (i) 76 specific municipal park projects; (ii) 33 specific unincorporated parks projects; (iii) 8 specific beach or Biscayne Bay access projects; (iv) 24 regional parks, regional recreation areas, heritage facilities or natural preserves projects (4 of these projects shall be for juvenile crime prevention); (v) non-specific municipal parks projects; (vi) non-specific unincorporated parks projects; and (vii) County-wide challenge grants.

Refunded Bonds: NOT APPLICABLE

Refunded Bonds Call Date: NOT APPLICABLE

\$25,615,000

Miami-Dade County, Florida General Obligation Bonds (Parks Program)

Series 1999

Debt Service Schedule

Fiscal Year Ending		CUSIP	Interest			Total Debt
Sept. 30,	Type	Number	Rate	Principal	Interest	Service
2011	Serial	59333FBM1	5.100%	\$ 850,000	\$ 1,056,718	\$ 1,906,718
2012	Serial	59333FBN9	5.125	890,000	1,012,661	1,902,661
2013	Serial	59333FBP4	5.250	940,000	965,180	1,905,180
2014	Serial	59333FBQ2	5.300	990,000	914,270	1,904,270
2015	Serial	59333FBR0	5.400	1,045,000	859,820	1,904,820
2016	Serial	59333FBS8	5.500	1,100,000	801,355	1,901,355
2017	Serial	59333FBT6	5.500	1,165,000	739,068	1,904,068
2018	Serial	59333FBU3	5.600	1,230,000	672,590	1,902,590
2019	Serial	59333FBV1	5.625	1,300,000	601,588	1,901,588
2020	Serial	59333FBW9	5.750	1,375,000	525,494	1,900,494
2021	Serial	59333FBX7	5.750	1,455,000	444,131	1,899,131
2022	Term	59333FBY5	6.000	1,540,000	356,100	1,896,100
2023	Term	59333FBY5	6.000	1,625,000	261,150	1,886,150
2024	Term	59333FBY5	6.000	1,720,000	160,800	1,880,800
2025	Term	59333FBY5	6.000	 1,820,000	54,600	1,874,600
Totals				\$ 19,045,000	\$ 9,425,525	\$ 28,470,525



\$28,500,000 Miami-Dade County, Florida General Obligation Bonds (Parks Program) Series 2001

Dated: August 1, 2001 Final Maturity: 2026

Purpose:

The Series 2001 Bonds were issued as a Series of the Parks Bond Program approved by the voters of the County on November 5, 1996 to pay part of the cost of a capital improvement program to improve and acquire, neighborhood and regional parks, beaches, natural areas, and recreation and heritage facilities in the aggregate principal amount of \$200,000,000. The Series 2001 Bonds were issued pursuant to Ordinance No. 96-115,and Resolution Nos. R-1193-97, R-1183-98, R-643-01 and R-759-01.

Security:

The Series 2001 Bonds are general obligations of the County and are payable from unlimited ad valorem taxes on all taxable real and tangible property within the County (excluding exempt property as required by Florida law). The full faith, credit and taxing power of the County are irrevocably pledged to the payment of principal of and interest on the Series 2001 Bonds.

Form:

The Series 2001 Bonds were issued as fully registered bonds, without coupons and registered in the name of The Depository Trust Company, New York, New York. The Series 2001 Bonds were in bookentry form and issued in denominations of \$5,000 or any integral multiples of \$5,000. The interest on the Series 2001 Bonds is payable semi-annually on May 1 and November 1 of each year, commencing November 1, 2001.

Agents:

Registrar: JPMorgan Chase Bank, New York, New York

Successor Registrar:

Effective July 1, 2008: The Bank of New York Mellon, New York, New York

Paying Agent: JPMorgan Chase Bank, New York, New York

Successor Paying Agent:

Effective July 1, 2008: The Bank of New York Mellon, New York, New York

Bond Counsel: Greenberg Traurig, P.A. Miami, Florida

Edwards and Carstarphen, Miami, Florida

Insurance Provider: MBIA Insurance Corporation

Original Insured Ratings:

Moody's: Aaa Standard & Poor's: AAA Fitch: AAA

Underlying Ratings:

Moody's: Aa2 Standard & Poor's: AA-Fitch: AA

Call Provisions:

Optional Redemption:

The Series 2001 Bonds maturing prior to November 1, 2012 are not subject to optional redemption. The Series 2001 Bonds maturing on or after November 1, 2012 are subject to redemption prior to maturity, at the option of the County, in whole or in part, on any date, on or after November 1, 2011, in such order of maturity as the County shall select and by lot within any maturity, at a redemption price equal to 100% of the principal amount to be redeemed, plus accrued interest to the date of redemption, and without premium.

Mandatory Tender for Purchase:

The Series 2001 Bonds are also subject to mandatory tender for purchase, at the option of the County, at the same times and prices as established for optional redemption.

Projects Funded with Proceeds:

The Parks Program consists of the construction or acquisition of: (i) 76 specific municipal park projects; (ii) 33 specific unincorporated parks projects; (iii) 8 specific beach or Biscayne Bay access projects; (iv) 24 regional parks, regional recreation areas, heritage facilities or natural preserves projects (4 of these projects shall be for juvenile crime prevention); (v) non-specific municipal parks projects; (vi) non-specific unincorporated parks projects; and (vii) County-wide challenge grants.

Refunded Bonds: NOT APPLICABLE

Refunded Bonds Call Date: NOT APPLICABLE

\$28,500,000 Miami-Dade County, Florida General Obligation Bonds (Parks Program) Series 2001

Debt Service Schedule

Fiscal Year						
Ending		CUSIP	Interest			Total Debt
Sept. 30,	Type	Number	Rate	Principal	Interest	Service
2011	Serial	59333FCJ7	4.100%	\$ 890,000	\$ 1,084,211	\$ 1,974,211
2012	Serial	59333FCK4	4.200	925,000	1,046,541	1,971,541
2013	Serial	59333FCL2	4.375	965,000	1,006,007	1,971,007
2014	Serial	59333FCM0	5.000	1,010,000	959,648	1,969,648
2015	Serial	59333FCN8	5.125	1,060,000	907,235	1,967,235
2016	Serial	59333FCP3	5.250	1,105,000	851,066	1,956,066
2017	Serial	59333FCQ1	5.250	1,160,000	791,610	1,951,610
2018	Serial	59333FCR9	4.800	1,220,000	731,880	1,951,880
2019	Serial	59333FCS7	4.800	1,280,000	671,880	1,951,880
2020	Serial	59333FCT5	4.900	1,340,000	608,330	1,948,330
2021	Serial	59333FCU2	5.000	1,410,000	540,250	1,950,250
2022	Serial	59333FCV0	5.000	1,480,000	468,000	1,948,000
2023	Serial	59333FCW8	5.000	1,555,000	392,125	1,947,125
2024	Serial	59333FCX6	5.000	1,635,000	312,375	1,947,375
2025	Serial	59333FCY4	5.000	1,720,000	228,500	1,948,500
2026	Serial	59333FCZ1	5.000	1,810,000	140,250	1,950,250
2027	Serial	59333FDA5	5.000	 1,900,000	47,500	1,947,500
Totals				\$ 22,465,000	\$ 10,787,408	\$ 33,252,408



\$11,355,000 Miami-Dade County, Florida General Obligation Bonds (Parks Program) Series 2002

Dated: December 1, 2002 Final Maturity: 2013

Purpose:

The Series 2002 Bonds were issued as a Series of the Parks Bond Program approved by the voters of the County on November 5, 1996 to pay part of the cost of a capital improvement program to improve and acquire, neighborhood and regional parks, beaches, natural areas, and recreation and heritage facilities in the aggregate principal amount of \$200,000,000. The Series 2002 Bonds were issued pursuant to Ordinance No. 96-115, and Resolution Nos. R-1193-97, R-1183-98, R-734-02 and R-1307-02.

Security:

The Series 2002 Bonds are general obligations of the County and are payable from unlimited ad valorem taxes on all taxable real and tangible property within the County (excluding exempt property as required by Florida law). The full faith, credit and taxing power of the County are irrevocably pledged to the payment of principal of and interest on the Series 2002 Bonds.

Form:

The Series 2002 Bonds were issued as fully registered bonds, without coupons and registered in the name of The Depository Trust Company, New York, New York. The Series 2002 Bonds were in bookentry form and issued in denominations of \$5,000 or any integral multiples of \$5,000. The interest on the Series 2002 Bonds is payable semi-annually on May 1 and November 1 of each year, commencing May 1, 2003.

Agents:

Registrar: JPMorgan Chase Bank, New York, New York

Successor Registrar:

Effective July 1, 2008: The Bank of New York Mellon, New York, New York

Paying Agent: JPMorgan Chase Bank, New York, New York

Successor Paying Agent:

Effective July 1, 2008: The Bank of New York Mellon, New York, New York

Bond Counsel: Holland and Knight LLP, Miami, Florida

Law Offices of Steve E. Bullock, P.A., Miami, Florida

Insurance Provider: MBIA Insurance Corporation

Original Insured Ratings:

Moody's: Aaa Fitch: AAA

Underlying Ratings:

Moody's: Aa2 Standard & Poor's: AA-Fitch: AA

Call Provisions:

Optional Redemption:

The Series 2002 Bonds are not subject to redemption or purchase by the County prior to maturity.

Projects Funded with Proceeds:

The Parks Program consists of the construction or acquisition of: (i) 76 specific municipal park projects; (ii) 33 specific unincorporated parks projects; (iii) 8 specific beach or Biscayne Bay access projects; (iv) 24 regional parks, regional recreation areas, heritage facilities or natural preserves projects (4 of these projects shall be for juvenile crime prevention); (v) non-specific municipal parks projects; (vi) non-specific unincorporated parks projects; and (vii) County-wide challenge grants.

Refunded Bonds: NOT APPLICABLE

Refunded Bonds Call Date: NOT APPLICABLE

\$11,355,000

Miami-Dade County, Florida General Obligation Bonds (Parks Program) Series 2002

Debt Service Schedule

Fiscal Year

Ending Sept. 30,	Type	CUSIP Number	Interest Rate	Principal	Interest	٦	Total Debt Service
<u> 56</u> pt. 50,	турс	Number	Nate	i illicipai	micresi		
2011	Serial	59333FDJ6	3.250%	\$ 850,000	\$ 65,000	\$	915,000
2012	Serial	59333FDK3	3.500	850,000	36,313		886,313
2013	Serial	59333FDL1	3.500	500,000	12,687		512,687
2014	Serial	59333FDM9	3.750	105,000	1,970		106,970
Totals				\$ 2,305,000	\$ 115,970	\$	2,420,970



\$55,700,000 Miami-Dade County, Florida General Obligation Bonds (Parks Program) Series 2005

Dated: June 9, 2005 Final Maturity: 2030

Purpose:

The Series 2005 Bonds were issued as the sixth and final Series of the Parks Bond Program approved by the voters of the County on November 5, 1996 to pay part of the cost of a capital improvement program to improve and acquire, neighborhood and regional parks, beaches, natural areas, and recreation and heritage facilities in the aggregate principal amount of \$200,000,000. The Series 2005 Bonds were issued pursuant to Ordinance Nos. 96-115 and 03-139 and Resolution Nos. R-1193-97, R-1183-98 and R-479-05.

Security:

The Series 2005 Bonds are general obligations of the County and are payable from unlimited ad valorem taxes on all taxable real and tangible property within the County (excluding exempt property as required by Florida law). The full faith, credit and taxing power of the County are irrevocably pledged to the payment of principal of and interest on the Series 2005 Bonds.

Form:

The Series 2005 Bonds were issued as fully registered bonds, in the name of The Depository Trust Company, New York, New York. The Series 2005 Bonds were issued in book-entry form and issued in denominations of \$5,000 and any integral multiples of \$5,000. The interest on the Series 2005 Bonds is payable semi-annually on May 1 and November 1 of each year, commencing November 1, 2005.

Agents:

Registrar: Deutsche Bank Trust Company Americas, N.A.,

New York, New York

Paying Agent: Deutsche Bank Trust Company Americas, N.A.,

New York, New York

Bond Counsel: Holland & Knight LLP, Miami, Florida

Law Offices of Steve E. Bullock, P.A., Miami, Florida

Disclosure Counsel: Hogan & Hartson L.L.P., Miami, Florida

McGhee & Associates, Miami, Florida

Law Office of Jose A. Villalobos, P.A., Miami, Florida

Insurance Provider: MBIA Insurance Corporation

Original Insured Ratings:

Moody's: Aaa Standard & Poor's: AAA

Underlying Ratings:

Moody's: Aa2 Standard & Poor's: AA-

Call Provisions:

Optional Redemption:

The Series 2005 Bonds are subject to optional redemption prior to maturity by the County, in whole or in part on any date on or after November 1, 2015, in such order of maturity as the County shall select and by lot within a maturity, at a redemption price equal to 100% of the principal amount of the Series 2005 Bonds to be redeemed plus accrued interest to the date of redemption and without premium.

Mandatory Redemption:

The 2005 Bonds maturing on November 1, 2030 are subject to mandatory sinking fund redemption, in part prior to maturity by lot, and will be redeemed on November 1, at redemption prices equal to the principal amount to be redeemed plus interest accrued to the redemption date as set forth in the years below:

Redemption Dates

(November 1)	<u>Amount</u>
2027	\$5,510,000
2028	5,750,000
2029	6,005,000
2030 (Final Maturity)	6,265,000

Projects Funded with Proceeds:

The Parks Program consists of the construction or acquisition of: (i) 76 specific municipal park projects; (ii) 33 specific unincorporated parks projects; (iii) 8 specific beach or Biscayne Bay access projects; (iv) 24 regional parks, regional recreation areas, heritage facilities or natural preserves projects (4 of these shall be for juvenile crime prevention); (v) non-specific municipal parks projects; (vi) non-specific unincorporated parks projects; and (vii) County-wide challenge grants.

Refunded Bonds: NOT APPLICABLE

Refunded Bonds Call Date: NOT APPLICABLE

\$55,700,000 Miami-Dade County, Florida General Obligation Bonds (Parks Program) Series 2005 Debt Service Schedule

Fiscal Year						
Ending		CUSIP	Interest			Total Debt
Sept. 30,	Type	Number	Rate	Principal	Interest	Service
2011					\$ 2,517,278	\$ 2,517,278
2012					2,517,278	2,517,278
2013					2,517,278	2,517,278
2014					2,517,278	2,517,278
2015					2,517,278	2,517,278
2016					2,517,278	2,517,278
2017					2,517,278	2,517,278
2018					2,517,278	2,517,278
2019					2,517,278	2,517,278
2020					2,517,278	2,517,278
2021	Serial	59333FDN7	5.000%	\$ 3,985,000	2,417,653	6,402,653
2022	Serial	59333FDP2	5.000	4,190,000	2,213,278	6,403,278
2023	Serial	59333FNQ0	4.250	4,385,000	2,015,346	6,400,346
2024	Serial	59333FDR8	4.250	4,575,000	1,824,946	6,399,946
2025	Serial	59333FDS6	4.250	4,775,000	1,626,259	6,401,259
2026	Serial	59333FDT4	5.000	5,000,000	1,399,790	6,399,790
2027	Serial	59333FDU1	5.000	5,260,000	1,143,290	6,403,290
2028	Term	59333FDY3	4.300	5,510,000	893,325	6,403,325
2029	Term	59333FDY3	4.300	5,750,000	651,235	6,401,235
2030	Term	59333FDY3	4.300	6,005,000	398,503	6,403,503
2031	Term	59333FDY3	4.300	6,265,000	134,698	6,399,698
Totals				\$ 55,700,000	\$ 39,891,103	\$ 95,591,103



MIAMI-DADE COUNTY, FLORIDA ANNUAL REPORT TO BONDHOLDERS

FISCAL YEAR 2010

Building Better Communities Program

MIAMI-DADE COUNTY, FLORIDA General Obligation Bonds (Building Better Communities Program)

SECURITY AND SOURCES OF PAYMENT OF THE BONDS

General Obligation Pledge

The Building Better Communities Bonds (the "Bonds") are general obligations of the County and are payable from unlimited ad valorem taxes on all taxable real and tangible personal property within the county (excluding exempt property as required by Florida law). The full faith, credit and taxing power of the County are irrevocably pledged to the prompt payment of both principal and interest on the Bonds as they become due and payable. Pursuant to the Florida Constitution, there is no limit on the amount of ad valorem taxes a county may levy for the payment of general obligation bonds.

THE BUILDING BETTER COMMUNITIES PROGRAM (BBC Program)

Purposes:

On November 2, 2004, a special County-wide election was held by the County. Its voters approved eight general obligation bond questions in the aggregate principal amount of \$2,925,750,000 to provide funds to be used to pay for the following projects all located within the County. The County anticipates issuing the Bonds in various series over the next thirteen (13) years. As of September 30, 2010, \$750,580,000 of Bonds has been issued.

- (1) \$378,183,000 to construct and improve water, sewer and flood control systems within the County;
- (2) \$680,258,000 to construct and improve park and recreational facilities within the County;
- (3) \$352,182,000 to construct and improve bridges, public infrastructure and neighborhood improvements within the County;
- (4) \$341,087,000 to construct and improve public safety facilities within the County;
- (5) \$171,281,000 to construct and improve emergency and healthcare facilities within the County:
- (6) \$255,070,000 to construct and improve public services and outreach facilities within the County;
- (7) \$194,997,000 to construct and improve housing for the elderly and families within the County; and
- (8) \$552,692,000 to construct and improve cultural, library and multicultural educational facilities within the County.

On April 5, 2005, the Board created, under the provisions of Ordinance No. 05-70, the Building Better Communities Citizens' Advisory Committee (the "Committee") consisting of 13 members appointed from the 13 respective County Commission Districts, three (3) members appointed by the Mayor and five (5) at-large members selected by the County Manager. The Committee has no oversight or veto authority with respect to the BBC Program. The primary function of the Committee is to offer advice to the Mayor, the Board and the County Manager from time to time, on the progress and status of the Building Better Communities Program.

MIAMI-DADE COUNTY, FLORIDA BUILDING BETTER COMMUNITIES BOND PROGRAM ALLOCATION BY SERIES OF BONDS ISSUED AND PROJECTS (in thousands)

Numbered Category

itamboroa oatogory									
(1)	(2)	(3)	(4)	(5)	(6)	(7)	(8)		Total
\$ 378,183	\$ 680,258	\$ 352,182	\$ 341,087	\$ 171,281	\$ 255,070	\$ 194,997	\$ 552,692	\$	2,925,750
62,135	67,890	27,165	24,137	6,327	17,391	15,685	29,270		250,000
		99,600							99,600
46,013	96,165	46,651	20,636	36,934	27,644	11,355	64,602		350,000
	50,980								50,980
									750,580
\$ 270.035	\$ 465 223	\$ 178.766	\$ 296 314	\$ 128 020	\$ 210.035	\$ 167 957	\$ 458.820	\$	2,175,170
	\$ 378,183 62,135	\$ 378,183 \$ 680,258 62,135 67,890 46,013 96,165 50,980	\$ 378,183 \$ 680,258 \$ 352,182 62,135 67,890 27,165 99,600 46,013 96,165 46,651 50,980	(1) (2) (3) (4) \$ 378,183 \$ 680,258 \$ 352,182 \$ 341,087 62,135 67,890 27,165 24,137 99,600 46,013 96,165 46,651 20,636 50,980 50,980	(1) (2) (3) (4) (5) \$ 378,183 \$ 680,258 \$ 352,182 \$ 341,087 \$ 171,281 62,135 67,890 27,165 24,137 6,327 99,600 46,013 96,165 46,651 20,636 36,934 50,980	(1) (2) (3) (4) (5) (6) \$ 378,183 \$ 680,258 \$ 352,182 \$ 341,087 \$ 171,281 \$ 255,070 62,135 67,890 27,165 24,137 6,327 17,391 99,600 46,013 96,165 46,651 20,636 36,934 27,644 50,980	(1) (2) (3) (4) (5) (6) (7) \$ 378,183 \$ 680,258 \$ 352,182 \$ 341,087 \$ 171,281 \$ 255,070 \$ 194,997 62,135 67,890 27,165 24,137 6,327 17,391 15,685 99,600 46,013 96,165 46,651 20,636 36,934 27,644 11,355 50,980 50,980	(1) (2) (3) (4) (5) (6) (7) (8) \$ 378,183 \$ 680,258 \$ 352,182 \$ 341,087 \$ 171,281 \$ 255,070 \$ 194,997 \$ 552,692 62,135 67,890 27,165 24,137 6,327 17,391 15,685 29,270 99,600 46,013 96,165 46,651 20,636 36,934 27,644 11,355 64,602 50,980 50,980 64,602 <	(1) (2) (3) (4) (5) (6) (7) (8) \$ 378,183 \$ 680,258 \$ 352,182 \$ 341,087 \$ 171,281 \$ 255,070 \$ 194,997 \$ 552,692 \$ 62,135 67,890 27,165 24,137 6,327 17,391 15,685 29,270 99,600 46,013 96,165 46,651 20,636 36,934 27,644 11,355 64,602 50,980 50

Definition to Projects:

- 1. Water, Sewer and Flood Control
- 2. Park and Recreational Facilities
- 3. Bridges, Public Infrastructure and Neighborhood Improvements
- 4. Public Safety Facilities
- 5. Emergency and Health Care Facilities
- 6. Public Service Outreach Facilities
- 7. Housing for the Elderly
- 8. Cultural Library and Multicultural Educational Facilities

*The County's issuance of the Series 2008B and 2008B-1 Bonds is part of an authorized plan of finance providing for the issuance of \$350 million in bonds for the Building Better Communities Program. In response to market conditions, the County broke the authorized issuance into tranches, with the Series 2008B Bonds being the first such tranche issued in the amount \$146,200,000 and the Series 2008B-1 Bonds being the final tranche issued in the amount of \$203,800,000 for a total of \$350,000,000.

\$750,580,000

Miami-Dade County, Florida

General Obligation Bonds (Building Better Communities Program) Series 2005, 2008A, 2008B, 2008B-1 & 2010A

Combined Debt Service Schedule

						Percentage			
Figure Vers	Effective.							O t = t =!!	Outstanding
Fiscal Year	Effective					Total Debt		Outstanding	of Total Bonds
Ending Sept. 30,	Interest Rate	Principal		Interest		Service		Principal Balance	Issued
2011	5.181%	\$ 8,380,000	\$	38,285,936	\$	46,665,936	\$	739,035,000	98.46%
		. , ,	Ф	, ,	Ф		Ф		
2012	5.191	8,730,000		37,931,099		46,661,099		730,655,000	97.35
2013	5.202	9,095,000		37,556,636		46,651,636		721,925,000	96.18
2014	5.213	9,500,000		37,163,036		46,663,036		712,830,000	94.97
2015	5.224	9,910,000		36,744,843		46,654,843		703,330,000	93.70
2016	5.236	10,345,000		36,305,905		46,650,905		693,420,000	92.38
2017	5.247	10,815,000		35,842,205		46,657,205		683,075,000	91.01
2018	5.258	11,305,000		35,347,080		46,652,080		672,260,000	89.57
2019	5.267	11,840,000		34,811,136		46,651,136		660,955,000	88.06
2020	5.274	20,325,000		34,234,593		54,559,593		649,115,000	86.48
2021	5.295	17,365,000		33,292,086		50,657,086		628,790,000	83.77
2022	5.306	18,215,000		32,443,931		50,658,931		611,425,000	81.46
2023	5.316	19,150,000		31,536,494		50,686,494		593,210,000	79.03
2024	5.324	23,640,000		30,563,694		54,203,694		574,060,000	76.48
2025	5.327	26,655,000		29,318,519		55,973,519		550,420,000	73.33
2026	5.328	29,945,000		27,904,269		57,849,269		523,765,000	69.78
2027	5.327	31,540,000		26,304,556		57,844,556		493,820,000	65.79
2028	5.318	35,205,000		24,582,463		59,787,463		462,280,000	61.59
2029	5.307	37,130,000		22,663,550		59,793,550		427,075,000	56.90
2030	5.325	39,025,000		20,765,469		59,790,469		389,945,000	51.95
2031	5.334	41,075,000		18,719,644		59,794,644		350,920,000	46.75
2032	5.346	49,635,000		16,562,894		66,197,894		309,845,000	41.28
2033	5.370	52,220,000		13,972,531		66,192,531		260,210,000	34.67
2034	5.407	54,945,000		11,246,388		66,191,388		207,990,000	27.71
2035	5.454	57,845,000		8,347,481		66,192,481		153,045,000	20.39
2036	5.563	29,080,000		5,295,881		34,375,881		95,200,000	12.68
2037	5.556	30,705,000		3,673,394		34,378,394		66,120,000	8.81
2038	5.527	32,420,000		1,957,500		34,377,500		35,415,000	4.72
2039	4.750	2,995,000		142,263		3,137,263		2,995,000	0.40
Totals		\$ 739,035,000	\$	723,515,474	\$ 1	,462,550,474			



\$250,000,000

Miami-Dade County, Florida General Obligation Bonds (Building Better Communities Program) Series 2005

Dated: July 21, 2005 Final Maturity: 2035

Purpose:

The Series 2005 Bonds were issued as the initial Series of the Building Better Communities Program approved by voters on November 2, 2004 to pay a portion of the cost to construct and improve water, sewer and flood control systems, park and recreational facilities, bridges, public infrastructure and neighborhood improvements, public safety facilities, emergency and healthcare facilities, public services and outreach facilities, housing for the elderly and families, and cultural, library and multicultural educational facilities located within the County and the cost of issuance. The Series 2005 Bonds were issued pursuant to Resolution Nos. R-912-04, R-913-04, R-914-04, R-915-04, R-916-04, R-917-04, R-918-04, R-919-04, R-576-05, and R-577-05 and Ordinance No. 05-47.

Security:

The Series 2005 Bonds are general obligations of the County and are payable from unlimited ad valorem taxes on all taxable real and tangible property within the County (excluding exempt property as required by Florida law). The full faith, credit and taxing power of the County are irrevocably pledged to the payment of principal of and interest on the Series 2005 Bonds.

Form:

The Series 2005 Bonds were issued as fully registered bonds, in the name of The Depository Trust Company, New York, New York. The Series 2005 Bonds were issued in book-entry form and issued in denominations of \$5,000 and any integral multiples of \$5,000. The interest on the Series 2005 Bonds is payable semi-annually on January 1 and July 1 of each year, commencing January 1, 2006.

Agents:

Registrar: JPMorgan Chase Bank, New York, New York

Successor Registrar:

Effective July 1, 2008: The Bank of New York Mellon, New York, New York

Paying Agent: JPMorgan Chase Bank, New York, New York

Successor Paying Agent:

Effective July 1, 2008: The Bank of New York Mellon, New York, New York

Bond Counsel: Holland & Knight LLP, Miami, Florida

Law Offices of Steve E. Bullock, P.A., Miami, Florida

Disclosure Counsel: Hogan & Hartson L.L.P., Miami, Florida McGhee & Associates, Miami, Florida

Law Office Jose A. Villalobos, P.A., Miami, Florida

Insurance Provider: Financial Guaranty Insurance Corporation

Original Insured Ratings:

Moody's: Aaa Standard & Poor's: AAA Fitch: AAA

Underlying Ratings:

Moody's: Aa2 Standard & Poor's: AA-Fitch: AA

Call Provisions:

Optional Redemption:

The Series 2005 Bonds are subject to optional redemption prior to maturity by the County, in whole or in part on any date on or after July 1, 2015, in such order of maturity as the County shall select and by lot

within a maturity, at a redemption price equal to 100% of the principal amount of the Series 2005 Bonds to be redeemed plus accrued interest to the date of redemption and without premium.

Mandatory Redemption:

The 2005 Bonds maturing on July 1, 2033 are subject to mandatory sinking fund redemption, in part prior to maturity by lot, and will be redeemed on July 1, in the years set forth below, at a redemption price equal to the principal amount of the Series 2005 Bonds called for redemption plus interest accrued to the redemption date.

Redemption Dates (July 1)	<u>Amount</u>
2032	\$26,180,000
2033 (Final Maturity)	27,485,000

The Series 2005 Bonds maturing on July 1, 2035 are subject to mandatory sinking fund redemption, in part prior to maturity by lot, and will be redeemed on July 1, in the years set forth below, at a redemption price equal to the principal amount of the Series 2005 Bonds called for redemption plus interest accrued to the redemption date.

Redemption Dates (July 1)	<u>Amount</u>
2034	\$28,860,000
2035 (Final Maturity)	30,305,000

Projects Funded with Proceeds:

The Building Better Communities Program consists of the construction and improvement of: (i) water, sewer and flood control systems; (ii) park and recreational facilities; (iii) bridges, public infrastructure and neighborhood improvements; (iv) public safety facilities; (v) emergency and healthcare facilities; (vi) public services and outreach facilities; (vii) housing for the elderly and families; and (viii) cultural, library and multicultural educational facilities.

Refunded Bonds: NOT APPLICABLE

Refunded Bonds Call Date: NOT APPLICABLE

\$250,000,000 Miami-Dade County, Florida General Obligation Bonds (Building Better Communities Program)

Series 2005 Debt Service Schedule

Fiscal Year		_		••••					
Ending		CUSIP	Interest						Total Debt
Sept. 30,	Туре	Number	Rate		Principal		Interest		Service
2011	- 7 -		110.00			\$	12,291,563	\$	12,291,563
2012						•	12,291,563	•	12,291,563
2013							12,291,563		12,291,563
2014							12,291,563		12,291,563
2015							12,291,563		12,291,563
2016							12,291,563		12,291,563
2017							12,291,563		12,291,563
2018							12,291,563		12,291,563
2019							12,291,563		12,291,563
2020	Serial	59333FEB2	4.000%	\$	7,905,000		12,291,563		20,196,563
2021	Serial	59333FEC0	4.000		4,330,000		11,975,363		16,305,363
2022	Serial	59333FED8	4.000		4,505,000		11,802,163		16,307,163
2023	Serial	59333FEE6	4.125		4,690,000		11,621,963		16,311,963
2024	Serial	59333FEF3	5.000		8,400,000		11,428,500		19,828,500
2025	Serial	59333FEG1	5.000		10,585,000		11,008,500		21,593,500
2026	Serial	59333FEH9	5.000		12,990,000		10,479,250		23,469,250
2027	Serial	59333FEJ5	5.000		13,640,000		9,829,750		23,469,750
2028	Serial	59333FEK2	5.000		16,270,000		9,147,750		25,417,750
2029	Serial	59333FEL0	5.000		17,085,000		8,334,250		25,419,250
2030	Serial	59333FEM8	5.000		17,935,000		7,480,000		25,415,000
2030	Serial	59333FEN6	5.000		18,835,000		6,583,250		25,418,250
2031	Term 1	59333FEP1	5.000		26,180,000		5,641,500		31,821,500
2031	Term 1	59333FEP1	5.000		27,485,000		4,332,500		31,817,500
2032	Term 2	59333FEQ9	5.000		28,860,000		2,958,250		31,818,250
2032	Term 2	59333FEQ9	5.000		30,305,000		1,515,250		31,820,250
Totals				\$	250,000,000	\$	247,053,863	\$	497,053,863



\$99,600,000 Miami-Dade County, Florida

General Obligation Bonds (Building Better Communities Program) Series 2008A

Dated: April 30, 2008 Final Maturity: 2038

Purpose:

The Series 2008A Bonds were issued as the second Series of the Building Better Communities Program approved by the voters on November 2, 2004 to pay a portion of the cost to construct and improve water, sewer and flood control systems, park and recreational facilities, bridges, public infrastructure and neighborhood improvements, public safety facilities, emergency and healthcare facilities, public services and outreach facilities, housing for the elderly and families, and cultural, library and multicultural educational facilities located within the County and the cost of issuance. The Series 2008A Bonds were issued pursuant to Resolution Nos. R-914-04, R-576-05, R-395-08 and Ordinance No. 05-47 to pay a portion of the cost to construct tunnels and related improvements designed to increase access to the Port of Miami.

Security:

The Series 2008A are general obligations of the County and are payable from unlimited ad valorem taxes on all taxable real and tangible property within the County (excluding exempt property as required by Florida law). The full faith, credit and taxing power of the County are irrevocably pledged to the payment of principal of and interest on the Series 2008A Bonds.

Form:

The Series 2008A Bonds were issued as fully registered bonds, in the name of The Depository Trust Company, New York, New York. The Series 2008A Bonds were issued in book-entry form and issued in denominations of \$5,000 and any integral multiples of \$5,000. The interest on the Series 2008A Bonds is payable semi-annually on January 1 and July 1 of each year, commencing July 1, 2008.

Agents:

Registrar: Regions Bank, Jacksonville, Florida Paying Agent: Regions Bank, Jacksonville, Florida Bond Counsel: Holland & Knight LLP, Miami, Florida

The Law Offices of Steve E. Bullock, P.A., Miami, Florida

Insurance Provider: Assured Guaranty

Original Insured Ratings:

Moody's: Aaa Standard & Poor's: AAA

Underlying Ratings:

Moody's: Aa2 Standard & Poor's: AA-

Call Provisions:

Optional Redemption:

The Series 2008A Bonds are subject to optional redemption prior to maturity by the County, in whole or in part on any date on or after July 1, 2019, in such order of maturity as the County shall select and by lot within a maturity, at a redemption price equal to 100% of the principal amount of the Series 2008A Bonds to be redeemed plus accrued interest to the date of redemption and without premium.

Mandatory Redemption:

The Series 2008A Bonds maturing on July 1, 2026 are subject to mandatory sinking fund redemption, in part prior to maturity by lot, and will be redeemed on July 1, at redemption price equal to the principal amount to be redeemed plus interest accrued to the redemption date as set forth in the years below:

Redemption Dates (July 1)	<u>Amount</u>
2023	\$ 2,960,000
2024	3,095,000
2025	3,235,000
2026 (Final Maturity)	3,380,000
2027	3,530,000
2028	3,705,000
2029	3,890,000
2030 (Final Maturity)	4,085,000
2031	4,290,000
2032	4,505,000
2033	4,730,000
2034	4,965,000
2035	5,215,000
2036	5,475,000
2037	5,750,000
2038 (Final Maturity)	6,040,000

Projects Funded with Proceeds:

Proceeds from the Series 2008A Bonds were used as a contribution towards the County's obligation to pay a portion of the cost to construct tunnels and related improvements designed to increase access to the Port of Miami.

Refunded Bonds: NOT APPLICABLE

Refunded Bonds Call Date: NOT APPLICABLE

\$99,600,000

Miami-Dade County, Florida General Obligation Bonds

(Building Better Communities Program)

Series 2008A

Debt Service Schedule

Fiscal Year						
Ending		CUSIP	Interest			Total Debt
Sept. 30,	Type	Number	Rate	Principal	Interest	Service
2011	Serial	59333FFJ4	4.000%	\$ 1,815,000	\$ 4,525,250	\$ 6,340,250
2012	Serial	59333FFK1	4.000	1,885,000	4,452,650	6,337,650
2013	Serial	59333FFL9	4.000	1,960,000	4,377,250	6,337,250
2014	Serial	59333FFM7	4.000	2,040,000	4,298,850	6,338,850
2015	Serial	59333FFN5	4.000	2,120,000	4,217,250	6,337,250
2016	Serial	59333FFP0	4.000	2,205,000	4,132,450	6,337,450
2017	Serial	59333FFQ8	4.000	2,295,000	4,044,250	6,339,250
2018	Serial	59333FFR6	4.000	2,385,000	3,952,450	6,337,450
2019	Serial	59333FFS4	4.500	2,480,000	3,857,050	6,337,050
2020	Serial	59333FFT2	4.500	2,595,000	3,745,450	6,340,450
2021	Serial	59333FFU9	4.500	2,710,000	3,628,675	6,338,675
2022	Serial	59333FFV7	4.500	2,835,000	3,506,725	6,341,725
2023	Term 1	59333FFW5	4.500	2,960,000	3,379,150	6,339,150
2024	Term 1	59333FFW5	4.500	3,095,000	3,245,950	6,340,950
2025	Term 1	59333FFW5	4.500	3,235,000	3,106,675	6,341,675
2026	Term 1	59333FFW5	4.500	3,380,000	2,961,100	6,341,100
2027	Term 2	59333FFX3	5.000	3,530,000	2,809,000	6,339,000
2028	Term 2	59333FFX3	5.000	3,705,000	2,632,500	6,337,500
2029	Term 2	59333FFX3	5.000	3,890,000	2,447,250	6,337,250
2030	Term 2	59333FFX3	5.000	4,085,000	2,252,750	6,337,750
2031	Term 3	59333FFY1	5.000	4,290,000	2,048,500	6,338,500
2032	Term 3	59333FFY1	5.000	4,505,000	1,834,000	6,339,000
2033	Term 3	59333FFY1	5.000	4,730,000	1,608,750	6,338,750
2034	Term 3	59333FFY1	5.000	4,965,000	1,372,250	6,337,250
2035	Term 3	59333FFY1	5.000	5,215,000	1,124,000	6,339,000
2036	Term 3	59333FFY1	5.000	5,475,000	863,250	6,338,250
2037	Term 3	59333FFY1	5.000	5,750,000	589,500	6,339,500
2038	Term 3	59333FFY1	5.000	6,040,000	302,000	6,342,000
Totals				\$ 96,175,000	\$ 81,314,925	\$ 177,489,925



\$146,200,000 Miami-Dade County, Florida General Obligation Bonds (Building Better Communities Program) Series 2008B

Dated: December 18, 2008 Final Maturity: 2028

Purpose:

The Series 2008B Bonds were issued as a Series of the Building Better Communities Program approved by the voters on November 2, 2004 to pay a portion of the cost to construct and improve water, sewer and flood control systems, park and recreational facilities, bridges, public infrastructure and neighborhood improvements, public safety facilities, emergency and healthcare facilities, public services and outreach facilities, housing for the elderly and families, and cultural, library and multicultural educational facilities located within the County and the cost of issuance. The Series 2008B Bonds were issued pursuant to Resolution Nos. R-912-04, R-913-04, R-914-04, R-915-04, R-916-04, R-917-04, R-918-04, R-919-04, R-576-05. R-853-08, and R-1154-08 and Ordinance No. 05-47.

Security:

The Series 2008B Bonds are general obligations of the County and are payable from unlimited ad valorem taxes on all taxable real and tangible property within the County (excluding exempt property as required by Florida law). The full faith, credit and taxing power of the County are irrevocably pledged to the payment of principal of and interest on the Series 2008B Bonds.

Form:

The Series 2008B Bonds were issued as fully registered bonds, in the name of The Depository Trust Company, New York, New York. The Series 2008B Bonds were issued in book-entry form and issued in denominations of \$5,000 and any integral multiples of \$5,000. The interest on the Series 2008B Bonds is payable semi-annually on January 1 and July 1 of each year, commencing July 1, 2009.

Agents:

Registrar: Regions Bank, Jacksonville, Florida Paying Agent: Regions Bank, Jacksonville, Florida Bond Counsel: Greenberg Traurig, Miami, Florida

Edwards & Associates, P.A., Miami, Florida

Disclosure Counsel: Hunton & Williams, LLP, Miami, Florida

Law Offices Thomas H. Williams, Jr., P.L., Miami, Florida

Underlying Ratings:

Moody's: Aa2 Standard & Poor's: AA-

Call Provisions:

Optional Redemption:

The Series 2008B Bonds maturing on or after July 1, 2019 are subject to optional redemption prior to maturity by the County, in whole or in part on any date on or after July 1, 2018, in such order of maturity as the County shall select and by lot within a maturity, at a redemption price equal to 100% of the principal amount of the Series 2008B Bonds to be redeemed plus accrued interest to the date of redemption and without premium.

Mandatory Redemption:

The 2008B Bonds maturing on July 1, 2028 are subject to mandatory sinking fund redemption, in part prior to maturity by lot, and will be redeemed on July 1, in the years set forth below, at a redemption price equal to the principal amount of the Series 2008B Bonds called for redemption plus interest accrued to the redemption date.

 Redemption Dates (July 1)
 Amount

 2027
 \$11,255,000

 2028 (Final Maturity)
 11,975,000

Projects Funded with Proceeds:

The Building Better Communities Program consists of the construction and improvement of: (i) water, sewer and flood control systems; (ii) park and recreational facilities; (iii) bridges, public infrastructure and neighborhood improvements; (iv) public safety facilities; (v) emergency and healthcare facilities; (vi) public services and outreach facilities; (vii) housing for the elderly and families; and (viii) cultural, library and multicultural educational facilities.

Refunded Bonds: NOT APPLICABLE

Refunded Bonds Call Date: NOT APPLICABLE

\$146,200,000

Miami-Dade County, Florida General Obligation Bonds

(Building Better Communities Program) Series 2008B

Debt Service Schedule

Fiscal Year						
Ending		CUSIP	Interest			Total Debt
Sept. 30,	Type	Number	Rate	Principal	Interest	Service
2011	Serial	59333 FG E4	5.000%	\$ 4,825,000	\$ 7,908,843	\$ 12,733,843
2012	Serial	59333 FG F1	5.000	5,070,000	7,667,593	12,737,593
2013	Serial	59333 FG G9	5.000	5,320,000	7,414,093	12,734,093
2014	Serial	59333 FG H7	5.000	5,590,000	7,148,093	12,738,093
2015	Serial	59333 FG J3	5.000	5,870,000	6,868,593	12,738,593
2016	Serial	59333 FG K0	5.000	6,160,000	6,575,093	12,735,093
2017	Serial	59333 FG L8	5.000	6,470,000	6,267,093	12,737,093
2018	Serial	59333 FG M6	5.250	6,790,000	5,943,593	12,733,593
2019	Serial	59333 FG N4	5.250	7,150,000	5,587,118	12,737,118
2020	Serial	59333 FG P9	5.500	7,525,000	5,211,743	12,736,743
2021	Serial	59333 FG Q7	5.700	7,940,000	4,797,868	12,737,868
2022	Serial	59333 FG R5	5.875	8,390,000	4,345,288	12,735,288
2023	Serial	59333 FG S3	6.000	8,885,000	3,852,375	12,737,375
2024	Serial	59333 FG T1	6.000	9,415,000	3,319,275	12,734,275
2025	Serial	59333 FG U8	6.125	9,980,000	2,754,375	12,734,375
2026	Serial	59333 FG V6	6.250	10,595,000	2,143,100	12,738,100
2027	Term	59333 FG W4	6.375	11,255,000	1,480,913	12,735,913
2028	Term	59333 FG W4	6.375	11,975,000	763,406	12,738,406
Totals				\$ 139,205,000	\$ 90,048,449	\$ 229,253,449



\$203,800,000 Miami-Dade County, Florida General Obligation Bonds (Building Better Communities Program) Series 2008B-1

Dated: March 19, 2009 Final Maturity: 2038

Purpose:

The Series 2008B-1 Bonds were issued as a Series of the Building Better Communities Program approved by the voters on November 2, 2004 to pay a portion of the cost to construct and improve water, sewer and flood control systems, park and recreational facilities, bridges, public infrastructure and neighborhood improvements, public safety facilities, emergency and healthcare facilities, public services and outreach facilities, housing for the elderly and families, and cultural, library and multicultural educational facilities located within the County and the cost of issuance. The Series 2008B-1 Bonds were issued pursuant to Resolution Nos. R-912-04, R-913-04, R-915-04, R-916-04, R-916-04, R-917-04, R-918-04, R-919-04, R-576-05, R-853-08, and R-1154-08 and Ordinance No. 05-47.

Security:

The Series 2008B-1 Bonds are general obligations of the County and are payable from unlimited ad valorem taxes on all taxable real and tangible property within the County (excluding exempt property as required by Florida law). The full faith, credit and taxing power of the County are irrevocably pledged to the payment of principal of and interest on the Series 2008B-1 Bonds.

Form:

The Series 2008B-1 Bonds were issued as fully registered bonds, in the name of The Depository Trust Company, New York, New York. The Series 2008B-1 Bonds were issued in book-entry form and issued in denominations of \$5,000 and any integral multiples of \$5,000. The interest on the Series 2008B-1 Bonds is payable semi-annually on January 1 and July 1 of each year, commencing July 1, 2009.

Agents:

Registrar: Regions Bank, Jacksonville, Florida Paying Agent: Regions Bank, Jacksonville, Florida Bond Counsel: Greenberg Traurig, Miami, Florida

Edwards & Associates, P.A., Miami, Florida

Disclosure Counsel: Hunton & Williams, LLP, Miami, Florida

Law Offices Thomas H. Williams, Jr., P.L., Miami, Florida

Underlying Ratings:

Moody's: Aa2 Standard & Poor's: AA-

Call Provisions:

Optional Redemption:

The Series 2008B-1 Bonds maturing on or after July 1, 2019 are subject to optional redemption prior to maturity by the County, in whole or in part on any date on or after July 1, 2018, in such order of maturity as the County shall select and by lot within a maturity, at a redemption price equal to 100% of the principal amount of the Series 2008B-1 Bonds to be redeemed plus accrued interest to the date of redemption and without premium.

Mandatory Redemption:

The Series 2008B-1 Bonds maturing on the dates shown below and bearing interest rates as noted are subject to mandatory sinking fund redemption prior to maturity, in part by lot, and will be redeemed on July 1, in the years set forth below, at a redemption price equal to the principal amount of the Series 2008B-1 Bonds called for redemption plus interest accrued to the redemption date.

Series 2008B-1 Bonds maturing on July 1, 2033 and bearing interest rate of 5.625%:

Redemption Dates 2030 2031 2032 2033 (Final Maturity)	\$ Amount 6,520,000 6,625,000 7,280,000 7,485,000
Series 2008B-1 Bonds maturing on July 1, 2033 and bearing interest rate of 5.75%: Redemption Dates 2030 2031 2032 2033 (Final Maturity)	\$ Amount 8,500,000 9,250,000 9,500,000 10,250,000
Series 2008B-1 Bonds maturing on July 1, 2038 and bearing interest rate of 5.75%: Redemption Dates 2034 2035 2036 2037 2038 (Final Maturity)	\$ Amount 1,450,000 1,750,000 2,000,000 2,250,000 3,010,000
Series 2008B-1 Bonds maturing on July 1, 2038 and bearing interest rate of 6.00%: Redemption Dates 2034 2035 2036 2037 2038 (Final Maturity)	Amount 10,300,000 10,500,000 11,000,000 12,200,000 13,500,000

Series 2008B-1 Bonds maturing on July 1, 2038 and bearing interest rate of 5.625%:

Redemption Dates	<u>Amount</u>
2034	\$ 6,995,000
2035	7,590,000
2036	8,000,000
2037	7,775,000
2038 (Final Maturity)	7,010,000

Projects Funded with Proceeds:

The Building Better Communities Program consists of the construction and improvement of: (i) water, sewer and flood control systems; (ii) park and recreational facilities; (iii) bridges, public infrastructure and neighborhood improvements; (iv) public safety facilities; (v) emergency and healthcare facilities; (vi) public services and outreach facilities; (vii) housing for the elderly and families; and (viii) cultural, library and multicultural educational facilities.

Refunded Bonds: NOT APPLICABLE
Refunded Bonds Call Date: NOT APPLICABLE

\$203,800,000

Miami-Dade County, Florida General Obligation Bonds

(Building Better Communities Program) Series 2008B-1 Debt Service Schedule

Fiscal Year						
Ending		CUSIP	Interest			Total Debt
Sept. 30,	Type	Number	Rate	Principal	Interest	Service
2011	Serial	59333 FG Y0	2.500%	\$ 735,000	\$ 11,427,525	\$ 12,162,525
2012	Serial	59333 FG Z7	3.000	750,000	11,409,150	12,159,150
2013	Serial	59333 FH A1	3.000	765,000	11,386,650	12,151,650
2014	Serial	59333 FH B9	3.125	795,000	11,363,700	12,158,700
2015	Serial	59333 FH C7	3.375	810,000	11,338,856	12,148,856
2016	Serial	59333 FH D5	3.625	840,000	11,311,519	12,151,519
2017	Serial	59333 FH E3	3.750	870,000	11,281,069	12,151,069
2018	Serial	59333 FH F0	3.875	905,000	11,248,444	12,153,444
2019	Serial	59333 FH G8	4.125	935,000	11,213,375	12,148,375
2020	Serial	59333 FH H6	4.375	975,000	11,174,806	12,149,806
2021	Serial	59333 FH J2	4.500	1,005,000	11,132,150	12,137,150
2022	Serial	59333 FH K9	4.700	1,050,000	11,086,925	12,136,925
2023	Serial	59333 FH L7	4.750	1,125,000	11,037,575	12,162,575
2024	Serial	59333 FH M5	5.000	1,180,000	10,984,138	12,164,138
2025	Serial	59333 FH N3	5.125	1,240,000	10,925,138	12,165,138
2026	Serial	59333 FH P8	5.125	1,300,000	10,861,588	12,161,588
2027	Serial	59333 FH Q6	5.250	1,370,000	10,794,963	12,164,963
2028	Serial	59333 FH R4	5.375	1,435,000	10,723,038	12,158,038
2029	Serial	59333 FH S2	5.375	14,255,000	10,645,906	24,900,906
2030	Term 1	59333 FH T0	5.625	6,520,000	9,879,700	16,399,700
	Term 2	59333 FH U7	5.750	8,500,000		8,500,000
2031	Term 1	59333 FH T0	5.625	6,625,000	9,024,200	15,649,200
	Term 2	59333 FH U7	5.750	9,250,000		9,250,000
2032	Term 1	59333 FH T0	5.625	7,280,000	8,119,669	15,399,669
	Term 2	59333 FH U7	5.750	9,500,000		9,500,000
2033	Term 1	59333 FH T0	5.625	7,485,000	7,163,919	14,648,919
	Term 2	59333 FH U7	5.750	10,250,000		10,250,000
2034	Term 3	59333 FH V5	5.750	1,450,000	6,153,513	7,603,513
	Term 4	59333 FH W3	6.000	10,300,000		10,300,000
	Term 5	59333 FH X1	5.625	6,995,000		6,995,000
2035	Term 3	59333 FH V5	5.750	1,750,000	5,058,669	6,808,669
	Term 4	59333 FH W3	6.000	10,500,000		10,500,000
	Term 5	59333 FH X1	5.625	7,590,000		7,590,000
2036	Term 3	59333 FH V5	5.750	2,000,000	3,901,106	5,901,106
	Term 4	59333 FH W3	6.000	11,000,000		11,000,000
	Term 5	59333 FH X1	5.625	8,000,000		8,000,000
2037	Term 3	59333 FH V5	5.750	2,250,000	2,676,106	4,926,106
	Term 4	59333 FH W3	6.000	12,200,000		12,200,000
	Term 5	59333 FH X1	5.625	7,775,000		7,775,000
2038	Term 3	59333 FH V5	5.750	3,010,000	1,377,388	4,387,388
	Term 4	59333 FH W3	6.000	13,500,000		13,500,000
	Term 5	59333 FH X1	5.625	7,010,000		7,010,000
Totals				\$ 203,080,000	\$ 264,700,781	\$ 467,780,781



\$50,980,000 Miami-Dade County, Florida General Obligation Bonds (Building Better Communities Program) Series 2010A

Dated: February 4, 2010 Final Maturity: 2039

Purpose:

The Series 2010A Bonds were issued as a Series of the Building Better Communities Program approved by the voters on November 2, 2004 to pay a portion of the cost to construct and improve water, sewer and flood control systems, park and recreational facilities, bridges, public infrastructure and neighborhood improvements, public safety facilities, emergency and healthcare facilities, public services and outreach facilities, housing for the elderly and families, and cultural, library and multicultural educational facilities located within the County and the cost of issuance. The Series 2010A Bonds were issued pursuant to Resolution Nos. R-913-04, R-576-05, R-1371-07 and R-337-09 and Ordinance No. 05-47 to pay a portion of the County's contribution toward the construction of a new County owned professional baseball stadium at the Orange Bowl site to be used by the Florida Marlins.

Security:

The Series 2010A are general obligations of the County and are payable from unlimited ad valorem taxes on all taxable real and tangible property within the County (excluding exempt property as required by Florida law). The full faith, credit and taxing power of the County are irrevocably pledged to the payment of principal of and interest on the Series 2010A Bonds.

Form:

The Series 2010A Bonds were issued as fully registered bonds, in the name of The Depository Trust Company, New York, New York. The Series 2010A Bonds were issued in book-entry form and issued in denominations of \$5,000 and any integral multiples of \$5,000. The interest on the Series 2010A Bonds is payable semi-annually on January 1 and July 1 of each year, commencing July 1, 2010.

Agents:

Registrar: Regions Bank, Jacksonville, Florida Paying Agent: Regions Bank, Jacksonville, Florida

Bond Counsel: Squire, Sanders & Dempsey L.L.P, Miami, Florida

KnoxSeaton, Miami, Florida

Disclosure Counsel: Hogan & Hartson LLP, Miami, Florida

McGhee & Associates LLC, Miami, Florida

Law Offices Jose' A. Villalobos, P.A., Miami, Florida

Underlying Ratings:

Moody's: Aa2 Standard & Poor's: AA-

Call Provisions:

Optional Redemption:

The Series 2010A Bonds maturing on or before July 1, 2019 shall not be subject to redemption prior to maturity. The Series 2010A Bonds maturing on or after July 1, 2020 are subject to optional redemption prior to maturity by the County, in whole or in part on any date on or after July 1, 2019, and if part, in such maturities and in such principal amounts as the County shall select and by lot within a maturity, at

a redemption price equal to 100% of the principal amount of the Series 2010A Bonds to be redeemed plus accrued interest to the date of redemption and without premium.

Mandatory Redemption:

The Series 2008A Bonds maturing on July 1, 2033, July 1, 2036 and July 1, 2039 are subject to mandatory sinking fund redemption, in part prior to maturity by lot, and will be redeemed on July 1, at redemption price equal to the principal amount to be redeemed plus interest accrued to the redemption date as set forth in the years below:

Redemption Date (July 1)	emption Date (July 1) Amo	
2031	\$	2,075,000
2032		2,170,000
2033 (Final Maturity)		2,270,000
2034		2,375,000
2035		2,485,000
2036 (Final Maturity)		2,605,000
2037		2,730,000
2038		2,860,000
2039 (Final Maturity)		2,995,000

Projects Funded with Proceeds:

Proceeds from the Series 2010A Bonds were used to pay a portion of the County's contribution toward the construction of a new County owned professional baseball stadium at the Orange Bowl site to be used by the Florida Marlins.

Refunded Bonds: NOT APPLICABLE

Refunded Bonds Call Date: NOT APPLICABLE

\$50,980,000

Miami-Dade County, Florida General Obligation Bonds

(Building Better Communities Program)

Series 2010A

Debt Service Schedule

Fiscal Year						
Ending		CUSIP	Interest			Total Debt
Sept. 30,	Туре	Number	Rate	Principal	Interest	Service
2011	Serial	59333FHZ6	2.250%	\$ 1,005,000	\$ 2,132,756	\$ 3,137,756
2012	Serial	59333FJA9	2.250	1,025,000	2,110,144	3,135,144
2013	Serial	59333FJB7	2.500	1,050,000	2,087,081	3,137,081
2014	Serial	59333FJC5	3.000	1,075,000	2,060,831	3,135,831
2015	Serial	59333FJD3	3.000	1,110,000	2,028,581	3,138,581
2016	Serial	59333FJE1	3.250	1,140,000	1,995,281	3,135,281
2017	Serial	59333FJF8	4.000	1,180,000	1,958,231	3,138,231
2018	Serial	59333FJG6	4.000	1,225,000	1,911,031	3,136,031
2019	Serial	59333FJH4	4.000	1,275,000	1,862,031	3,137,031
2020	Serial	59333FJJ0	4.000	1,325,000	1,811,031	3,136,031
2021	Serial	59333FJK7	4.000	1,380,000	1,758,031	3,138,031
2022	Serial	59333FJL5	4.000	1,435,000	1,702,831	3,137,831
2023	Serial	59333FJM3	4.000	1,490,000	1,645,431	3,135,431
2024	Serial	59333FJN1	4.000	1,550,000	1,585,831	3,135,831
2025	Serial	59333FJP6	4.000	1,615,000	1,523,831	3,138,831
2026	Serial	59333FJQ4	4.125	1,680,000	1,459,231	3,139,231
2027	Serial	59333FJR2	4.250	1,745,000	1,389,931	3,134,931
2028	Serial	59333FJS0	4.375	1,820,000	1,315,769	3,135,769
2029	Serial	59333FJT8	4.375	1,900,000	1,236,144	3,136,144
2030	Serial	59333FJU5	4.500	1,985,000	1,153,019	3,138,019
2031	Term 1	59333FJV3	4.625	2,075,000	1,063,694	3,138,694
2032	Term 1	59333FJV3	4.625	2,170,000	967,725	3,137,725
2033	Term 1	59333FJV3	4.625	2,270,000	867,363	3,137,363
2034	Term 2	59333FJW1	4.750	2,375,000	762,375	3,137,375
2035	Term 2	59333FJW1	4.750	2,485,000	649,563	3,134,563
2036	Term 2	59333FJW1	4.750	2,605,000	531,525	3,136,525
2037	Term 3	59333FJX9	4.750	2,730,000	407,788	3,137,788
2038	Term 3	59333FJX9	4.750	2,860,000	278,113	3,138,113
2039	Term 3	59333FJX9	4.750	2,995,000	142,263	3,137,263
Totals				\$ 50,575,000	\$ 40,397,456	\$ 90,972,456
				 · · · · · · · · · · · · · · · · · · ·	<u> </u>	



MIAMI-DADE COUNTY, FLORIDA ANNUAL REPORT TO BONDHOLDERS

FISCAL YEAR 2010

Special Obligation Bonds/Notes

MIAMI-DADE COUNTY, FLORIDA Special Obligations of Miami-Dade County

SECURITY FOR AND SOURCES OF PAYMENT OF SPECIAL OBLIGATION BONDS/NOTES

Special Obligation Pledge

Special Obligation Bonds/Notes are special and limited obligations of the County, payable solely from and secured by the Pledged Funds. The Bonds/Notes do not constitute general obligations or indebtedness of the County within the meaning of any constitutional or statutory provision or limitation and the County is not directly, indirectly or contingently obligated to levy any ad valorem taxes or to make any appropriation for the payment of the Bonds/Notes, except from the Pledged Funds. Neither the full faith and credit nor the taxing power of the County, the State of Florida or any political subdivision of either of them is pledged to the payment of the Bonds/Notes.

Pledged Funds

Pledged Funds are non-ad valorem revenues of the County pledged for the payment of principal and interest on the Bonds/Notes. Bondholders have a first lien claim on the Pledged Funds and the Pledged Funds only. After payment of debt service on the Bonds/Notes, any Pledged Funds can be used for any lawful purpose.

Special Obligation Bonds/Notes Outstanding as of September 30, 2010

as of Septem	nber 30, 2010			
	Date of <u>Issue</u>	Final <u>Maturit</u> y	Original Principal <u>Amount</u>	Amount <u>Outstanding</u>
Guaranteed Entitlement Refunding Revenue Bonds, Series 2007 (1)	07/11/07	08/01/18	\$108,705,000	\$88,035,000
Capital Asset Acquisition Floating/Fixed Rate Special Obligation Bonds, Series 1990 (3)	11/01/90	10/01/10	64,300,000	400,000
Capital Asset Acquisition Fixed Rate Special Obligation Bonds, Series 2002A (3)	09/19/02	04/01/13	119,845,000	41,550,000
Refunding Special Obligation Note, Series 2008A (3)(5)	04/10/08	04/01/23	11,275,000	11,275,000
Capital Asset Acquisition Floating Rate (MUNI-CPI) Special Obligation Bonds, Series 2004A (3)	04/27/04	04/01/14	50,000,000	35,000,000
Capital Asset Acquisition Fixed Rate Special Obligation Bonds, Series 2004B (3)	09/29/04	04/01/35	72,725,000	48,670,000
Capital Asset Acquisition Spec.Obl.Bonds, Ser. 2007A ⁽³⁾	05/24/07	04/01/37	210,270,000	199,505,000
Refunding Special Obligation Note, Series 2008B (3)(5)	04/10/08	04/01/27	17,450,000	17,450,000
Capital Asset Acquisition Spec.Obl.Bonds, Ser. 2009A ⁽³⁾	09/03/09	04/01/39	136,320,000	134,420,000
Capital Asset Acquisition Taxable Special Obligation Bonds, (Build America Bonds) Series 2009B (3)	09/03/09	04/01/39	45,160,000	45,160,000
Capital Asset Acquisition Spec.Obl.Bonds, Ser. 2010A ⁽³⁾	08/31/10	04/01/19	15,925,000	15,925,000
Capital Asset Acquisition Taxable Special Obligation Bonds, (Build America Bonds) Series 2010B (3)	08/31/10	04/01/40	71,115,000	71,115,000
Capital Asset Acquisition Taxable Special Obligation Bonds, (Scott Carver Project) Series 2010C (3)	08/31/10	04/01/13	13,805,000	13,805,000
Professional Sports Franchise Facilities Tax Revenue Refunding Bonds, Series 2009A ⁽²⁾	07/14/09	10/01/49	85,701,273	92,930,520
Professional Sports Franchise Facilities Tax Revenue Refunding Bonds, Taxable Series 2009B	07/14/09	10/01/29	5,220,000	5,220,000
Professional Sports Franchise Facilities Tax Revenue Bonds, Series 2009C ⁽²⁾	07/14/09	10/01/48	123,421,712	127,388,561
Professional Sports Franchise Facilities Tax Revenue Bonds, Taxable Series 2009D	07/14/09	10/01/29	5,000,000	5,000,000
Professional Sports Franchise Facilities Tax Variable Rate Revenue Bonds, Series 2009E	07/14/09	10/01/48	100,000,000	100,000,000
Special Obligation Bonds (Courthouse Center Project), Series 1998A (4)	12/17/98	04/01/20	5,110,000	3,795,000
Special Obligation Bonds (Courthouse Center Project), Series 1998B (4)	12/17/98	04/01/20	38,320,000	25,275,000
Fixed Rate Special Obligation Bonds (Juvenile Courthouse Project), Series 2003A (4)	03/27/03	04/01/35	44,605,000	44,605,000
Variable Rate Demand Special Obligation Bonds (Juvenile Courthouse Project), Series 2003B (4)(6)	03/27/03	04/01/43	45,850,000	45,850,000
Public Service Tax Revenue Bonds (UMSA), Series 1999	01/21/99	10/01/23	77,640,000	53,165,000
Public Service Tax Revenue Bonds (UMSA), Series 2002	06/15/02	04/01/27	55,275,000	44,800,000
Public Service Tax Revenue Bonds (UMSA), Series 2006	02/08/06	04/01/30	28,000,000	25,230,000
Public Service Tax Revenue Bonds (UMSA), Series 2007A	08/30/07	04/01/32	30,785,000	28,045,000
Special Obligation Bonds (Stormwater), Series 1999	03/16/99	04/01/24	41,580,000	28,785,000
Special Obligation Bonds (Stormwater), Series 2004	11/23/04	04/01/29	75,000,000	63,915,000
Miami-Dade Fire and Rescue Bonds, Series 1996 (7)	02/15/96	11/01/11	41,105,000	1,800,000
Miami-Dade Fire and Rescue Bonds, Series 2002	07/01/02	04/01/22	17,895,000	12,375,000
Special Obligation Refunding Bonds, Series 1996B (2)	07/01/96	10/01/35	175,278,288	85,425,542
Subordinate Special Obligation and Refunding Bonds, Series 1997A (2)	12/18/97	10/01/26	86,570,856	174,354,480
Subordinate Special Obligation and Refunding Bonds, Series 1997B (2)	12/18/97	10/01/36	170,008,377	225,228,764
Subordinate Special Obligation Bonds, Series 1997C (2)	12/18/97	10/01/38	41,961,440	37,133,211
Subordinate Special Obligation, Bonds Series 2005A (2)	06/16/05	10/01/40	138,608,940	177,092,316
Subordinate Special Obligation, Bonds Series 2005B (2)	06/16/05	10/01/35	45,703,308	53,024,999
Subordinate Special Obligation, Bonds Series 2009 (2)	07/14/09	10/01/47	91,207,214	100,458,796
Total Special Obligation Bonds	- · · · -		\$2,506,741,408	\$2,283,207,189
· · · · · · · · · · · · · · · · · · ·		=		

SOURCE: Miami-Dade County Finance Department

Payable from the guaranteed portion of the State revenue sharing receipts.
 "Capital Appreciation Bonds," the amount reflected as outstanding represents the accreted value as of 9/30/10. (3) Payable from Legally Available Non-Ad Valorem Revenues budgeted and appropriated annually by the County.

⁽⁴⁾ Payable from pledged filing & service charge revenues through 6/30/04, effective 7/1/04, payable from a \$15 traffic surcharge. Eff. 10/1/09, Fla. Legislature added a \$15 surcharge limiting the need for the County's covenant to annually budget and appropriate from Legally Available Non-Ad Valorem revenues.

The Capital Asset Acquisition Auction Rate Special Obligation Bonds, Series 2002B and 2007B were called for redemption/refunded on 5/30/08 and 5/23/08 respectively, were replaced with the fixed rate Refunding Special Obligation Notes, Series 2008A and 2008B.

⁽⁶⁾ On 9/5/08 the County converted the Auction Rate Special Obligation Bonds (Juvenile Courthouse Project) Series 2003B from Auction Rate Bonds to Variable Rate Demand Bonds.

⁽⁷⁾ On 10/1/08 the County partially redeemed, at par, \$1,940,000 of the 4/1/11 maturity.

\$2,506,741,409 Miami-Dade County, Florida Special Obligation Bonds/Notes Debt Service Schedule

		Dent Se	VI	ce Scriedule			
Fiscal Year	Effective					Outstanding	Percent Outstanding of Total
Ending	Interest				Total Debt	Principal	Bonds
Sept. 30,	Rate	Principal		Interest	Service	Balance	Issued
2011	3.730%	\$ 64,855,493	\$	76,181,106	\$ 141,036,599	\$ 2,042,494,990	81.48%
2012	3.907	57,314,222		77,263,771	134,577,992	1,977,639,497	78.89
2013	3.956	60,537,939		75,975,034	136,512,974	1,920,325,275	76.61
2014	4.020	91,041,621		74,763,363	165,804,983	1,859,787,336	74.19
2015	4.597	60,324,477		81,306,369	141,630,847	1,768,745,715	70.56
2016	4.667	59,788,687		79,739,294	139,527,981	1,708,421,238	68.15
2017	4.648	56,940,591		76,630,434	133,571,025	1,648,632,550	65.77
2018	4.780	60,703,153		76,089,053	136,792,206	1,591,691,960	63.50
2019	4.988	50,051,623		76,364,322	126,415,945	1,530,988,807	61.07
2020	5.388	51,331,860		79,798,840	131,130,700	1,480,937,184	59.08
2021	5.639	47,305,818		80,617,084	127,922,902	1,429,605,324	57.03
2022	6.046	51,536,722		83,573,378	135,110,101	1,382,299,506	55.14
2023	6.103	55,407,461		81,213,496	136,620,957	1,330,762,784	53.09
2024	6.334	58,104,575		80,777,557	138,882,132	1,275,355,322	50.88
2025	6.601	56,571,742		80,354,259	136,926,000	1,217,250,747	48.56
2026	6.908	60,674,468		80,182,060	140,856,528	1,160,679,006	46.30
2027	7.298	65,027,976		80,274,929	145,302,906	1,100,004,537	43.88
2028	7.789	63,039,296		80,613,150	143,652,445	1,034,976,561	41.29
2029	8.755	62,841,742		85,092,280	147,934,021	971,937,265	38.77
2030	9.997	59,691,261		90,882,598	150,573,858	909,095,523	36.27
2031	11.965	55,366,526		101,634,248	157,000,774	849,404,263	33.88
2032	13.554	54,893,072		107,626,646	162,519,718	794,037,737	31.68
2033	15.203	52,554,420		112,374,682	164,929,102	739,144,665	29.49
2034	17.319	53,840,280		118,908,229	172,748,510	686,590,245	27.39
2035	15.788	81,056,242		99,898,102	180,954,344	632,749,965	25.24
2036	16.874	90,066,165		93,092,323	183,158,488	551,693,723	22.01
2037	17.606	103,385,926		81,274,458	184,660,384	461,627,558	18.42
2038	17.237	114,884,367		61,750,086	176,634,453	358,241,631	14.29
2039	47.035	63,770,800		114,463,125	178,233,925	243,357,264	9.71
2040	0.626	61,589,056		112,377,569	173,966,625	179,586,464	7.16
2041	1.268	22,537,281		149,608,047	172,145,328	117,997,408	4.71
2042	1.629	19,069,296		155,518,791	174,588,087	95,460,127	3.81
2043	2.078	18,418,451		158,726,708	177,145,160	76,390,830	3.05
2044	2.796	12,234,294		162,066,582	174,300,876	57,972,379	2.31
2045	3.620	11,492,629		165,589,132	177,081,761	45,738,085	1.82
2046	6.634	14,964,394		227,174,848	242,139,242	34,245,456	1.37
2047	9.023	9,892,664		173,964,250	183,856,914	19,281,063	0.77
2048	7.660	3,402,807		71,913,969	75,316,776	9,388,398	0.37
2049	16.882	5,985,591		101,047,793	107,033,384	5,985,591	0.24
Sub-total		\$ 2,042,494,990	\$	3,966,701,964	\$ 6,009,196,954		
Prior Year Accretion to Date/(Paid		198,161,743		(198,161,743)	0		
Current Year Accretion/(Paid Accre	etion)	42,550,457		(42,550,457)	0		
Totals		\$ 2,283,207,190	\$	3,725,989,764	\$ 6,009,196,954		



MIAMI-DADE COUNTY, FLORIDA ANNUAL REPORT TO BONDHOLDERS

FISCAL YEAR 2010

Budget and Appropriate (Capital Asset Acquisition) Bonds/Notes

MIAMI-DADE COUNTY, FLORIDA Equipment/Capital Asset Acquisition Notes/Floating/Fixed Rate Special Obligation Bonds

SECURITY FOR THE BONDS

Pledged Funds

The Equipment Capital Asset Acquisition Notes/Floating/Fixed Rate Special Obligation Bonds (the "Bonds") are limited obligations of the County and regularly scheduled payments of principal and interest shall be payable from legally available non ad valorem revenues of the County budgeted and appropriated annually, subject to certain limitations, and actually deposited by the County in the Debt Service Account created under the Bond Ordinance.

"Legally Available Non Ad Valorem Revenues" are defined as all available revenues and taxes of the County derived from any source whatsoever other than ad valorem taxation on real and personal property but including "operating transfers in" and appropriable fund balances within all Funds of the County over which the Board has full and complete discretion to appropriate the resources therein. As used above, "Funds" means all governmental, proprietary and fiduciary funds and accounts of the County as defined by generally accepted accounting principles.

The amounts and availability of any source of Legally Available Non Ad Valorem Revenues to the County are subject to change, including reduction or elimination by change in State law or changes in the facts or circumstances according to which certain of the Legally Available Non Ad Valorem Revenues are allocated to the County. The amount of the Legally Available Non Ad Valorem Revenues collected by the County is directly related to the general economy of the County. Accordingly, adverse economic conditions could have a material adverse effect on the amount of such Legally Available Non Ad Valorem Revenues collected by the County. Additionally, the amount and types of Legally Available Non Ad Valorem Revenues that would be legally available under applicable law, may be limited or restricted with respect to certain projects (such as gas tax revenues that must be limited to transportation projects and fines and forfeitures that are limited to court system projects).

Purpose

The Bonds are being issued to provide funds to purchase and improve certain capital assets for various County departments and projects including the: (i) Fire Department; (ii) Parks and Recreation Department; (iii) Public Health Trust/Jackson Memorial Hospital; (iv) Seaport Department; (v) Miami-Dade Police Department; (vi) Miami-Dade Transit Department; (vii) Country Club of Miami; (viii) Department of Solid Waste Management; (ix) Energy Management; and (x) Information Technology Department.

Limited Obligations

Neither the faith and credit of the County, nor the faith and credit of the State of Florida nor any political subdivision of either are pledged to the payment of the principal of or the interest or premium, if any, on the Bonds. The issuance of the Bonds shall not directly, indirectly or contingently obligate the County, the State of Florida or any political subdivision of either to levy any taxes whatsoever or to make any appropriation for their payment except that the County agrees in the Bond Ordinance to annually budget and appropriate from legally available non-ad valorem revenues amounts sufficient to satisfy the principal and interest requirements on the Bonds.

The following table sets forth the sources and total amounts of non ad valorem revenues that have been available to the County for Fiscal Years Ended September 30, 2006 through September 30, 2010.

Miami-Dade County Non Ad Valorem Revenues (*) (Fiscal Years Ended September 30, 2006 through 2010) (In Thousands)

Non Ad Valorem Revenues:	2006	2007	2008	2009	2010
Taxes:					
Utility Taxes	\$73,330	\$70,251	\$73,275	\$68,150	\$72,693
Communication Taxes	50,037	53,129	50,689	44,028	41,260
Local Option Gas Tax	58,572	57,389	58,403	52,669	51,768
Franchise Taxes	38,724	51,813	48,668	44,241	45,059
Total	\$220,663	\$232,582	\$231,035	\$209,088	\$210,780
Licenses and Permits:	. ,	. ,	· ,	· ,	
Building and Zoning	\$67,944	\$53,807	\$46,940	\$41,816	\$39,692
Occupational	9,003	9,121	10,840	10,636	8,696
Other Licenses	17,662	17,928	17,342	20,160	21,615
Total	\$94,609	\$80,856	\$75,122	\$72,612	\$70,003
Intergovernmental Revenues:	ψο .,σσσ	ψου,σου	Ψ. σ, . ==	Ψ: =, σ:=	ψ. σ,σσσ
State Sales Tax	\$130,538	\$130,822	\$134,017	\$113,916	\$111,092
State Revenue Sharing	81,242	77,838	79,655	75,963	75,402
Gasoline and Motor Fuel	13,719	13,820	14,849	12,738	12,389
Alcoholic Beverages License	916	944	948	955	954
Other	1,001	805	1,009	1,063	1,164
	\$227,416	\$224,229	\$230,478	\$204,635	\$201,001
Charges for Services:	,	,	,	,	
Clerk of Circuit & County Court	\$10,006	\$12,063	\$11,405	\$11,556	\$11,535
Tax Collector Fees	26,606	32,249	38,738	37,158	30,989
Merchandise Sales & recreational fees	29,852	31,942	32,840	31,721	30,632
Sheriff and Police Services	64,473	57,646	38,078	48,150	45,075
Other	134,177	127,739	116,312	104,957	108,912
Total	\$265,114	\$261,639	\$237,373	\$233,542	\$227,143
Fines and Forfeitures:					
Clerk of Circuit and County Courts	13,078	14,357	12,066	11,877	14,097
Interest Income	\$25,873	\$33,957	\$20,627	\$9,092	\$3,295
Other:	·	•			
Administrative	\$23,037	\$43,529	\$48,485	\$49,785	\$69,490
Rentals	3,246	3,607	4,129	3,551	3,604
Reimbursements and Other	33,691	33,789	34,253	34,252	36,494
Total	59,974	80,925	86,867	87,588	109,588
Total Revenues	\$906,727	\$928,545	\$893,568	\$828,434	\$835,907

SOURCE: Miami-Dade County Finance Department.

The following table shows Legally Available Non Ad Valorem Revenues of the County for Fiscal Years ended 9-30-06 through 9-30-10 after taking into account the aggregate amounts of debt service pledged against such Legally Available Non Ad Valorem Revenues and after certain adjustments for the indicated Fiscal Years. The information in the table is presented for comparative purposes only and should be read in conjunction with the related notes, which are an integral part of the table.

^{*} See the following table for certain adjustments to the total Non-Ad Valorem Revenues.

Miami-Dade County, Florida Historical Collections and Uses of Legally Available Non-Ad Valorem Revenues (For Fiscal Years Ended September 30, 2006 through 2010) (In Thousands)

		Original Principal Amount	Balance 9/30/10	Fiscal Year 2006	Fiscal Year 2007	Fiscal Year 2008	Fiscal Year 2009	Fiscal Year 2010
Total Less:	Unadjusted Non -Ad Valorem Revenues Transfers to debt service fund for the Public	Amount	<u>3/30/10</u>	\$906,727	\$928,545	\$893,568	\$828,434	\$835,907
	Service Tax Revenue Bonds			(10,433)	(11,795)	(13,597)	(13,287)	(13,157)
Less:	Local Option Gas Tax (1) Gasoline & Motor Fuel Tax (1)			(58,572)	(57,389)	(58,403)	(52,669) (12,738)	(51,768)
Less: Plus:	Appropriable Fund Balance			(13,719) 126,490	(13,820) 158,525	(14,849) 183,838	124,723	(12,389) 90,756
Pius.	4-3			42,181	17,928	13,569	17,693	90,736 <u>9,226</u>
T-4-1	Operating Transfers In Adjustments (2)			\$992,674	\$1,021,994	\$1,004,126	\$892,156	\$858,575
ıotaı	Adjusted Legally Available Non-Ad Valorem Revenues			\$992,074	φ1,021, 99 4	\$1,004,120	Ф092,130	Ф 636,373
Less:	9 11 1	priate" Obliga	ations:					
Speci	al Obligation Bonds, Series 1990 (3)(4)	\$64,300	\$400	\$356	\$353	\$329	\$313	\$401
Miam	i-Dade Industrial Development Authority							
Rev	renue Bonds (BAC Funding Corporation							
Pro	ject) Series 2000A (5)	21,570	18,495	1,484	1,833	1,850	1,871	1,842
Capit	al Asset Acquisition Fixed Rate Special							
Obl	igation Bonds, Series 2002A (3)	119,845	41,550	15,216	15,218	15,216	15,216	15,200
Capit	al Asset Acquisition Auction Rate Special							
Obl	igation Bonds, Series 2002B (3)(12)	11,275	-	357	412	288	-	-
Capit	al Asset Acquisition Floating Rate (MUNI							
CPI) Special Obligation Bonds, Series 2004A (3)	50,000	35,000	2,229	2,392	2,389	17,629	1,140
Capit	al Asset Acquisition Fixed Rate							
Spe	cial Obligation Bonds, Series 2004B (3)	72,725	48,670	7,709	7,611	7,490	7,353	7,208
Capit	al Asset Acquisition Fixed Rate Special							
Obl	igation Bonds, Series 2007A (8)	210,270	199,505			11,612	13,624	13,623
Capit	al Asset Acquisition Auction Rate Special							
Obl	igation Bonds, Series 2007B (8)(13)	17,450	-		225	548	-	-
Capit	al Asset Acquisition Special							
Obl	igation Bonds, Series 2009A (3)(8)	136,320	134,420				-	5,543
	al Asset Acquisition Taxable Special							
	igation Bonds, Series 2009B (BABs) ⁽⁸⁾	45,160	45,160				_	1,768
		.0,.00	.0,.00					.,. 00
	al Asset Acquisition Special gation Bonds, Series 2010A ⁽³⁾⁽⁸⁾	15,925	15,925				_	_
		10,525	10,525					
	al Asset Acquisition Taxable Special	74 445	74 445					
	igation Bonds, Series 2010B (BABs) ⁽³⁾⁽⁸⁾	71,115	71,115				-	-
	al Asset Acquisition Taxable Special	40.00=	40.00=					
	gation Bonds, (Scott Carver Project) Series 2010C (8)	13,805	13,805				-	-
Notes								
	iding Special Obligation Note, Series 2008A (3)(12)	11,275	11,275				441	452
	iding Special Obligation Note, Series 2008B (3)(13)	17,450	17,450				761	780
<u>Loan</u>		50,000	07.745	4 224	4.000	F 400	4.077	2.702
	ort — Sunshine Loan — 1986 (6)	50,000	27,745	1,331	4,936	5,489	4,677	3,783
Parks		2,000	854	172	180	198	178	158
Seap	ort — Sunshine Loan — 1995 ⁽⁶⁾⁽¹⁰⁾	41,390	-	1,378	-	-	-	-
	ort — Sunshine Loan — 1998 ⁽⁶⁾⁽¹⁰⁾	20,605	-	1,149	-	-	-	-
	ort — Sunshine Loan — 1999 ⁽⁶⁾⁽¹⁰⁾	36,000	-	2,022	-	-	-	-
	ort — Sunshine Loan — 2001 ⁽⁶⁾⁽¹⁰⁾	150,000	-	6,756	-	-	-	-
Seap	ort — Sunshine Loan — 2005 ⁽⁶⁾⁽¹⁰⁾	75,000	-	2,396	2,862	1,850	-	-
	us Projects — Sunshine Loan — 2001 (3)(7)(14)	49,000	-	5,646	5,721	5,540	-	-
	nine Loan - Naranja Lakes Project (11)	5,000	4,548	160	184	260	169	496
Vario	us Projects — Sunshine Loan — 2005 (3)(14)	71,000	-	9,584	9,484	1,433	-	-
Suns	nine Loan PHT— 2005 (8)(14)(18)	56,200	-	3,087	7,055	1,249	-	-
Sunsl	nine Loan - Naranja Lakes Project (11)	5,000	3,000	51	681	728	634	531
Vario	us Projects — Sunshine Loan — 2006 ⁽⁸⁾⁽⁹⁾⁽¹⁴⁾⁽¹⁸⁾	100,000	-	-	8,948	2,409	-	-
	nine Loan -Seaport Restructuring - 2006 (6)(10)(16)(18)	232,060	-	_	8,222	5,733	-	_
		223,578	159,271	_	-,	18,721	27,893	25,387
	Projects-Sunshine Ln: Ser. L (2008-Restr'd) ⁽³⁾⁽⁸⁾⁽¹⁴⁾⁽¹⁸⁾				_			
var. F	Projects-Sunshine Ln: Ser. L -2008 (8)(15)(18)	52,000	43,900	-		2,775	3,853	3,221
Seap	ort-Sunshine Ln: Ser. L (2008-Restr'd) ⁽⁶⁾⁽¹⁶⁾⁽¹⁷⁾	225,900	225,900	-	-	1,025	5,266	2,332
	ort-Sunshine Ln: Ser. L (2008-Restr'd) ⁽⁶⁾⁽¹⁶⁾⁽¹⁸⁾	81,160	81,160			<u>385</u>	1,894	812
	otal Other Obligations	<u>\$2,354,378</u>	<u>\$1,199,148</u>	61,083	76,317	87,517	101,772	84,677
Net A	vailable Non-Ad Valorem Revenues ⁽¹⁹⁾⁽²⁰⁾			<u>\$931,591</u>	<u>\$945,677</u>	<u>\$916,609</u>	<u>\$790,384</u>	<u>\$773,898</u>

Footnotes:

- (1) Gas Tax Revenues are restricted for transportation purposes. Although some of the projects funded qualify for transportation, the gas tax revenues are being deducted for the purpose of computing the Legally Available Non-Ad Valorem Revenues.
- (2) Includes appropriable fund balance (balance in General Fund reduced by any reserve for encumbrances, subsequent years' budget and/or specified non-liquid assets therein) and Operating Transfer-In.
- (3) These Bonds/Loans/Notes are serviced by the benefiting departments.
- (4) The currently outstanding balance is being serviced by the Parks Department.
- (5) These Bonds were issued as Industrial Development Bonds, payable solely from Pledged Revenues, the Trust Estate, from payments made under the Guaranty and other amounts to be paid under the Loan Agreement. Even though these Bonds are not considered County direct debt, subject to the term of the Guaranty, the County has unconditionally guaranteed the payments of an amount equal to the principal of, premium if any, and interest on the Bonds on any Interest Payment Date.
- (6) These Loans are being serviced by Seaport Revenues.
- (7) Of the total loan amount, \$34 Million is being serviced by the County's Transit Department with Federal Grants. In Fiscal Year 2010, the total amount paid in debt service was \$5.425 Million, of which, the Transit Department paid \$3.764 Million.
- (8) These Bonds/Loans are serviced by the County's Legally Available Non-Ad Valorem Revenues.
- (9) On September 7, 2006, the County entered into a loan agreement with the Sunshine State Governmental Financing Commission in the aggregate principal amount of \$100 million for PAC, PHT, Fire Department and Department of Solid Waste Management secured by the County's covenant to budget and appropriate Legally Available Non-Ad Valorem Revenues.
- (10) On September 26, 2006, the County entered into a loan agreement with the Sunshine Governmental Financing Commission in the aggregate principal amount of \$232.060 million for the restructuring of five (5) Seaport Sunshine Loans, extending final maturities of the individual loans. Like the other Seaport Sunshine Loans, this Loan will be serviced with Seaport Revenues.
- (11) These loans are paid by tax increment receipts generated from the Naranja Lakes CRA.
- (12) These Series 2002B Bonds were redeemed on 5/30/08 and refunded with the Special Obligation Notes, Series 2008A on 4/10/2008.
- (13) These Series 2007B Bonds were redeemed on 5/22/08 and refunded with the Special Obligation Notes, Series 2008B on 4/10/2008.
- (14) On June 2, 2008, these Loans under Series I were restructured into one loan the Series "L". In Fiscal Year 2010 the total amount paid in debt service was \$23.560M, of which, the Transit Department paid \$3.764M.
- (15) On June 24, 2008, the County entered into a new Loan with the Sunshine Governmental Financing Commission in the aggregate principal amount of \$52 million for various capital improvements, including housing safety, security construction for the PAC, optical scan equipment, renovation to County marinas, lighting projects, causeways improvements and cyber security projects.
- (16) On June 2, 2008, these Seaport Loans under the Series "I" were restructured into one loan-under the Series "L" Notes. Like the other Seaport Sunshine loans, this Restructuring Loan will be serviced with Seaport Revenues.
- (17) Refunded with proceeds of the Sunshine State Governmental Financing Commission, Series 2010A and B Bonds issued on December 30, 2010.
- (18) Refunded with proceeds of the Sunshine State Governmental Financing Commission, Series 2010A-1/B-1 Bonds, Series 2011A, 2011B, and 2011C issued on April 14, 2011.
- (19) These revenues are also used to pay operating expenses during the Fiscal Year.
- (20) The County issued in late 2010 two other series of bonds secured by a covenant to budget and appropriate Non-Ad Valorem Revenues: (1) the \$38,050,000 Capital Asset Acquisition Special Obligation Bonds, Series 2010E, issued on December 2, 2010 to fund projects of the Port of Miami, with actual debt service paid by the Seaport Department, and (2) the \$40,280,000 Capital Asset Acquisition Taxable Special Obligation Bonds Series 2010D (Recovery Zone Economic Development Bonds-Direct Payment to Issuer), issued on December 15, 2010 to fund projects at the Port of Miami and projects for the Miami-Dade Transit Department, with actual debt service being paid on a prorata basis by the Seaport Department (52.8%) and Transit Department (47.2%).

SOURCE: Miami-Dade County Finance Department

\$828,190,000

Miami-Dade County, Florida

Equipment/Capital Asset Acquisition

Series 1990, 2002A, 2004A, 2004B, 2007A, 2009A, 2009B, 2010A, 2010B and 2010C Bonds and Refunding Special Obligation Notes Series 2008A and 2008B Combined Debt Service Schedule

										Percent
Fiscal Year	Effective								Outstanding	Outstanding of Total
Ending	Interest						Total Debt		Principal	Bonds
Sept. 30,	Rate		Principal		Interest		Service		Balance	Issued
2011	4.583%	\$	37,065,000	\$	28,837,261	\$	65,902,261	\$	629,275,000	75.98%
2012	5.004	Ψ	28,875,000	Ψ	29,636,752	Ψ	58,511,752	Ψ	592,210,000	71.51
2013	5.030		30,455,000		28,334,498		58,789,498		563,335,000	68.02
2014	5.020		56,495,000		26,751,246		83,246,246		532,880,000	64.34
2015	5.245		18,130,000		24,985,614		43,115,614		476,385,000	57.52
2016	5.277		18,680,000		24,180,351		42,860,351		458,255,000	55.33
2017	5.311		18,875,000		23,344,484		42,219,484		439,575,000	53.08
2018	5.348		20,875,000		22,497,086		43,372,086		420,700,000	50.80
2019	5.386		20,830,000		21,535,906		42,365,906		399,825,000	48.28
2020	5.430		20,565,000		20,581,159		41,146,159		378,995,000	45.76
2021	5.465		20,085,000		19,589,556		39,674,556		358,430,000	43.28
2022	5.500		20,720,000		18,609,620		39,329,620		338,345,000	40.85
2023	5.538		21,485,000		17,589,211		39,074,211		317,625,000	38.35
2024	5.574		21,310,000		16,506,813		37,816,813		296,140,000	35.76
2025	5.607		22,090,000		15,409,390		37,499,390		274,830,000	33.18
2026	5.648		21,750,000		14,275,750		36,025,750		252,740,000	30.52
2027	5.685		22,600,000		13,132,338		35,732,338		230,990,000	27.89
2028	5.728		20,190,000		11,936,504		32,126,504		208,390,000	25.16
2029	5.775		20,985,000		10,868,265		31,853,265		188,200,000	22.72
2030	5.833		17,955,000		9,753,800		27,708,800		167,215,000	20.19
2031	5.889		18,645,000		8,789,647		27,434,647		149,260,000	18.02
2032	5.954		19,360,000		7,777,289		27,137,289		130,615,000	15.77
2033	6.045		16,935,000		6,725,836		23,660,836		111,255,000	13.43
2034	6.133		17,575,000		5,784,252		23,359,252		94,320,000	11.39
2035	6.263		18,240,000		4,806,524		23,046,524		76,745,000	9.27
2036	6.476		18,390,000		3,788,502		22,178,502		58,505,000	7.06
2037	6.873		19,115,000		2,757,073		21,872,073		40,115,000	4.84
2038	8.022		10,325,000		1,684,632		12,009,632		21,000,000	2.54
2039	9.581		10,675,000		1,022,816		11,697,816		10,675,000	1.29
2040	2.151		5,000,000		337,150		5,337,150		15,675,000	1.89
Totals		\$	634,275,000	\$	441,829,321	\$1	,076,104,321			

NOTE: The Capital Asset Acquisition Auction Rate Special Obligation Bonds, Series 2002B and Series 2007B were redeemed/refunded on May 30, 2008 and May 23, 2008, respectively, and replaced with the fixed rate Refunding Special Obligation Notes, Series 2008A and 2008B.



\$64,300,000

Dade County, Florida Capital Asset Acquisition Equipment Floating/Fixed Rate Special Obligation Bonds Series 1990

Dated: November 1, 1990 Final Maturity: 2010

Purpose:

The Series 1990 Bonds were issued pursuant to Ordinance No. 90-91 and Resolution No. R-1122-90 (collectively, the "Bond Ordinance") to provide funds for the acquisition and improvements of certain capital assets, that would be deemed a "capital item" (the "Equipment") for the County.

Security:

The Series 1990 Bonds are limited special obligations of the County and will be payable solely from legally available non-ad valorem revenues of the County budgeted and appropriated annually by the County pursuant to the Bond Ordinance.

Form:

The Series 1990 Bonds are Variable Rate Bonds and may, at the option of the County, be converted in whole or in part to Fixed Rate Bonds. The Variable Rate Bonds were issued as fully registered bonds in denominations of \$100,000 and any integral multiples of \$100,000 and, if converted to Fixed Rate Bonds, in denominations of \$5,000 or any integral multiples of \$5,000. Interest is due and payable the first Business Day of each month, commencing December 3, 1990, and as to Fixed Rate Bonds on April 1, and October 1, commencing with the first April 1 or October 1, which is at least four months following the applicable Fixed Rate Conversion Date.

Agents:

Registrar: Citibank, N.A., New York, New York
Successor Registrar: U.S. Bank Trust National Association,

Boston, Massachusetts

Paying Agent: Citibank, N.A., New York, New York
Successor Paying Agent: U.S. Bank Trust National Association,

Boston, Massachusetts

Tender Agent: Citibank, N.A., New York, New York

Successor Tender Agent: U.S. Bank Trust National Association,

Boston, Massachusetts

Remarketing Agent: Chase Securities, Inc., New York, New York

Successor Remarketing Agent: Lehman Brothers, Inc., New York, New York

Current Remarketing Agent: Barclays Capital

Bond Counsel: Ruden, Barnett, McCloskey, Smith, Schuster &

Russell, P.A., Miami, Florida McCrary & Dove, Miami, Florida

Letter of Credit Provider: The Sanwa Bank, Limited, New York, New York

Successor Letter of Credit

Provider: Bank of America, New York, New York (effective

February 1, 2000)

Ratings:

Moody's: Aa1/VMIG 1 Standard & Poor's: AA/A-1+

Underlying Ratings:

Moody's: Aa3 Standard & Poor's: A+

Call Provisions:

Optional Redemption:

The Series 1990 Bonds, so long as they are Variable Rate Bonds, are subject to optional redemption, at the option of the County, on or before the Fixed Rate Conversion Date on any interest payment date, in whole or in part, in the principal amount of the Variable Rate Bonds to be redeemed, without premium, plus accrued interest to the date of such redemption.

The Series 1990 Bonds that have been converted to Fixed Rate Bonds are subject to optional redemption, at the option of the County, after the Fixed Rate Conversion Date, in whole at any time, or in part on any April 1, or October 1, at the redemption prices as set forth below plus accrued interest to the date of redemption.

Remaining Term of Bonds		Initial Redemption
(in years) at Fixed Rate	Earliest Redemption Date	<u>Price</u>
12 or more	8 th Anniversary of Conversion Date	102%
Equal to or more than 9	•	
but less than 12	6 th Anniversary of Conversion Date	101
Equal to or more than 6	·	
but less than 9	4 th Anniversary of Conversion Date	100
Less than 6	Not Callable Prior to Maturity	Not Callable

Mandatory Tender:

In the event the County elects to convert all or a portion of the Variable Rate Bonds to Fixed Rate Bonds, the Variable Rate Bonds to be converted will be required to be tendered for call.

Upon the receipt by the Paying Agent/Registrar of a written notice from the Letter of Credit Provider (i) that an event of default has occurred and is continuing under the Reimbursement Agreement, or (ii) that the Letter of Credit will not be reinstated, the Variable Rate Bonds will be required to be tendered for purchase to the Paying Agent/Registrar.

Mandatory Redemption:

Prior to conversion to a Fixed Rate, the Series 1990 Bonds shall be subject to mandatory redemption by the County prior to maturity, at the principal amount of such Series 1990 Bonds to be redeemed, plus accrued interest to the redemption date and without premium, in the following amounts, on October 1 of the following years.

	Principal		Principal		Principal
<u>Year</u>	Amount	<u>Year</u>	<u>Amount</u>	<u>Year</u>	Amount
1991	\$3,100,000	1998	\$6,500,000	2005	\$ 300,000
1992	6,300,000	1999	6,400,000	2006	300,000
1993	6,500,000	2000	6,900,000	2007	300,000
1994	6,500,000	2001	500,000	2008	300,000
1995	5,800,000	2002	600,000	2009	400,000
1996	6,200,000	2003	200,000	2010*	400,000
1997	6,600,000	2004	200,000		

^{*}Final Maturity

Projects Funded with Proceeds:

Proceeds from the Series 1990 Bonds were used to purchase Equipment for the Parks Department, the Solid Waste Department, the Fire Department, the Information Technology Department, the Police Department, the Public Health Trust - Jackson Memorial Hospital, and the Country Club of Miami.

Refunded Bonds: NOT APPLICABLE

Refunded Bonds Call Date: NOT APPLICABLE

\$64,300,000

Dade County, Florida Capital Asset Acquisition Equipment Floating/Fixed Rate Special Obligation Bonds Series 1990

Debt Service Schedule

Fiscal Ye Ending Sept. 3	9	CUSIP Number	Interest Rate	Principal	Interest	т	otal Debt Service
2011	Variable	233572DP8	8.000%	\$ 400,000	\$ 16,000	\$	416,000
Totals				\$ 400,000	\$ 16,000	\$	416,000

Assumes an 8% annual interest rate.

A portion of the Series 1990 Bonds has been redeemed early through partial optional redemptions.



\$119,845,000 Miami-Dade County, Florida Capital Asset Acquisition Fixed Rate Special Obligation Bonds Series 2002A

Dated: September 19, 2002 Final Maturity: 2013

Purpose:

The Series 2002A Bonds were issued pursuant to Ordinance No. 02-135 and Resolution No. R-814-02 (collectively, the "Bond Ordinance") to provide funds for the purchase and improvements of certain capital assets and to fund a Reserve Fund on the Series 2002A Bonds for the County.

Security:

The Series 2002A Bonds are limited special obligations of the County and will be payable solely from legally available non-ad valorem revenues of the County budgeted and appropriated annually and actually deposited by the County in the Debt Service Account created under the Bond Ordinance.

Form:

The Series 2002A Bonds Fixed Rate Bonds are fully registered bonds initially registered in the name of Cede & Co, as nominee of The Depository Trust Company, New York, New York. The Series 2002A Bonds were issued in book-entry-only form (without certificates) in denominations of \$5,000 and integral multiples of \$5,000. The Series 2002A Bonds will bear interest at fixed rates of interest commencing on April 1, 2003 and on each subsequent October 1 and April 1 until maturity and will not be subject to redemption or conversion to any other Rate Mode.

Agents:

Registrar: JPMorgan Chase Bank, New York, New York

Successor Registrar:

Effective July 1, 2008: The Bank of New York Mellon, New York, New York

Paying Agent: JPMorgan Chase Bank, New York, New York

Successor Paying Agent:

Effective July 1, 2008: The Bank of New York Mellon, New York, New York

Bond Counsel: Greenberg Traurig, P.A., Miami, Florida

Edwards and Carstarphen, Miami, Florida

Insurance Provider: Ambac Assurance Corporation Reserve Fund Surety Provider: Ambac Assurance Corporation

Original Insured Ratings:

Moody's: Aaa Standard & Poor's: AAA

Underlying Ratings:

Moody's: Aa3 Standard & Poor's: A+

Call Provisions:

Optional Redemption:

The Series 2002A Bonds are not subject to Optional Redemption.

Mandatory Redemption:

The Series 2002A Bonds are not subject to Mandatory Redemption.

Projects Funded with Proceeds:

Proceeds from the Series 2002A Bonds were used to purchase and refurbish the following capital assets: Elections - voting machines, the Coral Gables Courthouse (building), Transit Agency buses, other Transit Agency equipment, the Martin Luther King Office Building furniture, Country Club of Miami, Fire Department Equipment, Crandon Clubhouse Construction, Solid Waste Equipment, Miami-Dade Permitting and Inspection Center, and the Metro Zoo Aviary.

Refunded Bonds: NOT APPLICABLE

Refunded Bonds Call Date: NOT APPLICABLE

\$119,845,000

Miami-Dade County, Florida Capital Asset Acquisition

Fixed Rate Special Obligation Bonds

Series 2002A

Debt Service Schedule

Fiscal	Year
--------	------

Ending Sept. 30,	Туре	CUSIP Number	Interest Rate	Principal	Interest	Total Debt Service
2011	Serial	59333NHJ5	3.450%	\$ 13,195,000	\$ 2,015,273	\$ 15,210,273
		59333NHV8	5.000			
2012	Serial	59333NHK2	3.550	13,830,000	1,375,983	15,205,983
		59333NHW6	5.000			
2013	Serial	59333NHL0	3.650	14,525,000	701,883	15,226,883
		59333NHX4	5.000			
Totals				\$ 41,550,000	\$ 4,093,139	\$ 45,643,139



\$50,000,000

Miami-Dade County, Florida Capital Asset Acquisition Floating Rate (MUNI-CPI) Special Obligation Bonds Series 2004A

Dated: April 27, 2004 Final Maturity: 2014

Purpose:

The Series 2004A Bonds were issued pursuant to Ordinance No. 04-43 and Resolution No. R-225-04 (collectively, the "Bond Ordinance") to provide funds for the purchase and improvements of certain Capital Assets and to pay for a Reserve Account Credit Facility in an amount equal to the Reserve Account Requirement for the Series 2004A Bonds.

Security:

The Series 2004A Bonds are limited special obligations of the County and will be payable solely from legally available non-ad valorem revenues of the County budgeted and appropriated annually and actually deposited by the County in the Debt Service Fund created under the Bond Ordinance.

Form:

The Series 2004A Muni-CPI Rate Bonds are fully registered bonds initially registered in the name of Cede & Co, as nominee of The Depository Trust Company, New York, New York. The Series 2004A Bonds were made in book-entry-only form (without certificates) in denominations of \$5,000 and integral multiples of \$5,000. The Series 2004A Bonds will bear interest at the Muni-CPI Rate payable commencing on October 1, 2004 and on each subsequent April 1 and October 1 until maturity. Principal of the Series 2004A Bonds shall be payable at the corporate trust offices of the Bond Registrar and Paying Agent.

Agents:

Registrar: Wells Fargo Bank, National Association, Minneapolis, Minnesota Paying Agent: Wells Fargo Bank, National Association, Minneapolis, Minnesota

Bond Counsel: Holland and Knight LLP, Miami, Florida

Law Offices of Steve E. Bullock, P.A., Miami, Florida

Disclosure Counsel: Golden & Associates, P.C., Atlanta, Georgia

De La Pena & Associates, P.A., Miami, Florida

Law Offices Williams & Associates, P.A., Miami, Florida

Ricardo Bajandas, P.A., Miami, Florida Financial Guaranty Insurance Company

Reserve Fund Surety Provider: Financial Guaranty Insurance Company
Calculation Agent: J.P. Morgan Securities, Inc., New York, New York

Original Insured Ratings:

Insurance Provider:

Moody's: Aaa Standard & Poor's: AAA

Underlying Ratings:

Moody's: Aa3 Standard & Poor's: A+

Call Provisions:

Optional Redemption: The Series 2004A Bonds are not subject to Optional Redemption.

Mandatory Redemption: NOT SUBJECT TO MANDATORY REDEMPTION

Projects Funded with Proceeds:

Proceeds from the Series 2004A Bonds were used to purchase and refurbish the following Capital Assets: Fire Rescue Helicopter; safety improvements to several correctional facilities; mainframe computer system and three IBM Regatta platforms for the Enterprise Technology Services Department; hardware and software for implementation of an "answer center"; build out of the Martin Luther King Office Building; new fire engines and rescue vehicles; and the construction of a four lane bridge and related right-of-ways located at N.W. 97th Avenue, over S.R. 836 from Fontainebleau Boulevard to the North of NW 13th Street.

Refunded Bonds: NOT APPLICABLE

Refunded Bonds Call Date: NOT APPLICABLE

\$50,000,000

Miami-Dade County, Florida Capital Asset Acquisition Floating Rate (MUNI-CPI) Special Obligation Bonds Series 2004A

Debt Service Schedule

Fiscal Year Ending Sept. 30,	Туре	CUSIP Number	Interest Rate	Principal	Interest	Total Debt Service
2011	Term 2	59333NJD6	3.390%	\$ 10,000,000	\$ 1,104,250	\$ 11,104,250
2012					789,830	789,830
2013					787,670	787,670
2014	Term 3	59333NJE4	3.390	 25,000,000	788,750	25,788,750
Total				\$ 35,000,000	\$ 3,470,500	\$ 38,470,500

This table assumes that the Muni CPI Rate on the Series 2004A Bonds will be fully offset by the variable rate payments made by the Counterparty under the Interest Rate Swap and that the County's net payments will equal 3.155%, which is the assumed floating rate payable under the Interest Rate Swap, based on the average BMA Rate over the last 10 years, plus 23.5 basis points.



\$72,725,000

Miami-Dade County, Florida Capital Asset Acquisition Fixed Rate Special Obligation Bonds Series 2004B

Dated: September 29, 2004 Maturity: 2035

Purpose:

The Series 2004B Bonds were issued pursuant to Ordinance No. 04-43 and Resolution No. R-844-04 (collectively, the "Bond Ordinance") to provide funds for the purchase and improvements of certain capital assets and to pay for a Reserve Account Credit Facility in an amount equal to the Reserve Account Requirement for the Series 2004B Bonds.

Security:

The Series 2004B Bonds are limited special obligations of the County and will be payable solely from legally available non-ad valorem revenues of the County budgeted and appropriated annually and actually deposited by the County in the Debt Service Fund created under the Bond Ordinance.

Form:

The Series 2004B Bonds Fixed Rate Bonds are fully registered bonds initially registered in the name of Cede & Co, as nominee of The Depository Trust Company, New York, New York. The Series 2004B Bonds were made in book-entry-only form (without certificates) in denominations of \$5,000 and integral multiples of \$5,000. The Series 2004B Bonds will bear interest at fixed rates of interest commencing on April 1, 2005 and on each subsequent October 1 and April 1 until maturity.

Agents:

Registrar: Deutsche Bank Trust Company Americas, New York, New York Paying Agent: Deutsche Bank Trust Company Americas, New York, New York

Bond Counsel: Squire, Sanders & Dempsey L.L.P., Miami, Florida

The Knox Firm, Miami, Florida

Disclosure Counsel: Ruden, McClosky, Smith, Schuster & Russell, P.A.,

Miami, Florida

Lacasa & Associates, Miami, Florida

Insurance Provider: MBIA Insurance Corporation Reserve Fund Surety Provider: MBIA Insurance Corporation

Original Insured Ratings:

Moody's: Aaa Standard & Poor's: AAA

Underlying Ratings:

Moody's: Aa3 Standard & Poor's: A+

Call Provisions:

Optional Redemption:

The Series 2004B Bonds maturing on and after April 1, 2015 may be redeemed prior to maturity at the election or direction of the County, in whole or in part, at any time on or after April 1, 2014 at a redemption price equal to 100% of the principal amount of each Series 2004B Bonds or portion of such Series 2004B Bonds to be redeemed, plus accrued interest, if any, to the date of redemption, without premium.

Mandatory Redemption:

Series 2004B Term Bonds maturing on April 1, 2019, April 1, 2024 and April 1, 2035 are subject to redemption, in part through application of Sinking Fund Installments as follows, at the redemption price of one hundred percent (100%) of the principal amount of each Series 2004B Bonds or portion of such Series 2004B Bond to be redeemed, plus accrued interest, if any, to the date of redemption on April 1 of the years set forth below:

Redemption Dates (October 1) 2015	Principal Amount
	\$3,260,000
2016	3,265,000
2017	2,910,000
2018	2,910,000
2019 (Final Maturity-2019 Term)	2,915,000
2020	2,920,000
2021	1,735,000
2022	1,735,000
2023	1,735,000
2024 (Final Maturity-2024 Term)	1,735,000
2025	1,730,000
2026	550,000
2027	550,000
2028	550,000
2029	550,000
2030	550,000
2031	550,000
2032	550,000
2033	550,000
2034	550,000
2035 (Final Maturity-2035 Term)	550,000

Projects Funded with Proceeds:

Proceeds from the Series 2004B Bonds were used to: pay for the cost of the build out of the Answer Center Building; purchase the Elections Department Office Building and pay the cost of the build out of such building; purchase garbage carts for the Solid Waste Department; renovate and improve various County buildings and facilities to make them more accessible to people with disabilities; renovate the exterior of the Miami-Dade County Courthouse; renovate the South Golf Course at the Golf Club of Miami owned by the County; construct and upgrade the Fire Department's UHF Radio System, including the construction of radio towers; and improve the fire and safety assets at several County correctional facilities.

Refunded Bonds: NOT APPLICABLE

Refunded Bonds Call Date: NOT APPLICABLE

\$72,725,000

Miami-Dade County, Florida Capital Asset Acquisition Fixed Rate Special Obligation Bonds Series 2004B

Debt Service Schedule

riscai rear						
Ending		CUSIP	Interest			Total Debt
Sept. 30,	Type	Number	Rate	Principal	Interest	Service
2011	Serial	59333NJL8	3.125%	\$ 4,810,000	\$ 2,254,131	\$ 7,064,131
2012	Serial	59333NJM6	3.375	4,850,000	2,103,819	6,953,819
		59333NJN4	5.000			
2013	Serial	59333NJP9	3.500	3,330,000	1,887,725	5,217,725
		59333NJQ7	5.000			
2014	Serial	59333NJR5	3.600	3,330,000	1,743,875	5,073,875
		59333NJS3	5.000			
2015	Term 1	59333NJT1	5.000	3,260,000	1,599,425	4,859,425
2016	Term 1	59333NJT1	5.000	3,265,000	1,436,425	4,701,425
2017	Term 1	59333NJT1	5.000	2,910,000	1,273,175	4,183,175
2018	Term 1	59333NJT1	5.000	2,910,000	1,127,675	4,037,675
2019	Term 1	59333NJT1	5.000	2,915,000	982,175	3,897,175
2020	Term 2	59333NJU8	5.000	2,920,000	836,425	3,756,425
2021	Term 2	59333NJU8	5.000	1,735,000	690,425	2,425,425
2022	Term 2	59333NJU8	5.000	1,735,000	603,675	2,338,675
2023	Term 2	59333NJU8	5.000	1,735,000	516,925	2,251,925
2024	Term 2	59333NJU8	5.000	1,735,000	430,175	2,165,175
2025	Term 3	59333NJV6	4.750	1,730,000	343,425	2,073,425
2026	Term 3	59333NJV6	4.750	550,000	261,250	811,250
2027	Term 3	59333NJV6	4.750	550,000	235,125	785,125
2028	Term 3	59333NJV6	4.750	550,000	209,000	759,000
2029	Term 3	59333NJV6	4.750	550,000	182,875	732,875
2030	Term 3	59333NJV6	4.750	550,000	152,750	702,750
2031	Term 3	59333NJV6	4.750	550,000	130,625	680,625
2032	Term 3	59333NJV6	4.750	550,000	104,500	654,500
2033	Term 3	59333NJV6	4.750	550,000	78,375	628,375
2034	Term 3	59333NJV6	4.750	550,000	52,250	602,250
2035	Term 3	59333NJV6	4.750	 550,000	26,125	576,125
Totals				\$ 48,670,000	\$ 19,262,350	\$ 67,932,350



\$210,270,000 Miami-Dade County, Florida Capital Asset Acquisition Special Obligation Bonds Series 2007A

Dated: May 24, 2007 Final Maturity: 2037

Purpose:

The Series 2007A Bonds were issued pursuant to Ordinance No. 07-51 and Resolution No. R-342-07 to provide funds, together with other legally available funds of the County, for the purchase and improvement of certain capital assets, including buildings occupied or to be occupied by the County and its various departments, and agencies and paying certain costs incurred in connection with the issuance of the Series 2007A Bonds, including paying the premiums for a financial guaranty insurance policy and a Reserve Account Credit Facility in an amount equal to the Reserve Account Requirement for the Series 2007A Bonds.

Security:

The Series 2007A are limited special obligations of the County and will be payable solely from legally available non-ad valorem revenues of the County budgeted and appropriated annually and actually deposited by the County in the Debt Service Fund created under the Bond Ordinance.

Form:

The Series 2007A Bonds were issued as fully registered bonds in denominations of \$5,000 or any integral multiples of \$5,000. The Series 2007A Bonds are in book-entry only form and are registered initially to The Depository Trust Company, New York, New York. Interest is payable semi-annually on April 1 and October 1 of each year, commencing October 1, 2007.

Agents:

Registrar: The Bank of New York, New York, New York

Successor Registrar:

Effective July 1, 2008: The Bank of New York Mellon, New York, New York

Paying Agent: The Bank of New York, New York, New York

Successor Paying Agent:

Effective July 1, 2008: The Bank of New York Mellon, New York, New York Squire, Sanders & Dempsey L.L.P., Miami, Florida

KnoxSeaton, Miami, Florida

Disclosure Counsel: Hogan & Hartson LLP, Miami, Florida

McGhee & Associates, Miami, Florida and

Law Offices Jose A. Villalobos, P.A., Miami, Florida

Insurance Provider: Ambac Assurance Corporation
Reserve Fund Surety Provider: Ambac Assurance Corporation

Original Insured Ratings:

Moody's: Aaa Standard &Poor's: AAA

Underlying Ratings:

Moody's: Aa3 Standard & Poor's: A+

Call Provisions:

Optional Redemption:

The Series 2007A Bonds maturing on or before April 1, 2017 shall not be subject to optional redemption prior to maturity. The Series 2007A Bonds maturing on or after April 1, 2018 shall be subject to optional redemption prior to maturity, at the option of the County, in whole or in part on any date, on or after April 1, 2017, in such order of maturity specified by the County and within a maturity by lot, at a redemption price equal to 100% of the principal amount of such Series 2007A Bonds to be redeemed, plus accrued interest to the Redemption Date, and without premium.

Mandatory Redemption:

The Series 2007A Bonds maturing on April 1, 2032 and 2037 are subject to mandatory sinking fund redemption in part prior to maturity, by lot, at a redemption price equal to 100% of the principal amount of the Series 2007A Bonds to be redeemed, in the years and principal amounts set forth below.

<u>Year</u>	<u>Amounts</u>
2028	\$ 8,540,000
2029	8,940,000
2030	9,365,000
2031	9,815,000
2032 (Final Maturity - 2032 Term)	10,275,000
2033	7,590,000
2034	7,945,000
2035	8,320,000
2036	8,715,000
2037 (Final Maturity - 2037 Term)	9,125,000

Projects Funded with Proceeds:

Proceeds from the Series 2007A Bonds were used to acquire, construct improve or renovate the following:

(1) Overtown I - Acquisition	\$90,040,000
(2) Overtown II - Fit Up	27,516,000
(3) Purchase of MLK Building	27,000,000
(4) Purchase and Build-up of TECO Chiller Plant	19,100,000
(5) Scott/Carver Hope VI Project	16,341,000
(6) ETSF Radio Towers Project	5,000,000
(7) Corrections Fire System	10,800,000
(8) New Trade Shops - GSA	20,000,000
(9) 100 South Biscayne - Fit Up	750,000

Refunded Bonds: NOT APPLICABLE

Refunded Bonds Call Date: NOT APPLICABLE

\$210,270,000

Miami-Dade County, Florida Capital Asset Acquisition Fixed Rate Special Obligation Bonds

Series 2007A

Debt Service Schedule

Fiscal Year								
Ending		CUSIP	Interest					Total Debt
Sept. 30,	Type	Number	Rate		Principal		Interest	Service
2011	Serial	59333 NLE1	4.000%	\$	2,485,000	\$	9,557,025	\$ 12,042,025
2011		59333 NLF8	5.000		2,095,000			2,095,000
2012	Serial	59333 NLG6	4.000		4,780,000		9,352,875	14,132,875
2013	Serial	59333 NLH4	4.000		2,850,000		9,161,675	12,011,675
2013		59333 NLJ0	5.000		1,945,000			1,945,000
2014	Serial	59333 NLK7	4.000		2,600,000		8,950,425	11,550,425
2014		59333 NLL5	5.000		2,410,000			2,410,000
2015	Serial	59333 NLM3	4.000		2,175,000		8,725,925	10,900,925
2015		59333 NLN1	5.000		3,060,000			3,060,000
2016	Serial	59333 NLP6	4.000		1,575,000		8,485,925	10,060,925
2016		59333 NLQ4	5.000		3,905,000			3,905,000
2017	Serial	59333 NLR2	4.000		3,200,000		8,227,675	11,427,675
2017		59333 NLS0	5.000		2,530,000			2,530,000
2018	Serial	59333 NLT8	5.000		5,980,000		7,973,175	13,953,175
2019	Serial	59333 NLU5	5.000		6,280,000		7,674,175	13,954,175
2020	Serial	59333 NLV3	5.000		6,595,000		7,360,175	13,955,175
2021	Serial	59333 NLW1	5.000		6,935,000		7,030,425	13,965,425
2022	Serial	59333 NLX9	5.000		7,270,000		6,683,675	13,953,675
2023	Serial	59333 NLY7	5.000		7,640,000		6,320,175	13,960,175
2024	Serial	59333 NLZ4	5.000		8,020,000		5,938,175	13,958,175
2025	Serial	59333 NMA8	5.000		8,415,000		5,537,175	13,952,175
2026	Serial	59333 NMB6	5.000		8,850,000		5,116,425	13,966,425
2027	Serial	59333 NMC4	5.000		9,280,000		4,673,925	13,953,925
2028	Term 1	59333 NMD2	4.400		8,540,000		4,209,925	12,749,925
2029	Term 1	59333 NMD2	4.400		8,940,000		3,804,275	12,744,275
2030	Term 1	59333 NMD2	4.400		9,365,000		3,379,625	12,744,625
2031	Term 1	59333 NMD2	4.400		9,815,000		2,934,787	12,749,787
2032	Term 1	59333 NMD2	4.400		10,275,000		2,468,575	12,743,575
2033	Term 2	59333 NME0	4.420		7,590,000		1,980,513	9,570,513
2034	Term 2	59333 NME0	4.420		7,945,000		1,619,987	9,564,987
2035	Term 2	59333 NME0	4.420		8,320,000		1,242,600	9,562,600
2036	Term 2	59333 NME0	4.420		8,715,000		847,400	9,562,400
2037	Term 2	59333 NME0	4.420		9,125,000		433,438	9,558,438
Totals				\$ ^	199,505,000	\$ 1	49,690,150	\$ 349,195,150



\$136,320,000 Miami-Dade County, Florida Capital Asset Acquisition Special Obligation Bonds Series 2009A

Dated: September 3, 2009 Final Maturity: 2039

Purpose:

The Series 2009A Bonds were issued pursuant to Ordinance Nos. 07-51 and 09-48 and Resolution No. R-907-09 to provide funds, together with other legally available funds of the County, for the purchase and improvement of certain capital assets, including buildings occupied or to be occupied by the County and its various departments, and agencies and paying certain costs incurred in connection with the issuance of the Series 2009A Bonds, including paying the premiums for a financial guaranty insurance policy.

Security:

The Series 2009A are limited special obligations of the County and will be payable solely from legally available non-ad valorem revenues of the County budgeted and appropriated annually and actually deposited by the County in the Debt Service Fund created under the Bond Ordinance.

Form:

The Series 2009A Bonds were issued as fully registered bonds in denominations of \$5,000 or any integral multiples of \$5,000. The Series 2009A Bonds are in book-entry only form and are registered initially to The Depository Trust Company, New York, New York. Interest is payable semi-annually on April 1 and October 1 of each year, commencing April 1, 2010.

Agents:

Registrar: Regions Bank, Jacksonville, Florida
Paying Agent: Regions Bank, Jacksonville, Florida
Bond Counsel: Greenberg Traurig, P.A., Miami, Florida
Edwards & Associates, P.A. Miami, Florida

Edwards & Associates, P.A. Miami, Flor

Disclosure Counsel: Hogan & Hartson LLP, Miami, Florida

McGhee & Associates LLC, Miami, Florida and Law Offices Jose A. Villalobos, P.A., Miami, Florida

Insurance Provider: Assured Guaranty

Original Insured Ratings:

Moody's: Aa2 Standard &Poor's: AAA

Underlying Ratings:

Moody's: Aa3 Standard & Poor's: A+

Call Provisions:

Optional Redemption:

The Series 2009A Bonds maturing on or before April 1, 2019 shall not be subject to optional redemption prior to maturity. The Series 2009A Bonds maturing on or after April 1, 2020 shall be subject to optional redemption by the County prior to maturity, in whole or in part, at any time, on or after April 1, 2019, in such order of maturity specified by the County and by lot within a maturity, at a redemption price equal to 100% of the principal amount of the Series 2009A Bonds or portion of such Series 2009A Bonds to be redeemed, plus accrued interest to the date of redemption, and without premium.

Mandatory Redemption:

The Series 2009A Bonds maturing on April 1, 2029, 2034 and 2039 are subject to mandatory sinking fund redemption in part prior to maturity, by lot, at a redemption price equal to 100% of the principal amount of the Series 2009A Bonds to be redeemed, in the years and principal amounts set forth below.

<u>Year</u>	<u>Amounts</u>
2028	\$6,055,000
2029 (Final Maturity - 2029 Term)	6,235,000
2030	2,550,000
2031	2,550,000
2032	2,555,000
2033	2,555,000
2034 (Final Maturity - 2034 Term)	2,560,000
2035	2,560,000
2036	2,565,000
2037	2,565,000
2038	2,570,000
2039 (Final Maturity - 2039 Term)	2,575,000

Projects Funded with Proceeds:

Proceeds from the Series 2009A Bonds were used for:

- 1. Port of Miami Projects Construction and/or Acquisition of Capital Assets
- 2. Public Health Trust Construction and Capital Equipment Purchases
- 3. Various Capital Projects:
 - a. Close-out Costs for Various Capital Projects
 - b. Cyber Security
 - c. Design and Construction of the West Lot Multi-Use Facility
 - d. Light Speed Facility Phase One

Refunded Bonds: NOT APPLICABLE

Refunded Bonds Call Date: NOT APPLICABLE

\$136,320,000 Miami-Dade County, Florida Capital Asset Acquisition Special Obligation Bonds Series 2009A

Debt Service Schedule

Fiscal Year									
Ending	T	CUSIP	Interest		Data street		In 4 4		Total Debt
Sept. 30,	Type	Number	Rate	Φ.	Principal	Φ.	Interest	Φ.	Service
2011	Serial	59333 NN U3	3.000%	\$	1,115,000	\$	6,247,398	\$	7,362,398
0010	0	59333 NR F2	5.000		2,000,000		0.440.040		2,000,000
2012	Serial	59333 NN V1	3.000		1,790,000		6,113,948		7,903,948
		59333 NR G0	5.000		2,000,000				2,000,000
2013	Serial	59333 NN W9	3.500		3,115,000		5,960,248		9,075,248
		59333 NR H8	5.000		3,000,000				3,000,000
2014	Serial	59333 NN X7	3.500		1,975,000		5,701,223		7,676,223
		59333 NR J4	5.000		4,295,000				4,295,000
2015	Serial	59333 NN Y5	3.500		3,175,000		5,417,348		8,592,348
		59333 NR K1	5.000		3,260,000				3,260,000
2016	Serial	59333 NN Z2	3.500		3,285,000		5,143,223		8,428,223
		59333 NR L9	5.000		3,325,000				3,325,000
2017	Serial	59333 NP A5	4.000		3,000,000		4,861,998		7,861,998
		59333 NR M7	5.000		3,785,000				3,785,000
2018	Serial	59333 NP B3	4.000		3,960,000		4,552,748		8,512,748
		59333 NR N5	5.000		3,020,000				3,020,000
2019	Serial	59333 NP C1	4.000		4,940,000		4,243,348		9,183,348
		59333 NR P0	5.000		2,235,000				2,235,000
2020	Serial	59333 NP D9	4.250		4,980,000		3,933,998		8,913,998
2021	Serial	59333 NP E7	4.400		5,090,000		3,722,348		8,812,348
2022	Serial	59333 NP F4	4.500		5,200,000		3,498,388		8,698,388
2023	Serial	59333 NP G2	4.500		5,320,000		3,264,388		8,584,388
2024	Serial	59333 NP H0	4.750		5,450,000		3,024,988		8,474,988
2025	Serial	59333 NP J6	4.750		5,590,000		2,766,113		8,356,113
2026	Serial	59333 NP K3	4.875		5,735,000		2,500,588		8,235,588
2027	Serial	59333 NP L1	5.000		5,885,000		2,221,006		8,106,006
2028	Term 1	59333 NP N7	5.000		6,055,000		1,926,756		7,981,756
2029	Term 1	59333 NP N7	5.000		6,235,000		1,624,006		7,859,006
2030	Term 2	59333 NP T4	5.125		2,550,000		1,312,256		3,862,256
2031	Term 2	59333 NP T4	5.125		2,550,000		1,181,569		3,731,569
2032	Term 2	59333 NP T4	5.125		2,555,000		1,050,881		3,605,881
2033	Term 2	59333 NP T4	5.125		2,555,000		919,938		3,474,938
2034	Term 2	59333 NP T4	5.125		2,560,000		788,994		3,348,994
2035	Term 3	59333 NP Y3	5.125		2,560,000		657,794		3,217,794
2036	Term 3	59333 NP Y3	5.125		2,565,000		526,594		3,091,594
2037	Term 3	59333 NP Y3	5.125		2,565,000		395,138		2,960,138
2038	Term 3	59333 NP Y3	5.125		2,570,000		263,681		2,833,681
2039	Term 3	59333 NP Y3	5.125		2,575,000		131,969		2,706,969
Totals				\$ ^	134,420,000	\$	83,952,875	\$	218,372,875



\$45,160,000

Miami-Dade County, Florida **Capital Asset Acquisition**

Taxable Special Obligation Bonds (Build America Bonds – Direct-Payment to Issuer) Series 2009B

Dated: September 3, 2009 Final Maturity: 2039

Purpose:

The Series 2009B Bonds were issued pursuant to Ordinance Nos. 07-51 and 09-48 and Resolution No. R-907-09 to provide funds, together with other legally available funds of the County, for the purchase and improvement of certain capital assets, including buildings occupied or to be occupied by the County and its various departments, and agencies and paying certain costs incurred in connection with the issuance of the Series 2009B Bonds, including paying the premiums for a financial guaranty insurance policy.

Security:

The Series 2009B are limited special obligations of the County and will be payable solely from legally available non-ad valorem revenues of the County budgeted and appropriated annually and actually deposited by the County in the Debt Service Fund created under the Bond Ordinance.

The Series 2009B Bonds were issued as fully registered bonds in denominations of \$5,000 or any integral multiples of \$5,000. The Series 2009B Bonds are in book-entry only form and are registered initially to The Depository Trust Company, New York, New York. Interest is payable semi-annually on April 1 and October 1 of each year, commencing April 1, 2010.

Agents:

Registrar: Regions Bank, Jacksonville, Florida Regions Bank, Jacksonville, Florida Paying Agent: Bond Counsel: Greenberg Traurig, P.A., Miami, Florida

Edwards & Associates, P.A., Miami, Florida

Disclosure Counsel: Hogan & Hartson LLP, Miami, Florida

McGhee & Associates LLC, Miami, Florida and Law Offices Jose A. Villalobos, P.A., Miami, Florida

Insurance Provider: **Assured Guaranty**

Original Insured Ratings:

Moody's: Aa2 Standard & Poor's: AAA

Underlying Ratings:

Moodv's: Aa3 Standard & Poor's: Α+

Call Provisions:

Optional Redemption:

The Series 2009B Bonds maturing on or after April 1, 2020 shall be subject to optional redemption prior to maturity. The Series 2009B Bonds maturing on or after April 1, 2020 shall be subject to optional redemption by the County prior to maturity, in whole or in part on any date, at any time on or after April 1, 2019, and if in part, in such order of maturity specified by the County and by lot within a maturity, at a redemption price equal to 100% of the principal amount of the Series 2009B Bonds or portion of such Series 2009B Bonds to be redeemed, plus accrued interest to the date of redemption and without premium.

Mandatory Redemption:

The Series 2009B Bonds maturing on April 1, 2022, 2029, 2034 and 2039 are subject to mandatory sinking fund redemption in part prior to maturity, by lot, at a redemption price equal to 100% of the principal amount of the Series 2009B Bonds to be redeemed, in the years and principal amounts set forth below.

<u>Year</u>	<u>Amounts</u>
2020	\$1,470,000
2021	1,530,000
2022 (Final Maturity - 2022 Term)	1,590,000
2023	1,655,000
2024	1,725,000
2025	1,800,000
2026	1,880,000
2027	1,960,000
2028	2,045,000
2029 (Final Maturity - 2029 Term)	2,135,000
2030	2,230,000
2031	2,330,000
2032	2,435,000
2033	2,540,000
2034 (Final Maturity - 2034 Term)	2,655,000
2035	2,775,000
2036	2,900,000
2037	3,030,000
2038	3,165,000
2039 (Final Maturity - 2039 Term)	3,310,000

Designation of Series 2009B Bonds as "Build America Bonds"

The County has designated the Series 2009B Bonds as "Build America Bonds" for purposes of the Internal Revenue Code of 1986, as amended (the "Code") and elected to receive a cash subsidy from the United States Treasury in connection therewith. Under the Code, the County will receive such cash subsidy payments from the Untied States Treasury equal to 35% of the interest payable on the Series 2009B Bonds.

Projects Funded with Proceeds:

Proceeds from the Series 2009B Bonds were used for:

Various Capital Projects:

- a. Close-out Costs for various capital projects
- b. Design and Construction of the West Lot Multi Use Facility
- c. Light Speed Facility Phase One

Refunded Bonds: NOT APPLICABLE

Refunded Bonds Call Date: NOT APPLICABLE

\$45,160,000

Miami-Dade County, Florida Capital Asset Acquisition Taxable Special Obligation Bonds (BABs) Series 2009B

Debt Service Schedule

Fiscal Year						
Ending		CUSIP	Interest			Total Debt
Sept. 30,	Type	Number	Rate	Principal	Interest	Service
2011					\$ 3,060,234	\$ 3,060,234
2012					3,060,234	3,060,234
2013					3,060,234	3,060,234
2014					3,060,234	3,060,234
2015					3,060,234	3,060,234
2016					3,060,234	3,060,234
2017					3,060,234	3,060,234
2018					3,060,234	3,060,234
2019					3,060,234	3,060,234
2020	Term 1	59333 NQ M8	6.050%	\$ 1,470,000	3,060,234	4,530,234
2021	Term 1	59333 NQ M8	6.050	1,530,000	2,971,299	4,501,299
2022	Term 1	59333 NQ M8	6.050	1,590,000	2,878,734	4,468,734
2023	Term 2	59333 NQ U0	6.720	1,655,000	2,782,539	4,437,539
2024	Term 2	59333 NQ U0	6.720	1,725,000	2,671,323	4,396,323
2025	Term 2	59333 NQ U0	6.720	1,800,000	2,555,403	4,355,403
2026	Term 2	59333 NQ U0	6.720	1,880,000	2,434,443	4,314,443
2027	Term 2	59333 NQ U0	6.720	1,960,000	2,308,107	4,268,107
2028	Term 2	59333 NQ U0	6.720	2,045,000	2,176,395	4,221,395
2029	Term 2	59333 NQ U0	6.720	2,135,000	2,038,971	4,173,971
2030	Term 3	59333 NQ Z9	6.870	2,230,000	1,895,499	4,125,499
2031	Term 3	59333 NQ Z9	6.870	2,330,000	1,742,298	4,072,298
2032	Term 3	59333 NQ Z9	6.870	2,435,000	1,582,227	4,017,227
2033	Term 3	59333 NQ Z9	6.870	2,540,000	1,414,943	3,954,943
2034	Term 3	59333 NQ Z9	6.870	2,655,000	1,240,445	3,895,445
2035	Term 4	59333 NR E5	6.970	2,775,000	1,058,046	3,833,046
2036	Term 4	59333 NR E5	6.970	2,900,000	864,629	3,764,629
2037	Term 4	59333 NR E5	6.970	3,030,000	662,499	3,692,499
2038	Term 4	59333 NR E5	6.970	3,165,000	451,308	3,616,308
2039	Term 4	59333 NR E5	6.970	3,310,000	230,707	3,540,707
Totals				\$ 45,160,000	\$ 64,562,155	\$ 109,722,155



Delivering Excellence Every Day

\$15,925,000 Miami-Dade County, Florida Capital Asset Acquisition Special Obligation Bonds Series 2010A

Dated: August 31, 2010 Final Maturity: 2019

Purpose:

The Series 2010A Bonds were issued pursuant to Ordinance Nos. 07-51 and 09-48 and Resolution No. R-698-10 to provide funds, together with other legally available funds of the County, for the purchase and improvement of certain capital assets, including buildings occupied or to be occupied by the County and its various departments, and agencies make a deposit to the Reserve Account and paying certain costs incurred in connection with the issuance of the Series 2010A Bonds, including paying the premium for a municipal bond insurance policy.

Security:

The Series 2010A are limited special obligations of the County and will be payable solely from legally available non-ad valorem revenues of the County budgeted and appropriated annually and actually deposited by the County in the Debt Service Fund created under the Bond Ordinance.

Form:

The Series 2010A Bonds were issued as fully registered bonds in denominations of \$5,000 or any integral multiples of \$5,000. The Series 2010A Bonds are in book-entry only form and are registered initially to The Depository Trust Company, New York, New York. Interest is payable semi-annually on April 1 and October 1 of each year, commencing April 1, 2011.

Agents:

Registrar: The Bank of New York Mellon, New York, New York Paying Agent: The Bank of New York Mellon, New York, New York

Bond Counsel: Hogan Lovells US LLP, Miami, Florida

Law Offices Steve E. Bullock, P.A., Miami, Florida

Disclosure Counsel: Edwards Angell Palmer & Dodge LLP, West Palm Beach, Florida

Rasco Klock Reininger Perez Esquenazi Vigil & Nieto,

Coral Gables, Florida

Insurance Provider: Assured Guaranty

(with respect to certain of the Series 2010A Bonds)

Original Insured Ratings:

Moody's: Aa3 Standard &Poor's: AAA

Underlying Ratings:

Moody's: Aa3 Standard & Poor's: A+

Call Provisions:

Optional Redemption:

The Series 2010A Bonds shall not be subject to optional redemption prior to maturity.

Projects Funded with Proceeds:

Proceeds from the Series 2010A Bonds were used to partially fund:

- 1. Overtown Tower II Project:
 - a) Acquisition of office building
 - b) Equipping and information technology
 - c) Contingency costs
- 2. Causeway Projects:
 - a) Procurement and installation of new toll equipment at Rickenbacker and Venetian Causeways
 - Shoreline stabilization, beach re-nourishment, stormwater management, parking improvements, invasive vegetation removal, and installation of upland area to prevent erosion of the Rickenbacker Causeway Barrier Islands
 - c) Structural repairs to the William Powell Bridge (Rickenbacker Causeway)
 - d) Planning and design of construction plans for new bridge system for future replacement of the 12 existing bridges that connect the City of Miami to Miami Beach.
 - e) Rehabilitation of bridges along the Venetian Causeway

Refunded Bonds: NOT APPLICABLE

Refunded Bonds Call Date: NOT APPLICABLE

\$15,925,000 Miami-Dade County, Florida Capital Asset Acquisition Special Obligation Bonds Series 2010A Debt Service Schedule

Fiscal Year Ending CUSIP Interest **Total Debt** Sept. 30, Service **Type** Number Rate **Principal** Interest 1,337,925 965,000 2011 Serial 59333NRQ8 3.000% 372,925 2012 Serial 59333NRR6 4.000 1,625,000 598,400 2,223,400 2013 Serial 59333NRS4 4.000 1,690,000 533,400 2,223,400 Serial 465,800 2014(*) 59333NRT2 4.000 1,755,000 2,220,800 2015(*) Serial 59333NRU9 4.000 1,825,000 395,600 2,220,600 2016(*) Serial 59333NRV7 4.000 1,900,000 322,600 2,222,600 2017(*) Serial 4.000 1,975,000 246,600 2,221,600 59333NRW5 2018(*) Serial 4.000 2,055,000 167,600 2,222,600 59333NRX3 2019(*) Serial 59333NRY1 4.000 2,135,000 85,400 2,220,400 \$ 15,925,000 \$ 3,188,325 Totals 19,113,325

^(*) Insured Bonds



Delivering Excellence Every Day

\$71,115,000

Miami-Dade County, Florida Capital Asset Acquisition

Taxable Special Obligation Bonds (Build America Bonds – Direct-Payment to Issuer) Series 2010B

Dated: August 31, 2010 Final Maturity: 2039

Purpose:

The Series 2010B Bonds were issued pursuant to Ordinance Nos. 07-51 and 09-48 and Resolution No. R-698-10 to provide funds, together with other legally available funds of the County, for the purchase and improvement of certain capital assets, including buildings occupied or to be occupied by the County and its various departments, and agencies, make a deposit to the Reserve Account and pay certain costs incurred in connection with the issuance of the Series 2010B Bonds.

Security:

The Series 2010B are limited special obligations of the County and will be payable solely from legally available non-ad valorem revenues of the County budgeted and appropriated annually and actually deposited by the County in the Debt Service Fund created under the Bond Ordinance.

Form:

The Series 2010B Bonds were issued as fully registered bonds in denominations of \$5,000 or any integral multiples of \$5,000. The Series 2010B Bonds are in book-entry only form and are registered initially to The Depository Trust Company, New York, New York. Interest is payable semi-annually on April 1 and October 1 of each year, commencing April 1, 2011.

Agents:

Registrar: The Bank of New York Mellon, New York, New York Paying Agent: The Bank of New York Mellon, New York, New York

Bond Counsel: Hogan Lovells US LLP, Miami, Florida

Law Offices Steve E. Bullock, P.A., Miami, Florida

Disclosure Counsel: Edwards Angell Palmer & Dodge LLP, West Palm Beach, Florida

Rasco Klock Reininger Perez Esquenazi Vigil & Nieto,

Coral Gables, Florida

Underlying Ratings:

Moody's: Aa3 Standard & Poor's: A+

Call Provisions:

Optional Redemption:

The Series 2010B Bonds maturing on or after April 1, 2020 shall be subject to optional redemption by the County prior to maturity, in whole or in part, at any time on or after April 1, 2020, and if in part, at a redemption price equal to 100% of the principal amount of the Series 2010B Bonds or portion of such Series 2010B Bonds to be redeemed, plus accrued interest to the date of redemption and without premium.

Make-Whole Optional Redemption:

The Series 2010B Bonds are subject to redemption prior to their maturity dates at the option of the County, in whole or in part, on any date prior to April 1, 2020, and if in part, in accordance with the procedure described in "Redemption of Portions of the Series 2010B Bonds," at a redemption price equal to the greater of:

- (1) the principal amount of the Series 2010B Bonds to be redeemed; or
- (2) the sum of the present value of the remaining scheduled payments of principal and interest to the maturity date of the Series 2010B Bonds to be redeemed, not including any portion of those

payments of interest accrued and unpaid as of the date on which the Series 2010B Bonds are to be redeemed, discounted to the date on which the Series 2010B Bonds are to be redeemed on a semi-annual basis, assuming a 360-day year consisting of twelve 30 day months, at the Treasury Rate, plus 35 basis points, plus in each case, accrued and unpaid interest on the Series 2010B Bonds to be redeemed to the redemption date.

Mandatory Redemption:

The Series 2010B Bonds maturing on April 1, 2025, 2030 and 2040 are subject to mandatory sinking fund redemption in part prior to maturity, at a redemption price equal to 100% of the principal amount of the Series 2010B Bonds to be redeemed, in the years and principal amounts set forth below.

<u>Year</u>	Amounts
2023	\$2,460,000
2024	2,555,000
2025 (Final Maturity)	2,655,000
2026	2,760,000
2027	2,875,000
2028	3,000,000
2029	3,125,000
2030 (Final Maturity)	3,260,000
2031	3,400,000
2032	3,545,000
2033	3,700,000
2034	3,865,000
2035	4,035,000
2036	4,210,000
2037	4,395,000
2038	4,590,000
2039	4,790,000
2040 (Final Maturity)	5,000,000

Extraordinary Optional Redemption:

The Series 2010B Bonds a subject to redemption prior to maturity at the election of the County, in whole or in part, on any Business Day, and if in part, in accordance with the procedures described below in "Redemption of Portions of the Series 2010B Bonds," upon the occurrence of an Extraordinary Event at a redemption price equal to the greater of:

- (1) 100% of the principal amount of the Series 2010B Bonds to be redeemed; or
- (2) the sum of the present value of the remaining scheduled payments of principal and interest to the maturity date of the Series 2010B Bonds to be redeemed, not including any portion of those payments of interest accrued and unpaid as of the date on which the Series 2010B Bonds are to be redeemed, discounted to the date on which the Series 2010B Bonds are to be redeemed on a semi-annual basis, assuming a 360-day year consisting of twelve 30-day months, at the Treasury Rate, plus 100 basis points; plus in each case, accrued interest on the Series 2010B Bonds to be redeemed to the redemption date.

An "Extraordinary Event" will have occurred if a material adverse change has occurred to Section 54AA or Section 6431(b) of the Code, or such other provision of the Code as may be applicable, pursuant to which the Refundable Credit Payments are reduced or eliminated.

Designation of Series 2010B Bonds as "Build America Bonds"

The County has designated the Series 2010B Bonds as "Build America Bonds" for purposes of the Internal Revenue Code of 1986, as amended (the "Code") and elected to receive a cash subsidy from the United States Treasury in connection therewith. Under the Code, the County will receive such cash subsidy payments from the Untied States Treasury equal to 35% of the interest payable on the Series 2010B Bonds.


Projects Funded with Proceeds:

Proceeds from the Series 2010B Bonds were used for:

- 1. Overtown Tower II Project:
 - a) Acquisition of office building
 - b) Equipping and information technology
 - c) Contingency costs
- 2. Causeway Projects:
 - a) Procurement and installation of new toll equipment at Rickenbacker and Venetian Causeways
 - b) Shoreline stabilization, beach re-nourishment, stormwater management, parking improvements, invasive vegetation removal, and installation of upland area to prevent erosion of the Rickenbacker Causeway Barrier Islands
 - c) Structural repairs to the William Powell Bridge (Rickenbacker Causeway)
 - d) Planning and design of construction plans for new bridge system for future replacement of the 12 existing bridges that connect the City of Miami to Miami Beach.
 - e) Rehabilitation of bridges along the Venetian Causeway

Refunded Bonds: NOT APPLICABLE

Refunded Bonds Call Date: NOT APPLICABLE



\$71,115,000

Miami-Dade County, Florida Capital Asset Acquisition

Taxable Special Obligation Bonds (BABs) Series 2010B

Debt Service Schedule

Fiscal Year							
Ending		CUSIP	Interest				Total Debt
Sept. 30,	Type	Number	Rate	Principal	Interest		Service
2011					\$ 2,739,243	\$	2,739,243
2012					4,608,072		4,608,072
2013					4,608,072		4,608,072
2014					4,608,072		4,608,072
2015					4,608,072		4,608,072
2016					4,608,072		4,608,072
2017					4,608,072		4,608,072
2018					4,608,072		4,608,072
2019					4,608,072		4,608,072
2020	Serial	59333NRZ8	5.069%	\$ 2,225,000	4,608,072		6,833,072
2021	Serial	59333NSA2	5.319	2,295,000	4,495,286		6,790,286
2022	Serial	59333NSB0	5.469	2,375,000	4,373,215		6,748,215
2023	Term 1	59333NSE4	6.000	2,460,000	4,243,327		6,703,327
2024	Term 1	59333NSE4	6.000	2,555,000	4,095,727		6,650,727
2025	Term 1	59333NSE4	6.000	2,655,000	3,942,427		6,597,427
2026	Term 2	59333NSC8	6.543	2,760,000	3,783,127		6,543,127
2027	Term 2	59333NSC8	6.543	2,875,000	3,602,540		6,477,540
2028	Term 2	59333NSC8	6.543	3,000,000	3,414,428		6,414,428
2029	Term 2	59333NSC8	6.543	3,125,000	3,218,138		6,343,138
2030	Term 2	59333NSC8	6.543	3,260,000	3,013,670		6,273,670
2031	Term 3	59333NSD6	6.743	3,400,000	2,800,368		6,200,368
2032	Term 3	59333NSD6	6.743	3,545,000	2,571,106		6,116,106
2033	Term 3	59333NSD6	6.743	3,700,000	2,332,067		6,032,067
2034	Term 3	59333NSD6	6.743	3,865,000	2,082,576		5,947,576
2035	Term 3	59333NSD6	6.743	4,035,000	1,821,959		5,856,959
2036	Term 3	59333NSD6	6.743	4,210,000	1,549,879		5,759,879
2037	Term 3	59333NSD6	6.743	4,395,000	1,265,998		5,660,998
2038	Term 3	59333NSD6	6.743	4,590,000	969,643		5,559,643
2039	Term 3	59333NSD6	6.743	4,790,000	660,140		5,450,140
2040	Term 3	59333NSD6	6.743	5,000,000	337,150		5,337,150
Totals				\$ 71,115,000	\$ 98,784,655	\$ ^	169,899,655



Delivering Excellence Every Day

\$13,805,000 Miami-Dade County, Florida Capital Asset Acquisition Taxable Special Obligation Bonds (Scott Carver/Hope VI Project) Series 2010C

Dated: August 31, 2010 Final Maturity: 2013

Purpose:

The Series 2010C Bonds were issued pursuant to Ordinance Nos. 07-51 and 09-48 and Resolution No. R-698-10 to provide a developer loan in connection with the acquisition, construction, improvement or renovation of the Scott Carver/Hope VI Project and pay certain costs incurred in connection with the issuance of the Series 2010C Bonds.

Security:

The Series 2010C Bonds are limited special obligations of the County and will be payable solely from legally available non-ad valorem revenues of the County budgeted and appropriated annually and actually deposited by the County in the Debt Service Fund created under the Bond Ordinance.

Form:

The Series 2010C Bonds were issued as fully registered bonds in denominations of \$5,000 or any integral multiples of \$5,000. The Series 2010C Bonds are in book-entry only form and are registered initially to The Depository Trust Company, New York, New York. Interest is payable semi-annually on April 1 and October 1 of each year, commencing April 1, 2011.

Agents:

Registrar: The Bank of New York Mellon, New York, New York Paying Agent: The Bank of New York Mellon, New York, New York

Bond Counsel: Hogan Lovells US LLP, Miami, Florida

Law Offices Steve E. Bullock, P.A., Miami, Florida

Disclosure Counsel: Edwards Angell Palmer & Dodge LLP, West Palm Beach, Florida

Rasco Klock Reininger Perez Esquenazi Vigil & Nieto,

Coral Gables, Florida

Underlying Ratings:

Moody's: Aa3 Standard & Poor's: A+

Call Provisions:

Optional Redemption:

The Series 2010C Bonds shall not be subject to redemption prior to maturity.

Projects Funded with Proceeds:

Proceeds from the Series 2010C Bonds were used for:

1.A Developer loan in connection with the acquisition, construction, improvement or renovation of the Scott Carver/Hope VI Project.

Refunded Bonds: NOT APPLICABLE

Refunded Bonds Call Date: NOT APPLICABLE

\$13,805,000

Miami-Dade County, Florida

Capital Asset Acquisition

Taxable Special Obligation Bonds (Scott Carver/HopeVI Project) Series 2010C

Debt Service Schedule

Fiscal Year Ending CUSIP Interest **Total Debt** Sept. 30, Number Rate **Principal** Service Type Interest 2011 \$ 238,639 238,639 2012 401,449 401,449 2013 401,449 401,449 2014 2.908% 200,725 14,005,725 Serial 59333NSF1 \$ 13,805,000 Totals 13,805,000 1,242,262 15,047,262



Delivering Excellence Every Day

BUDGET AND APPROPRIATE (CAPITAL ACQUISITION) NOTES



\$11,275,000 Miami-Dade County, Florida Refunding Special Obligation Note Series 2008A

Dated: April 10, 2008 Final Maturity: 2023

Purpose:

The Series 2008A Note was issued pursuant to Ordinance No. 02-135, and Resolution No. R-216-08 to refinance the Capital Asset Acquisition Auction Rate Special Obligation Bonds, Series 2002B which were issued to purchase and improve certain capital assets and to fund a Reserve Fund on the Series 2002B Bonds for the County.

Security:

The Series 2008A Note is a limited special obligation of the County and will be payable solely from legally available non-ad valorem revenues of the County budgeted and appropriated annually and actually deposited by the County in the Debt Service Account created under the Bond Ordinance.

Form:

The Series 2008A Note is a fully registered note initially registered in the name of the Original Purchaser. The Series 2008A Note was issued in denominations of not less than \$100,000. The Series 2008A Note shall bear interest semi-annually commencing on October 1, 2008 and on each subsequent October 1 and April 1 until maturity.

Agents:

Registrar: Sun Trust Equipment Finance & Leasing Corp.
Paying Agent: Sun Trust Equipment Finance & Leasing Corp.

Bond Counsel: Greenberg Traurig, P.A., Miami, Florida

Edwards and Associates, P.A., Miami, Florida

Ratings: N/A

Underlying Ratings: N/A

Call Provisions:

May be prepaid (without penalty or premium) in whole on any date, or in part, on any Payment Date at the option of the County for the par value of the Note.

Projects Funded:


Proceeds from the Series 2002B Bonds were used for the following capital assets: Coral Gables, Courthouse acquisition, Golf Club of Miami renovations, Fire Department Fleet Equipment replacement and Crandon Clubhouse Construction.



\$11,275,000 Miami-Dade County, Florida Refunding Special Obligation Note Series 2008A Debt Service Schedule

Fiscal Year Ending Sept. 30,	Туре	CUSIP Number	Interest Rate	Principal	Interest	Total Debt Service
2011					\$ 452,128	\$ 452,128
2012					452,128	452,128
2013					452,128	452,128
2014	Term 1	59333NHM8	4.010%	\$ 1,325,000	452,128	1,777,128
2015	Term 1	59333NHM8	4.010	1,375,000	398,995	1,773,995
2016	Term 1	59333NHM8	4.010	1,425,000	343,858	1,768,858
2017	Term 1	59333NHM8	4.010	1,475,000	286,715	1,761,715
2018	Term 1	59333NHM8	4.010	1,475,000	227,568	1,702,568
2019	Term 1	59333NHM8	4.010	800,000	168,420	968,420
2020	Term 1	59333NHM8	4.010	800,000	136,340	936,340
2021	Term 1	59333NHM8	4.010	850,000	104,260	954,260
2022	Term 1	59333NHM8	4.010	850,000	70,175	920,175
2023	Term 1	59333NHM8	4.010	900,000	36,090	936,090
Total				\$11,275,000	\$ 3,580,930	\$ 14,855,930

NOTE: On April 10, 2008, this Note refunded the Capital Asset Acquisition Auction Rates Special Obligation Bonds, Series 2002B. On May 30, 2008, the Series 2002B Bonds were called for redemption.



\$17,450,000 Miami-Dade County, Florida Refunding Special Obligation Note Series 2008B

Dated: April 10, 2008 Final Maturity: 2027

Purpose:

The Series 2008B Note was issued pursuant to Ordinance No. 07-51 and Resolution No. R-216-08 to refinance the Capital Asset Acquisition Auction Rate Special Obligation Bonds, Series 2007B which were issued to provide funds, together with other legally available funds of the County, for the purchase and improvements of certain capital assets, including buildings occupied or to be occupied by the County and its various departments and agencies and paying certain costs incurred in connection with the issuance of the Series 2007B Bonds, including paying the premiums for a financial guaranty insurance policy and a Reserve Account Credit Facility in an amount equal to the Reserve Account Requirement for the Series 2007B Bonds.

Security:

The Series 2008B Note is a limited special obligation of the County and will be payable solely from legally available non-ad valorem revenues of the County budgeted and appropriated annually and actually deposited by the County in the Debt Service Account created under the Bond Ordinance.

Form:

The Series 2008B Note is a fully registered Note initially registered in the name of SunTrust Equipment Finance & Leasing Corp. as the Original Purchaser. The Series 2008B Note was issued in denominations of not less than \$100,000. The Series 2008B note shall bear interest semi-annually commencing on October 1, 2008 and on each subsequent October 1, and April 1 until maturity.

Agents:

Registrar: Sun Trust Equipment Finance & Leasing Corp.
Paying Agent: Sun Trust Equipment Finance & Leasing Corp.

Bond Counsel: Greenberg Traurig, P.A., Miami, Florida

Edwards and Associates, P.A., Miami, Florida

Ratings: N/A

Underlying Ratings: N/A

Call Provisions:

May be prepaid (without penalty or premium) in whole on any date, or in part, on any Payment Date at the option of the County for the par value of the Note.

Projects Funded:

Proceeds from the Series 2007B Bonds were used to fund the acquisition of the Coast Guard Property.



\$17,450,000 Miami-Dade County, Florida Refunding Special Obligation Note Series 2008B Debt Service Schedule

Fiscal Year CUSIP Interest **Total Debt Ending** Number Rate **Principal** Service Sept. 30, **Type** Interest 2011 \$ 780,015 \$ 780,015 2012 780,015 780,015 2013 780,015 780,015 2014 780,015 780,015 2015 780,015 780,015 780,015 2016 780,015 2017 780,015 780,015 2018 Term 1 59333NH3 4.470% 1,475,000 780,015 2,255,015 Term 1 2019 4.470 1,525,000 714,083 2,239,083 59333NH3 1,575,000 2020 Term 1 4.470 645,915 2,220,915 59333NH3

1,650,000

1,700,000

1,775,000

1,825,000

1,900,000

1,975,000

2,050,000

\$ 17,450,000

575,513

501,758

425,768

346,425

264,848

179,918

91,635

9,985,980

\$

2,225,513

2,201,758

2,200,768

2,171,425

2,164,848

2,154,918

2,141,635

\$ 27,435,980

4.470

4.470

4.470

4.470

4.470

4.470

4.470

2021

2022

2023

2024

2025

2026

2027

Totals

Term 1

59333NH3

59333NH3

59333NH3

59333NH3

59333NH3

59333NH3

59333NH3

NOTE: On April 10, 2008, this Note refunded the Capital Asset Acquisition Auction Rates Special Obligation Bonds, Series 2007B. On May 23, 2008, the Series 2007B Bonds were called for redemption.



Delivering Excellence Every Day

MIAMI-DADE COUNTY, FLORIDA ANNUAL REPORT TO BONDHOLDERS

FISCAL YEAR 2010

Convention Development Tax Receipts

MIAMI-DADE COUNTY, FLORIDA Special Obligation Bonds (Convention Development Tax)

SECURITY FOR THE BONDS

Pledged Funds

The Convention Development Tax Special Obligation Bonds (the "Bonds") are special and limited obligations of the County and are payable solely from and secured equally by a pledge of and lien on the Pledged Funds pursuant to Ordinance No. 96-85 (the "Senior Lien Ordinance"). The Pledged Funds described in the Senior Lien Ordinance consist of Designated Revenues, all funds, other than the Rebate Fund, held in trust, including investment earnings by the County under the Senior Lien Ordinance for the benefit of the Bondholders, inclusive of the Reserve Fund created under the Senior Lien Ordinance, and Available Sales Tax.

Application of Available Sales Tax

The application of Available Sales Tax is triggered only when the County does not have sufficient moneys on deposit in the Debt Service Fund to make payments on the Bonds. At that time, the County shall, on a pro rata basis with all payments, if any, be required to be made from Available Sales Tax with respect to Additional Parity Obligations and Additional Sales Tax Parity Obligations, deposit to the Debt Service Fund Available Sales Tax revenues in an amount sufficient to make up any such deficiency. The use of Available Sales Tax revenues under the Senior Lien Ordinance is thus limited to make up short-falls in the Debt Service Fund and is not permitted to be used for the purpose of replenishing the Reserve Fund.

Since the County is not under any requirement to reserve or accumulate Available Sales Tax for payment of the Bonds, it is possible that if there came a time when the Pledged Funds (other than Available Sales Tax) were insufficient to make a payment of principal and/or interest on the Bonds, the County might not have sufficient Available Sales Tax, at that point in time, for purposes of making the applicable debt service payment on the Bonds. Since the County's share of the Sales Tax will be paid into the County's General Fund, it is possible that although sufficient Available Sales Tax revenues exists from a debt service coverage ratio perspective for indebtedness secured by the Sales Tax to make payment upon the Bonds, Available Sales Tax revenues will have been applied by the County from its General Fund for other purposes. In the opinion of the County, this scenario is not likely and would only arise if a simultaneous depletion of a material portion of County's revenue sources occurred.

Limited Obligations

The Bonds are special and limited obligations of the County, payable solely from and secured by the Pledged Funds. The Bonds do not constitute general obligations or indebtedness of the County within the meaning of any constitutional or statutory provision or limitation and the County is not directly, indirectly or contingently obligated to levy any ad valorem taxes or to make any appropriation for the payment of the Bonds, except from the Pledged Funds. Neither the full faith and credit nor the taxing power of the County, the State of Florida or any political subdivision of either of them is pledged to the payment of the Bonds.

Certain Defined Terms

"Available Sales Tax" means Sales Tax available for application after payment of debt service and other required deposits related to the Series 1996 Sales Tax Bonds issued pursuant to the Senior Sales Tax Ordinance and "Refunding Bonds," as defined in the Senior Sales Tax Ordinance.

"Convention Development Tax" means the tax imposed by the County on the exercise within its boundaries (other than the Cities of Bal Harbour and Surfside) of the taxable privilege of leasing or letting transient rental accommodations at the rate of three percent (3%) of the total consideration charged therefore authorized pursuant to §212.0305(4)(b), Florida Statutes, and imposed by the CDT Ordinance.

"Designated Revenues" means two-thirds of the receipts of the County, net of administrative costs permitted to be deducted from such amount by §212.0305(5)(b)5, Florida Statutes, and §29-61.1(b) of the County Code (i.e., an amount not in excess of 2% of collections), from the Convention Development Tax deposited in the Dade County Convention Development Tax Trust Fund (the "Trust Fund"), created by §29-61.1(b) of the County Code, which amount can be applied by the County as permitted by §212.0305(4)(b)2a and c, Florida Statutes and the CDT Ordinance.

"Sales Tax" means the County's share of the local government half-cent sales tax eligible to be pledged for the payment of principal of and interest on any indebtedness incurred to pay the cost of any capital project, pursuant to the provisions of Part VI of Chapter 218, Florida Statutes, entitled Local Government Half-Cent Sales Tax.

"1996 Interlocal Agreement" means the Interlocal Cooperation Agreement between the County and Miami Beach, Florida related to the Bonds.

Limitation on Further Encumbrances of Pledged Funds

In the Senior Lien Ordinance, the County has covenanted that it shall not issue any other obligations payable from the Designated Revenues and Available Sales Tax, nor voluntarily create or cause to be created any debt, lien, pledge, assignment, encumbrance or other charge having priority to or being on a parity with the lien on the Designated Revenues and the Available Sales Tax in favor of the Registered Owners of the Bonds issued pursuant to the Senior Lien Ordinance, except under the conditions and in the manner provided in the Senior Lien Ordinance and except for Hedge Agreements permitted under the Senior Lien Ordinance. Any obligations issued by the County other than the Bonds, Additional Bonds, Refunding Bonds, Additional Parity Obligations, Additional Sales Tax Parity Obligations and Hedge Agreements shall contain an express statement that such obligations are junior and subordinate in all respects to the Bonds as to lien on, source of and security for payment from, the Designated Revenues and the Available Sales Tax.

MIAMI-DADE COUNTY, FLORIDA Special Obligation Bonds (Convention Development Tax) CONVENTION DEVELOPMENT TAX REVENUES AND DESIGNATED REVENUES

The total annual amount of net Convention Development Tax revenues and Designated Revenue (net of the 2% administrative costs collected for such purposes) in the last ten Fiscal Years are set forth in the following table:

Fiscal Year Ending	Net Convention Development Tax	Designated
September 30,	<u>Revenues</u>	<u>Revenues</u>
2001	\$30,999,229	\$20,666,153
2002	25,650,343	17,100,229
2003	27,761,842	18,507,895
2004	32,242,603	21,616,402
2005	37,575,390	25,050,260
2006	41,468,702	27,645,801
2007	44,681,327	29,787,552
2008	46,965,592	31,310,395
2009	40,702,497	27,134,998
2010	44,788,451	29,858,967

SOURCE: Miami-Dade County Finance Department, Tax Collector Division

Below is the Debt Service Coverage table on the Special Obligation Bonds for the past five Fiscal Years.

Debt Service Coverage SENIOR LIEN BONDS Convention Development Tax Revenues to Maximum Debt Service ('000s)

	<u>2006</u>	<u>2007</u>	<u>2008</u>	<u>2009</u>	<u>2010</u>
Designated Revenues					
(County Share 2/3 CDT)	\$27,646	\$29,787	\$31,310	\$27,135	\$29,859
Gross Sales Tax Revenues	130,538	130,822	<u>134,017</u>	<u>113,916</u>	111,092
Total Designated Revenues	<u>\$158,184</u>	<u>\$160,609</u>	<u>\$165,327</u>	<u>\$141,051</u>	<u>\$140,951</u>
Maximum Debt Service Requirement ¹	<u>\$33,159</u>	<u>\$33,159</u>	<u>\$33,159</u>	<u>\$33,159</u>	<u>\$33,159</u>
Debt Service Coverage	<u>4.77x</u>	<u>4.84x</u>	<u>4.98x</u>	<u>4.25x</u>	<u>4.25x</u>

⁽¹⁾ This Maximum Debt Service Requirement on the Series 1996 Bonds occurs in Fiscal Year 2036.

\$749,338,423

Miami-Dade County, Florida

Special Obligation and Subordinate Special Obligation Bonds SOB Series 1996B, Subordinate SOB Series 1997A, 1997B, 1997C, 2005A 2005B, and 2009

Combined Debt Service Schedule

Fiscal Year	Effective							(Outstanding	Percent Outstanding
Ending	Interest						Total Debt	,	Principal	of Total Bonds
Sept. 30,	Rate ⁽¹⁾		Principal		Interest		Service		Balance	Issued
		\$	4,440,493	\$	16,464,007	\$	20,904,500	\$	575,768,277	
2011 2012	2.859% 3.034	Ψ	4,634,290	Ψ	17,335,210	Ψ	21,969,500	Ψ	571,327,784	76.84% 76.24
	3.200		4,692,704		18,131,796		22,824,500		566,693,494	76.24 75.63
2013			7,233,346		19,346,154		26,579,500		562,000,790	
2014	3.442		13,151,803		28,492,197		41,644,000		554,767,445	75.00
2015	5.136		10,465,889		28,648,111		39,114,000		541,615,642	74.03
2016	5.289		5,820,511		27,318,489		33,139,000		531,149,753	72.28
2017	5.143		5,937,971		28,511,029		34,449,000		525,329,242	70.88
2018	5.427									70.11
2019	5.912		7,245,060		30,703,940		37,949,000		519,391,271	69.31
2020	6.346		7,760,570		32,498,430		40,259,000		512,146,211	68.35
2021	6.829		8,258,375		34,445,625		42,704,000		504,385,641	67.31
2022	7.783		10,666,283		38,612,717		49,279,000		496,127,265	66.21
2023	8.302		11,292,461		40,302,039		51,594,500		485,460,982	64.79
2024	8.871		12,039,575		42,063,675		54,103,250		474,168,521	63.28
2025	9.491		12,851,742		43,859,258		56,711,000		462,128,946	61.67
2026	10.213		13,799,468		45,883,282		59,682,750		449,277,204	59.96
2027	11.120		14,862,976		48,425,274		63,288,250		435,477,736	58.11
2028	12.219		16,449,296		51,392,860		67,842,156		420,614,760	56.13
2029	12.986		18,496,601		52,484,274		70,980,875		404,165,464	53.94
2030	16.346		21,290,680		63,040,070		84,330,750		385,668,863	51.47
2031	18.536		23,789,247		67,542,504		91,331,751		364,378,183	48.63
2032	21.598		21,649,880		73,559,620		95,209,500		340,588,936	45.45
2033	24.777		22,353,005		79,024,245		101,377,250		318,939,056	42.56
2034	28.771		22,528,126		85,329,374		107,857,500		296,586,051	39.58
2035	24.100		48,616,097		66,047,653		114,663,750		274,057,925	36.57
2036	29.892		51,217,869		67,388,381		118,606,250		225,441,828	30.09
2037	33.329		60,541,248		58,066,501		118,607,749		174,223,959	23.25
2038	40.003		73,131,780		45,475,970		118,607,750		113,682,711	15.17
2039	256.741		14,494,078		104,110,922		118,605,000		40,550,932	5.41
2040	403.417		13,487,334		105,117,666		118,605,000		26,056,854	3.48
2041	843.592		12,569,520		106,035,480		118,605,000		12,569,520	1.68
2042	507.620		9,018,724		109,586,276		118,605,000		21,588,244	2.88
2043	369.487		8,272,699		110,332,301		118,605,000		29,860,943	3.98
2044	296.483		7,584,790		111,020,210		118,605,000		37,445,732	5.00
2045	251.479		6,952,625		111,652,375		118,605,000		44,398,357	5.93
2046	221.079		6,369,089		112,235,912		118,605,000		50,767,446	6.77
2047	199.242		5,832,994		112,772,006		118,605,000		56,600,440	7.55
2048	119.822		3,402,807		71,897,193		75,300,000		60,003,247	8.01
Sub-Total		\$	623,202,004	\$	2,305,153,027	\$	2,928,355,031			
Prior Year Accretion to Date	e/(Paid Accretion)		196,255,388		(196,255,388)		-			
Current Year Accretion/(Pa	,		33,260,716		(33,260,716)		-			
Totals		\$	852,718,108	\$	2,075,636,923	\$	2,928,355,031			
				_	-					

⁽¹⁾ The Special Obligation Bonds and the Subordinate Special Obligation Bonds were issued using CABS. Interest on a CAB is paid in the year it matures and is not accrued in years prior to maturity. The Effective Interest Rates are understated in years when a CAB does not mature and overstated in years when a CAB does mature.

\$175,278,288.35 Dade County, Florida Special Obligation and Refunding Bonds Series 1996B

Dated: July 1, 1996 (Current Interest Bonds) Final Maturity: 2035

July 2, 1996 (Capital Appreciation Bonds)

Purpose:

The Series 1996B Bonds were issued pursuant to Ordinance No. 96-85 and Resolution No. R-623-96 to: (i) refund all of the outstanding Dade County, Florida Special Obligation Bonds (Miami Beach Convention Center Project), Series 1987A; (ii) provide a grant to the City of Miami Beach, Florida to refund the outstanding City of Miami Beach, Florida Subordinate Special Obligation Bonds, Series 1989; (iii) provide a grant to the City of Homestead, Florida to repay the outstanding Homestead Convention Development Tax Revenue Certificates, Series 1989; (iv) provide funds to partially fund the costs for the design, engineering, acquisition, construction and equipping of a performing arts center facility to be constructed by the County in the City of Miami, Florida and (v) provide for a portion of the Reserve Fund. Since the issuance of the Series 1996B Bonds, the County has purchased a Debt Service Reserve Account surety policy to meet the Series 1996B Bonds' reserve requirement.

Security:

The Series 1996B Bonds are special and limited obligations of the County and are payable from and secured equally by a pledge of and lien on two-thirds of the receipts, net of administrative costs, of the Convention Development Tax to be received by the County pursuant to Section 212.0305(4)(b)2a and c, Florida Statutes; all funds held in trust by the County for the Bondholders and any interest earned on those funds; and by a secondary pledge of the Sales Tax available after the payment of the Sales Tax Revenue Refunding Bonds, Series 1996. The final payment of the Sales Tax Bonds was made on October 1, 2002.

Form:

The Series 1996B Bonds were issued as fully registered Capital Appreciation Bonds and Current Interest Bonds. The Series 1996B Current Interest Bonds were issued in denominations of \$5,000 or any integral multiples of \$5,000. The Capital Appreciation Bonds were issued in denominations of \$5,000 aggregate principal and interest payable at their stated maturity or any integral multiples of \$5,000. The Series 1996B Bonds are in book-entry only form and are registered initially to The Depository Trust Company, New York, New York. Interest on the Capital Appreciation Bonds is compounded semi-annually on each April 1 and October 1, commencing October 1, 1996, and will be paid as part of the Accreted Value at their stated maturity or upon earlier redemption. Interest on the Current Interest Bonds is paid semi-annually on each April 1 and October 1, commencing October 1, 1996.

Agents:

Registrar: Banker's Trust Company, New York, New York

Successor Registrar:

Effective July 1, 2004: Deutsche Bank Trust Company Americas, New York, New York

Paying Agent: Banker's Trust Company, New York, New York

Successor Paying Agent:

Effective July 1, 2004: Deutsche Bank Trust Company Americas, New York, New York

Escrow Agent: Banker's Trust Company, New York, New York

Successor Escrow Agent:

Effective July 1, 2004: Deutsche Bank Trust Company Americas, New York, New York

Bond Counsel: Holland & Knight, Miami, Florida

The Law Offices of Steve Bullock, P.A., Miami, Florida

Insurance Provider: AMBAC Indemnity Corporation Reserve Fund Surety Provider: AMBAC Assurance Corporation

Original Insured Ratings:

Moody's: Aaa Standard & Poor's: AAA Fitch: AAA

Underlying Ratings:

Moody's: A2
Standard & Poor's: A+
Fitch: A+

Call Provisions:

Optional Redemption:

The Current Interest Series 1996B Bonds maturing on or after October 1, 2007, are subject to early redemption at the option of the County prior to maturity, in whole on any date not earlier than October 1, 2006 or in part on any interest payment date not earlier than October 1, 2006 at the respective redemption price, plus accrued interest, to the redemption date as set forth below.

Redemption Dates	Redemption Price
October 1, 2006 through September 30, 2007	102%
October 1, 2007 through September 30, 2008	101
October 1, 2008 and thereafter	100

The Capital Appreciation Series 1996B Bonds maturing on or after October 1, 2009 are subject to early redemption at the option of the County prior to maturity, in whole on any date not earlier than October 1, 2008 or in part on any October 1 or April 1, not earlier than October 1, 2008 at the respective redemption prices set forth below.

Redemption Dates	Redemption Price
October 1, 2008 through September 30, 2009	104%
October 1, 2009 through September 30, 2010	103½
October 1, 2010 through September 30, 2011	103
October 1, 2011 through September 30, 2012	102½
October 1, 2012 through September 30, 2013	102
October 1, 2013 through September 30, 2014	101½
October 1, 2014 through September 30, 2015	101
October 1, 2015 through September 30, 2016	100½
October 1, 2016 and thereafter	100

Mandatory Redemption:

The Series 1996B Bonds Capital Appreciation Bonds which are Term Bonds maturing on October 1, 2032 will be subject to mandatory redemption prior to maturity at the then appropriate Compounded Amounts, without premium, from Amortization Requirements on the dates and amounts as follows:

Redemption Dates (October 1)	Amount
2031	\$25,894,491.95
2032 (Final Maturity-2032 Term)	27.075.000.00

The Series 1996B Bonds Current Interest Bonds which are Term Bonds maturing on October 1, 2035 will be subject to mandatory redemption prior to maturity at par plus accrued interest from Amortization Requirements on the dates and in the amounts as set forth below.

Redemption Dates (October 1)	Amount
2034	\$29,560,000
2035 (Final Maturity-2035 Term)	32,350,000

Projects Funded with the Refunded Bonds Proceeds:

The proceeds from the bonds that the Series 1996B Bonds refunded were used to purchase, construct, renovate or improve the Miami Beach Convention Center (\$46,500,000) and a Performing Arts Center to be built in the City of Miami (\$59,168,916.25) and construct Section 212.0305 projects in the City of Homestead (\$1,815,000) and financed by the Homestead Convention Development Tax Revenue Certificates, Series 1989.

Refunded Bonds:

Dade County, Florida Special Obligation Bonds (Miami Beach Convention Center Project), Series 1987A; City of Miami Beach, Florida Subordinate Special Obligation Bonds, Series 1989; and Homestead Convention Development Tax Revenue Certificates, Series 1989.

Refunded Bonds Call Date:

Dade County, Florida Special Obligation Bonds (Miami Beach Convention Center Project), Series 1987A were called on December 1, 1997. City of Miami Beach, Florida Subordinate Special Obligation Bonds, Series 1989 were called on December 1, 1999. Homestead Convention Development Tax Revenue Certificates, Series 1989, were paid July 2, 1996.

\$175,278,288 Dade County, Florida Special Obligation and Refunding Bonds Series 1996B Debt Service Schedule

Fiscal Year							
Ending		CUSIP	Interest				Total Debt
Sept. 30,	Type	Number	Rate	Principal		Interest	Service
2011	Serial-CABs	233572GD2	5.900%	\$ 3,695,595	\$	7,269,905	\$ 10,965,500
2012	Serial-CABs	233572GE0	6.000	3,669,203		7,821,297	11,490,500
2013	Serial-CABs	233572GF7	6.100	3,540,582		8,274,918	11,815,500
2014(*)						3,095,500	3,095,500
2015(*)						3,095,500	3,095,500
2016(*)						3,095,500	3,095,500
2017(*)						3,095,500	3,095,500
2018(*)						3,095,500	3,095,500
2019(*)						3,095,500	3,095,500
2020(*)						3,095,500	3,095,500
2021(*)						3,095,500	3,095,500
2022(*)						3,095,500	3,095,500
2023(*)						3,095,500	3,095,500
2024(*)						3,095,500	3,095,500
2025(*)						3,095,500	3,095,500
2026(*)						3,095,500	3,095,500
2027(*)						3,095,500	3,095,500
2028(*)						3,095,500	3,095,500
2029(*)						3,095,500	3,095,500
2030(*)						3,095,500	3,095,500
2031(*)						3,095,500	3,095,500
2032(*)						3,095,500	3,095,500
2033(*)						3,095,500	3,095,500
2034(*)						3,095,500	3,095,500
2035	Term-CI	233572FT8	5.000	29,560,000		2,356,500	31,916,500
2036	Term-CI	233572FT8	5.000	 32,350,000		808,750	33,158,750
Sub-total				\$ 72,815,380	\$	91,536,870	\$ 164,352,250
Prior Year Accretion to Date/(Paid Accretion)				13,365,419	(13,365,419)	-
Current Year Accretion/(Paid Accretion)				(755,257)		755,257	_
Totals				\$ 85,425,542	\$	78,926,708	\$ 164,352,250

^(*) The Serial CABs in FY 2005 and 2014 through 2034 were refunded with the Series 1997A Bonds



MIAMI-DADE COUNTY, FLORIDA Subordinate Special Obligation Bonds (Convention Development Tax)

SECURITY FOR THE SUBORDINATE BONDS

Pledged Funds

The Convention Development Tax Subordinate Special Obligation Bonds are special and limited obligations of the County and are payable solely from and secured equally by a pledge of and lien on the Pledged Funds pursuant to Ordinance No. 97-210, enacted by the Board of County Commissioners of Miami-Dade County, Florida (the "Board") on November 18, 1997 (the "1997 Ordinance"). Pursuant to the 1997 Ordinance, the payment of the principal of, redemption premium, if any, and interest on the Subordinate Special Obligation Bonds and the payment of Hedge Obligations shall be secured, equally and ratably by an irrevocable lien on the Pledged Funds, prior and superior to all other liens or encumbrances on the Pledged Funds, and the County has irrevocably pledged the Pledged Funds for the payment of: (i) principal of and interest on the Bonds and for the reserves for the Bonds issued under the 1997 Ordinance; (ii) Hedge Obligations; and (iii) all other payments provided in the 1997 Ordinance in the manner and with the priority of application, as provided in the 1997 Ordinance.

The Pledged Funds described in the 1997 Ordinance consist of: (i) Designated CDT Revenues (as defined below); (ii) the Omni Tax Increment Revenues, but only with respect to the Series 1997A Bonds and Bonds issued under the 1997 Ordinance to refund the Series 1997A Bonds; (iii) all funds held by the County under the 1997 Ordinance for the benefit of Bondholders; (iv) investment earnings on the funds referenced in (iii); and (v) to the extent payment from such source is necessary in accordance with the terms of the 1997 Ordinance, the Available Sales Tax deposited to the Debt Service Fund pursuant to Section 505 of the 1997 Ordinance and the separate agreement with the Bond Insurer.

The following numbered items summarize the Pledged Funds defined in the 1997 Ordinance.

1. Designated CDT Revenues. The Designated CDT Revenues are revenues which arise from the Convention Development Tax Act. Under this Act, the County has imposed a convention development tax of 3% of the total consideration charged for the leasing and letting of transient rental accommodations (e.g., hotel charges, motel charges, apartment leases for six months or less) within the County (other than the Village of Bal Harbour, Florida and the City of Surfside, Florida). Pursuant to the Convention Development Tax Act, the Convention Development Tax is divided between the County and the City of Miami in the proportions set forth below in the description of the defined term "Designated CDT Revenues."

The Designated CDT Revenues, for any year, are described in the 1997 Ordinance as follows:

(a) two thirds of the proceeds (net of the permitted 2% of the collections for administrative costs) of the Convention Development Tax imposed by the County, (the "County CDT"),

less

the bond service requirement (as defined in Ordinance No. 96-85 (the "Senior Lien Ordinance")) for the outstanding Special Obligation Bonds and amounts payable to Miami Beach pursuant to an Interlocal Agreement dated as of June 21, 1996 between the County and Miami Beach (the "Miami Beach Interlocal Agreement"), which payments are not to exceed \$1,500,000 per year through 2002 and not to exceed \$4,500,000 per year from 2003 through 2026 and ending on March 31, 2026 (the "Miami Beach Payments");

plus

(b) one third of the proceeds (net of the permitted 2% of the collections for administrative costs) of the Convention Development Tax (the "City CDT") 1

less

(c) the **Prior Payments**, consisting of the: (i) Arena Operating Subsidy, which is comprised of annual payments by the County including the \$3,000,000 operating cost payment and \$3,500,000 municipal services payment, net of amounts which may be payable to the County; (ii) Cultural Affairs Grants comprised of amounts payable to the Cultural Affairs Council of the County in an amount not to exceed \$1,000,000 per year commencing in Fiscal Year 2002; (iii) PAC Construction Grants which will be \$0 since the County has decided to forgo the PAC Construction Grants and will use proceeds from the Series 1997B Bonds to fund projects that would have been funded with the PAC Construction Grants; and (iv) PAC Operating Subsidy comprised of the annual operating subsidies payable with respect to the PAC Project in amounts not to exceed \$1,400,000 per year for Fiscal Years 2002-2004, \$1,500,000 for Fiscal Years 2005-2007, \$1,700,000 for Fiscal Years 2008-2010 and \$2,000,000 thereafter.

⁽¹⁾ Pursuant to an Interlocal Agreement (the "Interlocal") dated December 14, 2004 among the County, the City of Miami, Florida (the "City") and the Miami Sports and Exhibition Authority ("MSEA"), the payments to MSEA from the City CDT are no longer payable and have been replaced by an equivalent payment to the City, which payment is subordinate to the debt service on the Series 1997 Bonds and any Additional Bonds issued to fund the cost of the projects identified in Exhibit "A" to the Interlocal.

The following chart sets out Miami Beach Payments, and Prior Payments to be paid from CDT from Fiscal Year 2011 through Fiscal Year 2048, the Fiscal Year in which the Subordinate Special Obligation Bonds mature.

"Miami Beach

Payments" "Prior Payments" PAC² Cultural **PAC Arena Fiscal** "Miami Beach Operating **Affairs Operating** Const. Payments"1 Subsidy **Total** Year Subsidy **Grants Grants** 2011 4,500,000 6,400,000 1,000,000 1,700,000 \$ 13,600,000 2012 4,500,000 6,400,000 1,000,000 2,000,000 13,900,000 2013 1.000.000 4.500.000 6.400.000 2,000,000 13,900,000 2014 4,500,000 6,400,000 1,000,000 2,000,000 13,900,000 2015 4,500,000 6,400,000 1,000,000 2,000,000 13,900,000 2016 4,500,000 6,400,000 1,000,000 2,000,000 13,900,000 2017 4,500,000 6,400,000 1,000,000 2,000,000 13,900,000 2018 4.500.000 6,400,000 1.000.000 2,000,000 13,900,000 2019 4,500,000 6,400,000 1,000,000 13,900,000 2,000,000 4,500,000 2020 6,400,000 1,000,000 13,900,000 2,000,000 2021 4,500,000 6,400,000 1,000,000 13,900,000 2,000,000 2022 4,500,000 6,500,000 1,000,000 2,000,000 14,000,000 2023 4,500,000 6,500,000 1,000,000 2,000,000 14,000,000 2024 4,500,000 6,500,000 1,000,000 2,000,000 14,000,000 2025 4,500,000 6,500,000 1,000,000 2,000,000 14,000,000 2,000,000 2026 4,500,000 6,500,000 1,000,000 14,000,000 2027 6,500,000 1,000,000 2,000,000 9,500,000 2028 6,500,000 1,000,000 2,000,000 9,500,000 2029 1,400,000 1,000,000 2,000,000 4,400,000 2030 1,000,000 2,000,000 3,000,000 2031 1,000,000 2,000,000 3,000,000 2032 1,000,000 2,000,000 3,000,000 2033 1,000,000 2,000,000 3,000,000 2034 1,000,000 2,000,000 3,000,000 2035 1,000,000 2,000,000 3,000,000 2036 1,000,000 2,000,000 3,000,000 2037 1,000,000 2,000,000 3,000,000 2038 1,000,000 2,000,000 3,000,000 2039 1,000,000 2,000,000 3,000,000 2040 1,000,000 2,000,000 3,000,000 2041 1,000,000 2,000,000 3,000,000 2042 1,000,000 2,000,000 3,000,000 2043 1,000,000 2,000,000 3,000,000 2044 1,000,000 2,000,000 3,000,000 2045 1,000,000 2,000,000 3,000,000 2046 1.000.000 2.000.000 3.000.000 2047 1,000,000 2,000,000 3,000,000 2048 1,000,000 2,000,000 3,000,000

⁽¹⁾ Pursuant to the Miami Beach Interlocal Agreement, the maximum Miami Beach Payments per year beginning in Fiscal Year 2003 are \$4,500,000.

⁽²⁾ PAC Construction Grants were funded from Series 1997B Bonds.

- 2. Omni Tax Increment Revenues. These revenues represent tax increment revenues generated within the Omni Redevelopment Area. The Omni Tax Increment Revenues are payable only with respect to the Series 1997A Bonds and any Bonds issued under the 1997 Ordinance to refund the Series 1997A Bonds. The Omni Tax Increment Revenues are paid in an amount up to but not more than \$1,430,000 in each year from amounts on deposit in the Omni Redevelopment Trust Fund, payable to the County on March 31 of each year until 2026, provided however, prior to the first such payment, the Community Redevelopment Agency (the "CRA") may retain a total of \$1,200,000 of such revenues received during the three year period commencing in Fiscal Year 1997 for other redevelopment projects of the CRA. Pursuant to the Omni Interlocal Agreement, the Omni Tax Increment Revenues may only be applied to debt service related to the Downtown PAC. As referenced above, the Omni Tax Increment Revenues are not pledged to either the Series 1997B Bonds or the Series 1997C Bonds.
- 3. **1997 Ordinance Trust Funds.** All funds, other than the Rebate Fund, held in trust by the County under the 1997 Ordinance for the benefit of the Bondholders, inclusive of the Reserve Fund created under the 1997 Ordinance.
- 4. **Investment Income.** All earnings and investment income derived from the investment of the funds referenced in (3) above, but in no event including moneys held in the Rebate Fund created under the 1997 Ordinance.
- 5. Available Sales Tax. The County's share of Sales Tax is pledged to payment of the Subordinate Special Obligation Refunding Bonds but is not subject to a lien for payment of the Subordinate Special Obligation Bonds until those funds are placed in the Debt Service Fund pursuant to Section 505 of the 1997 Ordinance. Notwithstanding Section 505 of the 1997 Ordinance, the County has covenanted in a separate agreement with the Bond Insurer to maintain a separate account (the "General Fund Account") within the County's General Fund. The County will deposit Sales Tax revenues into the General Fund Account on a monthly basis, to the extent required, to ensure that at the end of each month moneys in the Debt Service Fund, together with moneys in the General Fund Account, are equal to the Bond Service Requirement on the Subordinate Special Obligation Bonds for such month. The County may release funds from the General Fund Account on a monthly basis to the extent that other Pledged Funds are deposited into the Debt Service Fund in a sufficient amount equal to the Bond Service Requirement for that month. The deposit and release of moneys from the General Fund Account will take place on this monthly reconciliation basis. At the end of each six month period corresponding to an interest payment date on the Current Interest Bonds or the compounding of amounts on the Capital Appreciation Bonds, if moneys in the Debt Service Fund are insufficient to meet the Bond Service Requirement, then the appropriate amount of Sales Tax revenues must be transferred from the General Fund Account and deposited into the Debt Service Fund to make up such deficiency. The final payment on the Senior Sales Tax Bonds was made on October 1, 2002.

Limited Obligations

The Subordinate Special Obligation Bonds are special and limited obligations of the County, payable solely from and secured by the Pledged Funds. The Subordinate Special Obligation Bonds do not constitute general obligations or indebtedness of the County within the meaning of any constitutional or statutory provision or limitation and the County is not directly, indirectly or contingently obligated to levy any ad valorem taxes or to make any appropriation for the payment of the Subordinate Special Obligation Bonds, except from the Pledged Funds. Neither the full faith and credit nor the taxing power of the County, the State of Florida or any political subdivision of either of them is pledged to the payment of the Subordinate Special Obligation Bonds.

Additional Sales Tax Parity Obligations

The 1997 Ordinance also provides for issuance of bonds on a parity with the Special Obligation Bonds and the Bonds as to the lien of Available Sales Tax ("Additional Sales Tax Parity Obligations"). Additional Sales Tax Parity Obligations can be issued and delivered by the County only (i) by the County's compliance with the requirements of the ordinance or resolution authorizing such Additional Sales Tax Parity Obligations, and (ii) by execution by the Finance Director of a certificate indicating that for a period of any

twelve (12) consecutive months out of the twenty-four (24) months immediately preceding the sale of such Additional Sales Tax Parity Obligations, the total amount of Sales Tax and other legally available revenues, if expressly pledged or to be pledged to the payment of the Additional Sales Tax Parity Obligations (including the Bonds and the Special Obligation Bonds) by the terms of the ordinance authorizing such Additional Sales Tax Parity Obligations, received by the County during such period is at least equal to 1.50 times the highest amount payable in any one Fiscal Year on the Senior Sales Tax Bonds, the Special Obligation Bonds and the other Additional Sales Tax Parity Obligations then outstanding, if any, and the Additional Sales Tax Parity Obligations then proposed to be issued.

LIMITATION ON FURTHER ENCUMBRANCES OF PLEDGED FUNDS

No Liens on Pledged Funds Except as Provided in the 1997 Ordinance

In the 1997 Ordinance, the County covenanted that it shall not issue any other obligations payable from the Designated CDT Revenues, Omni Tax Increment Revenues and Available Sales Tax, nor voluntarily create or cause to be created any debt, lien, pledge, assignment, encumbrance or other charge having priority to or being on a parity with the lien on the Designated CDT Revenues, Omni Tax Increment Revenues and the Available Sales Tax in favor of the Registered Owners of the Bonds issued pursuant to the 1997 Ordinance, except under the conditions and in the manner provided in the 1997 Ordinance and except for Hedge Agreements permitted under the 1997 Ordinance. Any obligations issued by the County other than the Subordinate Special Obligation Bonds, Additional Bonds, Refunding Bonds, Additional Sales Tax Parity Obligations and Hedge Agreements shall contain an express statement that such obligations are junior and subordinate in all respects to the Bonds issued pursuant to 1997 Ordinance and Hedge Agreements as to a lien on, source of and security for payment from, the Designated CDT Revenues, Omni Tax Increment Revenues and the Available Sales Tax.

Limitations on Additional Pledges of Sales Tax

The County has covenanted in the 1997 Ordinance, so long as any Bonds issued under the 1997 Ordinance remain Outstanding, not to issue any Bonds or other obligations payable from and secured by a lien upon the County's share of the Sales Tax on a parity with the Senior Sales Tax Bonds or any "Refunding Bonds" as such term is defined in the Senior Sales Tax Ordinance under which the Senior Sales Tax Bonds were issued. The Senior Sales Tax Bonds are superior in right of payment to the Subordinate Special Obligation Bonds and Special Obligation Bonds with respect to Sales Tax. The final payment on the Senior Sales Tax Bonds was made on October 1, 2002.

Funded Projects

The following table sets forth the capital projects to be financed by the Subordinate Special Obligation Bonds including the approximate dollar amounts and sources of funds for each.

	Subordinate Special	Special Obligation	Estimated ⁽¹⁾ Other	Total Project
<u>Project:</u>	Obligation Bonds	Bonds	Sources	Costs
Arena Project:				
Land Purchase	\$37,600,000	\$0	\$0	\$37,600,000
Pedestrian Bridge	1,378,862	0	121,138	1,500,000
Downtown PAC	239,083,734	59,168,916	65,208,664	363,461,314
North Dade Cultural Facilities	7,521,730	0	678,270	8,200,000
South Dade Cultural Facilities	26,121,073	0	2,199,131	28,320,204
Existing Facilities	42,735,974	0	701,956	43,437,930
Marlins Baseball Stadium				
Ballpark	71,648,050	0	275,851,950	347,500,000
Related Infrastructure	9,119,000	0	425,078	9,544,078
Totals	\$435,208,423	\$59,168,916	\$345,186,187	\$839,563,526

Comprised of, among other things, projected interest earnings, private sector contributions, and State grants. For the ballpark the cost includes the issuance of Professional Sports Franchise Facilities Tax Bonds, GOB Bonds and Non-Ad Valorem Revenues of the County.

Miami-Dade County, Florida 3% Convention Development Tax <u>Historical Collections</u>

Fiscal Year Ending 9/30	Taxable <u>Revenue</u>	Growth <u>Rate</u>	Tax <u>Rate</u>	Gross Collections	Administration <u>Fee</u>	Net Collections
<u>Historical</u>	<u>Unaudited</u>					
1990	\$ 524,740,000	10.2%	3.0%	\$ 15,742,200	\$ 314,800	\$ 15,427,400
1991	547,220,000	4.3	3.0	16,416,600	328,300	16,088,300
1992	571,740,000	4.5	3.0	17,152,200	343,000	16,809,200
1993	681,240,000	19.2	3.0	20,437,200	408,700	20,028,500
1994	568,176,700	(16.6)	3.0	17,045,300	340,900	16,704,400
1995	624,828,933	10.0	3.0	18,744,868	374,897	18,369,971
1996	674,304,700	7.9	3.0	20,229,141	404,583	19,824,558
1997	757,828,833	12.4	3.0	22,734,865	454,697	22,280,168
1998	795,863,633	5.0	3.0	23,875,909	477,518	23,398,391
1999	899,981,600	13.1	3.0	26,999,448	539,989	26,459,459
2000	992,779,933	10.3	3.0	29,783,398	595,668	29,187,730
2001	1,054,395,633	6.2	3.0	31,631,869	632,637	30,999,232
2002	872,460,633	(17.2)	3.0	26,173,819	523,476	25,650,343
2003	944,280,333	8.2	3.0	28,328,410	566,568	27,761,842
2004	1,102,877,633	16.8	3.0	33,086,329	661,727	32,424,602
2005	1,278,074,492	15.9	3.0	38,342,235	766,845	37,575,390
2006	1,410,500,066	10.3	3.0	42,315,002	846,300	41,468,702
2007	1,519,773,047	7.8	3.0	45,593,191	911,864	44,681,327
2008	1,597,469,115	5.1	3.0	47,924,073	958,481	46,965,592
2009	1,356,749,922	(13.4)	3.0	41,533,161	830,663	40,702,498
2010	1,523,416,677	14.2	3.0	45,702,500	914,050	44,788,451

SOURCE: Miami-Dade County Finance Department.

Below is the Debt Service Coverage table based on the maximum obligation requirements occurring in Fiscal Year 2037 for the past five Fiscal Years.

Historical Debt Service Coverage Convention Development Tax Revenues to Maximum Obligation Requirement ('000s)

	2006	2007	2008	2009	2010
Revenues					
CDT Revenues (1)	\$41,469	\$44,681	\$46,966	\$40,702	\$44,788
Sales Tax Revenues	130,538	130,822	134,017	113,916	111,092
Omni Tax Increment Revenues (2)	<u>1,430</u>	<u>1,430</u>	<u>1,430</u>	<u>1,430</u>	<u>1,430</u>
Total Available Revenues	\$173,437	\$176,933	\$182,413	\$156,048	<u>\$157,310</u>
Maximum Obligation Requirement (3)					
Series 1996B Bonds debt service	\$0	\$0	\$0	\$0	\$0
Miami Beach Payments	0	0	0	0	0
Prior Payments	3,000	3,000	3,000	3,000	3,000
Outstanding Subordinate Bonds					
Debt Service (4)	<u>68,938</u>	68,938	<u>68,938</u>	118,608	118,608
Total Maximum Year Obligations	<u>\$71,938 </u>	<u>\$71,938 </u>	<u>\$71,938</u>	<u>\$121,608</u>	<u>\$121,608</u>
Historical Coverage of Maximum					
Obligations	<u>2.41x</u>	<u>2.64x</u>	<u>2.53x</u>	<u>1.28x</u>	<u>1.29x</u>

Net of 2% administration fee.

⁽²⁾ Payable with respect to the Series 1997A Bonds only.

Represents the maximum requirement of the outstanding senior and subordinate lien obligations occurring in the year 2037. The Series 1997A Bonds and the Series 1997C Bonds will no longer be outstanding in the year 2037.

⁽⁴⁾ Includes the Series 1997A, 1997B, 1997C, 2005A, 2005B and 2009 Bonds.



\$86,570,856.20

Miami-Dade County, Florida Subordinate Special Obligation and Refunding Bonds Series 1997A

Dated: December 18, 1997 Final Maturity: 2026

Purpose:

The Series 1997A Bonds were issued pursuant to Ordinance No. 97-210 and Resolution No. R-1393-97 to refund a portion of the outstanding Dade County, Florida Special Obligation and Refunding Bonds, Series 1996B, to pay capitalized interest and to provide for a portion of the required deposit to the Reserve Fund. Since the issuance of the Series 1997A Bonds, the County has purchased a Debt Service Reserve Account surety policy to meet the Series 1997A Bonds' reserve requirement.

Security:

The Series 1997A Bonds are special and limited obligations of the County and are payable from and secured equally by a pledge of and lien on the Designated CDT Revenues, as previously defined, and the Omni Tax Incremental Revenues; all funds held in trust by the County for the Bondholders and any interest earned on those funds; and by a secondary pledge of the Sales Tax available after the payment of the Sales Tax Revenue Refunding Bonds, Series 1996 (the "Senior Sales Tax Bonds"), the Dade County, Florida Special Obligation and Refunding Bonds, Taxable Series 1996A and the remaining outstanding Dade County, Florida Special Obligation and Refunding Bonds, Series 1996B. **The final payment on the Senior Sales Tax Bonds was made on October 1, 2002.**

Form:

The Series 1997A Bonds were issued as fully registered Capital Appreciation Bonds. The Series 1997A Bonds were issued in denominations of \$5,000 aggregate principal and interest payable at their stated maturity or any integral multiples of \$5,000. The Series 1997A Bonds are in book-entry only form and are registered initially to The Depository Trust Company, New York, New York. Interest on the Series 1997A Bonds is compounded semi-annually on each April 1 and October 1, commencing April 1, 1998, and will be paid as part of the Accreted Value at their stated maturity or upon earlier redemption.

Agents:

Registrar: JPMorgan Chase Bank, New York, New York

Successor Registrar:

Effective July 1, 2008: The Bank of New York Mellon, New York, New York

Paying Agent: JPMorgan Chase Bank, New York, New York

Successor Paying Agent:

Effective July 1, 2008: The Bank of New York Mellon, New York, New York

Escrow Agent: JPMorgan Chase Bank, New York, New York

Bond Counsel: Eckert Seamans Cherin & Mellott, LC, Miami, Florida

Haley, Sinagra & Perez, P.A., Miami, Florida

Insurance Provider: MBIA Insurance Corporation
Reserve Fund Surety Provider: MBIA Insurance Corporation

Original Insured Ratings:

Moody's: Aaa Standard & Poor's: AAA Fitch: AAA

Underlying Ratings:

Moody's: A2
Standard & Poor's: A+
Fitch: A+

Call Provisions:

Optional Redemption:

The Series 1997A Bonds maturing on or after October 1, 2008, are subject to optional redemption at the option of the County prior to maturity, in whole or in part on any date not earlier than April 1, 2008 at the respective redemption prices (expressed as a percentage of the then appropriate Compounded Amounts of the Series 1997A Bonds to be redeemed) set forth below:

Redemption Dates	Redemption Price
April 1, 2008 through March 31, 2009	104%
April 1, 2009 through March 31, 2010	103½
April 1, 2010 through March 31, 2011	103
April 1, 2011 through March 31, 2012	102½
April 1, 2012 through March 31, 2013	102
April 1, 2013 through March 31, 2014	101½
April 1, 2014 through March 31, 2015	101
April 1, 2015 through March 31, 2016	100½
April 1, 2016 and thereafter	100

Mandatory Redemption: NOT SUBJECT TO MANDATORY REDEMPTION

Projects Funded with the Refunded Bonds Proceeds:

The proceeds from the bonds that the Series 1997A Bonds refunded were used to purchase, construct, renovate or improve the Miami Beach Convention Center and construct Section 212.0305 projects in the City of Homestead and financed by the Homestead Convention Development Tax Revenue Certificates, Series 1989.

Refunded Bonds:

A portion of the outstanding Dade County, Florida Special Obligation and Refunding Bonds, Series 1996B.

Refunded Bonds Call Date:

The Dade County, Florida Special Obligation and Refunding Bonds, Series 1996B were called on October 1, 2008.

\$86,570,856

Miami-Dade County, Florida Subordinate Special Obligation and Refunding Bonds Series 1997A

Debt Service Schedule

Fiscal Year						
Ending		CUSIP	Interest			Total Debt
Sept. 30,	Type	Number	Rate	Principal	Interest	Service
2011						
2012						
2013						
2014	Serial-CABs	59333NAR4	5.350%	\$ 241,170	\$ 313,830	\$ 555,000
2015	Serial-CABs	59333NAS2	5.400	5,576,578	8,063,422	13,640,000
2016	Serial-CABs	59333NAT0	5.450	5,712,322	9,152,678	14,865,000
2017	Serial-CABs	59333NAU7	5.500	5,820,511	10,309,489	16,130,000
2018	Serial-CABs	59333NAV5	5.520	5,937,971	11,502,029	17,440,000
2019	Serial-CABs	59333NAW3	5.540	6,037,244	12,762,756	18,800,000
2020	Serial-CABs	59333NAX1	5.550	6,130,399	14,074,601	20,205,000
2021	Serial-CABs	59333NAY9	5.560	6,206,540	15,448,460	21,655,000
2022	Serial-CABs	59333NAZ6	5.570	7,546,837	20,333,163	27,880,000
2023	Serial-CABs	59333NBA0	5.580	7,535,088	21,944,912	29,480,000
2024	Serial-CABs	59333NBB8	5.590	7,513,187	23,621,813	31,135,000
2025	Serial-CABs	59333NBC6	5.600	7,481,106	25,363,894	32,845,000
2026	Serial-CABs	59333NBD4	5.610	7,440,494	27,174,506	34,615,000
2027	Serial-CABs	59333NBE2	5.620	 7,391,410	29,053,590	36,445,000
Sub-total				\$ 86,570,857	\$ 229,119,143	\$ 315,690,000
Prior Year A	ccretion to Date	e/(Paid Accretion)		78,492,892	(78,492,892)	-
Current Year	Accretion/(Pai	d Accretion)		 9,290,731	(9,290,731)	
Totals				\$ 174,354,480	\$ 141,335,520	\$ 315,690,000



\$170,008,377.10 Miami-Dade County, Florida Subordinate Special Obligation Bonds Series 1997B

Dated: December 1, 1997 (Current Interest Bonds) Final Maturity: 2037

December 18, 1997 (Capital Appreciation Bonds)

Purpose:

The Series 1997B Bonds were issued pursuant to Ordinance No. 97-210 and Resolution No. R-1393-97 to provide additional funds for the Downtown Performing Arts Center, the costs of engineering, acquisition, construction, equipping or refurbishment of certain cultural facilities located in the northern and southern parts of the County, the funding of improvements to various existing facilities throughout the County, the payment of capitalized interest and the funding of a portion of the required deposit to the Reserve Fund. Since the issuance of the Series 1997B Bonds, the County has purchased a Debt Service Reserve Account surety policy to meet the Series 1997B Bonds' reserve requirement.

Security:

The Series 1997B Bonds are special and limited obligations of the County and are payable from and secured equally by a pledge of and lien on the Designated CDT Revenues, as previously defined; all funds held in trust by the County for the Bondholders and any interest earned on those funds; and by a secondary pledge of the Sales Tax available after the payment of the Sales Tax Revenue Refunding Bonds, Series 1996 (the "Senior Sales Tax Bonds"), the Dade County, Florida Special Obligation and Refunding Bonds, Taxable Series 1996A and the remaining outstanding Dade County, Florida Special Obligation and Refunding Bonds, Series 1996B. The final payment on the Senior Sales Tax Bonds was made on October 1, 2002.

Form:

The Series 1997B Bonds were issued as fully registered Capital Appreciation Bonds and Current Interest Bond. The Series 1997B Current Interest Bonds were issued in denominations of \$5,000 or any integral multiples of \$5,000. The Capital Appreciation Bonds were issued in denominations of \$5,000 aggregate principal and interest payable at their stated maturity or any integral multiples of \$5,000. The Series 1997B Bonds are in book-entry only form and are registered initially to The Depository Trust Company, New York, New York. Interest on the Capital Appreciation Bonds is compounded semi-annually on each April 1 and October 1, commencing April 1, 1998, and will be paid as part of the Accreted Value at their stated maturity or upon earlier redemption. Interest on the Current Interest Bonds is paid semi-annually on each April 1 and October 1 commencing April 1, 1998.

Agents:

Registrar: JPMorgan Chase Bank, New York, New York

Successor Registrar:

Effective July 1, 2008: The Bank of New York Mellon, New York, New York

Paving Agent: JPMorgan Chase Bank, New York, New York

Successor Paying Agent:

Effective July 1, 2008: The Bank of New York Mellon, New York, New York Bond Counsel: Eckert Seamans Cherin & Mellott, LC, Miami, Florida

Haley, Sinagra & Perez, P.A., Miami, Florida

Insurance Provider: MBIA Insurance Corporation
Reserve Fund Surety Provider: MBIA Insurance Corporation

Original Insured Ratings:

Moody's: Aaa Standard & Poor's: AAA Fitch: AAA

Underlying Ratings:

Moody's: A2
Standard & Poor's: A+
Fitch: A+

Call Provisions:

Optional Redemption:

The Current Interest Series 1997B Bond maturing on October 1, 2037 is subject to early redemption at the option of the County prior to maturity, in whole or in part on any date not earlier than April 1, 2008 at the respective redemption price (expressed as percentages of the principal amount of the Series 1997B Bonds or portions of the Series 1997B Bonds to be redeemed), plus accrued interest, to the redemption date as set forth below.

Redemption Dates	Redemption Price
April 1, 2008 through March 31, 2009	102%
April 1, 2009 through March 31, 2010	101
April 1, 2010 and thereafter	100

The Series 1997B Capital Appreciation Bonds maturing on or after October 1, 2008 are subject to early redemption at the option of the County prior to maturity, in whole or in part on any date not earlier than April 1, 2008 at the respective redemption prices (expressed as percentages of the principal amount of the Series 1997B Bonds or portions of the Series 1997B Bonds to be redeemed), set forth below.

Redemption Dates	Redemption Price
April 1, 2008 through March 31, 2009	104%
April 1, 2009 through March 31, 2010	103½
April 1, 2010 through March 31, 2011	103
April 1, 2011 through March 31, 2012	102½
April 1, 2012 through March 31, 2013	102
April 1, 2013 through March 31, 2014	101½
April 1, 2014 through March 31, 2015	101
April 1, 2015 through March 31, 2016	100½
April 1, 2016 and thereafter	100

Mandatory Redemption:

The Series 1997B Current Interest Bonds maturing on October 1, 2037 will be subject to mandatory redemption prior to maturity at par plus accrued interest from Amortization Requirements on the dates and in the amounts as follows:

Redemption Dates (October 1)	Amount
2036	\$51,200,000
2037 (Final Maturity-2037 Term)	65.655.000

Projects Funded with Proceeds:

The Downtown Performing Arts Center (\$100,479,620); the engineering, acquisition, construction, equipping or refurbishment of certain North Dade Cultural Facilities (\$7,521,730) and South Dade Cultural Facilities (\$15,850,869); and the funding of improvements to various existing facilities (\$7,298,044) throughout the County.

Refunded Bonds: NOT APPLICABLE

Refunded Bonds Call Date: NOT APPLICABLE

\$170,008,377

Miami-Dade County, Florida Subordinate Special Obligation Bonds Series 1997B

Debt Service Schedule

Fiscal Year							
Ending		CUSIP	Interest				Total Debt
Sept. 30,	Туре	Number	Rate	Principal	Interest		Service
2011					\$ 5,842,750	\$	5,842,750
2012					5,842,750		5,842,750
2013					5,842,750		5,842,750
2014					5,842,750		5,842,750
2015					5,842,750		5,842,750
2016					5,842,750		5,842,750
2017					5,842,750		5,842,750
2018					5,842,750		5,842,750
2019					5,842,750		5,842,750
2020					5,842,750		5,842,750
2021					5,842,750		5,842,750
2022					5,842,750		5,842,750
2023					5,842,750		5,842,750
2024					5,842,750		5,842,750
2025					5,842,750		5,842,750
2026					5,842,750		5,842,750
2027					5,842,750		5,842,750
2028					5,842,750		5,842,750
2029	Serial-CABs	59333NCN1	5.630%	\$ 4,512,986	23,343,389		27,856,375
2030	Serial-CABs	59333NCP6	5.630	7,900,485	44,087,265		51,987,750
2031	Serial-CABs	59333NCQ4	5.650	8,167,198	48,425,553		56,592,751
2032	Serial-CABs	59333NCR2	5.650	8,055,714	50,712,036		58,767,750
2033	Serial-CABs	59333NCS0	5.660	7,917,226	53,105,524		61,022,750
2034	Serial-CABs	59333NCT8	5.660	7,803,532	55,549,218		63,352,750
2035	Serial-CABs	59333NCU5	5.660	3,896,437	32,311,313		36,207,750
2036	Serial-CABs	59333NCV3	5.660	3,534,610	31,433,140		34,967,750
2037	Serial-CABs	59333NCW1	5.660	52,565,189	16,372,560		68,937,749
	Term-CI	59333NCX9	5.000				-
2038	Term-CI	59333NCX9	5.000	65,655,000	3,282,750		68,937,750
Sub-total				\$ 170,008,377	\$ 463,792,248	\$ 6	633,800,625
Prior Year A	ccretion to Date	e/(Paid Accretion)		49,347,102	(49,347,102)		-
Current Year	r Accretion/(Pa	id Accretion)		5,873,285	(5,873,285)		
Totals				\$ 225,228,764	\$ 408,571,861	\$ 6	633,800,625



\$41,961,440.05 Miami-Dade County, Florida Subordinate Special Obligation Bonds Series 1997C

Dated: December 1, 1997 (Current Interest Bonds) Final Maturity: 2028

December 18, 1997(Capital Appreciation Bonds)

Purpose:

The Series 1997C Bonds were issued pursuant to Ordinance No. 97-210 and Resolution No. R-1393-97 to provide funds for the acquisition of real property for a new multi-purpose professional sports facility to be located in downtown Miami and the design, engineering, permitting, construction and acquisition of easements or rights for a related bridge from the arena site to adjacent commercial property, pay capitalized interest and to provide for a portion of the required deposit to the Reserve Fund. Since the issuance of the Series 1997C Bonds, the County has purchased a Debt Service Reserve Account surety policy to meet the Series 1997C Bonds' reserve requirement.

Security:

The Series 1997C Bonds are special and limited obligations of the County and are payable from and secured equally by a pledge of and lien on the Designated CDT Revenues, as previously defined; all funds held in trust by the County for the Bondholders and any interest earned on those funds; and by a secondary pledge of the Sales Tax available after the payment of the Sales Tax Revenue Refunding Bonds, Series 1996 (the "Senior Sales Tax Bonds"), the Dade County, Florida Special Obligation and Refunding Bonds, Taxable Series 1996A and the remaining outstanding Dade County, Florida Special Obligation and Refunding Bonds, Series 1996B. **The final payment on the Senior Sales Tax Bonds was made on October 1, 2002.**

Form:

The Series 1997C Bonds were issued as fully registered Capital Appreciation Bonds and Current Interest Bonds. The Series 1997C Current Interest Bonds were issued in denominations of \$5,000 or any integral multiples of \$5,000. The Capital Appreciation Bonds were issued in denominations of \$5,000 aggregate principal and interest payable at their stated maturity or any integral multiples of \$5,000. The Series 1997C Bonds are in book-entry only form and are registered initially to The Depository Trust Company, New York, New York. Interest on the Capital Appreciation Bonds is compounded semi-annually on each April 1 and October 1, commencing April 1, 1998, and will be paid as part of the Accreted Value at their stated maturity or upon earlier redemption. Interest on the Current Interest Bonds is paid semi-annually on each April 1 and October 1 commencing April 1, 1998.

Agents:

Registrar: JPMorgan Chase Bank, New York, New York

Successor Registrar:
Effective July 1, 2008: The Bank of New York Mellon, New York, New York

Paying Agent: JPMorgan Chase Bank, New York, New York

Successor Paying Agent:

Effective July 1, 2008: The Bank of New York Mellon, New York, New York
Bond Counsel: Eckert Seamans Cheri & Millett, LC, Miami, Florida
Haley, Sinagra & Perez, P.A., Miami, Florida

MDIA Leaves Company ('as

Insurance Provider: MBIA Insurance Corporation
Reserve Fund Surety Provider: MBIA Insurance Corporation

Original Insured Ratings:

Moody's: AAA
Standard & Poor's: AAA
Fitch: AAA

Underlying Ratings:

Moody's: A2
Standard & Poor's: A+
Fitch: A+

Call Provisions:

Optional Redemption:

The Series 1997C Capital Appreciation Bonds maturing on or after October 1, 2008 are subject to early redemption at the option of the County prior to maturity, in whole or in part on any date not earlier than April 1, 2008 at the respective redemption prices (expressed as percentages of the principal amount of the Series 1997C Bonds or portions of the Series 1997C Bonds to be redeemed), set forth below.

Redemption Dates	Redemption Price
April 1, 2008 through March 31, 2009	104%
April 1, 2009 through March 31, 2010	103½
April 1, 2010 through March 31, 2011	103
April 1, 2011 through March 31, 2012	102½
April 1, 2012 through March 31, 2013	102
April 1, 2013 through March 31, 2014	101½
April 1, 2014 through March 31, 2015	101
April 1, 2015 through March 31, 2016	100½
April 1, 2016 and thereafter	100

Mandatory Redemption:

The Series 1997C Capital Appreciation Bond maturing on October 1, 2028 will be subject to mandatory redemption prior to maturity at the then appropriate Compounded Amounts, without a premium, from Amortization Requirements on the dates and in the amounts as follows:

Redemption Dates C	Original Compounded	
(October 1)	Principal Amount	<u>Amount</u>
2027	\$7,414,605.50	\$39,319,905.83
2028 (Final Maturity-2028 Term)	2,914,313.50	16,345,000.00

Projects Funded with Proceeds:

The acquisition of real property for a new multi-purpose professional sports facility to be located in downtown Miami and the design, engineering, permitting, construction and acquisition of easements or rights for a related bridge from the arena site to adjacent commercial property.

Refunded Bonds: NOT APPLICABLE

Refunded Bonds Call Date: NOT APPLICABLE

\$41,961,440 Miami-Dade County, Florida Subordinate Special Obligation Bonds Series 1997C Debt Service Schedule

Fiscal	Year
--------	------

Ending		CUSIP	Interest				Total Debt
Sept. 30,	Туре	Number	Rate	Principal		Interest	Service
2011	Serial-CABs	59333NDL4	5.250%	\$ 744,898	\$	700,102	\$ 1,445,000
2012	Serial-CABs	59333NDM2	5.300	965,087		1,019,913	1,985,000
2013	Serial-CABs	59333NDN0	5.350	1,152,122		1,362,878	2,515,000
2014	Serial-CABs	59333NDP5	5.400	5,096,902		6,723,098	11,820,000
2015							
2016							
2017							
2018							
2019							
2020							
2021							
2022							
2023							
2024							
2025							
2026							
2027							
2028	Term-CABs	59333NDP4	5.680	7,414,606		31,905,300	39,319,906
2029	Term-CABs	59333NDP4	5.680	2,914,314		13,430,686	16,345,000
Sub-total				\$ 18,287,929	\$	55,141,977	\$ 73,429,906
		e/(Paid Accretion)		16,727,673	((16,727,673)	-
Current Yea	r Accretion/(Pa	id Accretion)		 2,117,609		(2,117,609)	
Totals				\$ 37,133,211	\$	36,296,695	\$ 73,429,906



\$138,608,939.55 Miami-Dade County, Florida Subordinate Special Obligation Bonds.

Series 2005A

Dated: June 16, 2005 Final Maturity: 2040

Purpose:

The Series 2005A Bonds were issued pursuant to Ordinance Nos. 97-210, 05-99 and 05-100 and Resolution No. R-575-05 to provide funds, including by providing grants, for the costs of all or a portion of the Series 2005 Projects and pay the costs for a Bond Insurance Policy and a Reserve Fund Facility.

Security:

The Series 2005A are special and limited obligations of the County and are payable from and secured equally by a pledge of and lien on the Designated CDT Revenues, as previously defined, and the Omni Tax Incremental Revenues; all funds held in trust by the County for the Bondholders and any interest earned on those; and by a secondary pledge of the available Sales Tax deposited to the Debt Service Fund pursuant to Section 505 of Ordinance No. 97-210.

Form:

The Series 2005A Bonds were issued as fully registered Capital Appreciation Bonds and Capital Appreciation and Income Bonds in denominations of \$5,000 maturity amounts or any integral multiples of \$5,000. The Series 2005A Bonds are in book-entry only form and are registered to The Depository Company, New York, New York. Interest on the Series 2005A Bonds which are Capital Appreciation Bonds will be compounded semiannually on April 1 and October 1 of each year, commencing October 1, 2005, until, but not including, their Interest Commencement Date on October 1, 2013. Commencing on such Interest Commencement Dates, the Series 2005A Capital Appreciation and Income Bonds shall bear interest, computed based on the Compounded Amounts as of such Interest Commencement Date, payable semiannually on April 1 and October 1 of each year, commencing on the interest payment date next succeeding the Interest Commencement Date.

Agents:

Registrar: Deutsche Bank Trust Company Americas, N.A., New York Paying Agent: Deutsche Bank Trust Company Americas, N.A., New York

Bond Counsel: Squire, Sanders & Dempsey L.L.P., Miami, Florida

The Knox Firm, Miami, Florida

Disclosure Counsel: Edwards & Angell, LLP, West Palm Beach, Florida

Rasco, Reininger, Perez, Esquenazi & Vigil, PL,

Coral Gables, Florida

Insurance Provider: MBIA Insurance Corporation Reserve Fund Surety Provider: **MBIA** Insurance Corporation

Original Insured Ratings:

Moody's: Aaa Standard & Poor's: AAA Fitch: AAA

Underlying Ratings:

Moody's: A2 Standard & Poor's: A+ Fitch: A+

Call Provisions:

Optional Redemption:

The Series 2005A Bonds that are Capital Appreciation Bonds maturing on or before October 1, 2020 are not subject optional redemption prior to maturity. The Series 2005A Bonds that are Capital Appreciation Bonds maturing on or after October 1, 2031 are subject to redemption prior to maturity at the option of the County, in whole or in part on any date, on or after October 1, 2015 and if in part in such order of maturity selected by the County and within a maturity by lot, at a redemption price equal to 100% of the Compounded Amounts being redeemed.

The Series 2005A Bonds that are Capital Appreciation and Income Bonds are subject to redemption prior to maturity, at the option of the County, in whole or in part on any date, on or after October 1, 2017 and if in part, in such order of maturity selected by the County and by lot within a maturity, at a redemption price equal to 100% of the Compounded Amounts of such Series 2005A Bonds being redeemed plus accrued interest to the redemption date.

Mandatory Redemption

The Series 2005A Bonds that are Capital Appreciation and Income Bonds maturing on October 1, 2030 are subject to mandatory sinking fund redemption prior to maturity, by lot, at a redemption price equal to the Compounded Amount of such Series 2005A Bonds, without a premium, from Amortization Requirements, in the following Compounded Amounts and on October 1 of the years set forth below:

<u>Year</u>	Compounded Amount
2026	\$10,420,000
2027	12,800,000
2028	14,830,000
2029	16,890,000
2030 (Final Maturity)	20,545,000

Projects Funded with Proceeds:

Proceeds of the Series 2005A Bonds will be used to provide funds for the costs to complete and equip the performing arts center facility located in the City of Miami defined in the 1997 Ordinance as the "Downtown PAC." The Downtown PAC is located in the Omni-Venetia area on Biscayne Boulevard, between North East 13th and 14th Streets and occupies 570,000 sq. ft. on 5.8 acres of land donated by Knight Rider, Inc. and Sears, Roebuck & Company. Major components of the Downtown PAC include the 2,480-seat Sanford and Dolores Ziff Ballet Opera House, the 2,200-seat Carnival Symphony Hall, the 200-seat Black Box Studio Theater, the Plaza for the Arts and the restored Art Deco Tower. Organizations that will reside or operate within the Downtown PAC include the Concert Association of Florida, the Florida Philharmonic Orchestra, the Florida Grand Opera, the Miami City Ballet and the New World Symphony.

Refunded Bonds: NOT APPLICABLE

Refunded Bonds Call Date: NOT APPLICABLE

\$138,608,939.55 Miami-Dade County, Florida Subordinate Special Obligation Bonds, Series 2005A

Debt Service Schedule

Fiscal Year							
Ending		CUSIP	Interest				Total Debt
Sept. 30,	Туре	Number	Rate		Principal	Interest	Service
2011							
2012							
2013							
2014	CABs	59333NJW4	3.920%	\$	1,895,274	\$ 719,726	\$ 2,615,000
2015	CABs	59333NJX2	4.050		7,575,225	8,839,275	16,414,500
2016	CABs	59333NJY0	4.130		4,753,567	7,905,933	12,659,500
2017						5,419,500	5,419,500
2018						5,419,500	5,419,500
2019	CABs	59333NJZ7	4.350		1,207,816	6,351,684	7,559,500
2020	CABs	59333NKA0	4.420		1,630,171	6,834,329	8,464,500
2021	CABs	59333NKB8	4.480		2,051,835	7,407,665	9,459,500
2022	CAIBs	59333NKE2	5.000		3,119,446	6,690,054	9,809,500
2023	CAIBs	59333NKF9	5.000		3,757,373	6,767,627	10,525,000
2024	CAIBs	59333NKG7	5.000		4,526,388	6,852,362	11,378,750
2025	CAIBs	59333NKH5	5.000		5,370,636	6,905,864	12,276,500
2026	CAIBs	59333NKJ1	5.000		6,276,908	6,941,342	13,218,250
2027	Term CAIBs	59333NKK8	5.000		7,165,521	7,033,229	14,198,750
2028	Term CAIBs	59333NKK8	5.000		8,802,176	7,255,574	16,057,750
2029	Term CAIBs	59333NKK8	5.000		10,198,146	7,249,604	17,447,750
2030	Term CAIBs	59333NKK8	5.000		11,676,637	7,179,613	18,856,250
2031	Term CAIBs	59333NKK8	5.000		14,128,180	7,444,070	21,572,250
2032	CABs	59333NKM4	5.190		3,456,434	9,838,566	13,295,000
2033	CABs	59333NKN2	5.200		3,580,552	10,954,448	14,535,000
2034	CABs	59333NKP7	5.210		3,205,337	10,529,663	13,735,000
2035	CABs	59333NKQ5	5.210		3,043,529	10,686,471	13,730,000
2036	CABs	59333NKC6	5.220		2,884,438	10,855,562	13,740,000
2037	CABs	59333NKR3	5.230		5,293,511	21,336,489	26,630,000
2038	CABs	59333NKS1	5.240		5,011,500	21,618,500	26,630,000
2039	CABs	59333NKT9	5.250		6,326,822	29,193,178	35,520,000
2040	CABs	59333NKU6	5.260		5,987,251	29,532,749	35,520,000
2041	CABs	59333NKD4	5.260		5,684,266	29,835,734	35,520,000
Sub-total				\$ 1	138,608,940	\$ 303,598,310	\$ 442,207,250
		e/(Paid Accretion)			30,464,700	(30,464,700)	-
	r Accretion/(Pa	id Accretion)			8,018,676	(8,018,676)	
Totals				\$ ^	177,092,316	\$ 265,114,934	\$ 442,207,250

CABs = Capital Appreciation Bonds CAIBs = Capital Appreciation and Income Bonds



\$45,703,308.00

Miami-Dade County, Florida Subordinate Special Obligation Bonds, Series 2005B

Dated: June 16, 2005 Final Maturity: 2035

Purpose:

The Series 2005B Bonds were issued pursuant to Ordinance Nos. 97-210, 05-99 and 05-100 and Resolution No. R-575-05 to provide funds, including by providing grants, for the costs of all or a portion of the Series 2005 Projects and pay the costs for a Bond Insurance Policy and a Reserve Fund Facility.

Security:

The Series 2005B are special and limited obligations of the County and are payable from and secured equally by a pledge of and lien on the Designated CDT Revenues, as previously defined, and the Omni Tax Incremental Revenues; all funds held in trust by the County for the Bondholders and any interest earned on those; and by a secondary pledge of available Sales Tax deposited to the Debt Service Funds pursuant to Section 505 of Ordinance No. 97-210.

Form:

The Series 2005B Bonds were issued as fully registered Capital Appreciation Bonds and Capital Appreciation and Income Bonds in denominations of \$5,000 maturity amounts or any integral multiples of \$5,000. The Series 2005B Bonds are in book entry only form and are registered to The Depository Company, New York, New York. Interest on the Series 2005B Capital Appreciation and Income Bonds will be compounded semiannually on April 1 and October 1 of each year commencing on October 1, 2005, until, but not including, their Interest Commencement Date on April 1, 2009 in the case of the Series 2005B Bonds, which interest is payable only at maturity or prior redemption. Commencing on such Interest Commencement Date, the Series 2005B Capital Appreciation and Income Bonds shall bear interest, computed based on the Compounded Amounts as of such Interest Commencement Date, payable semiannually on April 1 and October 1 of each year, commencing on the interest payment date next succeeding the Interest Commencement Date.

Agents:

Registrar: Deutsche Bank Trust Company Americas, N.A., New York, New York Paying Agent: Deutsche Bank Trust Company Americas, N.A., New York, New York

Bond Counsel: Squire, Sanders & Dempsey L.L.P., Miami, Florida

The Knox Firm, Miami, Florida

Disclosure Counsel: Edwards & Angell, LLP, West Palm Beach. Florida

Rasco, Reininger, Perez, Esquenazi & Vigil, PL.

Coral Gables, Florida

Insurance Provider: MBIA Insurance Corporation

Original Insured Ratings:

Moody's: Aaa Standard & Poor's: AAA Fitch: AAA

Underlying Ratings:

Moody's: A2 Standard & Poor's: A+ Fitch: A+

Call Provisions:

Optional Redemption:

The Series 2005B Bonds maturing on or after October 1, 2015 are subject to optional redemption prior to maturity by the County, in whole or in part on any date and if in part by lot, at a redemption price equal to 100% of the Compounded Amounts of such Series 2005B Bonds being redeemed plus interest to the redemption date.

Mandatory Redemption:

The Series 2005B Bonds are subject to mandatory sinking fund redemption prior to maturity, by lot, at a redemption price equal to the Compounded Amount of such Series 2005B Bonds, without a premium, from Amortization requirements, in the following Compounded Amounts and on October 1 of the years set forth below:

<u>Year</u>	Compounded Amount
2031	\$10,245,000
2032	10,695,000
2033	10,695,000
2034	10,695,000
2035 (Final Maturity)	10,695,000

Projects Funded with Proceeds:

Proceeds of the Series 2005B Bonds will be used to provide funds for the purpose of paying, including by providing grants, a portion of the costs of certain cultural facility projects which include:

- 1. the South-Miami Dade Cultural Center to be constructed adjacent to the South Dade Government Center:
- 2. the reconstruction and expansion to the Coconut Grove Playhouse to remedy structural deficiencies and improve the programmatic capabilities of the theater;
- 3. an ancillary facility to the Lyric Theater to provide improved American with Disabilities Act access via a new lobby, restrooms and elevator;
- 4. an adaptive re-use of the Caribbean Marketplace to serve as the cultural component of the proposed new Little Haiti Park, including new adjacent spaces for a studio theater, multi-purpose rooms, outdoor performance spaces, and public parking;
- 5. the planning, design, and construction of a cultural center and museum exhibit spaces for the Civil rights Museum located within Virginia Key Beach Park;
- 6. the planning and design of the Miami Children's Museum consisting of a 56,500 sq. ft. facility including 12 galleries within 22,000 sq. ft. of interactive exhibits, classrooms, a parent/teacher resource center, and a 200-seat auditorium/multi-purpose space; and
- 7. facilities for the City of Miami Beach convention center complex.

Refunded Bonds: NOT APPLICABLE

Refunded Bonds Call Date: NOT APPLICABLE

\$45,703,308 Miami-Dade County, Florida Subordinate Special Obligation Bonds, Series 2005B Debt Service Schedule

Fiscal Year							
Ending		CUSIP	Interest				Total Debt
Sept. 30,	Type	Number	Rate	Principal	Interest		Service
2011					\$ 2,651,250	\$	2,651,250
2012					2,651,250		2,651,250
2013					2,651,250		2,651,250
2014					2,651,250		2,651,250
2015					2,651,250		2,651,250
2016					2,651,250		2,651,250
2017					2,651,250		2,651,250
2018					2,651,250		2,651,250
2019					2,651,250		2,651,250
2020					2,651,250		2,651,250
2021					2,651,250		2,651,250
2022					2,651,250		2,651,250
2023					2,651,250		2,651,250
2024					2,651,250		2,651,250
2025					2,651,250		2,651,250
2026					2,651,250		2,651,250
2027					2,651,250		2,651,250
2028					2,651,250		2,651,250
2029					2,651,250		2,651,250
2030					2,651,250		2,651,250
2031					2,651,250		2,651,250
2032	CAIBs	59333NKL6	5.000%	\$ 8,830,370	4,065,880		12,896,250
2033	CAIBs	59333NKL6	5.000	9,218,234	3,615,766		12,834,000
2034	CAIBs	59333NKL6	5.000	9,218,234	3,081,016		12,299,250
2035	CAIBs	59333NKL6	5.000	9,218,234	2,546,266		11,764,500
2036	CAIBs	59333NKL6	5.000	9,218,234	2,011,516		11,229,750
Sub-total				\$ 45,703,308	\$ 70,996,692	\$ 1	16,700,000
		Date/(Paid Acc	•	6,292,795	(6,292,795)		-
	Accretion	n/(Paid Accretion	n)	1,028,897	(1,028,897)		
Totals				\$ 53,025,000	\$ 63,675,000	\$ 1	16,700,000

CAIBs = Capital Appreciation and Income Bonds



\$91,207,213.90

Miami-Dade County, Florida Subordinate Special Obligation Bonds, Series 2009

Dated: July 14, 2009 Final Maturity: 2047

Purpose:

The Series 2009 Bonds were issued pursuant to Ordinance Nos. 97-210, 05-99 and 09-22 and Resolution Nos. R-336-09 and R-903-09 to pay, together with other available moneys, cost of the project with respect to the Baseball Stadium, make a deposit to Reserve Fund and to pay the costs of issuance of the Series 2009 Bonds.

Security:

The Series 2009 are special and limited obligations of the County and are payable from and secured equally by a pledge of and lien on the Designated CDT Revenues, as previously defined, and the Omni Tax Incremental Revenues; all funds held in trust by the County for the Bondholders and any interest earned on those; and by a secondary pledge of available Sales Tax deposited to the Debt Service Funds pursuant to Section 505 of Ordinance No. 97-210.

Form:

The Series 2009 Bonds were issued as fully registered Capital Appreciation Bonds in denominations of \$5,000 maturity amounts or any integral multiples of \$5,000. The Series 2009 Bonds are in bookentry only form and are registered to The Depository Company, New York, New York. Interest on the Series 2009 Capital Appreciation Bonds will be compounded semiannually on April 1 and October 1 of each year, commencing on October 1, 2009.

Agents:

Registrar: U.S. Bank National Association, Miami, Florida
Paying Agent: U.S. Bank National Association, Miami, Florida
Bond Counsel: Squire, Sanders & Dempsey L.L.P., Miami, Florida

KnoxSeaton, Miami, Florida

Disclosure Counsel: Edwards Angell, Palmer & Dodge LLP, West Palm Beach, Florida

Rasco Klock Reininger, Perez, Esquenazi Vigil & Nieto

Coral Gables, Florida

Underlying Ratings:

Moody's: A2 Standard & Poor's: A+ Fitch: A+

Call Provisions:

Optional Redemption:

The Series 2009 Bonds are not subject to redemption prior to maturity.

Mandatory Redemption: NOT SUBJECT TO MANDATORY REDEMPTION

Projects Funded with Proceeds:

Proceeds of the Series 2009 Bonds will be used to pay (i) a portion of the County's contribution toward the construction of a new County owned professional baseball stadium at the Orange Bowl site to be used by the Florida Marlins; and (ii) the County's share of certain related public Infrastructure Improvements.

Refunded Bonds: NOT APPLICABLE

Refunded Bonds Call Date: NOT APPLICABLE

\$91,207,214

Miami-Dade County, Florida Subordinate Special Obligation Bonds, Series 2009

Debt Service Schedule

Fiscal Year Ending		CUSIP	Interest						Total Debt
Sept. 30,	Туре	Number	Rate		Principal		Interest		Service
2011	71:								
2012									
2013									
2014									
2015									
2016 2017									
2017									
2019									
2020									
2021									
2022									
2023									
2024									
2025						_			
2026	Serial CABs	59333 NM U4	7.240%	\$	82,066	\$	177,934	\$	260,000
2027	Serial CABs	59333 NM V2	7.320		306,045		748,955		1,055,000
2028	Serial CABs	59333 NM W0	7.410		232,514		642,486		875,000
2029	Serial CABs	59333 NM X8	7.500		871,155		2,713,845		3,585,000
2030	Serial CABs	59333 NM Y6	7.600		1,713,559		6,026,441		7,740,000
2031	Serial CABs	59333 NM Z3	7.700		1,493,869		5,926,131		7,420,000
2032	Serial CABs	59333 NN A7	7.800		1,307,362		5,847,638		7,155,000
2033	Serial CABs	59333 NN B5	7.900		1,636,993		8,253,007		9,890,000
2034	Serial CABs	59333 NN C3	8.000		2,301,023		13,073,978		15,375,000
2035	Serial CABs	59333 NN D1	8.020		2,897,897		18,147,104		21,045,000
2036	Serial CABs	59333 NN E9	8.040		3,230,586		22,279,414		25,510,000
2037	Serial CABs	59333 NN F6	8.060		2,682,547		20,357,453		23,040,000
2038	Serial CABs	59333 NN G4	8.080		2,465,280		20,574,720		23,040,000
2039	Serial CABs	59333 NN H2	8.100		8,167,256		74,917,745		83,085,000
2040	Serial CABs	59333 NN J8	8.120		7,500,083		75,584,917		83,085,000
2041	Serial CABs	59333 NN K5	8.140		6,885,254		76,199,746		83,085,000
2042	Serial CABs	59333 NN L3	8.160		9,018,724		109,586,276		118,605,000
2043	Serial CABs	59333 NN M1	8.180		8,272,699		110,332,301		118,605,000
2044	Serial CABs	59333 NN N9	8.200		7,584,790		111,020,210		118,605,000
2045	Serial CABs	59333 NN P4	8.220		6,952,625		111,652,375		118,605,000
2046	Serial CABs	59333 NN Q2	8.240		6,369,089		112,235,912		118,605,000
2040	Serial CABs	59333 NN R0	8.260		5,832,994		112,772,006		118,605,000
2047		59333 NN S8	8.270				71,897,193		
Sub-total	Serial CABs	39333 ININ 30	0.210	\$	3,402,807 91,207,214	\$	1,090,967,786	\$	75,300,000 1,182,175,000
	retion to Date/(F	Paid Accretion)		Ψ	1,564,807	Ψ	(1,564,807)	Ψ	-, 102, 173,000
	Accretion/(Paid A	•			7,686,775		(7,686,775)		-
Totals (*)		,		\$	100,458,796	\$	1,081,716,204	\$	1,182,175,000

^{*} Totals may not add due to rounding.

MIAMI-DADE COUNTY, FLORIDA SPECIAL OBLIGATION AND SUBORDINATE SPECIAL OBLIGATION BONDS INTEREST RATE SWAPS as of September 30, 2010

The County, in connection with the Special Obligation Bonds, Series 1996B and the Subordinate Special Obligation Bonds, Series 1997A, B and C, has entered into four interest rate swaps. In the two interest rate swaps dated May 12, 2000, the County pays BMA/.604 and the counterparty pays LIBOR + 1.65343%. For the other two new interest rates swaps dated July 21, 2004, the County pays BMA/.604 and the counterparty pays LIBOR + 1.77%. The outstanding Notional Amount of the four swaps will equal the accreted value of the Series 1996B Bonds, the Series 1997A Bonds, the Series 1997B Bonds and the Series 1997C Bonds as of September 30, but will never be greater than the accreted value on the optional call date of each series of Bonds.


If the counterparty to the swaps defaults, or if the swaps are terminated, the County will be exposed to the rates established in each swap agreement. A termination of any swap agreement may result in the County making or receiving a termination payment. The Guarantor of the CDT swaps has been downgraded below A-. Once the Guarantor was downgraded below A-, the County had the option to terminate the CDT swaps. On December 20, 2009, the County terminated the CDT swaps and entered into swaps with the same financial terms with another counterparty rated Aa1/A+/AA-.

	Netional	COUNTY	PAYS	COUNTERPARTY	PAYS	
Counterparty	Notional \$ Amount (000's) ⁽²⁾	Description	\$ Amount (000's)	Description ⁽³⁾	\$ Amount (000's)	Term
Loop Financial		BMA/.604		LIBOR +1.65343%		10/1/22
Products, LLC. (1)	\$72,815		\$339		\$1,525	
Loop Financial		BMA/.604		LIBOR +1.65343%		10/1/22
Products, LLC. (1)	274,867		1,270		5,604	
Loop Financial		BMA/.604		LIBOR +1.77000%		10/1/10
Products, LLC ⁽¹⁾	822		12		51	
Loop Financial		BMA/.604		LIBOR +1.77000%		10/1/22
Products, LLC	135,316		613		2,923	

⁽¹⁾ On December 20, 2009, the new counterparty Loop Financial Products, LLC. who is guaranteed by Deutsche Bank AG.

The Notional amount of the four swaps will amortize or accrete in the same manner as the Series 1996B Bonds and the Series 1997A, B and C Bonds.

⁽³⁾ In April 2002, the County decided to discontinue the retention of the County's benefit by the Counterparty in exchange for an increase in the Constant and commence receiving payments. The Constant had increased from 1.4779% to 1.65343% and will remain so for the remainder of the term of the Swap unless amended.





MIAMI-DADE COUNTY, FLORIDA ANNUAL REPORT TO BONDHOLDERS

FISCAL YEAR 2010

County Court Pledge Filing and Service Charges Revenues

MIAMI-DADE COUNTY, FLORIDA Special Obligation Bonds (Courthouse Center Project)

SECURITY FOR THE BONDS

CHANGE IN PLEDGED REVENUES EFFECTIVE JULY 1, 2004

As a result of legislation adopted by the 2003 Florida Legislature, effective July 1, 2004, the County can no longer utilize filing and service charges assessed on most County civil cases and proceedings ("Filing and Service Charges") and fines and forfeitures arising from certain violations of ordinances and misdemeanors offenses ("Fines and Forfeitures") to pay debt service on any special obligation bonds of the County. The County has previously pledged a portion of the Filing and Service Charges and the Fines and Forfeitures (collectively, the "Pledged Filing and Service Charges") to the repayment of five series (including the Series 2003 Bonds which are junior on certain Pledged Filing and Service Charges and senior on certain others) of special obligation bonds ("Bonds") to meet its state mandated responsibility to provide courthouse facilities. The Pledged Filing and Service Charges, together with moneys and investments in certain funds and accounts established with respect to the Bonds pursuant to Ordinance No. 94-98, as amended (the "Bond Ordinance") and with respect to the Series 2003 Bonds, Resolution No. R-144-03 (the "2003 Resolution"), comprise the Pledged Revenues for the Bonds. In order to assist the County in meeting its obligations with respect to the Bonds, the 2004 Florida Legislature adopted legislation that permits the County to impose a \$15 surcharge on each noncriminal traffic infraction cited in Section 318.14, Florida Statutes, as amended, and each criminal violation cited in Section 318.17, Florida Statutes, as amended, for the purpose, among others, of paying principal of and interest on the Bonds ("Traffic Surcharge"). The County enacted Ordinance No. 04-116 on May 25, 2004 which amended the Code of the County to impose the Traffic Surcharge for the purpose of funding courthouse facilities including the payment of debt service on the Bonds. At the same meeting, the Board enacted Ordinance No. 04-117, ("2004 Ordinance") which amended the Bond Ordinance and the 2003 Resolution to provide, in substance, among other provisions, that: (i) Pledged Revenues do not include Filing and Service Charges but do include the Traffic Surcharge; (ii) the Bonds are further secured by a covenant by the County to budget annually from non-ad valorem revenues in the event the Traffic Surcharge revenues are insufficient to meet debt service on the Bonds; (iii) the Traffic Surcharge shall not be abolished until the Bonds have been fully paid and retired; (iv) all Traffic Surcharge revenues shall be deposited in the 1994 Revenue Fund to be used in accordance with the flow of funds established in the Bond Ordinance and the 2003 Resolution as modified by the 2004 Ordinance: and (v) all definitions related to the substitution of the Filing and Service Charges with the Traffic Surcharge are amended accordingly.

Pledged Revenues

The Bonds are special, limited obligations of the County payable solely from the Pledged Revenues and pursuant to the 2004 Ordinance, a covenant to budget and appropriate from legally available non-ad valorem revenues in the event the Traffic Surcharge is insufficient to pay debt service on the Bonds. Pledged Revenues include the Traffic Surcharge and all moneys and investments, including investment earnings, held to the credit of the funds, accounts and sub-accounts other than the Rebate Fund established under the Bond Ordinance and the 2003 Resolution and the series resolution for each series of Bonds.

In the 2004 Ordinance, the County covenanted and agreed, to the extent permitted by and in accordance with applicable law and budgetary processes, to prepare, approve and appropriate in its annual budget for each fiscal year, by amendment if necessary, legally available non-ad valorem revenues of the County ("Legally Available Non-Ad Valorem Revenues") in an amount (the "Appropriated Amount") which, together with the projected Traffic Surcharge revenues for said Fiscal Year, are equal to an amount necessary to make the projected total of Traffic Surcharge Revenues and the Appropriated Amount equal to the Principal and Interest Requirements (as defined in the 1994 Ordinance and the 2003

Resolution) on the Bonds for such Fiscal Year, plus an amount sufficient to satisfy all other payment obligations of the County under the 1994 Ordinance and the 2003 Resolution for such Fiscal Year, including, without limitation, the obligations of the County to fund and cure deficiencies in the funds and accounts created in Article V of the 1994 Ordinance and the 2003 Resolution, as and when the same become due by depositing such Appropriated Amount in the Revenue Fund created by the 1994 Ordinance. The covenant and agreement on the part of the County to budget and appropriate sufficient amounts of Legally Available Non-Ad Valorem Revenues shall be cumulative, and shall continue until such Legally Available Non-Ad Valorem Revenues in amounts, together with any other legally available revenues budgeted and appropriated for such purposes, sufficient to make all required payments hereunder as and when due, including any delinquent payments, shall have been budgeted, appropriated and actually paid into the 1994 Revenue Fund.

Nothing contained in the 2004 Ordinance shall preclude the County from pledging any of its Legally Available Non-Ad Valorem Revenues or other revenues to other obligations, nor shall it give the holders of the Bonds a prior claim on the Legally Available Non-Ad Valorem Revenues until they are actually deposited in the 1994 Revenue Fund. The County may not expend moneys not appropriated or in excess of its current budgeted revenues. The obligation of the County to budget, appropriate and make payments from its Legally Available Non-Ad Valorem Revenues is subject to the availability of Legally Available Non-Ad Valorem Revenues of the County after satisfying funding requirements for obligations having an express lien on or pledge of such revenues and after satisfying funding requirements for essential governmental services of the County.

"Legally Available Non-Ad Valorem Revenues" means all available revenues and taxes of the County derived from any source whatsoever other than ad valorem taxation on real and personal property but including "operating transfers in" and appropriable fund balances within all Funds of the County over which the Board has full and complete discretion to appropriate the resources therein. As used above, "Funds" means all governmental, proprietary and fiduciary funds and accounts of the County as defined by generally accepted accounting principles.

Limited Obligation

The Bonds are special, limited obligations of the County payable solely from the Pledged Revenues. Neither the faith and credit of the State of Florida nor the faith and credit of any agency or political subdivision of the State of Florida or of the County are pledged to the payment of the principal of, premium, if any, or the interest on the Bonds. The issuance of the Bonds shall not directly or indirectly or contingently obligate the State of Florida or any agency or political subdivision of the State of Florida or the County to levy any taxes whatever for the Bonds or to make any appropriation for their payment except from the Pledged Revenues provided for their payment under the Bond Ordinance.

INCREASE IN TRAFFIC SURCHARGE EFFECTIVE JULY 1, 2009

The 2009 Florida Legislature amended Section 318.18, Florida Statutes, entitled "Amount of Penalties," to increase the Traffic Surcharge from \$15 to \$30. On September 1, 2009, the County adopted this change in State law when it enacted Ordinance No. 09-72 which (i) amended Section 11-12 of the County Code to increase the Traffic Surcharge from \$15 to \$30 and to express the County's intent to use \$15 of the \$30 Traffic Surcharge to pay the principal and interest on bonds issued for the Children's Courthouse and other costs related to the Children's Courthouse; and (ii) amended Section 11-14 of the Code of the County to provide an exemption from the additional \$15 Traffic Surcharge for individuals who qualify as indigent. The County is considering how and to what extent it will utilize this additional \$15 Traffic Surcharge.

THE 11th JUDICIAL CIRCUIT

The State of Florida is divided into twenty judicial circuits. Each judicial circuit is composed of a circuit court and one or more county courts, depending on the number of counties each circuit serves. The Eleventh Judicial Circuit in and for Miami-Dade County (the "Eleventh Judicial Circuit"), has jurisdiction that encompasses only the County.

The Eleventh Judicial Circuit covers an area of almost 2,600 square miles and serves a population of 2.28 million. With 123 judges serving within its jurisdiction, it is the largest judicial circuit in Florida and ranks among the five largest state court systems in the country. As referred to above, the Eleventh Judicial Circuit is comprised of the Circuit and County Court. County Courts have original jurisdiction over misdemeanor cases, violations of municipal and County ordinances, and civil causes of action involving less than \$15,000. Generally, Circuit Courts may hear those matters which are not vested in the County Courts and appeals as provided by general law. They also have the power to issue writs. The Circuit and County Courts are further divided into divisions, each of which is further described below.

Historical and Actual Traffic Surcharge Revenues

The table below represents actual number of traffic tickets issued and actual Traffic surcharge revenues collected for Fiscal Years ended September 30, 2006 through September 30, 2010.

Fiscal Year	<u>Traffic Tickets</u>	Revenues
2010	959,017	\$9,700,039
2009	1,063,328	5,932,514
2008	1,076,873	6,383,140
2007	820,237	6,151,671
2006	758,756	5,689,475

Below is a table that compares the Revenues set forth in the previous table with the actual annual debt service on the Bonds for past five Fiscal Years in order to show the debt service coverage on the Bonds after the substitution of the Pledged Filing and Service Charges with the Traffic Surcharge.

Debt S	Service	Coverage

Fiscal Year	Traffic Tickets	Revenues	Senior Bonds	Senior Bonds
2010 ⁽³⁾	959,017	\$9,700,039	\$3,712,240	2.61x
2009	1,063,328	5,932,514	3,711,752	1.60x
2008	1,076,873	6,383,140	3,715,352	1.72x
2007	820,237	6,151,671	3,713,743	1.66x
2006	758,756	5,689,475	3,713,240	1.53x

Fiscal Year	Gross <u>Revenues</u>	Revenues Net of D/S Senior Bonds	Actual D/S <u>Junior Bonds</u>	D/S Coverage Junior Bonds ⁽²⁾
2010	\$9,700,039	\$5,987,799	\$3,724,010	1.61x
2009	\$5,932,514	2,220,762	3,650,499	0.61x
2008	6,383,140	2,667,788	3,932,056	0.68x
2007	6,151,671	2,437,928	3,900,110	0.63x
2006 ⁽¹⁾	5,689,475	1,976,235	3,729,329	0.53x

As of September 30, 2005 there was \$1,989,680 in a Supplemental Reserve Fund Solely for the payment of principal of and interest on the Junior Bonds. In Fiscal Year 2006, these funds were transferred to the Debt Service Fund for the Junior Bonds leaving no balance in the Supplemental Reserve Fund.

Any deficiencies beyond net available Traffic Surcharge receipts will be made up with prior year's carryover and if necessary, the County's covenant to budget and appropriate from Legally Available Non-Ad Valorem Revenues.

⁽³⁾ Effective October 1, 2010 the Traffic Surcharge increased from \$15 to \$30, a yearly weighted average of \$24.70 was used in arriving at citations paid since collections paid include citations at \$15 and \$30.

The following table sets forth the sources and total amounts of non ad valorem revenues that have been available to the County for Fiscal Years Ended September 30, 2006 through September 30, 2010.

Miami-Dade County Non Ad Valorem Revenues (*) (Fiscal Years Ended September 30, 2006 through 2010) (In Thousands)

Non Ad Valorem Revenues:	2006	2007	2008	2009	2010
Taxes:					
Utility Taxes	\$73,330	\$70,251	\$73,275	\$68,150	\$72,693
Communication Taxes	50,037	53,129	50,689	44,028	41,260
Local Option Gas Tax	58,572	57,389	58,403	52,669	51,768
Franchise Taxes	38,724	51,813	48,668	44,241	45,059
Total -	\$220,663	\$232,582	\$231,035	\$209,088	\$210,780
Licenses and Permits:	,	•	,	•	
Building and Zoning	\$67,944	\$53,807	\$46,940	\$41,816	\$39,692
Occupational	9,003	9,121	10,840	10,636	8,696
Other Licenses	17,662	17,928	17,342	20,160	21,615
Total	\$94,609	\$80,856	\$75,122	\$72,612	\$70,003
Intergovernmental Revenues:	ψο 1,000	φου,σου	Ψ. Ο, . Δ.	Ψ. Σ, Ο . Σ	ψ. σ,σσσ
State Sales Tax	\$130,538	\$130,822	\$134,017	\$113,916	\$111,092
State Revenue Sharing	81,242	77,838	79,655	75,963	75,402
Gasoline and Motor Fuel	13,719	13,820	14,849	12,738	12,389
Alcoholic Beverages License	916	944	948	955	954
Other	1,001	805	1,009	1,063	1,164
Total	\$227,416	\$224,229	\$230,478	\$204,635	\$201,001
Charges for Services:	. ,	. ,	. ,	. ,	
Clerk of Circuit & County Court	\$10,006	\$12,063	\$11,405	\$11,556	\$11,535
Tax Collector Fees	26,606	32,249	38,738	37,158	30,989
Merchandise Sales & recreational fees	29,852	31,942	32,840	31,721	30,632
Sheriff and Police Services	64,473	57,646	38,078	48,150	45,075
Other	134,177	127,739	116,312	104,957	108,912
Total -	\$265,114	\$261,639	\$237,373	\$233,542	\$227,143
Fines and Forfeitures:					
Clerk of Circuit and County Courts	13,078	14,357	12,066	11,877	14,097
Interest Income	\$25,873	\$33,957	\$20,627	\$9,092	\$3,295
Other:		·	·	•	
Administrative	\$23,037	\$43,529	\$48,485	\$49,785	\$69,490
Rentals	3,246	3,607	4,129	3,551	3,604
Reimbursements and Other	33,691	33,789	34,253	34,252	36,494
Total	59,974	80,925	86,867	87,588	109,588
Total Revenues	\$906,727	\$928,545	\$893,568	\$828,434	\$835,907

^{*}See the following table for certain adjustments to the total non-ad valorem revenues.

SOURCE: Miami-Dade County, Finance Department.

The following table shows Legally Available Non Ad Valorem revenues of the County for Fiscal Years ended 9-30-06 through 9-30-10 after taking into account the aggregate amounts of debt service pledged against such Legally Available Non Ad Valorem revenues and after certain adjustments for the indicated Fiscal Years. The information in the table is presented for comparative purposes only and should be read in conjunction with the related notes, which are an integral part of the table.

Miami-Dade County, Florida Historical Collections and Uses of Legally Available Non-Ad Valorem Revenues (For Fiscal Years Ended September 30, 2006 through 2010) (In Thousands)

	Original Principal Amount	Balance 9/30/10	Fiscal Year 2006	Fiscal Year 2007	Fiscal Year 2008	Fiscal Year 2009	Fiscal Year 2010
Total Unadjusted Non -Ad Valorem Revenues Less: Transfers to debt service fund for the Public	ranount	<u> </u>	\$906,727	\$928,545	\$893,568	\$828,434	\$835,907
Service Tax Revenue Bonds Less: Local Option Gas Tax (1)			(10,433)	(11,795)	(13,597)	(13,287)	(13,157)
Less: Local Option Gas Tax (1) Less: Gasoline & Motor Fuel Tax (1)			(58,572) (13,719)	(57,389) (13,820)	(58,403) (14,849)	(52,669) (12,738)	(51,768) (12,389)
Plus: Appropriable Fund Balance			126,490	158,525	183,838	124,723	90,756
Operating Transfers In Adjustments (2)			42,181	17,928	13,569	17,693	9,226
Total Adjusted Legally Available Non-Ad Valorem Revenue	s		\$992,674	\$1,021,994	\$1,004,126	\$892,156	\$858,575
	_		, , .	, , , , , , , ,	,,,,,,,,,,,,,,,,,,,,,,,,,,,,,,,,,,,,,,,	,	
Less: Debt Service on Other "Covenant to Budget and Appro Bonds:	opriate" Obliga	ations:					
Special Obligation Bonds, Series 1990 (3)(4)	\$64,300	\$400	\$356	\$353	\$329	\$313	\$401
Miami-Dade Industrial Development Authority							
Revenue Bonds (BAC Funding Corporation	04.570	40.405	4 404	4 000	4.050	4.074	4.040
Project) Series 2000A (5)	21,570	18,495	1,484	1,833	1,850	1,871	1,842
Capital Asset Acquisition Fixed Rate Special	110 045	44 EEO	15 216	15 010	15 016	15 016	1F 200
Obligation Bonds, Series 2002A (3) Capital Asset Acquisition Auction Rate Special	119,845	41,550	15,216	15,218	15,216	15,216	15,200
Obligation Bonds, Series 2002B (3)(12)	11,275	_	357	412	288	_	_
Capital Asset Acquisition Floating Rate (MUNI	11,275		337	712	200		
CPI) Special Obligation Bonds, Series 2004A (3)	50,000	35,000	2,229	2,392	2,389	17,629	1,140
Capital Asset Acquisition Fixed Rate	00,000	55,555	_,0	2,002	2,000	,020	.,
Special Obligation Bonds, Series 2004B (3)	72,725	48,670	7,709	7,611	7,490	7,353	7,208
Capital Asset Acquisition Fixed Rate Special	, -	-,-	,	,-	,	,	,
Obligation Bonds, Series 2007A (8)	210,270	199,505			11,612	13,624	13,623
Capital Asset Acquisition Auction Rate Special	,	,			,	•	·
Obligation Bonds, Series 2007B (8)(13)	17,450	-		225	548	-	-
Capital Asset Acquisition Special							
Obligation Bonds, Series 2009A (3)(8)	136,320	134,420				-	5,543
Capital Asset Acquisition Taxable Special							
Obligation Bonds, Series 2009B (BABs) ⁽⁸⁾	45,160	45,160				-	1,768
Capital Asset Acquisition Special	.,	-,					,
Obligation Bonds, Series 2010A (3)(8)	15,925	15,925				-	-
Capital Asset Acquisition Taxable Special	.,.	-,-					
Obligation Bonds, Series 2010B (BABs) ⁽³⁾⁽⁸⁾	71,115	71,115				_	_
Capital Asset Acquisition Taxable Special	,	,					
Obligation Bonds, (Scott Carver Project) Series 2010C (8)	13,805	13,805				_	_
Notes:	.0,000	.0,000					
Refunding Special Obligation Note, Series 2008A (3)(12)	11,275	11,275				441	452
Refunding Special Obligation Note, Series 2008B (3)(13)	17,450	17,450				761	780
Loans:	,	,					
Seaport — Sunshine Loan — 1986 (6)	50,000	27,745	1,331	4,936	5,489	4,677	3,783
Parks — Sunshine Loan — 1986	2,000	854	172	180	198	178	158
Seaport — Sunshine Loan — 1995 (6)(10)	41,390	-	1,378	-	-	-	-
Seaport — Sunshine Loan — 1998 (6)(10)	20,605	-	1,149	-	-	-	-
Seaport — Sunshine Loan — 1999 (6)(10)	36,000	-	2,022	-	-	-	-
Seaport — Sunshine Loan — 2001 (6)(10)	150,000	-	6,756	-	-	-	-
Seaport — Sunshine Loan — 2005 (6)(10)	75,000	-	2,396	2,862	1,850	-	-
Various Projects — Sunshine Loan — 2001 (3)(7)(14)	49,000	-	5,646	5,721	5,540	-	-
Sunshine Loan - Naranja Lakes Project (11)	5,000	4,548	160	184	260	169	496
Various Projects — Sunshine Loan — 2005 (3)(14)	71,000	-	9,584	9,484	1,433	-	-
Sunshine Loan PHT— 2005 (8)(14)(18)	56,200	-	3,087	7,055	1,249	-	-
Sunshine Loan - Naranja Lakes Project (11)	5,000	3,000	51	681	728	634	531
Various Projects — Sunshine Loan — 2006 (8)(9)(14)(18)	100,000	-	-	8,948	2,409	-	-
Sunshine Loan -Seaport Restructuring - 2006 (6)(10)(16)(18)	232,060	-	_	8,222	5,733	-	-
Var. Projects-Sunshine Ln: Ser. L (2008-Restr'd) ⁽³⁾⁽⁸⁾⁽¹⁴⁾⁽¹⁸⁾	223,578	159,271	-	-	18,721	27,893	25,387
Var. Projects-Sunshine Ln: Ser. L (2008-Restr d) Var. Projects-Sunshine Ln: Ser. L -2008 (8)(15)(18)	52,000	43,900	_	_	2,775	3,853	3,221
			-	-			
Seaport-Sunshine Ln: Ser. L (2008-Restr'd) (6)(16)(17)	225,900	225,900	-	-	1,025	5,266	2,332
Seaport-Sunshine Ln: Ser. L (2008-Restr'd) ⁽⁶⁾⁽¹⁶⁾⁽¹⁸⁾ Subtotal Other Obligations	81,160 \$2,354,378	81,160 \$1,199,148	61 002	76 217	385 87 517	1,894	812 84 677
Net Available Non-Ad Valorem Revenues (19)(20)	<u> 42,334,310</u>	ψ1,133,140	61,083 \$931,591	76,317 \$945,677	<u>87,517</u> \$916,609	101,772 \$790,384	84,677 \$773,898

Footnotes:

- (1) Gas Tax Revenues are restricted for transportation purposes. Although some of the projects funded qualify for transportation, the gas tax revenues are being deducted for the purpose of computing the Legally Available Non-Ad Valorem Revenues.
- (2) Includes appropriable fund balance (balance in General Fund reduced by any reserve for encumbrances, subsequent years' budget and/or specified non-liquid assets therein) and Operating Transfer-In.
- (3) These Bonds/Loans/Notes are serviced by the benefiting departments.
- (4) The currently outstanding balance is being serviced by the Parks Department.
- (5) These Bonds were issued as Industrial Development Bonds, payable solely from Pledged Revenues, the Trust Estate, from payments made under the Guaranty and other amounts to be paid under the Loan Agreement. Even though these Bonds are not considered County direct debt, subject to the term of the Guaranty, the County has unconditionally guaranteed the payments of an amount equal to the principal of, premium if any, and interest on the Bonds on any Interest Payment Date.
- (6) These Loans are being serviced by Seaport Revenues.
- (7) Of the total loan amount, \$34 Million is being serviced by the County's Transit Department with Federal Grants. In Fiscal Year 2010, the total amount paid in debt service was \$5.425 Million, of which, the Transit Department paid \$3.764 Million.
- (8) These Bonds/Loans are serviced by the County's Legally Available Non-Ad Valorem Revenues.
- (9) On September 7, 2006, the County entered into a loan agreement with the Sunshine State Governmental Financing Commission in the aggregate principal amount of \$100 million for PAC, PHT, Fire Department and Department of Solid Waste Management secured by the County's covenant to budget and appropriate Legally Available Non-Ad Valorem Revenues.
- (10) On September 26, 2006, the County entered into a loan agreement with the Sunshine Governmental Financing Commission in the aggregate principal amount of \$232.060 million for the restructuring of five (5) Seaport Sunshine Loans, extending final maturities of the individual loans. Like the other Seaport Sunshine Loans, this Loan will be serviced with Seaport Revenues.
- (11) These loans are paid by tax increment receipts generated from the Naranja Lakes CRA.
- (12) These Series 2002B Bonds were redeemed on 5/30/08 and refunded with the Special Obligation Notes, Series 2008A on 4/10/2008.
- (13) These Series 2007B Bonds were redeemed on 5/22/08 and refunded with the Special Obligation Notes, Series 2008B on 4/10/2008.
- (14) On June 2, 2008, these Loans under Series I were restructured into one loan the Series "L". In Fiscal Year 2010 the total amount paid in debt service was \$23.560M, of which, the Transit Department paid \$3.764M.
- (15) On June 24, 2008, the County entered into a new Loan with the Sunshine Governmental Financing Commission in the aggregate principal amount of \$52 million for various capital improvements, including housing safety, security construction for the PAC, optical scan equipment, renovation to County marinas, lighting projects, causeways improvements and cyber security projects.
- (16) On June 2, 2008, these Seaport Loans under the Series "I" were restructured into one loan-under the Series "L" Notes. Like the other Seaport Sunshine loans, this Restructuring Loan will be serviced with Seaport Revenues.
- (17) Refunded with proceeds of the Sunshine State Governmental Financing Commission, Series 2010A and B Bonds issued on December 31, 2010.
- (18) Refunded with proceeds of the Sunshine State Governmental Financing Commission, Series 2010A-1/B-1 Bonds, Series 2011A, 2011B, and 2011C issued on April 14, 2011.
- (19) These revenues are also used to pay operating expenses during the Fiscal Year.
- (20) The County issued in late 2010 two other series of bonds secured by a covenant to budget and appropriate Non-Ad Valorem Revenues: (1) the \$38,050,000 Capital Asset Acquisition Special Obligation Bonds, Series 2010E, issued on December 2, 2010 to fund projects of the Port of Miami, with actual debt service paid by the Seaport Department, and (2) the \$40,280,000 Capital Asset Acquisition Taxable Special Obligation Bonds Series 2010D (Recovery Zone Economic Development Bonds-Direct Payment to Issuer), issued on December 15, 2010 to fund projects at the Port of Miami and projects for the Miami-Dade Transit Department, with actual debt service being paid on a prorata basis by the Seaport Department (52.8%) and Transit Department (47.2%).

SOURCE: Miami-Dade County Finance Department



\$133,885,000 Miami-Dade County, Florida

Special Obligation Bonds (Courthouse Center and Juvenile Courthouse Projects) Courthouse Series 1998A & 1998B and Juvenile Justice Series 2003A & 2003B Combined Debt Service Schedule

						Percent
						Outstanding
Fiscal Year	Effective				Outstanding	of Total
Ending	Interest			Total Debt	Principal	Bonds
Sept. 30,	Rate	Principal	Interest	Service	Balance	Issued
2011	4.250%	\$ 2,360,000	\$ 5,080,200	\$ 7,440,200	\$ 119,525,000	89.27%
2012	4.250	2,460,000	4,979,664	7,439,664	117,165,000	87.51
2013	4.243	2,565,000	4,866,711	7,431,711	114,705,000	85.67
2014	4.237	2,685,000	4,751,362	7,436,362	112,140,000	83.76
2015	4.227	2,810,000	4,626,510	7,436,510	109,455,000	81.75
2016	4.215	2,945,000	4,495,159	7,440,159	106,645,000	79.65
2017	4.197	3,085,000	4,351,789	7,436,789	103,700,000	77.45
2018	4.181	3,230,000	4,206,609	7,436,609	100,615,000	75.15
2019	4.162	3,385,000	4,053,185	7,438,185	97,385,000	72.74
2020	4.143	3,545,000	3,894,522	7,439,522	94,000,000	70.21
2021	4.094	1,510,000	3,703,627	5,213,627	90,455,000	67.56
2022	4.109	1,575,000	3,654,408	5,229,408	88,945,000	66.43
2023	4.122	1,635,000	3,601,750	5,236,750	87,370,000	65.26
2024	4.140	1,700,000	3,549,008	5,249,008	85,735,000	64.04
2025	4.152	1,770,000	3,488,981	5,258,981	84,035,000	62.77
2026	4.199	3,145,000	3,454,123	6,599,123	82,265,000	61.44
2027	4.182	3,295,000	3,308,667	6,603,667	79,120,000	59.10
2028	4.165	3,690,000	3,158,017	6,848,017	75,825,000	56.63
2029	4.118	3,875,000	2,970,656	6,845,656	72,135,000	53.88
2030	4.070	4,065,000	2,778,023	6,843,023	68,260,000	50.98
2031	4.011	4,270,000	2,574,773	6,844,773	64,195,000	47.95
2032	3.943	4,935,000	2,363,017	7,298,017	59,925,000	44.76
2033	3.843	5,500,000	2,113,406	7,613,406	54,990,000	41.07
2034	3.717	5,770,000	1,839,523	7,609,523	49,490,000	36.96
2035	3.548	6,060,000	1,551,023	7,611,023	43,720,000	32.65
2036	3.182	4,080,000	1,198,484	5,278,484	37,660,000	28.13
2037	3.154	4,250,000	1,059,032	5,309,032	33,580,000	25.08
2038	3.129	4,420,000	917,834	5,337,834	29,330,000	21.91
2039	3.091	4,595,000	769,976	5,364,976	24,910,000	18.61
2040	3.039	4,780,000	617,306	5,397,306	20,315,000	15.17
2041	8.464	4,975,000	455,790	5,430,790	5,385,000	4.02
2042	2.744	5,175,000	289,788	5,464,788	10,560,000	7.89
2043	2.165	5,385,000	116,609	5,501,609	5,385,000	4.02
Total		\$ 119,525,000	\$ 94,839,532	\$ 214,364,532		

NOTE: On September 5, 2008, the County converted the Auction Rate Special Obligation Bonds (Juvenile Courthouse Project) Series 2003B out of auction mode to Variable Rate Demand Bonds.



Delivering Excellence Every Day

\$5,110,000 Miami-Dade County, Florida Special Obligation Bonds (Courthouse Center Project) Series 1998A

Dated: December 1, 1998 Final Maturity: 2020

Purpose:

The Series 1998A Bonds were issued pursuant to Ordinance Nos. 94-98 and 95-49 and Resolution No. R-1182-98, to provide funds, together with other funds of the County, to reimburse the County for the cost of completion of the Courthouse Center and to pay for a Reserve Account Surety Bond for the Series 1998A Bonds.

Security:

The Series 1998A Bonds are limited obligations of the County payable solely from the Traffic Surcharge Revenues, all moneys and investments, including earnings on such moneys and investments held in pledged funds and accounts, and a covenant to budget and appropriate from legally available non-ad valorem revenues in the event the Traffic Surcharge Revenues are insufficient to pay debt service on the Bonds.

Form:

The Series 1998A Bonds were issued as fully registered bonds in denominations of \$5,000 or any integral multiples of \$5,000. The Series 1998A Bonds are in book-entry only form and are registered initially to The Depository Trust Company, New York, New York. Interest is payable semi-annually on April 1 and October 1 in each year, commencing April 1, 1999.

Agents:

Successor Registrar: Wachovia Bank, National Association, Miami, Florida

Successor Registrar:

Effective September 2, 2006: U.S. Bank National Association, St. Paul, MN Wachovia Bank, National Association, Miami, Florida

Successor Paying Agent:

Effective September 2, 2006: U.S. Bank National Association, St. Paul MN Eckert Seamans Cherin & Mellot, LC, Miami, Florida

Haley, Sinagra & Perez, P.A., Miami, Florida

Insurance Provider: AMBAC Indemnity Corporation Reserve Fund Surety Provider: AMBAC Indemnity Corporation

Original Insured Ratings:

Moody's: Aaa Standard & Poor's: AAA Fitch: AAA

Underlying Ratings:

Moody's: Aa3
Standard & Poor's: A+
Fitch AA-

Call Provisions:

Optional Redemption:

Any Series 1998A Bonds maturing after April 1, 2010 are subject to optional redemption prior to their maturities, by the County, as a whole at any time, or in part on any Interest Payment Date, and if in part, in order of maturity specified by the County and within a maturity by lot, at the following redemption prices (expressed as percentages of the principal amount of such Series 1998A Bonds to be redeemed), plus accrued interest to the Redemption Date.

Redemption Dates	Redemption Price
April 1, 2009 through March 31, 2010	101%
April 1, 2010 through March 31, 2011	100½
April 1, 2011 and thereafter	100

Mandatory Redemption:

The Series 1998A Term Bonds maturing on April 1, 2018 and April 1, 2020 are subject to mandatory sinking fund redemption prior to maturity, at a redemption price equal to the principal amount of the Series 1998A Bonds to be redeemed, plus accrued interest, without a premium, in the following principal amounts and on April 1 of the years set forth below.

Redemption Dates (April 1)	Amounts
2015	\$165,000
2016	175,000
2017	180,000
2018 (Final Maturity-2018 Term)	190,000
2019	205,000
2020 (Final Maturity-2020 Term)	2,290,000

Projects Funded with Proceeds:

The Project consists of the completion of the acquisition and renovation of the Courthouse Center Building.

Refunded Bonds: NOT APPLICABLE

Refunded Bonds Call Date: NOT APPLICABLE

\$5,110,000 Miami-Dade County, Florida Special Obligation Bonds (Courthouse Center Project) Series 1998A

Debt Service Schedule

Fiscal Year						
Ending		CUSIP	Interest			Total Debt
Sept. 30,	Type	Number	Rate	Principal	Interest	Service
2011	Serial	59333NFF5	4.350%	\$ 140,000	\$ 178,813	\$ 318,813
2012	Serial	59333NFG3	4.450	145,000	172,722	317,722
2013	Serial	59333NFH1	4.550	150,000	166,270	316,270
2014	Serial	59333NFJ7	4.650	155,000	159,445	314,445
2015	Term 1	59333NFK4	4.750	165,000	152,237	317,237
2016	Term 1	59333NFK4	4.750	175,000	144,400	319,400
2017	Term 1	59333NFK4	4.750	180,000	136,088	316,088
2018	Term 1	59333NFK4	4.750	190,000	127,537	317,537
2019	Term 2	59333NFL2	4.750	205,000	118,513	323,513
2020	Term 2	59333NFL2	4.750	2,290,000	108,775	2,398,775
Totals				\$ 3,795,000	\$ 1,464,800	\$ 5,259,800



Delivering Excellence Every Day

\$38,320,000

Miami-Dade County, Florida Special Obligation Refunding Bonds (Courthouse Center Project) Series 1998B

Dated: December 1, 1998 Final Maturity: 2020

Purpose:

The Series 1998B Bonds were issued pursuant to Ordinance Nos. 94-98 and 95-49 and Resolution No. R-1182-98, to refund \$19,795,000 of the Dade County, Florida Special Obligation Bonds (Courthouse Center Project), Series 1994; \$13,830,000 of the Dade County, Florida Special Obligation Bonds (Courthouse Center Project), Series 1995 and to pay for a Reserve Account Surety Bond for the Series 1998B Bonds.

Security:

The Series 1998B Bonds are limited obligations of the County payable solely from the Traffic Surcharge Revenues, all moneys and investments, including earnings on such moneys and investments held in pledged funds and accounts, and a covenant to budget and appropriate from legally available non-ad valorem revenues in the event the Traffic Surcharge Revenues are insufficient to pay debt service on the Bonds.

Form:

The Series 1998B Bonds were issued as fully registered bonds in denominations of \$5,000 or any integral multiples of \$5,000. The Series 1998B Bonds are in book-entry only form and are registered initially to The Depository Trust Company, New York, New York. Interest is payable semi-annually on April 1 and October 1 in each year, commencing April 1, 1999.

Agents:

Successor Registrar: Wachovia Bank, National Association, Miami, Florida

Successor Registrar:

Effective September 2, 2006: U.S. National Bank Association, St. Paul, MN Wachovia Bank, National Association, Miami, Florida

Successor Paying Agent:

Effective September 2, 2006: U.S. National Bank Association, St. Paul, MN Eckert Seamans Cherin & Mellot, LC, Miami, Florida

Haley, Sinagra & Perez, P.A., Miami, Florida

Insurance Provider: AMBAC Indemnity Corporation Reserve Fund Surety Provider: AMBAC Indemnity Corporation

Original Insured Ratings:

Moody's: Aaa Standard & Poor's: AAA Fitch: AAA

Underlying Ratings:

Moody's: Aa3
Standard & Poor's: A+
Fitch AA-

Call Provisions:

Optional Redemption:

Any Series 1998B Bonds maturing after April 1, 2010 are subject to optional redemption prior to their maturities, by the County, as a whole at any time, or in part on any Interest Payment Date and if in part, in order of maturity specified by the County and within a maturity by lot, at the following redemption prices (expressed as percentages of the principal amount of such Series 1998B Bonds to be redeemed), plus accrued interest to the Redemption Date.

Redemption Dates	Redemption Price
April 1, 2009 through March 31, 2010	101%
April 1, 2010 through March 31, 2011	100½
April 1, 2011 and thereafter	100

Mandatory Redemption:

The Series 1998B Term Bonds maturing on April 1, 2018 and April 1, 2020 are subject to mandatory sinking fund redemption prior to maturity, at a redemption price equal to the principal amount of the Series 1998B Bonds to be redeemed, plus accrued interest, without a premium, in the following principal amounts and on April 1 of the years set forth below.

Redemption Dates (April 1)	Amount
2015	\$2,645,000
2016	2,770,000
2017	2,905,000
2018 (Final Maturity-2018 Term)	3,040,000
2019	3,180,000
2020 (Final Maturity-2020 Term)	1,255,000

Projects Funded with the Refunded Bonds Proceeds:

The proceeds from the bonds that the Series 1998B Bonds refunded were used as follows: \$23,450,000 to purchase the Courthouse Center located at 175 NW First Avenue, Miami, Florida; and \$18,214,549 to fund the renovation of the Courthouse Center and the improvements and renovations to existing court and judicial facilities in the County.

Refunded Bonds:

Dade County, Florida Special Obligation Bonds (Courthouse Center Project), Series 1994 and Dade County, Florida Special Obligation Bonds (Courthouse Center Project), Series 1995.

Refunded Bonds Call Date:

The Series 1994 Bonds were called on April 1, 2004 and the Series 1995 Bonds were called on April 1, 2005.

\$38,320,000

Miami-Dade County, Florida Special Obligation Refunding Bonds

(Courthouse Center Project) Series 1998B

Debt Service Schedule

Fiscal Year Ending Sept. 30,	Type	CUSIP Number	Interest Rate	Principal	Interest	Total Debt Service
2011	Serial	59333NFZ1	4.350%	\$ 2,220,000	\$ 1,177,377	\$ 3,397,377
2012	Serial	59333NGA5	4.450	2,315,000	1,080,808	3,395,808
2013	Serial	59333NGB3	4.550	2,415,000	977,790	3,392,790
2014	Serial	59333NGC1	4.650	2,530,000	867,907	3,397,907
2015	Term 1	59333NGD9	4.750	2,645,000	750,263	3,395,263
2016	Term 1	59333NGD9	4.750	2,770,000	624,625	3,394,625
2017	Term 1	59333NGD9	4.750	2,905,000	493,050	3,398,050
2018	Term 1	59333NGD9	4.750	3,040,000	355,062	3,395,062
2019	Term 2	59333NGE7	4.750	3,180,000	210,662	3,390,662
2020	Term 2	59333NGE7	4.750	1,255,000	59,613	1,314,613
Totals				\$ 25,275,000	\$ 6,597,157	\$ 31,872,157



Delivering Excellence Every Day

\$44,605,000 Miami-Dade County, Florida Fixed Rate Special Obligation Bonds (Juvenile Courthouse Project) Series 2003A

Dated: March 27, 2003 Final Maturity: 2035

Purpose:

The Series 2003A Bonds were issued pursuant to Ordinance No. 02-172 and Resolution No. R-144-03 (collectively the "Bond Ordinance"), to provide funds, together with other funds of the County, to finance the acquisition, construction and equipping of the Juvenile Courthouse Project and to pay for a Reserve Account Surety Bond for the Series 2003A Bonds.

Security:

The Series 2003A Bonds are limited obligations of the County payable solely from the Traffic Surcharge Revenues in accordance with the Bond Ordinance and the 2003 Resolution, all moneys and investments, including earnings on such moneys and investments held in pledged funds and accounts, and a covenant to budget and appropriate from legally available non-ad valorem revenues in the event the Traffic Surcharge Revenues are insufficient to pay debt service on the Bonds.

Form:

The Series 2003A Bonds were issued as fully registered bonds in denominations of \$5,000 or any integral multiples of \$5,000. The Series 2003A Bonds are in book-entry only form and are registered initially to The Depository Trust Company, New York, New York. Interest is payable semi-annually on April 1 and October 1 in each year, commencing October 1, 2003.

Agents:

Registrar: Wachovia Bank, National Association, Miami, Florida

Successor Registrar:

Effective September 2, 2006: U.S. Bank National Association, St. Paul, MN Wachovia Bank, National Association, Miami, Florida

Successor Paying Agent:

Effective September 2, 2006: U.S. Bank National Association, St. Paul, MN

Bond Counsel: Greenberg Traurig, P.A. Miami, Florida Edwards & Carstarphen, Miami, Florida

Insurance Provider: AMBAC Assurance Corporation Reserve Fund Surety Provider: AMBAC Assurance Corporation

Original Insured Ratings:

Moody's: Aaa Standard & Poor's: AAA

Underlying Ratings:

Moody's: Aa3 Standard & Poor's: A+

Call Provisions:

Optional Redemption:

The Series 2003A Bonds maturing on and after April 1, 2027 may be redeemed prior to maturity at the election or direction of the County, in whole or in part, at any time on or after April 1, 2013 at a Redemption Price equal to 100% of the principal amount of each Series 2003A Bond or portion of such Series 2003A Bond to be redeemed, plus accrued interest, if any, to the date of redemption, without premium.

Mandatory Redemption:

The Series 2003A Term Bonds maturing on April 1, 2027, April 1, 2032 and April 1, 2035 are subject to mandatory sinking fund redemption prior to maturity, at a redemption price equal to the principal amount of the Series 2003A Bonds to be redeemed, plus accrued interest, without a premium, in the following principal amounts and on April 1 of the years set forth below.

Redemption Dates (April 1)	Amount
2026	\$3,145,000
2027	3,295,000
2028	3,690,000
2029	3,875,000
2030	4,065,000
2031	4,270,000
2032 (Final Maturity 2032-Term)	1,000,000
2032	3,935,000
2033	5,500,000
2034	5,770,000
2035 (Final Maturity 2035-Term)	6,060,000

Projects Funded with Proceeds:

The Project consists of a juvenile courthouse and related facilities for the juvenile division and the probate and guardianship division (of a maximum square footage of 39,000) on County owned land at 112 N.W. 3rd Street in the City of Miami, Florida including without limitation, a parking garage and space for twenty-one courtrooms and chambers, four hearing rooms, court administration, court support, Clerk of the Courts, State Attorney, and Public Defender.

Refunded Bonds: NOT APPLICABLE

Refunded Bonds Call Date: NOT APPLICABLE

\$44,605,000

Miami-Dade County, Florida Fixed Rate Special Obligation Bonds (Juvenile Courthouse Project) Series 2003A

Debt Service Schedule

F	isca	ΙΥ	ear
	.004		ou.

Ending	_	CUSIP	Interest			Total Debt
Sept. 30,	Type	Number	Rate	Principal	Interest	 Service
2011					\$ 2,206,100	\$ 2,206,100
2012					2,206,100	2,206,100
2013					2,206,100	2,206,100
2014					2,206,100	2,206,100
2015					2,206,100	2,206,100
2016					2,206,100	2,206,100
2017					2,206,100	2,206,100
2018					2,206,100	2,206,100
2019					2,206,100	2,206,100
2020					2,206,100	2,206,100
2021					2,206,100	2,206,100
2022					2,206,100	2,206,100
2023					2,206,100	2,206,100
2024					2,206,100	2,206,100
2025					2,206,100	2,206,100
2026	Term 1	59333NHY2	4.625%	\$ 3,145,000	2,206,100	5,351,100
2027	Term 1	59333NHY2	4.625	3,295,000	2,060,644	5,355,644
2028	Term 2	59333NHZ9	5.000	3,690,000	1,908,250	5,598,250
2029	Term 2	59333NHZ9	5.000	3,875,000	1,723,750	5,598,750
2030	Term 2	59333NHZ9	5.000	4,065,000	1,530,000	5,595,000
2031	Term 2	59333NHZ9	5.000	4,270,000	1,326,750	5,596,750
2032	Term 2	59333NHZ9	5.000	4,935,000	1,113,250	6,048,250
2033	Term 3	59333NJA2	5.000	5,500,000	866,500	6,366,500
2034	Term 3	59333NJA2	5.000	5,770,000	591,500	6,361,500
2035	Term 3	59333NJA2	5.000	6,060,000	303,000	6,363,000
Totals				\$ 44,605,000	\$ 46,721,244	\$ 91,326,244



Delivering Excellence Every Day

\$45,850,000 Miami-Dado County

Miami-Dade County, Florida Variable Rate Demand Special Obligation Bonds (Juvenile Courthouse Project) Series 2003B

Dated: September 5, 2008 Final Maturity: 2043

Purpose:

The Series 2003B Variable Rate Demand Special Obligation Bonds were issued pursuant to Ordinance No. 02-172 and Resolution Nos. R-144-03 and R-837-08, to convert the Series 2003 Auction Rate Special Obligation Bonds out of auction mode to Variable Rate Demand Bonds. The Auction Rate Demand Bonds were issued to provide funds, together with other funds of the County, to finance the acquisition, construction and equipping of the Juvenile Courthouse Project and to pay for a Reserve Account Surety Bond for the Series 2003B Bonds.

Security:

The Series 2003B Bonds are limited obligations of the County payable solely from the Traffic Surcharge Revenues in accordance with the Bond Ordinance and the 2003 Resolution, all moneys and investments, including earnings on such moneys and investments held in pledged funds and accounts, and a covenant to budget and appropriate from legally available non-ad valorem revenues in the event the Traffic Surcharge Revenues are insufficient to pay debt service on the Bonds.

Form:

The Series 2003B Bonds were issued as variable rate demand bonds that bear interest at a Weekly Interest Rate determined by the Remarketing Agent as fully registered bonds in denominations of \$100,000 each or any integral multiples of \$5,000 in excess of \$100,000. The Series 2003B Bonds are in book-entry only form and are registered initially to The Depository Trust Company, New York, New York. Interest is payable on the first Wednesday of each month, commencing October 1, 2008.

Agents:

Registrar: Wachovia Bank, National Association, Miami, Florida

Successor Registrar:

Effective September 2, 2006: U.S. Bank National Association, St. Paul, MN Wachovia Bank, National Association, Miami, Florida

Successor Paying Agent:

Effective September 2, 2006: U.S. Bank National Association, St. Paul, MN
Tender Agent: U.S. Bank National Association, St. Paul, MN

Liquidity Provider: TD Bank, N.A. Remarketing Agent: Citigroup

Bond Counsel: Greenberg Traurig, P.A. Miami, Florida

Edwards & Carstarphen, Miami, Florida

Insurance Provider: AMBAC Assurance Corporation Reserve Fund Surety Provider: AMBAC Assurance Corporation

Original Insured Ratings:

Moody's: Aaa Standard & Poor's: AAA

Underlying Ratings:

Moody's: Aa3 Standard & Poor's: A+

Call Provisions:

Optional Redemption:

The Series 2003B Bonds, while in the Daily or Weekly Mode, shall be subject to redemption prior to maturity, in whole or in part, (but if in part in the Authorized Denominations applicable to such Interest Mode) on any date at a Redemption Price equal to 100% of the principal amount of the Series 2003B Bonds to be redeemed plus accrued and unpaid interest not otherwise payable on such date.

Mandatory Redemption:

The Series 2003B Term Bonds maturing on April 1, 2043 are subject to mandatory sinking fund redemption prior to maturity, at a redemption price equal to the principal amount of the Series 2003B Bonds to be redeemed, plus accrued interest, without a premium, in the following principal amounts and on April 1 of the years set forth below.

Redemption Dates (April 1)	Amount
2021	\$1,510,000
2022	1,575,000
2023	1,635,000
2024	1,700,000
2025	1,770,000
2036	4,080,000
2037	4,250,000
2038	4,420,000
2039	4,595,000
2040	4,780,000
2041	4,975,000
2042	5,175,000
2043 (Final Maturity-2043 Term)	5,385,000

Optional Tender:

During any Weekly Interest Period all or any portion of a Series 2003B Bond then bearing interest at a Weekly Interest Rate will be purchased or deemed purchased on the date in the Redemption Notice at a purchase price equal to the principal amount, plus any accrued interest to the date of purchase price equal to the principal amount, plus any accrued interest to the date of purchase, upon delivery on any business day to the Tender Agent and the Remarketing Agent at its principal corporate trust office not less than sever (7) calendar days prior to such Business Day.

Mandatory Tender:

The Series 2003B Bonds shall be subject to mandatory tender and purchase on a Conversion Date, a Substitution Date, the Special Mandatory Purchase Date and the Scheduled Tender Date.

Projects Funded with Proceeds:

The Project consists of a juvenile courthouse and related facilities for the juvenile division and the probate and guardianship division (of a maximum square footage of 39,000) on County owned land at 112 N.W. 3rd Street in the City of Miami, Florida including without limitation, a parking garage and space for twenty-one courtrooms and chambers, four hearing rooms, court administration, court support, Clerk of the Courts, State Attorney, and Public Defender.

Refunded Bonds: NOT APPLICABLE

Refunded Bonds Call Date: NOT APPLICABLE

\$45,850,000

Miami-Dade County, Florida

Variable Rate Special Obligation Bonds (Juvenile Courthouse Project)

Series 2003B

Debt Service Schedule

Fiscal Year						
Ending	_	CUSIP	Interest			Total Debt
Sept. 30,	Туре	Number	Rate (1)	Principal	Interest	 Service
2011					\$ 1,517,910	\$ 1,517,910
2012					1,520,034	1,520,034
2013					1,516,551	1,516,551
2014					1,517,910	1,517,910
2015					1,517,910	1,517,910
2016					1,520,034	1,520,034
2017					1,516,551	1,516,551
2018					1,517,910	1,517,910
2019					1,517,910	1,517,910
2020					1,520,034	1,520,034
2021	Term 1	59333NJB0	2.580%	\$ 1,510,000	1,497,527	3,007,527
2022	Term 1	59333NJB0	2.580	1,575,000	1,448,308	3,023,308
2023	Term 1	59333NJB0	2.580	1,635,000	1,395,650	3,030,650
2024	Term 1	59333NJB0	2.580	1,700,000	1,342,908	3,042,908
2025	Term 1	59333NJB0	2.580	1,770,000	1,282,881	3,052,881
2026					1,248,023	1,248,023
2027					1,248,023	1,248,023
2028					1,249,767	1,249,767
2029					1,246,906	1,246,906
2030					1,248,023	1,248,023
2031					1,248,023	1,248,023
2032					1,249,767	1,249,767
2033					1,246,906	1,246,906
2034					1,248,023	1,248,023
2035					1,248,023	1,248,023
2036	Term 1	59333NJB0	2.580	4,080,000	1,198,484	5,278,484
2037	Term 1	59333NJB0	2.580	4,250,000	1,059,032	5,309,032
2038	Term 1	59333NJB0	2.580	4,420,000	917,834	5,337,834
2039	Term 1	59333NJB0	2.580	4,595,000	769,976	5,364,976
2040	Term 1	59333NJB0	2.580	4,780,000	617,306	5,397,306
2041	Term 1	59333NJB0	2.580	4,975,000	455,790	5,430,790
2042	Term 1	59333NJB0	2.580	5,175,000	289,788	5,464,788
2043	Term 1	59333NJB0	2.580	5,385,000	116,609	5,501,609
Totals ⁽²⁾				\$ 45,850,000	\$ 40,056,331	\$ 85,906,331

Assumed at a rate of 2.58% per annum based on the ten-year historical SIFMA Index and other annual recurring costs associated with the Series 2003B Bonds.

On September 5, 2008, the County converted the Auction Rate Special Obligation Bonds (Juvenile Courthouse Project) Series 2003B out of auction mode to Variable Rate Demand Bonds.



Delivering Excellence Every Day

MIAMI-DADE COUNTY, FLORIDA ANNUAL REPORT TO BONDHOLDERS

FISCAL YEAR 2010

Fire District Ad Valorem Tax Receipts

MIAMI-DADE COUNTY, FLORIDA Special Obligation Bonds (Miami-Dade Fire and Rescue Service District)

SECURITY FOR THE BONDS

General Obligation Pledge

The Miami-Dade Fire and Rescue Service District Special Obligation Bonds (the "Bonds") are payable from unlimited ad valorem taxes levied on all taxable property in the Miami-Dade Fire and Rescue Service District (the "District") (excluding exemptions as required by law) without limitation as to rate or amount. The direct annual property tax provided to pay the Bonds is required to be levied upon all District property, except property of such nature as may be exempt from taxation under the provisions of the Constitution and laws of the State of Florida (the "State"), and provision is required to be included and made in the annual budget and tax levy for the levy of such taxes. The ad valorem tax levied for payment of the Bonds may be adjusted in any year for excess moneys on deposit in the Principal and Interest Account, including investment earnings on such Account; provided, that moneys on deposit in said Account, along with the taxes to be collected for that year, after allowance for anticipated delinquencies in collection, will be sufficient to assure the prompt payment of principal of and interest and redemption premium, if any, on the Bonds which is due prior to the time that the proceeds of the next annual property tax levy will be available.

THE DISTRICT

Background

Miami-Dade County, Florida is the largest county in the southeastern United States in terms of land area and population. The County currently covers 2,209 square miles and is located in the southeastern corner of the State. The District services 97% of that area or 1,883 square miles. Within the County, there are 35 municipalities. In 2010 the population of the County was estimated to have been 2,563,885. The population within the District is estimated to be over 1.7 million.

As a result of an amendment to the State Constitution approved in a statewide general election in 1956, and a County-wide election to approve a new charter (the "Charter") in May 1957, the County has home-rule powers, subject only to the limitations of the Constitution and general laws of the State. The electors of the County are granted power to revise and amend the Charter from time to time by County-wide vote. The most recent amendment was in November, 2010. In effect, the government of the County is endowed with certain powers effective throughout the entire County, including the 35 municipalities, and a municipal government for the unincorporated area of the County. The County has not displaced or replaced the municipalities, but supplements them. The County is empowered to take over particular functions of a municipality's operations if its services fall below minimum standards set by the Board of County Commissioners of Miami-Dade County, Florida (the "Board"), or with the consent of the governing board of the municipality.

The County provides on a County-wide service basis, certain functions which include police services, that complement the municipal police services within the municipalities, a consolidated two-tier court system, a unified public transit system, a combined public library system, garbage and trash collection and disposal services to the unincorporated areas, County-wide property appraisal and tax collection, minimum enforceable standards in areas such as environmental resources management, building and zoning, consumer protection, health, housing and welfare. The County provides a uniform system of fire protection and emergency medical services for the District, which encompasses the unincorporated area of the County and 30 of the 35 municipalities in the County. The Cities of Miami, Miami Beach, Hialeah, Coral Gables and Key Biscayne provide or contract for their own fire services and emergency medical services.

The Miami-Dade Fire Rescue Department

With over 2,500 employees located at 64 fire rescue stations and several administrative facilities, the Miami-Dade Fire Rescue Department (the "Department") provides fire suppression and emergency medical service to approximately 1.7 million people who reside in 30 municipalities and the unincorporated area of the County, encompassing a District of approximately 1,883 square miles.

Along with basic fire suppression and emergency medical service, the Department maintains: (a) four (4) Air Rescue helicopters to transport injured persons to area trauma hospitals; (b) two (2) (1-50' and 1-36') Fire Boats and various tended units for Water Rescue services; and (c) four (4) specialized airport Crash-Fire-Rescue vehicles. In addition, the Department also provides ocean rescue service to Crandon Park Beach and Haulover Beach. The Department assigns an entire division to Miami International Airport. The Department also maintains an Urban Search and Rescue Task Force, which includes a K-9 unit trained to locate people trapped in collapsed buildings. The Department's firefighters are experts in vehicle extrications, and are specially trained in rope rescue, confined space rescue, high-rise firefighting, and mass casualty response.

The Director of the Department (the "Director"), along with his executive staff, oversees the day to day operations of the Department. The executive staff consists of one (1) Deputy Director, one (1) civilian Assistant Director of Administration, one (1) civilian Assistant Director of Budget, Planning and Grants and two (2) Assistant Chiefs in charge of operations and various administrative functions. The Department is further divided into divisions, battalions and bureaus run by both uniformed officers and civilian managers. Currently, the Director reports to an Assistant County Manager, and through her, to the County Manager.

MIAMI-DADE COUNTY, FLORIDA Special Obligation Bonds (Miami-Dade Fire and Rescue Service District)

The County's Revised Recapitulation of the Ad Valorem Assessment Rolls for the past ten Fiscal Years discloses the following taxable values and allocations between real property and personal property within the District:

FIRE DISTRICT ASSESSED VALUE OF TAXABLE PROPERTY⁽¹⁾ Fiscal Years 2000-2010⁽³⁾

Fiscal	Real	Personal			Fire District Net	Miami-Dade County Net
Year	Property	Property	Real	Personal	Assessed	Assessed
Ended	Assessed	Assessed	Property	Property	Property	Property
Sept. 30,	Value	Value	Exemptions ⁽²⁾	Exemptions	Value	Value
2000	\$64,522,536	\$8,322,623	\$13,058,197	\$2,472,577	\$57,314,385	\$90,895,756
2001	67,970,389	8,507,338	13,876,211	2,473,340	60,128,177	95,558,403
2002	72,761,277	8,438,663	13,823,017	2,473,225	64,903,698	103,883,486
2003	79,216,177	9,876,085	15,082,924	3,435,367	70,574,073	114,012,438
2004	87,673,892	9,977,908	15,888,374	3,495,948	78,267,479	127,196,133
2005	99,571,357	9,997,039	17,135,966	3,501,395	88,931,035	144,990,968
2006	117,402,263	10,371,458	19,009,325	3,352,027	105,232,369	172,342,450
2007	139,760,198	10,673,237	21,130,368	3,550,727	125,752,339	207,632,977
2008	161,511,074	10,830,620	23,474,002	3,568,744	145,298,948	239,086,902
2009	169,196,312	11,428,094	24,129,347	3,605,309	144,626,319	237,836,045
2010	(3)	(3)	(3)	(3)	(3)	(3)

SOURCE: Miami-Dade County Department of Property Appraisal

Valuation is established by the County's Property Appraiser as of January 1 of the calendar year in which the Fiscal Year begins.

Includes homestead, agricultural, governmental and institutional, renewable energy sources and other personal exemptions

⁽³⁾ The Final Certified Tax Roll for 2009 has not been released as of the date of this report.

FIRE DISTRICT POPULATION

<u>Year</u>	Total <u>County</u>	<u>District</u>	% of Total <u>County</u>
1980	1,625,781	994,123	61.15%
1985	1,770,744	1,092,564	61.70
1990	1,967,094	1,248,958	63.49
1995	2,046,928	1,357,907	66.34
2000	2,253,485	1,475,300	65.47
2002	2,313,000	1,569,500	67.86
2003	2,345,932	1,594,822	67.98
2004	2,372,418	1,611,418	67.92
2010	2,563,885	1,749,948	68.25
2015 ⁽¹⁾	2,724,623	1,880,089	69.00

SOURCE: 1980, 1990 and 2000 U.S. Bureau of the Census, Census of Population: projections and estimates of total populations by Miami-Dade Department of Planning and Zoning, Research Section, 2010.

PER CAPITA INCOME 2004-2008

<u>Year</u>	<u>USA</u>	<u>Southeastern</u>	<u>Florida</u>	Miami-Dade	Fire <u>District</u>
2004	\$33,090	\$29,912	\$31,534	\$29,955	\$30,182
2005	34,471	31,088	34,001	31,347	31,585
2006	36,714	33,212	36,720	33,712	33,992
2007	38,615	34,859	38,417	36,081	36,381
2008 ^(*)	40,166	36,196	39,064	35,887	36,283

^{*}Note that this table contains the most current information available as of the date of this Report.

SOURCE: U.S. Department of Commerce, Economic and Statistic Administration, Bureau of Economic Analysis/Regional Economic Information System. District estimates computed by Miami-Dade County Department of Planning and Zoning, Research Section 2010.

⁽¹⁾ Projected

PROPERTY TAX LEVIES AND TAX COLLECTIONS

Fiscal Years 2006 - 2010

(in thousands)

Fiscal Year Ended September 30,	,		Fiscal Year Adjust Ended Tax		Total Adjusted Tax Levy	Gross Collections Before Discounts		Discounts Allowed		Co	Net ollections	Percent of Tax Roll Collected	Millage	
2006	Operating	\$	275,081	\$	273,024	\$	9,199	\$	263,825	99.3%	2.609			
2007	Operating		328,225		325,500		9,516		315,984	99.2	2.609			
2008	Operating		322,533		319,289		8,372		310,917	98.9	2.206			
2009	Operating		322,513		314,141		8,239		305,902	97.4	2.185			
2010	Operating		284,450		277,763		7,464		270,299	97.7	2.185			
2010	Debt Service		5,467		5,339		143		5,196	97.7	0.042			

SOURCE: Miami-Dade County Finance Department, Tax Collector Division.

COMPARATIVE PROPERTY TAX LEVIES AND TAX COLLECTIONS

Fiscal Years 2006 - 2010

(in thousands)

	Fire District							Miami-Dade County						
Fiscal Year Ended Sept. 30,		Tax		Gross Collections Before Discounts		Percent of Tax Roll Collected Millage		Total Adjusted Tax Levy ⁽¹⁾		Gross Collections Before Discounts		Percent of Tax Roll Collected	Total County Millage ⁽²⁾	
2006	Operating	\$	275,081	\$	273,024	99.5%	2.609	\$	3,267,623	\$	3,228,549	98.8%	11.714	
2007	Operating		328,225		325,500	99.1	2.609		3,800,764		3,739,610	98.4	11.484	
2008	Operating		322,533		319,289	98.9	2.206		3,987,661		3,902,484	97.9 ⁽³⁾	9.539	
2009	Operating		322,513		314,141	97.4	2.185		4,123,839		3,961,175	96.1 ⁽³⁾	9.740	
2010	Operating		284,450		277,763	97.7	2.185		3,797,980		3,617,060	96.6 ⁽³⁾	9.740	
2010	Debt Service		5,467		5,339	97.4	0.042							

⁽¹⁾ Includes Miami-Dade County, Miami-Dade County Board of Public Instruction, South Florida Water Management District, Public Library District and Special Benefit Districts, but excludes the municipalities in the County for which the County collects taxes.

Includes the levy for Countywide operating expenses, County debt service on voter approved debt, unincorporated area operating expenses, Fire District and the Public Library District.

The tax collection amounts for FY 2008, FY 2009 and FY 2010 are inclusive of the tax certificate sales. The collection rate is down due to the high number of Value Adjustment Board cases.

\$59,000,000 Miami-Dade County, Florida Special Obligation Bonds (Miami-Dade Fire and Rescue Service District) Series 1996 and 2002 Combined Debt Service Schedule

Fiscal Year Ending Sept. 30,	Effective Interest Rate	Principal	Interest	Total Debt Service	Outstanding Principal Balance	Percent Outstanding of Total Bonds Issued
2011	4.667%	\$ 2,580,000	\$ 661,494	\$ 3,241,494	\$ 14,175,000	24.03%
2012	4.658	810,000	540,054	1,350,054	11,595,000	19.65
2013	4.707	850,000	507,654	1,357,654	10,785,000	18.28
2014	4.768	895,000	473,654	1,368,654	9,935,000	16.84
2015	4.831	940,000	436,735	1,376,735	9,040,000	15.32
2016	4.899	990,000	396,785	1,386,785	8,100,000	13.73
2017	4.982	1,040,000	354,215	1,394,215	7,110,000	12.05
2018	4.936	1,095,000	299,615	1,394,615	6,070,000	10.29
2019	4.867	1,150,000	242,127	1,392,127	4,975,000	8.43
2020	4.752	1,210,000	181,752	1,391,752	3,825,000	6.48
2021	4.776	1,275,000	124,882	1,399,882	2,615,000	4.43
2022	4.800	1,340,000	64,320	1,404,320	1,340,000	2.27
Total		\$ 14,175,000	\$ 4,283,287	\$ 18,458,287		

NOTE: On October 1, 2008, \$1,940,000 of the Series 1996 Bonds from the 2011 maturity were redeemed at 100%, with no premium.



Delivering Excellence Every Day

\$41,105,000

Dade County, Florida Special Obligation Bonds (Metro-Dade Fire Rescue Service District) Series 1996

Dated: February 15, 1996 Final Maturity: 2011

Purpose:

The Series 1996 Bonds were issued pursuant to a vote of qualified voters in a special election on September 8, 1994, Ordinance No. 95-130 and Resolution R-103-96 to provide the funds to finance various improvements for the Miami-Dade Fire and Rescue Service District constituting a portion of the Project.

Security:

The Series 1996 Bonds are payable from unlimited ad valorem taxes levied on all taxable property in the Miami-Dade Fire and Rescue Service District (the District was defined in a validation by final judgment of the Circuit Court of the Eleventh Judicial Circuit in and for Miami-Dade County, Florida dated October 30, 1995) without limitation as to rate or amount.

Form:

The Series 1996 Bonds were issued as fully registered bonds in denominations of \$5,000 or any integral multiples of \$5,000. The Series 1996 Bonds are in book-entry only form and are registered initially to The Depository Trust Company, New York, New York. Interest is payable semi-annually on April 1 and October 1 of each year, commencing October 1, 1996.

Agents:

Registrar: JPMorgan Chase Bank, New York, New York

Successor Registrar: Effective July 1, 2008:

Paying Agent:

The Bank of New York Mellon, New York, New York

JPMorgan Chase Bank, New York, New York

Successor Paying Agent:

Effective July 1, 2008: The Bank of New York Mellon, New York, New York

Bond Counsel: Eckert Seamans Cherin & Mellott, Miami, Florida

Otis Wallace, Esq., Florida City, Florida McCrary & Mosley, Miami, Florida

Insurance Provider: Financial Guaranty Insurance Company

Original Insured Ratings:

Moody's: Aaa Standard & Poor's: AAA

Underlying Ratings:

Moody's: Aa2 Standard & Poor's: AA-

Call Provisions:

Optional Redemption:

Any Series 1996 Bonds maturing on or after April 1, 2007 are subject to redemption, at the option of the County, in whole at any time or in part on any Interest Payment Date on or after April 1, 2006, and if in part from such maturities as shall be selected by the County and by lot within a maturity, at the redemption prices below plus accrued interest to the redemption date.

Redemption Dates	Redemption Price			
April 1, 2006 through March 31, 2007	101%			
April 1, 2007 through March 31, 2008	100½			
April 1, 2008 and thereafter	100			

Mandatory Redemption: NOT SUBJECT TO MANDATORY REDEMPTION

Projects Funded with Proceeds:

On September 8, 1994 the qualified electors of the District approved the issuance of bonds for various capital improvements for fire and rescue services including but not limited to additional fire stations, environmental improvements and training and support space.

Refunded Bonds: NOT APPLICABLE

Refunded Bonds Call Date: NOT APPLICABLE

\$41,105,000

Miami-Dade County, Florida Special Obligation Bonds

(Miami-Dade Fire and Rescue Service District)

Series 1996

Debt Service Schedule

Fiscal Year

Ending Sept. 30,	Туре	CUSIP Number	Interest Rate	Principal	Interest	Total Debt Service
2011	Serial	233572FF8	5.100%	\$ 1,800,000	\$ 91,800	\$ 1,891,800
Totals				\$ 1,800,000	\$ 91,800	\$ 1,891,800

NOTE: On October 1, 2008, \$1,940,000 of the Series 1996 Bonds from the 2011 maturity were redeemed at 100%, with no premium.



\$17,895,000 Miami-Dade County, Florida Special Obligation Bonds (Miami-Dade Fire and Rescue Service District) Series 2002

Dated: July 1, 2002 Final Maturity: 2022

Purpose:

The Series 2002 Bonds were issued pursuant to a vote of qualified voters in a special election on September 8, 1994, Ordinance No. 95-130 and Resolution R-484-02 to provide the funds to finance various improvements for the Miami-Dade Fire and Rescue Service District constituting a portion of the Project.

Security:

The Series 2002 Bonds are payable from unlimited ad valorem taxes levied on all taxable property in the Miami-Dade Fire and Rescue Service District (the District was defined in a validation by final judgment of the Circuit Court of the Eleventh Judicial Circuit in and for Miami-Dade County, Florida dated October 30, 1995) without limitation as to rate or amount.

Form:

The Series 2002 Bonds were issued as fully registered bonds in denominations of \$5,000 or any integral multiples of \$5,000. The Series 2002 Bonds are in book-entry only form and are registered initially to The Depository Trust Company, New York, New York. Interest is payable semi-annually on April 1 and October 1 of each year, commencing October 1, 2002.

Agents:

Registrar: JPMorgan Chase Bank, New York, New York

Successor Registrar:

Effective July 1, 2008: The Bank of New York Mellon, New York, New York

Paying Agent: JPMorgan Chase Bank, New York, New York

Successor Paying Agent:

Effective July 1, 2008: The Bank of New York Mellon, New York, New York

Bond Counsel: Greenberg Traurig, P.A., Miami, Florida Edwards and Carstarphen, Miami, Florida

AMBAC Assurance Corporation

Insurance Provider:
Original Insured Ratings:

Moody's: Aaa Standard & Poor's: AAA

Underlying Ratings:

Moody's: Aa2 Standard & Poor's: AA-

Call Provisions:

Optional Redemption:

The Series 2002 Bonds maturing prior to April 1, 2013 are not subject to optional redemption. The Series 2002 Bonds maturing on or after April 1, 2013 are subject to redemption prior to their respective maturities, at the option of the County, in whole at any time, or in part, on any Interest Payment Date on or after April 1, 2012, and if in part, from such maturities as shall be selected by the County and by lot within a maturity, at the redemption prices equal to 100% of the principal amount to be redeemed, plus accrued interest to the redemption date.

Mandatory Redemption: NOT SUBJECT TO MANDATORY REDEMPTION

Projects Funded with Proceeds:

On September 8, 1994, the qualified electors of the District approved the issuance of bonds for various capital improvements for fire and rescue services including but not limited to additional fire stations, environmental improvements and training and support space. The proceeds of Series 2002 Bonds are to be used for the acquiring and construction of a training complex and various other capital improvements.

Refunded Bonds: NOT APPLICABLE

Refunded Bonds Call Date: NOT APPLICABLE

\$17,895,000

Miami-Dade County, Florida Special Obligation Bonds (Miami-Dade Fire and Rescue Service District)

Series 2002

Debt Service Schedule

Fiscal Year Ending		CUSIP	Interest			Total Debt
Sept. 30,	Type	Number	Rate	Principal	Interest	Service
2011	Serial	59333 NG P2	3.800%	\$ 780,000	\$ 569,694	\$ 1,349,694
2012	Serial	59333 NG Q0	4.000	810,000	540,054	1,350,054
2013	Serial	59333 NG R8	4.000	850,000	507,654	1,357,654
2014	Serial	59333 NG S6	4.125	895,000	473,654	1,368,654
2015	Serial	59333 NG T4	4.250	940,000	436,735	1,376,735
2016	Serial	59333 NG U1	4.300	990,000	396,785	1,386,785
2017	Serial	59333 NG V9	5.250	1,040,000	354,215	1,394,215
2018	Serial	59333 NG W7	5.250	1,095,000	299,615	1,394,615
2019	Serial	59333 NG X5	5.250	1,150,000	242,127	1,392,127
2020	Serial	59333 NG Y3	4.700	1,210,000	181,752	1,391,752
2021	Serial	59333 NG Z0	4.750	1,275,000	124,882	1,399,882
2022	Serial	59333 NH A4	4.800	1,340,000	64,320	1,404,320
Totals				\$ 12,375,000	\$ 4,191,487	\$ 16,566,487



MIAMI-DADE COUNTY, FLORIDA ANNUAL REPORT TO BONDHOLDERS

FISCAL YEAR 2010

Guaranteed Entitlement Receipts

MIAMI-DADE COUNTY, FLORIDA Guaranteed Entitlement Bonds

SECURITY FOR THE BONDS

Pledged Revenues

The Guaranteed Entitlement Bonds (the "Bonds") will be secured solely by a pledge of and lien upon the County's Guaranteed Entitlement which is the amount of revenue which must be shared by State with the County under the provisions of Chapter 218, Part II, <u>Florida Statutes</u> (the "Revenue Sharing Act").

The Revenue Sharing Act provides for the distribution of a payment by the State of Florida to units of local government, including counties and municipalities. The Revenue Sharing Act includes a formula for the monthly distribution of revenues and further provides that no eligible county shall receive less revenue sharing funds from the State than that amount received by such county from the State in the Fiscal Year ended June 30, 1972 from the sum of the State cigarette tax, State road tax and State intangible personal property tax (the "Guaranteed Entitlement"). Revenues shared with counties for any Fiscal Year shall be adjusted so that no county receives less funds than its Guaranteed Entitlement plus the Second Guaranteed Entitlement for Counties. Guaranteed Entitlement for Counties is the amount received by an eligible county in Fiscal Year 1981-82 from the State cigarette tax and tax on intangible personal property, less the Guaranteed Entitlement. Only the Guaranteed Entitlement portion of the total State revenue sharing receipts is pledged to the payment of debt service for the Bonds; however, the entire amount of State revenue sharing may be used to pay debt service. The Revenue Sharing Act also provides that a government exercising municipal powers pursuant to Section 6(f) of Article VIII of the State Constitution (Miami-Dade County is a governmental entity covered by Section 6(f)) may not receive less revenue sharing funds from the State than the aggregate amount it received from the Revenue Sharing Trust Fund for Municipalities in the preceding Fiscal Year, plus a percentage increase in such amount equal to the percentage increase of the Revenue Sharing Trust Fund for Municipalities for the preceding State Fiscal Year. Monthly, the County receives from the State revenue sharing trust funds payments attributable to its status as a county and separate payments of revenue sharing trust funds attributable to its status as a municipality. The Revenue Sharing Act further provides that the Guaranteed Entitlement may be pledged for the payment of local government obligations. However, receipt of the Guaranteed Entitlement monies is solely dependent on the continuing payment of revenue sharing by the State of Florida, on which no assurance can be given.

The Bonds shall not be deemed to constitute a debt of the County and the County is not obligated to pay the principal of, premium, if any, or the interest on the Bonds except from the Guaranteed Entitlement, and neither the full faith and credit nor the taxing power of the County is pledged to the payment of the principal of, premium, if any, or the interest on the Bonds. The County is not directly, indirectly or contingently obligated to levy or to pledge any taxes whatsoever with respect to the Bonds. No holder of the Bonds shall ever have the right to compel any exercise of the County's ad valorem taxing power to pay the Bonds or the interest thereon or to enforce payment of such Bonds or the interest thereon against any property of the county nor shall such Bonds constitute a charge, lien or encumbrance, legal or equitable, upon any property of the County except the revenues and other special funds pledged for the payment of such revenue bonds.

Covenant Concerning Eligibility to Receive Guaranteed Entitlement

To be eligible to participate in revenue sharing beyond the minimum entitlement in any Fiscal Year, counties and municipalities shall have: (a) reported their finances for their most recently completed Fiscal Year to the Florida Department of Banking and Finance; (b) made provision for annual post audits of their financial accounts in accordance with provisions of law; (c) levied ad valorem taxes, exclusive of taxes levied for debt service or other special millages authorized by the voters, to produce the revenue equivalent to a millage rate of 3 mills on the dollar based on the 1973 taxable values as certified by the property appraiser or, in order to produce revenue equivalent to that which would otherwise be produced by such 3 mill ad valorem tax, collected an occupational license tax or a utility

service tax, levied an ad valorem tax, or received revenue from any combination of these sources; (d) certified compliance with State standards for qualification for employment of law enforcement officers, minimum annual salary rate for full time law enforcement officers and salary structure and salary plans for law enforcement officers unless such city or municipality can certify that it is levying ad valorem taxes at 10 mills; (e) certified compliance with the State qualifications for fire fighters employed by the County. (f) certified compliance with the method of setting millage set forth in Section 200.065, Florida Statutes, and Section 200.85, Florida Statutes, if applicable, certifying to the Florida Department of Revenue annually within 30 days of adoption of an ordinance or resolution establishing a final property tax levy or if no property tax is levied, not later than November 1st. Notwithstanding the provisions of (c), above, no unit of local government which was eligible to participate in revenue sharing in the three (3) years prior to initially participating in the local government half-cent sales tax shall be ineligible to participate in revenue sharing solely due to a millage or utility service tax reduction afforded by the local government half-cent sales tax.

Section 805 of Ordinance No. 77-80 provides in part that: "The County shall be unconditionally and irrevocably obligated, so long as any of the Bonds are outstanding and unpaid, to take all lawful action necessary or required to continue to entitle the County to receive the Guaranteed Entitlement in the same amounts and at the same rates as now provided by law to pay the principal of and interest on the Bonds and to make the other payments provided for herein".

MIAMI-DADE COUNTY, FLORIDA Guaranteed Entitlement Bonds

Miami-Dade County, Florida Revenue Sharing Receipts

Only the Guaranteed Entitlement portion of the total State revenue sharing receipts is pledged to the payment of debt service for the Bonds; however, the entire amount of State revenue sharing may be used to pay debt service. The following table sets forth the County's total State revenue sharing receipts, in thousands, for the Fiscal Years indicated as derived from the audited financial statements:

County Fiscal Years Ended September 30th,

Revenue Sharing Receipts	<u>2006</u>	<u>2007</u>	<u>2008</u>	<u>2009</u>	<u>2010</u>
As a County (1)	\$35,195	\$29,617	\$31,445	\$27,753	\$27,192
As a Municipality	60,761	66,970	<u>61,844</u>	<u>61,151</u>	<u>61,818</u>
Total County Revenue Sharing Receipts	<u>\$95,956</u>	<u>\$96,587</u>	<u>\$93,289</u>	<u>\$88,904</u>	<u>\$89,010</u>

SOURCE: Miami-Dade County, Finance Department.

Miami-Dade County, Florida Guaranteed Entitlement

The following table sets forth the Guaranteed Entitlement received, in thousands, by the County and the debt service coverage on the Bonds for the Fiscal Years indicated:

Guaranteed Entitlement As a County: (1)	2006 \$5,895	2007 \$5,895	2008 \$5,895	2009 \$5,895	2010 \$5,895
As a Municipality:	60,761	<u>66,970</u>	<u>61,844</u>	<u>61,151</u>	<u>61,818</u>
Total	<u>\$66,656</u>	<u>\$72,865</u>	<u>\$67.739</u>	<u>\$67,046</u>	<u>\$67,713</u>
Maximum Principal & Interest	44.7	440.00	* 4 * * * * * *	* 40.00 =	* • • • • • • • • • • • • • • • • • • •
Requirements on the Bonds	<u>\$14,720</u>	<u>\$13,637</u>	<u>\$13,637</u>	<u>\$13,637</u>	<u>\$13,634</u>
Times Coverage	<u>4.53x</u>	<u>5.34x</u>	<u>4.97x</u>	<u>4.92x</u>	<u>4.97x</u>

SOURCE: Miami-Dade County, Finance Department.

The decrease in the County's Revenue Sharing Receipts is due to a reduction of intangible taxes as a component of Revenue Sharing.

⁽¹⁾ This amount does not include the Second Guaranteed Entitlement for counties, which is not pledged for the payment of the Bonds.



\$108,705,000 Miami-Dade County, Florida

Guaranteed Entitlement Refunding Revenue Bonds Series 2007

Dated: July 11, 2007 Final Maturity: 2018

Purpose:

The Series 2007 Bonds were issued pursuant to Ordinance Nos. 77-80, 80-112 and 85-108 and Resolution No. R-663-07 to refund all of the outstanding Dade County, Florida Guaranteed Entitlement Refunding Revenue Bonds, Series 1995A and pay the cost of issuance, including the cost of bond insurance.

Security:

The Series 2007 Bonds will be secured by a pledge of the Guaranteed Entitlement which must be shared with the County by the State pursuant to the provisions of chapter 218, Part II, Florida Statutes.

Form:

The Series 2007 Bonds were issued as fully registered bonds in denominations of \$5,000 or any integral multiples of \$5,000. The Series 2007 Bonds are in book-entry only form and are registered initially to The Depository Trust Company, New York, New York. Interest is payable semi-annually on February 1 and August 1 of each year, commencing February 1, 2008.

Agents:

Registrar: The Bank of New York, New York, New York

Successor Registrar:

Effective July 1, 2008: The Bank of New York Mellon, New York, New York

Paying Agent: The Bank of New York, New York, New York

Successor Paying Agent:

Effective July 1, 2008: The Bank of New York Mellon, New York, New York

Escrow Agent: The Bank of New York, New York, New York

Bond Counsel: Holland & Knight, LLP, Miami, Florida

Law Offices of Steve E. Bullock, P.A., Miami, Florida

Disclosure Counsel: Hunton & Williams LLP, Miami, Florida

Law Offices Thomas H. Williams, Jr., P.L., Miami, Florida

Insurance Provider: Financial Guaranty Insurance Company

Original Insured Ratings:

Moody's: Aaa Standard & Poor's: AAA

Underlying Ratings:

Moody's: Aa3
Standard & Poor's: A+

Call Provisions:

Optional Redemption: NOT SUBJECT TO OPTIONAL REDEMPTION

NOT SUBJECT TO MANDATORY REDEMPTION

Projects Funded with Proceeds:

Mandatory Redemption:

The original proceeds from the Series 1990 Bonds (which were refunded with the Series 1995A Bonds and subsequently by the Series 2007 Bonds) were used to purchase, construct or improve the following: \$6,584,878 for multiple types of vehicles for various County departments; \$22,421,000 deposit to the Capital Outlay Reserve; \$3,450,000 in aggregate for the Neurological Surgical Intensive Care Unit, the Neonatal C-5 SW6 Unit and the Cardiac Research Unit (CRV) SW6 at the Jackson Hospital/Public Health Trust; and \$3,450,000 for the acquisition of the Specialized Development Center Facility of the Youth and Family Center Department.

Refunded Bonds:

All the outstanding Dade County, Florida Guaranteed Entitlement Refunding Revenue Bonds, Series 1995A.

Refunded Bonds Call Date:

The Series 1995A Bonds were called on August 15, 2007.

\$108,705,000

Miami-Dade County, Florida

Guaranteed Entitlement Refunding Revenue Bonds Series 2007

Debt Service Schedule

Fiscal Year Ending CUSIP Interest **Total Debt** Sept. 30, Number Rate **Principal** Interest **Service** Type 2011 Serial 593341 AD2 5.000% 9,245,000 4,387,500 13,632,500 2012 Serial 593341 AE0 5.000 6,655,000 3,925,250 10,580,250 593341 AM2 4.000 3,050,000 3,050,000 2013 Serial 593341 AF7 5.000 10,160,000 3,470,500 13,630,500 2014 Serial 593341 AG5 5.000 10,665,000 2,962,500 13,627,500 2015 Serial 2,429,250 13,629,250 593341 AH3 5.000 11,200,000 2016 Serial 593341 AJ9 11,765,000 1,869,250 13,634,250 5.000 2017 Serial 593341 AK6 5.000 9,120,000 1,281,000 10,401,000 593341 AN0 4.500 3,225,000 3,225,000 2018 Serial 593341 AL4 12,950,000 13,629,875 5.250 679,875

88,035,000

\$ 21,005,125

\$ 109,040,125

Totals



MIAMI-DADE COUNTY, FLORIDA ANNUAL REPORT TO BONDHOLDERS

FISCAL YEAR 2010

Professional Sports Franchise Facility Tax

MIAMI-DADE COUNTY, FLORIDA Professional Sports Franchise Facilities Tax Bonds

SECURITY FOR THE BONDS

Pledged Revenues

The Professional Sports Franchise Facility Tax Bonds (the "Bonds") are special and limited obligations of the County payable solely from and secured by a prior lien and pledge of: (i) the Net Professional Sports Franchise Facilities Tax Revenues; (ii) solely to the extent provided in Section 504(a) of the Master Ordinance, hereafter described, the Tourist Development Tax Revenues; (iii) solely to the extent provided in Section 504(b) of the Master Ordinance hereafter described, the Covenant Revenues; (iv) Hedge Receipts; and (v) all moneys and investments (and interest earnings) on deposit to the credit of the Funds and Accounts, except for moneys and investments on deposit to the credit of any rebate fund or rebate account established pursuant to the Master Ordinance (collectively, the "Pledged Revenues").

Limited Obligations

The Bonds are special limited obligations of the County, payable solely from and secured by a prior lien upon and a pledge of the Pledged Revenues as provided in the Master Ordinance. The Bonds do not constitute an indebtedness of the County within the meaning of any constitutional or statutory provision or a pledge of the faith and credit of the County, the State of Florida or any other political subdivision of the State of Florida, the Bonds shall be payable solely from the Pledged Revenues. The issuance of the Bonds shall not directly or indirectly or contingently obligate the County, the State of Florida or any other political subdivision of the State of Florida to levy or to pledge any form of ad valorem taxation, except from Pledged Revenues.

Professional Sports Franchise Facilities Tax and Tourist Development Tax

Pursuant to Section 125.0104, Florida Statutes, counties in the State are authorized to levy and collect a 1% professional sports franchise facilities tax (the "Professional Sports Franchise Facilities Tax") and a 2% tourist development tax (the "Tourist Development Tax") on the total rental charged to every lessee, tenant or customer who rents, leases or lets for consideration any living quarters or accommodations in any hotel, apartment, apartment hotel, motel, resort motel, apartment motel, rooming house, mobile home park, recreational vehicle park, or condominium located in the County (excluding facilities within the municipal limits of the cities of Miami Beach, Bal Harbour and Surfside) for a term of six months or less. Counties may use the proceeds of the Professional Sports Franchise Facilities Tax solely to pay debt service on bonds issued to finance the construction, reconstruction, or renovation of professional sports franchise facilities.

Pursuant to the County's Ordinance No. 78-62, as amended by Ordinance No. 88-68, the County duly levied and currently collects the Tourist Development Tax, which is imposed at the rate of two percent. Pursuant to Ordinance No. 90-116, the County duly levied and currently collects the Professional Sports Franchise Facilities Tax, which is imposed at a rate of one percent.

MIAMI-DADE COUNTY, FLORIDA Professional Sports Franchise Facilities Tax Bonds

The total annual amount of Professional Sports Franchise Facilities Tax Revenues and Tourist Development Tax Revenues collected in the last ten Fiscal Years are set forth in the following table:

	Professional Sports Franchise	Tourist Development	
<u>Year</u>	Facilities Tax Revenues	Tax Revenues	<u>Total</u>
2001	\$6,079,455	\$12,158,910	\$18,238,365
2002	5,099,781	10,199,561	15,299,342
2003	5,305,390	10,610,780	15,916,170
2004	5,994,600	11,989,197	17,983,797
2005	7,049,935	14,099,871	21,149,806
2006	8,041,987	16,083,942	24,125,929
2007	8,685,209	17,370,417	26,055,626
2008	8,861,743	17,723,486	26,585,229
2009	7,168,791	14,337,580	21,506,371
2010	7,688,509	15,337,019	23,025,528

SOURCE: Miami-Dade County Tax Collector Division

The following table shows the coverage of collected Pledged Revenues and Annual Debt Service for the last five Fiscal Years.

Annual Coverage of Debt Service

(000's)**2006** 2009 2010 2007 2008 **Professional Sports Franchise** Facilities Tax Revenues \$8,861 \$8,042 \$8,685 \$7,169 \$7,689 **Tourist Development Tax Revenues** 16,084 17,370 17,723 14,337 15,337 Total \$24,126 \$26,055 <u>\$26,584</u> <u>\$21,506</u> \$23,026 **Annual Principal Interest** Requirement (1) <u>\$563</u> \$4,698 \$4,832 \$4,978 \$8,232 Coverage of Annual Principal 5.14x 5.39x 5.34x 38.20x 2.80x

SOURCE: Miami-Dade County Finance Department

and Interest Requirements

⁽¹⁾ The Series 1998 Bonds were refunded with the issuance of the Series 2009A & B Bonds on July 14, 2009.

\$319,342,986 Miami-Dade County, Florida

Professional Sports Franchise Facilities Tax Revenue and Revenue Refunding Bonds Series 2009A, 2009B (Taxable), 2009C, 2009D (Taxable) and 2009E Combined Debt Service Schedule

Percent

Fiscal Year Ending	Effective Interest						Total Debt		Outstanding Principal	Outstanding of Total Bonds
Sept. 30,	Rate		Principal	\$	Interest(*)	Φ	Service	Φ	Balance	Issued
2011	2.821%	¢	1 204 022	Ф	9,009,616 9,487,699	\$	9,009,616	\$	319,342,986	100.00%
2012	2.971	\$					10,772,631		319,342,986	100.00
2013	3.055		1,855,235		9,717,437		11,572,673		318,058,054	99.60
2014	3.157		2,643,275		9,982,025		12,625,300		316,202,819	99.02
2015	3.294		3,182,674		10,327,626		13,510,300		313,559,543	98.19
2016	3.444		3,502,799		10,690,129		14,192,928		310,376,869	97.19
2017	3.620		3,770,080		11,107,593		14,877,673		306,874,071	96.10
2018	3.840		4,005,182		11,640,119		15,645,300		303,103,991	94.91
2019	4.085		4,206,563		12,218,737		16,425,300		299,098,809	93.66
2020	5.326		4,346,290		15,705,388		20,051,678		294,892,246	92.34
2021	5.687		1,572,443		16,522,729		18,095,173		290,545,956	90.98
2022	5.925		1,895,439		17,122,361		19,017,800		288,973,513	90.49
2023	5.213		4,880,000		14,965,800		19,845,800		287,078,074	89.90
2024	5.209		6,125,000		14,698,303		20,823,303		282,198,074	88.37
2025	5.194		7,475,000		14,338,376		21,813,376		276,073,074	86.45
2026	5.180		8,975,000		13,913,253		22,888,253		268,598,074	84.11
2027	5.156		10,610,000		13,386,907		23,996,907		259,623,074	81.30
2028	5.131		12,395,000		12,776,275		25,171,275		249,013,074	77.98
2029	7.573		8,660,141		17,919,016		26,579,157		236,618,074	74.10
2030	6.562		12,660,580		14,958,842		27,619,423		227,957,933	71.38
2031	10.472		6,787,279		22,544,924		29,332,203		215,297,353	67.42
2032	11.430		6,983,192		23,833,382		30,816,574		208,510,074	65.29
2033	12.163		7,766,415		24,511,195		32,277,610		201,526,882	63.11
2034	13.395		7,967,154		25,955,081		33,922,235		193,760,467	60.67
2035	14.798		8,140,145		27,492,903		35,633,048		185,793,313	58.18
2036	11.661		16,378,296		20,716,957		37,095,253		177,653,168	55.63
2037	12.024		19,479,679		19,391,851		38,871,530		161,274,872	50.50
2038	9.642		27,007,588		13,671,649		40,679,237		141,795,193	44.40
2039	7.457		34,006,722		8,559,411		42,566,133		114,787,605	35.94
2040	7.806		38,321,722		6,305,447		44,627,169		80,780,883	25.30
2041	101.549		4,992,761		43,116,777		48,109,538		42,459,161	13.30
2042	121.823		4,875,572		45,642,727		50,518,299		37,466,400	11.73
2043	148.133		4,760,753		48,277,798		53,038,551		32,590,827	10.21
2044	183.422		4,649,504		51,046,372		55,695,876		27,830,075	8.71
2045	232.681		4,540,004		53,936,757		58,476,761		23,180,571	7.26
2046	616.606		8,595,305		114,938,937		123,534,242		18,640,567	5.84
2047	609.165		4,059,670		61,192,244		65,251,914		10,045,262	3.15
2048	0.280		-		16,776		16,776		5,985,591	1.87
2049	1688.184		5,985,591		101,047,793		107,033,384		5,985,591	1.87
Sub-Total		\$	319,342,986	\$	972,687,213	\$	1,292,030,199			
	Date/(Paid Accretion)		1,906,355		(1,906,355)		-			
Current Year Accretion			9,289,741		(9,289,741)		-			
Totals		\$	330,539,082	\$	961,491,117	\$	1,292,030,199			

^(*) These numbers include costs associated with Letter of Credit and ongoing costs for the Series 2009E Bonds.



\$85,701,273.35

Miami-Dade County, Florida

Professional Sports Franchise Facilities Tax Revenue Refunding Bonds Series 2009A

Dated: July 14, 2009 (Capital Appreciation Bonds) Final Maturity: 2049

(Convertible Capital Appreciation Bonds)

Purpose:

The Series 2009A Bonds were issued pursuant to Ordinance Nos. 78-62, 90-116 as amended, 09-23 and 09-50 and Resolution No. R-335-09 (collectively, the "Bond Ordinance"), and Chapters 125, and 166, Part II, Florida Statutes, each as amended, to: (i) provide funds together with other available moneys to refund the Miami-Dade County, Florida Professional Sports Franchise Facilities Tax Revenue Refunding Bonds, Series 1998; and (ii) pay the cost of issuance including the premiums for a financial guaranty policy and a Reserve Account Credit Facility.

Security:

The Series 2009A Bonds are special and limited obligations of the County payable solely from and secured by a prior lien and pledge of: (i) the Net Professional Sports Franchise Facilities Tax Revenues; (ii) solely to the extent provided in Section 504(a) of the Master Ordinance hereafter describes, the Tourist Development Tax Revenues; (iii) solely to the extent provided in Section 504(b) of the Master Ordinance hereafter described, the Covenant Revenues; (iv) Hedge Receipts; and (v) all moneys and investments (and interest earnings) on deposit to the credit of the funds and Accounts, except for moneys and investments on deposit to the credit of any rebate fund or rebate account established pursuant to the Master Ordinance (collectively, the "Pledged Revenues").

Form:

The Series 2009A Bonds were issued as fully registered Capital Appreciation Bonds and Convertible Capital Appreciation Bonds. The Series 2009A Capital Appreciation Bonds were issued in denominations of \$5,000 or any integral multiples of \$5,000. The Series 2009A Convertible Capital Appreciation Bonds were issued in maturity amount of \$5,000 or any integral multiples of \$5,000. The Series 2009A Bonds are in book-entry only form and are registered initially to The Depository Trust Company, New York, New York. Interest on the Capital Appreciation Bonds is compounded semi-annually on April 1 and October 1 of each year, commencing October 1, 2009, and will be paid as part of the Accreted Value at maturity or upon earlier redemption. Interest on Convertible Capital Appreciation Bonds will be compounded semi-annually on April 1 and October 1 of each year, commencing October 1, 2009 until, but not including the Interest Commencement Date, October 1, 2019, which interest is payable only at maturity or prior redemption.

Agents:

Registrar:

U.S. Bank National Association, Miami, Florida
Paying Agent:
U.S. Bank National Association, Miami, Florida
U.S. Bank National Association, Miami, Florida
Bond Counsel:
U.S. Bank National Association, Miami, Florida
Squire, Sanders & Dempsey LLP, Miami, Florida

KnoxSeaton, Miami, Florida

Disclosure Counsel: Edwards Angell Palmer & Dodge LLP, West Palm Beach, Florida

Rasco Klock Reininger Perez Esquenazi Vigil & Nieto, Coral

Gables, Florida

Insurance Provider: Assured Guaranty Corporation Reserve Fund Surety Provider: Assured Guaranty Corporation

Original Insured Ratings:

Moody's: Aa2
Standard & Poor's: AAA
Fitch: AA

Underlying Ratings:

Moody's: A1
Standard & Poor's: A+
Fitch: A+

Call Provisions:

Optional Redemption:

The Series 2009A Convertible Capital Appreciation Bonds are subject to redemption prior to maturity, at the option of the County, in whole or in part on any date, on or after October 1, 2029, and if in part in

such order of maturity as the County shall select and by lot within a maturity, at a redemption price equal to 100% of the Accreted Value of such Series 2009A Bonds being redeemed plus accrued interest to the redemption date and without premium.

Mandatory Redemption:

The Series 2009A Convertible Capital Appreciation Bonds maturing on October 1, 2034 and October 1, 2039 are subject to mandatory sinking fund redemption in part prior to maturity, by lot, at a redemption price equal to 100% of the Accreted Value of the Series 2009A to be redeemed, on the dates and in the Accreted Values, representing the Amortization Requirements, set forth below:

Year (October 1)	Accreted Value
2029	\$ 4,000,000
2030	4,000,000
2031	4,000,000
2032	6,000,000
2033	6,000,000
2034 (Final Maturity)	6,000,000
2035	10,100,000
2036	10,100,000
2037	10,000,000
2038	10,100,000
2039 (Final Maturity)	10,100,000

The Series 2009A Capital Appreciation Bonds maturing on October 1, 2035, and October 1, 2045 are subject to mandatory sinking fund redemption in part prior to maturity, by lot, at a redemption price equal to 100% of the Accreted Value of the Series 2009A Bonds to be redeemed representing the Amortization Requirements on the dates and the amounts below:

Year (October 1)	Accreted Value
2029	\$ 1,810,826.15
2030	10,186,796.10
2031	11,870,163.60
2032	11,608,834.70
2033	13,568,906.25
2034	15,581,033.60
2035 (Final Maturity)	5,565,000.00
2041	50,501,530.60
2042	22,075,660.20
2045 (Final Maturity)	61,390,000.00

The Series 2009A Capital Appreciation Bonds maturing on April 1, 2049 are subject to mandatory sinking fund redemption in part prior to maturity, by lot, at a redemption price equal to 100% of the Accreted Value of the Series 2009A Bonds to be redeemed representing the Amortization Requirements on the dates and the amounts below:

Year (April 1)	Accreted Value
2046	\$62,127,473.00
2047	65,235,145.95
2049 (Final Maturity)	39 955 000 00

Projects Funded with the Refunded Bonds Proceeds:

The original proceeds from the Series 1992A, Series 1992B, Series 1992B-1 and Series 1995 Bonds which were refunded by the Series 1998 Bonds, and subsequently, by the Series 2009A Bonds were used to purchase, construct, renovate or improve the following: Key Biscayne Golf Course, \$1,500,000; Golf Club of Miami, \$8,207,000; Orange Bowl Stadium, \$7,500,000; International Tennis Center, \$26,288,000; Miami Arena, \$6,000,000; Homestead Sports Complex, \$3,000,000; and the Dade International Speedway, \$31,000,000.

Refunded Bonds:

Miami-Dade County, Florida Professional Sports Franchise Facilities Tax Revenue Refunding Bonds, Series 1998.

Refunded Bonds Call Date:

The Series 1998 Bonds maturing on or after October 1, 2010 were called on October 1, 2009 at a redemption price of 100.50% of their principal amount.

\$85,701,273 Miami-Dade County, Florida Professional Sports Franchise Facilities Tax Revenue Refunding Bonds, Series 2009A

			Series 200	JJA					
Fiscal Year		011015							
Ending	T	CUSIP	Interest		Dain sin al		144		Total Debt
Sept. 30,	Туре	Number	Rate		Principal		Interest		Service
2011	Coriol CAD	50000 LID D4	2.2500/	ው	4 004 000	ው	05.000	Φ.	4 200 000
2012	Serial CAB	59333 HB B1	3.250%	\$	1,284,932	\$	95,068	\$	1,380,000
2013	Serial CAB	59333 HB C9	3.590		178,388		21,612		200,000
2014	Serial CAB	59333 HB D7	4.090		2,643,275		491,725		3,135,000
2015	Serial CAB	59333 HB E5	4.530		3,182,674		837,326		4,020,000
2016	Serial CAB	59333 HB F2	4.770		3,502,799		1,192,201		4,695,000
2017							-		-
2018							-		-
2019									
2020							2,798,750		2,798,750
2021							5,597,500		5,597,500
2022							5,597,500		5,597,500
2023							5,597,500		5,597,500
2024							5,597,500		5,597,500
2025							5,597,500		5,597,500
2026							5,597,500		5,597,500
2027							5,597,500		5,597,500
2028							5,597,500		5,597,500
2029							5,597,500		5,597,500
2030	Term CAB 1	59333 HB G0	7.180		435,100		8,830,246		9,265,346
	CCABI -1	59333 HC D6	6.875		2,005,480		-		2,005,480
2031	Term CAB 1	59333 HB G0	7.180		2,280,933		15,085,383		17,366,316
	CCABI -1	59333 HC D6	6.875		2,005,480		-		2,005,480
2032	Term CAB 1	59333 HB G0	7.180		2,476,846		16,297,837		18,774,684
	CCABI -1	59333 HC D6	6.875		2,005,480		-		2,005,480
2033	Term CAB 1	59333 HB G0	7.180		2,257,329		16,909,536		19,166,865
	CCABI -1	59333 HC D6	6.875		3,008,220		-		3,008,220
2034	Term CAB 1	59333 HB G0	7.180		2,458,750		18,255,686		20,714,436
	CCABI -1	59333 HC D6	6.875		3,008,220		-		3,008,220
2035	Term CAB 1	59333 HB G0	7.180		2,631,059		19,683,004		22,314,064
	CCABI -1	59333 HC D6	6.875		3,008,220		-		3,008,220
2036	Term CAB 1	59333 HB G0	7.180		875,708		12,969,070		13,844,778
	CCABI -2	59333 HC E4	7.000		5,001,722		-		5,001,722
2037	CCABI -2	59333 HC E4	7.000		5,001,722		7,572,778		12,574,500
2038	CCABI -2	59333 HC E4	7.000		5,001,722		6,865,778		11,867,500
2039	CCABI -2	59333 HC E4	7.000		5,001,722		6,158,778		11,160,500
2040	CCABI -2	59333 HC E4	7.000		5,001,722		5,451,778		10,453,500
2041							-		-
2042	Term CAB 2	59333 HB H8	7.390		4,875,572		45,625,958		50,501,531
2043	Term CAB 2	59333 HB H8	7.390		1,982,078		20,093,582		22,075,660
2044							-		-
2045							_		-
2046	Term CAB 2	59333 HB H8	7.390		4,433,586		114,922,168		119,355,754
-	Term CAB 3	59333 HB J4	7.500		4,161,719		. , , <u>-</u>		4,161,719
2047	Term CAB 3	59333 HB J4	7.500		4,059,670		61,175,476		65,235,146
2048		-			, -,-		-		, -, -, -
2049	Term CAB 3	59333 HB J4	7.500		1,931,143		34,023,857		35,955,000
Sub-Total		-		\$	85,701,273	\$	465,735,097	\$	551,436,370
	ion to Date/(Paid A	ccretion)		*	1,231,025	,	(1,231,025)	+	- , ,
	retion/(Paid Accreti				5,998,222		(5,998,222)		_
Totals		,		\$	92,930,520	\$	458,505,850	\$	551,436,370
i Glais					, 5, 5 = 0	7	, , , , , , , , , , , , , , , , , , , ,	Ψ	001,400,070



\$5,220,000

Miami-Dade County, Florida Professional Sports Franchise Facilities Tax Revenue Refunding Bonds Taxable Series 2009B

Dated: July 14, 2009 (Current Interest Bonds) Final Maturity: 2029

Purpose:

The Series 2009B Bonds were issued pursuant to Ordinance Nos. 78-62, 90-116 as amended, 09-23 and 09-50 and Resolution No. R-335-09 (collectively, the "Bond Ordinance"), and Chapters 125, and 166, Part II, Florida Statutes, each as amended, to: (i) provide funds together with other available moneys to refund the Miami-Dade County, Florida Professional Sports Franchise Facilities Tax Revenue Refunding Bonds, Series 1998; and (ii) pay the cost of issuance including the premiums for a financial guaranty policy and a Reserve Account Credit Facility.

Security:

The Series 2009B Bonds are special and limited obligations of the County payable solely from and secured by a prior lien and pledge of: (i) the Net Professional Sports Franchise Facilities Tax Revenues; (ii) solely to the extent provided in Section 504(a) of the Master Ordinance hereafter describes, the Tourist Development Tax Revenues; (iii) solely to the extent provided in Section 504(b) of the Master Ordinance hereafter described, the Covenant Revenues; (iv) Hedge Receipts; and (v) all moneys and investments (and interest earnings) on deposit to the credit of the funds and Accounts, except for moneys and investments on deposit to the credit of any rebate fund or rebate account established pursuant to the Master Ordinance (collectively, the "Pledged Revenues").

Form:

The Series 2009B Bonds were issued as fully registered Current Interest Bonds. The Series 2009B Current Interest Bonds were issued in denominations of \$5,000 or any integral multiples of \$5,000. The Series 2009 Bonds are in book-entry only form and are registered initially to The Depository Trust Company, New York, New York. Interest on the Series 2009B Current Interest Bonds shall be payable semi-annually on April 1 and October 1, of each year commencing April 1, 2010.

Agents:

Registrar:

Paying Agent:

U.S. Bank National Association, Miami, Florida
Bond Counsel:

Squire, Sanders & Dempsey LLP, Miami, Florida

KnoxSeaton, Miami, Florida

Disclosure Counsel: Edwards Angell Palmer & Dodge LLP,

West Palm Beach, Florida

Rasco Klock Reininger Perez Esquenazi Vigil & Nieto,

Coral Gables, Florida

Insurance Provider: Assured Guaranty Corporation Reserve Fund Surety Provider: Assured Guaranty Corporation

Original Insured Ratings:

Moody's: Aa2 Standard & Poor's: AAA Fitch: AA

Underlying Ratings:

Moody's: A1
Standard & Poor's: A+
Fitch: A+

Call Provisions:

Optional Redemption:

The Series 2009B Bonds are not subject to optional or mandatory redemption prior to maturity.

Projects Funded with the Refunded Bonds Proceeds:

The original proceeds from the Series 1992A, Series 1992B, Series 1992B-1 and Series 1995 Bonds which were refunded by the Series 1998 Bonds, and subsequently, by the Series 2009A Bonds were used to purchase, construct, renovate or improve the following: Key Biscayne Golf Course, \$1,500,000; Golf Club of Miami, \$8,207,000; Orange Bowl Stadium, \$7,500,000; International Tennis Center, \$26,288,000; Miami Arena, \$6,000,000; Homestead Sports Complex, \$3,000,000; and the Dade International Speedway, \$31,000,000.

Refunded Bonds:

Miami-Dade County, Florida Professional Sports Franchise Facilities Tax Revenue Refunding Bonds, Series 1998.

Refunded Bonds Call Date:

The Series 1998 Bonds maturing on or after October 1, 2010 were called on October 1, 2009 at a redemption price of 100.50% of their principal amount.

\$5,220,000

Miami-Dade County, Florida

Professional Sports Franchise Facilities Tax Revenue Refunding Bonds, (Taxable) Series 2009B

Debt Service Schedule

Fiscal Year Ending		CUSIP	Interest					Total Debt
Sept. 30,	Туре	Number	Rate	Principal		Interest		Service
2011	турс	Number	Nate	Tillicipal	\$	369,733	\$	369,733
					Ψ		Ψ	·
2012						369,733		369,733
2013						369,733		369,733
2014						369,733		369,733
2015						369,733		369,733
2016						369,733		369,733
2017						369,733		369,733
2018						369,733		369,733
2019						369,733		369,733
2020						369,733		369,733
2021						369,733		369,733
2022						369,733		369,733
2023						369,733		369,733
2024						369,733		369,733
2025						369,733		369,733
2026						369,733		369,733
2027						369,733		369,733
2028						369,733		369,733
2029						369,733		369,733
2030	Term	59333 HB K1	7.083%	\$ 5,220,000		184,866		5,404,866
Totals				\$ 5,220,000	\$	7,209,786	\$	12,429,786



\$123,421,712.25

Miami-Dade County, Florida Professional Sports Franchise Facilities Tax Revenue Bonds Series 2009C

Dated: July 14, 2009 (Capital Appreciation Bonds) Final Maturity: 2048 (Current Interest Bonds)

Purpose:

The Series 2009C Bonds were issued pursuant to Ordinance Nos. 78-62, 90-116 as amended, 09-23 and 09-50 and Resolution No. R-335-09 (collectively, the "Bond Ordinance"), and Chapters 125, and 166, Part II, Florida Statutes, each as amended, to: (i) provide funds together with other available moneys to refund the Miami-Dade County, Florida Professional Sports Franchise Facilities Tax Revenue Refunding Bonds, Series 1998; and (ii) pay the cost of issuance including the premiums for a financial guaranty policy and a Reserve Account Credit Facility.

Security:

The Series 2009C Bonds are special and limited obligations of the County payable solely from and secured by a prior lien and pledge of: (i) the Net Professional Sports Franchise Facilities Tax Revenues; (ii) solely to the extent provided in Section 504(a) of the Master Ordinance hereafter describes, the Tourist Development Tax Revenues; (iii) solely to the extent provided in Section 504(b) of the Master Ordinance hereafter described, the Covenant Revenues; (iv) Hedge Receipts; and (v) all moneys and investments (and interest earnings) on deposit to the credit of the funds and Accounts, except for moneys and investments on deposit to the credit of any rebate fund or rebate account established pursuant to the Master Ordinance (collectively, the "Pledged Revenues").

Form:

The Series 2009C Bonds were issued as fully registered Capital Appreciation Bonds and Current Interest Bonds. The Series 2009C Capital Appreciation Bonds were issued in denominations of \$5,000 Maturity Amounts or any integral multiples of \$5,000 Maturity Amounts. The Series 2009C Current Interest Bonds were issued in maturity amount of \$5,000 or any integral multiples of \$5,000. The Series 2009C Bonds are in book-entry only form and are registered initially to The Depository Trust Company, New York, New York. Interest on the Capital Appreciation Bonds is compounded semi-annually on April 1 and October 1 of each year, commencing October 1, 2009, and will be paid as part of the Accreted Value at maturity or upon earlier redemption. Interest on the Series 2009C Current Interest Bonds shall be payable semi-annually on April 1 and October 1, of each year commencing April 1, 2010.

Agents:

Registrar:

Paying Agent:

U.S. Bank National Association, Miami, Florida

U.S. Bank National Association, Miami, Florida

Bond Counsel:

Squire, Sanders & Dempsey LLP, Miami, Florida

KnoxSeaton, Miami, Florida

Disclosure Counsel: Edwards Angell Palmer & Dodge LLP,

West Palm Beach, Florida

Rasco Klock Reininger Perez Esquenazi Vigil &

Nieto, Coral Gables, Florida Assured Guaranty Corporation

Insurance Provider: Assured Guaranty Corporation
Reserve Fund Surety Provider: Assured Guaranty Corporation

Original Insured Ratings:

Moody's: Aa2 Standard & Poor's: AAA Fitch: AA

Underlying Ratings:

Moody's: A1
Standard & Poor's: A+
Fitch: A+

Call Provisions:

Optional Redemption:

The Series 2009C Current Interest Bonds are subject to redemption prior to maturity, at the option of the County, in whole or in part at any time, on or after October 1, 2019, and if in part, in maturities determined by the County and by lot within a maturity, at a redemption price equal to 100% of the principal amount of the Series 2009C Bonds or portion of such Series 2009C Bonds to be redeemed, plus accrued interest to the redemption date and without premium.

Mandatory Redemption:

The Series 2009C Current Interest Bonds maturing on October 1, 2028 and October 1, 2039 are subject to mandatory sinking fund redemption in part prior to maturity, by lot, at a redemption price equal to 100% of the principal amount to be redeemed in the principal amounts, representing the Amortization Requirements on the dates and the amounts below:

Year (October 1)	Principal Amount
2025	\$ 8,975,000
2026	10,610,000
2027	12,395,000
2028 (Final Maturity)	6,465,000
2036	3,220,000
2037	1,505,000
2038	4,005,000
2039 (Final Maturity)	8,420,000

The Series 2009C Capital Appreciation Bonds maturing on October 1, 2037 and October 1, 2044 are subject to mandatory sinking fund redemption in part prior to maturity, by lot, at a redemption price equal to 100% of the Accreted Value to be redeemed, on October 1 of the years and in the Accreted Values, representing the Amortization Requirements on the dates and the amounts below:

Year (October 1)	Accreted Value
2030	\$ 2,241,345.75
2031	2,405,397.75
2032	2,581,467.00
2033	2,766,629.50
2034	2,973,185.25
2035	3,190,818.75
2036	8,600,421.70
2037 (Final Maturity)	3,675,000.00
2040	48,092,777.40
2042	30,946,122.00
2043	55,679,100.00
2044 (Final Maturity)	58,460,000.00

Projects funded with Bond Proceeds:

The proceeds from the Series 2009C Bonds were used to pay a portion of the County's contribution toward the construction of new County owned professional baseball stadium at the Orange Bowl site to be used by the Florida Marlins, and pay the County's share of certain related public Infrastructure Improvements.

\$123,421,712 Miami-Dade County, Florida Professional Sports Franchise Facilities Tax Revenue Series 2009C

Debt Service Schedule

Fiscal Year Ending		CUSIP	Interest				Total Debt
Sept. 30,	Туре	Number	Rate		Principal	 Interest	 Service
2011						\$ 3,985,888	\$ 3,985,888
2012				_		3,985,888	3,985,888
2013	Serial CAB	59333 HB L9	3.590%	\$	1,676,847	4,189,040	5,865,888
2014						3,985,888	3,985,888
2015						3,985,888	3,985,888
2016						3,985,888	3,985,888
2017	Serial CAB	59333 HB M7	5.030		3,770,080	5,610,808	9,380,888
2018	Serial CAB	59333 HB N5	5.300		4,005,182	6,135,706	10,140,888
2019	Serial CAB	59333 HB P0	5.500		4,206,563	6,714,325	10,920,888
2020	Serial CAB	59333 HB Q8	5.750		4,346,290	7,394,598	11,740,888
2021	Serial CAB	59333 HB R6	5.890		1,572,443	5,428,444	7,000,888
2022	Serial CAB	59333 HB S4	6.060		1,895,439	6,020,449	7,915,888
2023	Serial CIB	59333 HB T2	5.000		4,880,000	3,863,888	8,743,888
2024	Serial CIB	59333 HB U9	5.000		6,125,000	3,588,763	9,713,763
2025	Serial CIB	59333 HB V7	5.125		7,475,000	3,244,091	10,719,091
2026	Term CIB 1	59333 HB W5	5.375		8,975,000	2,811,341	11,786,341
2027	Term CIB 1	59333 HB W5	5.375		10,610,000	2,284,994	12,894,994
2028	Term CIB 1	59333 HB W5	5.375		12,395,000	1,666,734	14,061,734
2029	Term CIB 1	59333 HB W5	5.375		6,465,000	1,159,872	7,624,872
	Serial CAB	59333 HB X3	6.750		2,195,141	5,664,859	7,860,000
2030						986,125	986,125
2031	Term CAB 1	59333 HB Y1	7.190		500,866	2,726,605	3,227,471
2032	Term CAB 1	59333 HB Y1	7.190		500,866	2,890,657	3,391,523
2033	Term CAB 1	59333 HB Y1	7.190		500,866	3,066,726	3,567,592
2034	Term CAB 1	59333 HB Y1	7.190		500,184	3,252,570	3,752,755
2035	Term CAB 1	59333 HB Y1	7.190		500,866	3,458,445	3,959,310
2036	Term CAB 1	59333 HB Y1	7.190		500,866	3,676,078	4,176,944
2037	Term CIB 2	59333 HB Z8	5.750		3,220,000	893,550	4,113,550
	Term CAB 1	59333 HB Y1	7.190		1,257,957	7,342,465	8,600,422
2038	Term CIB 2	59333 HB Z8	5.750		1,505,000	757,706	2,262,706
	Term CAB 1	59333 HB Y1	7.190		500,866	3,174,134	3,675,000
2039	Term CIB 2	59333 HB Z8	5.750		4,005,000	599,294	4,604,294
2040	Term CIB 2	59333 HB Z8	5.750		8,420,000	242,075	8,662,075
2041	Term CAB 2	59333 HC A2	7.390		4,992,761	43,100,016	48,092,777
2042							-
2043	Term CAB 2	59333 HC A2	7.390		2,778,675	28,167,447	30,946,122
2044	Term CAB 2	59333 HC A2	7.390		4,649,504	51,029,596	55,679,100
2045	Term CAB 2	59333 HC A2	7.390		4,540,004	53,919,996	58,460,000
2046							-
2047							-
2048							-
2049	Serial CAB	59333 HC B0	7.500		3,954,448	67,015,552	70,970,000
Sub-Total				\$	123,421,712	\$ 362,006,384	\$ 485,428,096
Prior Year Accretion to Date/(Paid Accretion)					675,330	(675,330)	-
Current Year Accretion/(Paid Accretion)					3,291,519	(3,291,519)	-
Totals	,	•		\$	127,388,561	\$ 358,039,535	\$ 485,428,096
				_			

Less capitalized interest in FY11 of \$96,768.50.

CIBs are Current Interest Bonds where interest is paid annually, CABs are Capital Appreciation Bonds where interest is paid at maturity.



\$5,000,000

Miami-Dade County, Florida Professional Sports Franchise Facilities Tax Revenue Bonds Taxable Series 2009D

Dated: July 14, 2009 (Current Interest Bonds) Final Maturity: 2029

Purpose:

The Series 2009D Bonds were issued pursuant to Ordinance Nos. 78-62, 90-116 as amended, 09-23 and 09-50 and Resolution No. R-335-09 (collectively, the "Bond Ordinance"), and Chapters 125, and 166, Part II, Florida Statutes, each as amended, to: (i) provide funds together with other available moneys to refund the Miami-Dade County, Florida Professional Sports Franchise Facilities Tax Revenue Refunding Bonds, Series 1998; and (ii) pay the cost of issuance including the premiums for a financial guaranty policy and a Reserve Account Credit Facility.

Security:

The Series 2009D Bonds are special and limited obligations of the County payable solely from and secured by a prior lien and pledge of: (i) the Net Professional Sports Franchise Facilities Tax Revenues; (ii) solely to the extent provided in Section 504(a) of the Master Ordinance hereafter describes, the Tourist Development Tax Revenues; (iii) solely to the extent provided in Section 504(b) of the Master Ordinance hereafter described, the Covenant Revenues; (iv) Hedge Receipts; and (v) all moneys and investments (and interest earnings) on deposit to the credit of the funds and Accounts, except for moneys and investments on deposit to the credit of any rebate fund or rebate account established pursuant to the Master Ordinance (collectively, the "Pledged Revenues").

Form:

The Series 2009D Bonds were issued as fully registered Current Interest Bonds. The Series 2009D Current Interest Bonds were issued in denominations of \$5,000 or any integral multiples of \$5,000. The Series 2009D Bonds are in book-entry only form and are registered initially to The Depository Trust Company, New York, New York. Interest on the Series 2009D Current Interest Bonds shall be payable semi-annually on April 1 and October 1, of each year commencing April 1, 2010.

Agents:

Registrar:

U.S. Bank National Association, Miami, Florida
Paying Agent:

U.S. Bank National Association, Miami, Florida
Bond Counsel:

Squire, Sanders & Dempsey LLP, Miami, Florida

KnoxSeaton, Miami, Florida

Disclosure Counsel: Edwards Angell Palmer & Dodge LLP,

West Palm Beach, Florida

Rasco Klock Reininger Perez Esquenazi Vigil &

Nieto, Coral Gables, Florida Assured Guaranty Corporation

Insurance Provider: Assured Guaranty Corporation Reserve Fund Surety Provider: Assured Guaranty Corporation

Original Insured Ratings:

Moody's: Aa2 Standard & Poor's: AAA Fitch: AA

Underlying Ratings:

Moody's: A1
Standard & Poor's: A+
Fitch: A+

Call Provisions:

Optional Redemption:

The Series 2009D Bonds are <u>not</u> subject to optional or mandatory redemption prior to maturity.

Projects Funded with the Bonds Proceeds:

The proceeds from the Series 2009D Bonds were used to pay a portion of the County's contribution toward the construction of new County owned professional baseball stadium at the Orange Bowl site to be used by the Florida Marlins, and pay the County's share of certain related public Infrastructure Improvements.

\$5,000,000

Miami-Dade County, Florida

Professional Sports Franchise Facilities Tax Revenue Bonds, Taxable Series 2009D

Debt Service Schedule

Fiscal Year						
Ending		CUSIP	Interest			Total Debt
Sept. 30,	Type	Number	Rate	Principal	Interest	Service
2011					\$ 354,150	\$ 354,150
2012					354,150	354,150
2013					354,150	354,150
2014					354,150	354,150
2015					354,150	354,150
2016					354,150	354,150
2017					354,150	354,150
2018					354,150	354,150
2019					354,150	354,150
2020					354,150	354,150
2021					354,150	354,150
2022					354,150	354,150
2023					354,150	354,150
2024					354,150	354,150
2025					354,150	354,150
2026					354,150	354,150
2027					354,150	354,150
2028					354,150	354,150
2029					354,150	354,150
2030	Term	59333 HC C8	7.083%	\$ 5,000,000	177,075	5,177,075
Totals				\$ 5,000,000	\$ 6,905,925	\$ 11,905,925



\$100,000,000 Miami-Dade County, Florida Professional Sports Franchise Facilities Tax Variable Rate Revenue Bonds Series 2009E

Dated: July 14, 2009 Final Maturity: 2048

The Series 2009E Bonds were issued pursuant to Ordinance Nos. 78-62, 90-116 as amended, 09-23 and 09-50 and Resolution No. R-335-09 (collectively, the "Bond Ordinance"), and Chapters 125, and 166, Part II, Florida Statutes, each as amended, to: (i) provide funds together with other available moneys to refund the Miami-Dade County, Florida Professional Sports Franchise Facilities Tax Revenue Refunding Bonds, Series 1998; and (ii) pay the cost of issuance including the premiums for a financial guaranty policy and a Reserve Account Credit Facility.

Security:

The Series 2009E Bonds are special and limited obligations of the County payable solely from and secured by a prior lien and pledge of: (i) the Net Professional Sports Franchise Facilities Tax Revenues; (ii) solely to the extent provided in Section 504(a) of the Master Ordinance hereafter describes, the Tourist Development Tax Revenues; (iii) solely to the extent provided in Section 504(b) of the Master Ordinance hereafter described, the Covenant Revenues; (iv) Hedge Receipts; and (v) all moneys and investments (and interest earnings) on deposit to the credit of the funds and Accounts, except for moneys and investments on deposit to the credit of any rebate fund or rebate account established pursuant to the Master Ordinance (collectively, the "Pledged Revenues").

Form:

The Series 2009E Bonds were issued as fully registered variable rate bonds in denominations of \$100,000 each or any integral multiples of \$5,000 in excess of \$100,000 initially bearing interest at the Weekly Interest Rate determined by the Remarketing Agent. The Series 2009E Bonds are in book-entry only form and are registered initially to The Depository Trust Company, New York, New York. Interest is payable on the first business day of each calendar month, commencing August 3, 2009.

Agents:

Registrar: U.S. Bank National Association, Miami, Florida Paying Agent: U.S. Bank National Association, Miami, Florida Tender Agent: U.S. Bank National Association, Miami, Florida

Credit Facility Provider: Wachovia Bank, National Association,

Miami, Florida

Remarketing Agent: Wachovia Bank, National Association,

Miami, Florida

Bond Counsel: Squire, Sanders & Dempsey LLP, Miami, Florida

KnoxSeaton, Miami, Florida

Disclosure Counsel: Edwards Angell Palmer & Dodge LLP, West Palm Beach, Florida

Rasco Klock Reininger Perez Esquenazi Vigil & Nieto,

Coral Gables, Florida

Underlying Ratings:

Moody's: A1
Standard & Poor's: A+
Fitch: A+

Call Provisions:

Optional Redemption:

The Series 2009E Bonds are subject to redemption prior to maturity, at the option of the County, in whole or in part on any date, at a redemption price equal to 100% of the principal amount of the Series 2009E Bonds, plus accrued and unpaid interest not otherwise payable on such date. Before selecting any Series 2009E Bonds for such optional redemption, the Paying Agent shall first apply any amounts to be applied to such optional redemption to redeem Liquidity Bonds.

The County shall not optionally redeem any Series 2009E Bonds pursuant to the preceding paragraph unless the County shall have received an opinion of counsel of recognized expertise in

matters relating to federal bankruptcy laws to the effect that the payment of the principal of and interest on the Series 2009E Bonds to be optionally redeemed will not constitute an avoidable preference under the federal bankruptcy laws as then in effect in a case commenced by or against the County in which the County is the debtor.

Mandatory Redemption:

The Series 2009E Bonds are subject to mandatory sinking fund redemption in part prior to maturity, by lot, at a redemption price equal to 100% of the principal amount to be redeemed, on the dates and in the principal amounts, representing the Amortization Requirements set forth below:

Year (October 1)	Principal Amount
2030	\$ 2,000,000
2031	2,000,000
2032	2,000,000
2033	2,000,000
2034	2,000,000
2035	10,000,000
2036	10,000,000
2037	20,000,000
2038	25,000,000
2039	24,900,000
2048	100,000

Projects funded with Bond Proceeds:

The proceeds from the Series 2009E Bonds were used to pay a portion of the County's contribution toward the construction of new County owned professional baseball stadium at the Orange Bowl site to be used by the Florida Marlins, and pay the County's share of certain related public Infrastructure Improvements.

\$100,000,000 Miami-Dade County, Florida **Professional Sports Franchise Facilities Tax Revenue** Series 2009E

Fiscal Year						
Ending		CUSIP	Interest			Total Debt
Sept. 30,	Type	Number	Rate (*)	Principal	Interest (*)	Service
2011	• •		•	•	\$ 4,299,845	\$ 4,299,845
2012					4,682,861	4,682,861
2013					4,782,902	4,782,902
2014					4,780,530	4,780,530
2015					4,780,530	4,780,530
2016					4,788,158	4,788,158
2017					4,772,902	4,772,902
2018					4,780,530	4,780,530
2019					4,780,530	4,780,530
2020					4,788,158	4,788,158
2021					4,772,902	4,772,902
2022					4,780,530	4,780,530
2023					4,780,530	4,780,530
2024					4,788,158	4,788,158
2025					4,772,902	4,772,902
2026					4,780,530	4,780,530
2027					4,780,530	4,780,530
2028					4,788,158	4,788,158
2029					4,772,902	4,772,902
2030					4,780,530	4,780,530
2031	Term	59333 HC F1	4.780%	\$ 2,000,000	4,732,936	6,732,936
2032	Term	59333 HC F1	4.780	2,000,000	4,644,888	6,644,888
2033	Term	59333 HC F1	4.780	2,000,000	4,534,934	6,534,934
2034	Term	59333 HC F1	4.780	2,000,000	4,446,824	6,446,824
2035	Term	59333 HC F1	4.780	2,000,000	4,351,454	6,351,454
2036	Term	59333 HC F1	4.780	10,000,000	4,071,809	14,071,809
2037	Term	59333 HC F1	4.780	10,000,000	3,583,058	13,583,058
2038	Term	59333 HC F1	4.780	20,000,000	2,874,030	22,874,030
2039	Term	59333 HC F1	4.780	25,000,000	1,801,339	26,801,339
2040	Term	59333 HC F1	4.780	24,900,000	611,594	25,511,594
2041					16,761	16,761
2042					16,769	16,769
2043					16,769	16,769
2044					16,776	16,776
2045					16,761	16,761
2046					16,769	16,769
2047					16,769	16,769
2048					16,776	16,776
2049 ⁽¹⁾	Term	59333 HC F1	4.780	100,000	 8,384	 108,384
Totals				\$100,000,000	\$ 130,830,021	\$ 230,830,021

^(*) Assumes a 4.78% annual interest rate. Interest Rate is a composite interest rate of: (a) interest at 3.33%, (b) LOC fee of 1.375%, (c) Remarketing Fee of 0.01%, and (d) Surveillance Fee of \$12,000 per year. Includes expenses for the Surveillance Fee in FY49.



MIAMI-DADE COUNTY, FLORIDA ANNUAL REPORT TO BONDHOLDERS

FISCAL YEAR 2010

Public Service Tax Receipts

MIAMI-DADE COUNTY, FLORIDA Public Service Tax Bonds

SECURITY FOR THE BONDS

Pledged Funds

Payment of the principal of, redemption premium, if any, and interest on the Public Service Tax Bonds (the "Bonds"), and all Reserve Fund and other payments required to be made under Ordinance No. 96-168 (the "Ordinance"), are secured equally and ratably by a first lien on the Pledged Funds which consist of Designated Revenues and all funds including accrued interest, held in trust by the County under the Ordinance for the benefit of the Bondholder other than funds in the Rebate Fund. Designated Revenues means the Public Service Tax levied by the County in the unincorporated areas of the County upon purchase of electricity, gas, coal, fuel oil, water service, and telecommunications pursuant to the Constitution, County Code and Chapter 166, Florida Statutes. The County has estimated that the Pledged Funds will be sufficient to pay the principal of and interest on the Bonds as they become due and to make all other payments required to be made under the Ordinance.

The County has covenanted in the Ordinance that, until all of the Bonds have been paid or provision has been made for their payment, the County will diligently enforce its right to receive the Designated Revenues and will not take any action which will impair or adversely affect its pledge of the Pledged Funds or the rights of the Bondholders. The County is unconditionally and irrevocably obligated, as long as any of the Bonds are outstanding and unpaid, to take all lawful action necessary or required to continue to entitle the County to receive the Designated Revenues in the same or greater amounts and at the same or greater rates as now provided by law to pay the principal of and interest on the Bonds and to make the other payments provided in the Ordinance, including, without limitation, levying and collecting the Public Service Tax at a rate up to the maximum rate permitted by law. However, nothing in the Ordinance should be construed to prevent revisions of the rates of the Public Service Tax as long as the amount of the Pledged Funds in each year will be at least equal to 120% of the Maximum Annual Bond Service Requirement for any ensuing Bond Year.

Limited Obligation

The Bonds are special and limited obligations of the County, payable solely from and secured by the Pledged Funds. The Bonds do not constitute general obligations or indebtedness of the County within the meaning of any constitutional or statutory provision or limitation, and the County is not directly, indirectly or contingently obligated to levy any ad valorem taxes or to make any appropriation for the payment of the Bonds, except from the Pledged Funds. Neither the full faith and credit nor the taxing power of the County, the State of Florida or any political subdivision of either of them is pledged to the payment of the Bonds.

THE PUBLIC SERVICE TAX

General

Section 166.231, <u>Florida Statutes</u>, as amended, authorizes any State of Florida municipality to levy a public service tax on the purchase within such municipality of electricity, metered and bottled gas (natural liquefied petroleum gas or manufactured), water, telephone, telegraph service, coal and fuel oil, as well as any services competitive with those specifically enumerated. This tax may not exceed 10% of the payments received by the sellers of such public services from purchasers (except in the case of fuel oil, for which the maximum tax is four cents per gallon). The purchase of natural gas or the purchase of fuel oil by a public or private utility for resale or for use as a fuel in the generation of electricity or kerosene for use in aircraft or internal combustion engines is exempt from the levy of such tax.

MIAMI-DADE COUNTY, FLORIDA Public Service Tax Bonds

Set forth in the following table is the amount of Public Service Tax that has been collected for the past five Fiscal Years. Also, included are the Maximum Principal and Interest Requirement and the level of Debt Service Coverage on the Bonds for Fiscal Years 2006 through 2010.

Public Service Tax Collections, Historical Coverage of Debt Service

(000's omitted)

	<u>2006</u>	2007	2008	2009	<u>2010</u>
Public Service Tax:		<u> </u>			·
Electricity	\$63,287	\$59,907	\$58,711	\$56,320	\$62,133
Telephone and Telegraph (1)					
Water	7,715	7,251	8,079	8,142	8,221
Gas	2,233	2,023	2,095	1,979	1,952
Telecommunication Excise Tax (1)					
Local Communications Services Tax (2)	50,037	53,129	49,825	43,481	39,677
Total Designated Revenues (3)	\$123,272	\$122,310	\$118.710	\$109,922	\$111,983
Total Designated Nevertues	<u>Ψ123,212</u>	$\frac{\Psi 122,310}{}$	$\frac{\psi \Gamma 10, T \Gamma 0}{2}$	$\frac{\psi 109,322}{}$	<u>Ψ111,903</u>
Maximum Bond Service Requirement (4)	\$11.242	\$13.299	\$13.299	\$13.299	<u>\$13,299</u>
Waximum Bond Gervice Requirement	<u>Ψ11,212</u>	<u>Ψ13,233</u>	<u>Ψ13,233</u>	<u>Ψ13,233</u>	<u>Ψ13,233</u>
	40.0-				0.40
Covergage of Maximum Bond Service	<u>10.97x</u>	<u>9.20x</u>	<u>8.92x</u>	<u>8.27x</u>	<u>8.42x</u>
Requirement (5)					

SOURCE: Miami-Dade County Finance Department.

Authorization to levy repealed by State Legislature effective October 1, 2001.

Authorization to levy effective October 1, 2001 and includes the services previously covered by the Telephone and Telegraph fees, the Telecommunications Excise Tax and the Cable Television Franchise Fee. The Cable Television Franchise Fee was not part of the Public Service previously pledged to the Bonds.

Shows actual Public Service Tax and Local Communications Services Tax collections for Fiscal Years 2002 through 2009.

⁽⁴⁾ Shows Maximum Bond Debt Service Requirement on the Series 1999 Bonds, the Series 2002 Bonds, the Series 2006 Bonds and the Series 2007A Bonds. The aggregate Maximum Bond Service for Series 1999 Bonds, the Series 2002 Bonds, the Series 2006 Bonds and the Series 2007A Bonds occurs in 2015.

⁽⁵⁾ Shows coverage of Maximum Bond Service Requirement on the Series 1999 Bonds, Series 2002 Bonds, for Fiscal Years 2002 through 2004; on the Series 1999 Bonds and the Series 2002 Bonds for Fiscal Year 2005; and on the Series 1999 Bonds, the Series 2002 Bonds and the Series 2006 Bonds for Fiscal Year 2006; and on the Series 1999 Bonds, the Series 2002 Bonds, the Series 2006 Bonds and the Series 2007A Bonds for Fiscal Year 2007 and thereafter. Maximum Bond Service Requirement on the Series 1999 Bonds, the Series 2002 Bonds and the Series 2006 Bonds and the Series 2007A Bonds occurs in Fiscal Year 2015.

\$191,700,000

Miami-Dade County, Florida

Public Service Tax Revenue Bonds (UMSA Public Improvements) Series 1999, 2002, 2006 & 2007A

Combined Debt Service Schedule

Fiscal Year Ending Sept. 30,	Effective Interest Rate	Principal		Interest	Total Debt Service	Outstanding Principal Balance	Percent Outstanding of Total Bonds Issued
2011	4.805%	\$ 6,020,000	\$	7,266,799	\$ 13,286,799	\$ 151,240,000	78.89%
2012	4.823	6,280,000		7,003,491	13,283,491	145,220,000	75.75
2013	4.835	6,570,000		6,717,253	13,287,253	138,940,000	72.48
2014	4.838	6,895,000		6,403,816	13,298,816	132,370,000	69.05
2015	4.841	7,225,000		6,074,058	13,299,058	125,475,000	65.45
2016	4.822	7,580,000		5,702,559	13,282,559	118,250,000	61.68
2017	4.797	7,950,000		5,308,915	13,258,915	110,670,000	57.73
2018	4.764	8,350,000		4,893,521	13,243,521	102,720,000	53.58
2019	4.728	8,765,000		4,462,227	13,227,227	94,370,000	49.23
2020	4.688	9,210,000		4,012,890	13,222,890	85,605,000	44.66
2021	4.635	9,675,000		3,540,715	13,215,715	76,395,000	39.85
2022	4.596	10,165,000		3,066,503	13,231,503	66,720,000	34.80
2023	4.544	10,680,000		2,569,996	13,249,996	56,555,000	29.50
2024	4.462	11,225,000		2,046,809	13,271,809	45,875,000	23.93
2025	4.706	6,395,000		1,630,554	8,025,554	34,650,000	18.08
2026	4.698	6,715,000		1,327,452	8,042,452	28,255,000	14.74
2027	4.680	7,055,000		1,008,045	8,063,045	21,540,000	11.24
2028	4.598	3,380,000		666,043	4,046,043	14,485,000	7.56
2029	4.623	3,545,000		513,368	4,058,368	11,105,000	5.79
2030	4.654	3,720,000		351,863	4,071,863	7,560,000	3.94
2031	4.750	1,875,000		182,400	2,057,400	3,840,000	2.00
2032	4.750	1,965,000		93,338	2,058,338	1,965,000	1.03
Total	-	\$ 151,240,000	\$ 7	74,842,610	\$ 226,082,610		



\$77,640,000

Miami-Dade County, Florida Public Service Tax Revenue Bonds (UMSA Public Improvements) Series 1999

Dated: January 1, 1999 Final Maturity: 2023

Purpose:

The Series 1999 Bonds were issued pursuant to Ordinance Nos. 96-108 and 98-186 and Resolution No. R-1415-98 to provide funds, together with other available funds of the County, to pay or reimburse the County for the Costs of the Series 1999 Project, which are part of the County's Quality Neighborhood Initiative Program (the "QNIP") for the unincorporated municipal service area of the County ("UMSA") and pay the cost of issuance of the Series 1999 Bonds, including the premium for a Reserve Fund Facility.

Security:

The Series 1999 Bonds are secured by (i) a first lien on the Public Service Tax, authorized by Section 166.231, <u>Florida Statutes</u>, as amended, to be levied on the purchase of any electricity, telegraph service, coal and fuel oil, as well as any services competitive with any of the previously mentioned, and (ii) the moneys held in funds and accounts established by the Ordinance.

Form:

The Series 1999 Bonds were issued as fully registered bonds in denominations of \$5,000 or any integral multiples of \$5,000. The Series 1999 Bonds are in book-entry only form and are registered initially to The Depository Trust Company, New York, New York. Interest is payable semi-annually on April 1 and October 1 of each year, commencing October 1, 1999.

Agents:

Successor Registrar Wachovia Bank, National Association, Miami, Florida

Successor Registrar:

Effective September 2, 2006:

Successor Paying Agent:

U.S. Bank National Association, St. Paul, MN

Wachovia Bank, National Association, Miami, Florida

Successor Paying Agent:

Effective September 2, 2006: U.S. Bank National Association, St. Paul, MN

Bond Counsel: McGhee and Associates, Miami, Florida

The Law Office José A. Villalobos, P. A., Miami, Florida

Insurance Provider: Financial Security Assurance Inc. Reserve Fund Surety Provider: Financial Security Assurance Inc.

Original Insured Ratings:

Moody's: Aaa Standard & Poor's: AAA Fitch: AAA

Underlying Ratings:

Moody's: Aa3 Fitch: AA

Call Provisions:

Optional Redemption:

The Series 1999 Bonds maturing on or before October 1, 2009 are not subject to optional redemption prior to their maturities. The Series 1999 Bonds maturing on or after October 1, 2010 are subject to optional redemption prior to maturity by the County, as a whole at any time, or in part on any Interest Payment Date, and if in part, in order of maturity specified by the County and within a maturity by lot, at the following redemption prices (expressed as percentages of the principal amount of such Series 1999 Bonds to be redeemed), plus accrued interest to the Redemption Date.

Redemption Dates	Redemption Price
October 1, 2009 through September 30, 2010	101%
October 1, 2010 through September 30, 2011	100½
October 1, 2011 and thereafter	100

Mandatory Redemption:

The Series 1999 Term Bonds maturing on October 1, 2019 and October 1, 2023 are subject to mandatory sinking fund redemption prior to maturity, at a redemption price equal to the principal amount of the Series 1999 Bonds to be redeemed, plus accrued interest, without a premium, in the following principal amounts and on October 1 of the years set forth below.

Redemption Dates (October 1)	Amounts
2018	\$3,995,000
2019 (Final Maturity-2019 Term)	4,200,000
2020	4,415,000
2021	4,645,000
2022	4,880,000
2023 (Final Maturity-2023 Term)	5,135,000

Projects Funded with Proceeds:

The Series 1999 Project consist of certain capital projects which include the construction of new sidewalks and the repair and/or renovations of existing sidewalks, including Safe Route to School projects; park development, including the development and equipping of new parks and the renovation and equipping of existing parks; the beautification of neighborhoods, including road resurfacing; and the completion of construction of the Carol City Police Station and its attendant buildings and facilities, including a vehicle fueling station.

Refunded Bonds: NOT APPLICABLE

Refunded Bonds Call Date: NOT APPLICABLE

\$77,640,000 Miami-Dade County, Florida Public Service Tax Revenue Bonds (UMSA Public Improvements) Series 1999 Debt Service Schedule

Fiscal Year Ending CUSIP Interest **Total Debt** Sept. 30, **Type** Number Rate **Principal** Interest Service 2011 Serial 59334CAM8 4.375% 2,735,000 2,592,657 5,327,657 2012 Serial 5.000 2,860,000 2,471,975 5,331,975 59334CAN6 2013 Serial 59334CAP1 5.125 2,995,000 2,334,537 5,329,537 2014 Serial 59334CAQ9 5.125 3,140,000 2,179,200 5,319,200 2015 Serial 59334CAR7 5.125 3,290,000 2,014,432 5,304,432 2016 Serial 59334CAS5 5.250 3,450,000 1,841,719 5,291,719 2017 Serial 59334CAT3 5.250 3,620,000 1,658,288 5,278,288 Term 1 5,268,381 2018 59334CAU0 5.000 3,805,000 1,463,381 2019 Term 1 59334CAU0 5.000 3,995,000 1,263,625 5,258,625 Term 2 2020 59334CBA3 5.100 4,200,000 1,058,750 5,258,750 2021 Term 2 59334CBA3 5.100 4,415,000 843,375 5,258,375 2022 Term 2 59334CBA3 5.100 4,645,000 616,875 5,261,875 Term 2 2023 59334CBA3 5.100 4,880,000 378,750 5,258,750 2024 Term 2 59334CBA3 5.100 5,135,000 128,375 5,263,375 Totals \$ 53,165,000 \$ 20,845,939 74,010,939



\$55,275,000

Miami-Dade County, Florida Public Service Tax Revenue Bonds (UMSA Public Improvements) Series 2002

Dated: June 15, 2002 Final Maturity: 2027

Purpose:

The Series 2002 Bonds were issued pursuant to Ordinance Nos. 96-108, 98-186 and 02-82 and Resolution No. R-485-02 to provide funds, together with other available funds of the County, to pay or reimburse the County for the Costs of the Series 2002 Project for the unincorporated municipal service area of the County ("UMSA") and pay the cost of issuance of the Series 2002 Bonds, including the premium for a Reserve Fund Facility.

Security:

The Series 2002 Bonds are secured by (i) a first lien on the Public Service Tax, authorized by Section 166.231, Florida Statutes, as amended, to be levied on the purchase of any electricity, telegraph service, coal and fuel oil, as well as any services competitive with any of the previously mentioned, (ii) the Local Communications Services Tax, authorized by Section 202.19, Florida Statutes, as amended, to be levied on communication services, and (iii) the moneys held in funds and accounts established by the Ordinance.

Form:

The Series 2002 Bonds were issued as fully registered bonds in denominations of \$5,000 or any integral multiples of \$5,000. The Series 2002 Bonds are in book-entry only form and are registered initially to The Depository Trust Company, New York, New York. Interest is payable semi-annually on April 1 and October 1 of each year, commencing October 1, 2002.

Agents:

Registrar: Wachovia Bank, National Association, Miami, Florida

Successor Registrar:

Effective September 2, 2006: U.S. Bank National Association, St. Paul, MN Wachovia Bank, National Association, Miami, Florida

Successor Paying Agent:

Effective September 2, 2006: U.S. Bank National Association, St. Paul, MN Squire, Sanders & Dempsey L.L.P., Miami, Florida

McCrary & Associates, Miami, Florida

Insurance Provider: AMBAC Assurance Corporation Reserve Fund Surety Provider: AMBAC Assurance Corporation

Original Insured Ratings:

Moody's: Aaa Standard & Poor's: AAA

Underlying Ratings:

Moody's: Aa3 Fitch: AA

Call Provisions:

Optional Redemption:

The Series 2002 Bonds maturing on or before October 1, 2012 are not subject to optional redemption. The Series 2002 Bonds maturing on or after October 1, 2013 are subject to optional redemption prior to maturity, at the option of the County, in whole or in part on any date, on or after April 1, 2012, in such order of maturity specified by the County and within a maturity by lot, at a redemption price equal to 100% of the principal amount of such Series 2002 Bonds to be redeemed, plus accrued interest to the Redemption Date, and without premium.

Mandatory Redemption: NOT SUBJECT TO MANDATORY REDEMPTION

Projects Funded with Proceeds:

The Series 2002 Project consist of certain capital projects which include improvements to the stormwater drainage system; the construction of new sidewalks and the repair and/or renovations of existing sidewalks; and park development, including the development and equipping of new parks and the renovation and equipping of existing parks; the beautification of neighborhoods, including road resurfacing.

Refunded Bonds: NOT APPLICABLE

Refunded Bonds Call Date: NOT APPLICABLE

\$55,275,000

Miami-Dade County, Florida Public Service Tax Revenue Bonds (UMSA Public Improvements) Series 2002

Debt Service Schedule

Fiscal Year		OLIOID	Internal			TatalBala
Ending	T	CUSIP	Interest	Duinainal	lutanast	Total Debt
Sept. 30,	Туре	Number	Rate	Principal	Interest	Service
2011	Serial	59334 CBJ4	3.950%	\$ 1,730,000	\$ 2,247,050	\$ 3,977,050
2012	Serial	59334 CBK1	4.000	1,800,000	2,180,012	3,980,012
2013	Serial	59334 CBL9	4.200	1,880,000	2,108,012	3,988,012
2014	Serial	59334 CBM7	4.300	1,980,000	2,029,052	4,009,052
2015	Serial	59334 CBN5	5.375	2,085,000	1,943,912	4,028,912
2016	Serial	59334 CBP0	5.500	2,190,000	1,831,844	4,021,844
2017	Serial	59334 CBQ8	5.500	2,305,000	1,711,394	4,016,394
2018	Serial	59334 CBR6	5.500	2,425,000	1,584,619	4,009,619
2019	Serial	59334 CBS4	5.500	2,555,000	1,451,244	4,006,244
2020	Serial	59334 CBT2	5.500	2,685,000	1,310,719	3,995,719
2021	Serial	59334 CBU9	5.000	2,825,000	1,163,044	3,988,044
2022	Serial	59334 CBV7	5.000	2,975,000	1,021,794	3,996,794
2023	Serial	59334 CBW5	5.000	3,130,000	873,044	4,003,044
2024	Serial	59334 CBX3	5.000	3,290,000	716,544	4,006,544
2025	Serial	59334 CBZ8	5.000	3,465,000	552,044	4,017,044
2026	Serial	59334 CCA2	5.000	3,645,000	378,793	4,023,793
2027	Serial	59334 CBY1	5.125	3,835,000	196,543	4,031,543
Totals				\$ 44,800,000	\$ 23,299,664	\$ 68,099,664



\$28,000,000 Miami-Dade County, Florida Public Service Tax Revenue Bonds (UMSA Public Improvements) Series 2006

Dated: February 8, 2006 Final Maturity: 2030

Purpose:

The Series 2006 Bonds were issued pursuant to Ordinance Nos. 96-108, 02-82 and 05-208 and Resolution No. R-1330-05 to provide funds, together with other available funds of the County, to pay or reimburse the for the Cost of the Series 2006 Project for the unincorporated municipal service area of the County ("UMSA") and pay the cost of issuance of the Series 2002 Bonds, including the premium for a Reserve Fund Facility.

Security:

The Series 2006 Bonds are secured by (i) a first lien on the Public Service Tax, authorized by Section 166.231, <u>Florida Statutes</u>, as amended, to be levied on the purchase of any electricity, telegraph service, coal and fuel oil, as well as any services competitive with any of the previously mentioned, (ii) the Local Communications Services Tax, authorized by Section 202.19, <u>Florida Statutes</u>, as amended, to be levied on communication services, and (iii) the moneys held in funds and accounts established by the Ordinance.

Form:

The Series 2006 Bonds were issued as fully registered bonds in denominations of \$5,000 or any integral multiples of \$5,000. The Series 2006 Bonds are in book-entry only form and are registered initially to The Depository Trust Company, New York, New York. Interest is payable semi-annually on April 1 and October 1 of each year, commencing April 1, 2006.

Agents:

Registrar: JP Morgan Chase Bank, N.A., New York, New York

Successor Registrar:

Effective July 1, 2008: The Bank of New York Mellon, New York, New York
Paying Agent: JP Morgan Chase Bank, N.A., New York, New York

Successor Paying Agent:

Effective July 1, 2008: The Bank of New York Mellon, New York, New York

Bond Counsel: Greenberg Traurig, P.A., Miami, Florida Edwards & Associates, P.A., Miami, Florida

Insurance Provider: MBIA Insurance Corporation Reserve Fund Surety Provider: MBIA Insurance Corporation

Original Insured Ratings:

Moody's: Aaa Standard & Poor's: AAA Fitch: AAA

Underlying Ratings:

Moody's: Aa3 Fitch: AA

Call Provisions:

Optional Redemption:

The Series 2006 Bonds maturing on or before April 1, 2016 are not subject to optional redemption. The Series 2006 Bonds maturing on or after April 1, 2017 are subject to optional redemption prior to maturity, at the option of the County, in whole or in part on any date, on or after April 1, 2016, in such order of maturity specified by the County and within a maturity by lot, at a redemption price equal to 100% of the principal amount of such Series 2006 Bonds to be redeemed, plus accrued interest to the Redemption Date, and without premium.

Mandatory Redemption: NOT SUBJECT TO MANDATORY REDEMPTION

Projects Funded with Proceeds:

The Series 2006 Project consist of certain capital projects which included improvements to the stormwater drainage system; the construction of new sidewalks and the repair and/or renovations of existing sidewalks; and park development, including the development and equipping of new parks and the renovation and equipping of existing parks; the beautification of neighborhoods, including road surfacing and traffic calming projects.

Refunded Bonds: NOT APPLICABLE

Refunded Bonds Call Date: NOT APPLICABLE

\$28,000,000

Miami-Dade County, Florida

Public Service Tax Revenue Bonds (UMSA Public Improvements) Series 2006

Debt Service Schedule

Fiscal Year						
Ending		CUSIP	Interest			Total Debt
Sept. 30,	Type	Number	Rate	Principal	Interest	Service
2011	Serial	59334CCF1	5.750%	\$ 765,000	\$ 1,160,422	\$ 1,925,422
2012	Serial	59334CCG9	5.500	800,000	1,116,434	1,916,434
2013	Serial	59334CCH7	5.350	840,000	1,072,434	1,912,434
2014	Serial	59334CCJ3	5.000	885,000	1,027,494	1,912,494
2015	Serial	59334CCK0	5.125	925,000	983,244	1,908,244
2016	Serial	59334CCL8	5.000	975,000	935,838	1,910,838
2017	Serial	59334CCM6	5.000	1,020,000	887,088	1,907,088
2018	Serial	59334CCN4	5.000	1,075,000	836,088	1,911,088
2019	Serial	59334CCP9	5.000	1,125,000	782,338	1,907,338
2020	Serial	59334CCQ7	5.000	1,185,000	726,088	1,911,088
2021	Serial	59334CCR5	4.250	1,245,000	666,838	1,911,838
2022	Serial	59334CCS3	4.125	1,305,000	613,926	1,918,926
2023	Serial	59334CCT1	4.125	1,370,000	560,094	1,930,094
2024	Serial	59334CCU8	4.200	1,440,000	503,582	1,943,582
2025	Serial	59334CCV6	4.250	1,510,000	443,102	1,953,102
2026	Serial	59334CCW4	4.250	1,585,000	378,926	1,963,926
2027	Serial	59334CCX2	4.300	1,665,000	311,564	1,976,564
2028	Serial	59334CCY0	4.300	1,750,000	239,968	1,989,968
2029	Serial	59334CCZ7	4.375	1,835,000	164,718	1,999,718
2030	Serial	59334CDA1	4.375	 1,930,000	84,438	2,014,438
Totals				\$ 25,230,000	\$ 13,494,624	\$ 38,724,624



\$30,785,000 Miami-Dade County, Florida **Public Service Tax Revenue Bonds**

(UMSA Public Improvements) Series 2007A

Dated: August 30, 2007 Final Maturity: 2032

Purpose:

The Series 2007A Bonds were issued pursuant to Ordinance Nos. 96-108, 02-82 and 07-72 and Resolution No. R-662-07 to provide funds, together with other available funds of the County, to pay or reimburse the County for the cost of the Series 2007 Project for the unincorporated municipal service area of the County ("UMSA") and pay the cost of issuance of the Series 2007A Bonds, including the premium for a Reserve Fund Facility.

Security:

The Series 2007A Bonds are secured by (i) a first lien on the Public Service Tax, authorized by Section 166.231, Florida Statutes, as amended, to be levied on the purchase of any electricity, telegraph service, coal and fuel oil, as well as any services competitive with any of the previously mentioned, (ii) the Local Communications Services Tax, authorized by Section 202.19, Florida Statutes, as amended, to be levied on communication services, and (iii) the moneys held in funds and accounts established by the Ordinance.

Form:

The Series 2007A Bonds were issued as fully registered bonds in denominations of \$5,000 or any integral multiples of \$5,000. The Series 2007A Bonds are in book-entry only form and are registered initially to The Depository Trust Company, New York, New York. Interest is payable semi-annually on April 1 and October 1 of each year, commencing April 1, 2008.

Agents:

Registrar: Regions Bank, Jacksonville, Florida Regions Bank, Jacksonville, Florida Paying Agent: Bond Counsel: Holland & Knight, LLP, Miami, Florida

Law Offices of Steve E. Bullock, P.A., Miami, Florida

Disclosure Counsel: Hogan & Hartson LLP, Miami, Florida McGhee & Associates LLC, Miami, Florida

Law Offices Jose A. Villalobos, P.A., Miami, Florida

XL Capital Assurance Corporation

Insurance Provider: **Successor Insurance Provider:**

Effective May 13, 2010:

Syncora Guarantee Inc. Reserve Fund Surety Provider: XL Capital Assurance Corporation

Successor Reserve Fund Surety

Provider Effective May 13, 2010: Syncora Guarantee Inc.

Original Insured Ratings:

Moody's: Aaa Fitch: AAA

Underlying Ratings:

Aa3 Moody's: Fitch: AA

Call Provisions:

Optional Redemption:

The Series 2007 Bonds maturing on or before April 1, 2017 are not subject to optional redemption. The Series 2007A Bonds maturing on or after April 1, 2018 are subject to optional redemption prior to

maturity, at the option of the County, in whole or in part on any date, on or after April 1, 2017, in such order of maturity specified by the County and within a maturity by lot, at a redemption price equal to 100% of the principal amount of such Series 2007A Bonds to be redeemed, plus accrued interest to the Redemption Date, and without premium.

Mandatory Redemption:

The Series 2007A bonds maturing on April 1, 2032 are subject to mandatory sinking fund redemption, in part to maturity at a redemption price equal to the principal amount of the Series 2007A Bonds to be redeemed. Plus accrued interest, without a premium, in the following principal amounts and on April 1 of the years set forth below.

Redemption Dates (April 1)	<u>Amounts</u>
2029	\$1,710,000
2030	1,790,000
2031	1,875,000
2032 (Final Maturity-2032 Term)	1,965,000

Projects Funded with Proceeds:

The Series 2007 Project consist of certain capital projects which include improvements to the stormwater drainage system; the construction of new sidewalks and the repair and/or renovations of existing sidewalks; and park development, including the development and equipping of new parks and the renovation and equipping of existing parks; the beautification of neighborhoods, including road surfacing and traffic calming projects.

Refunded Bonds: NOT APPLICABLE

Refunded Bonds Call Date: NOT APPLICABLE

\$30,785,000 Miami-Dade County, Florida

Public Service Tax Revenue Bonds (UMSA Public Improvements) Series 2007A

Debt Service Schedule

Ending Sept. 30, Type Number Number Rate Rate Rate Principal Interest Interest Service 2011 Serial 59334C DE3 4.000% \$790,000 \$1,266,670 \$2,056,670 2012 Serial 59334C DF0 4.000 820,000 1,235,070 2,055,070 2013 Serial 59334C DG8 4.000 890,000 1,168,070 2,055,070 2014 Serial 59334C DJ2 4.300 895,000 1,168,070 2,057,270 2015 Serial 59334C DJ2 4.300 925,000 1,132,470 2,057,470 2016 Serial 59334C DK9 4.300 965,000 1,093,158 2,057,470 2018 Serial 59334C DK9 4.300 1,005,000 1,052,145 2,057,145 2018 Serial 59334C DM5 4.300 1,045,000 1,099,433 2,054,433 2019 Serial 59334C DM3 4.400 1,140,000 917,333 2,057,333 2021 Serial 59334C	Fiscal Year						
2011 Serial 59334C DE3 4.000% \$ 790,000 \$ 1,266,670 \$ 2,056,670 2012 Serial 59334C DF0 4.000 820,000 1,235,070 2,055,070 2013 Serial 59334C DG8 4.000 855,000 1,202,270 2,057,270 2014 Serial 59334C DH6 4.000 890,000 1,168,070 2,058,070 2015 Serial 59334C DJ2 4.300 925,000 1,132,470 2,057,470 2016 Serial 59334C DK9 4.300 965,000 1,093,158 2,058,158 2017 Serial 59334C DK9 4.300 1,005,000 1,052,145 2,057,145 2018 Serial 59334C DM5 4.300 1,045,000 1,009,433 2,054,433 2019 Serial 59334C DN3 4.400 1,140,000 965,020 2,055,020 2020 Serial 59334C DR8 4.400 1,140,000 917,333 2,057,458 2022 Serial 59334C DR4	Ending		CUSIP	Interest			Total Debt
2012 Serial 59334C DF0 4.000 820,000 1,235,070 2,055,070 2013 Serial 59334C DG8 4.000 855,000 1,202,270 2,057,270 2014 Serial 59334C DH6 4.000 890,000 1,168,070 2,058,070 2015 Serial 59334C DJ2 4.300 925,000 1,132,470 2,057,470 2016 Serial 59334C DK9 4.300 965,000 1,093,158 2,058,158 2017 Serial 59334C DL7 4.300 1,005,000 1,052,145 2,057,145 2018 Serial 59334C DM5 4.300 1,090,000 1,009,433 2,054,433 2019 Serial 59334C DM5 4.400 1,090,000 965,020 2,055,020 2020 Serial 59334C DR8 4.400 1,140,000 917,333 2,057,333 2021 Serial 59334C DR4 4.500 1,240,000 813,908 2,053,908 2022 Serial 59334C DR2	Sept. 30,	Type	Number	Rate	Principal	Interest	Service
2013 Serial 59334C DG8 4.000 855,000 1,202,270 2,057,270 2014 Serial 59334C DH6 4.000 890,000 1,168,070 2,058,070 2015 Serial 59334C DJ2 4.300 925,000 1,132,470 2,057,470 2016 Serial 59334C DK9 4.300 965,000 1,093,158 2,058,158 2017 Serial 59334C DK9 4.300 1,005,000 1,052,145 2,057,145 2018 Serial 59334C DM5 4.300 1,045,000 1,009,433 2,054,433 2019 Serial 59334C DN3 4.400 1,090,000 965,020 2,055,020 2020 Serial 59334C DR8 4.400 1,140,000 917,333 2,057,458 2021 Serial 59334C DR6 4.500 1,190,000 867,458 2,057,458 2022 Serial 59334C DR4 4.500 1,240,000 813,908 2,053,908 2023 Serial 59334C DS2	2011	Serial	59334C DE3	4.000%	\$ 790,000	\$ 1,266,670	\$ 2,056,670
2014 Serial 59334C DH6 4.000 890,000 1,168,070 2,058,070 2015 Serial 59334C DJ2 4.300 925,000 1,132,470 2,057,470 2016 Serial 59334C DK9 4.300 965,000 1,093,158 2,058,158 2017 Serial 59334C DL7 4.300 1,005,000 1,052,145 2,057,145 2018 Serial 59334C DM5 4.300 1,045,000 1,009,433 2,054,433 2019 Serial 59334C DN3 4.400 1,090,000 965,020 2,055,020 2020 Serial 59334C DP8 4.400 1,140,000 917,333 2,057,458 2021 Serial 59334C DQ6 4.500 1,190,000 867,458 2,057,458 2022 Serial 59334C DR4 4.500 1,240,000 813,908 2,058,108 2023 Serial 59334C DR2 4.600 1,300,000 758,108 2,058,108 2024 Serial 59334C DV1	2012	Serial	59334C DF0	4.000	820,000	1,235,070	2,055,070
2015 Serial 59334C DJ2 4.300 925,000 1,132,470 2,057,470 2016 Serial 59334C DK9 4.300 965,000 1,093,158 2,058,158 2017 Serial 59334C DL7 4.300 1,005,000 1,052,145 2,057,145 2018 Serial 59334C DM5 4.300 1,045,000 1,009,433 2,054,433 2019 Serial 59334C DN3 4.400 1,090,000 965,020 2,055,020 2020 Serial 59334C DP8 4.400 1,140,000 917,333 2,057,458 2021 Serial 59334C DQ6 4.500 1,190,000 867,458 2,057,458 2022 Serial 59334C DR4 4.500 1,240,000 813,908 2,053,908 2023 Serial 59334C DS2 4.600 1,300,000 758,108 2,058,108 2024 Serial 59334C DT0 4.600 1,360,000 698,308 2,058,308 2025 Serial 59334C DV5	2013	Serial	59334C DG8	4.000	855,000	1,202,270	2,057,270
2016 Serial 59334C DK9 4.300 965,000 1,093,158 2,058,158 2017 Serial 59334C DL7 4.300 1,005,000 1,052,145 2,057,145 2018 Serial 59334C DM5 4.300 1,045,000 1,009,433 2,054,433 2019 Serial 59334C DN3 4.400 1,090,000 965,020 2,055,020 2020 Serial 59334C DP8 4.400 1,140,000 917,333 2,057,333 2021 Serial 59334C DQ6 4.500 1,190,000 867,458 2,057,458 2022 Serial 59334C DR4 4.500 1,240,000 813,908 2,053,908 2023 Serial 59334C DS2 4.600 1,300,000 758,108 2,058,108 2024 Serial 59334C DT0 4.600 1,360,000 698,308 2,058,308 2025 Serial 59334C DV5 4.700 1,485,000 697,733 2,054,733 2026 Serial 59334C DV3	2014	Serial	59334C DH6	4.000	890,000	1,168,070	2,058,070
2017 Serial 59334C DL7 4.300 1,005,000 1,052,145 2,057,145 2018 Serial 59334C DM5 4.300 1,045,000 1,009,433 2,054,433 2019 Serial 59334C DN3 4.400 1,090,000 965,020 2,055,020 2020 Serial 59334C DP8 4.400 1,140,000 917,333 2,057,333 2021 Serial 59334C DQ6 4.500 1,190,000 867,458 2,057,458 2022 Serial 59334C DR4 4.500 1,240,000 813,908 2,053,908 2023 Serial 59334C DS2 4.600 1,300,000 758,108 2,058,108 2024 Serial 59334C DT0 4.600 1,360,000 698,308 2,058,308 2025 Serial 59334C DV7 4.600 1,420,000 635,408 2,055,408 2026 Serial 59334C DV5 4.700 1,485,000 569,733 2,054,733 2027 Serial 59334C DW3	2015	Serial	59334C DJ2	4.300	925,000	1,132,470	2,057,470
2018 Serial 59334C DM5 4.300 1,045,000 1,009,433 2,054,433 2019 Serial 59334C DN3 4.400 1,090,000 965,020 2,055,020 2020 Serial 59334C DP8 4.400 1,140,000 917,333 2,057,333 2021 Serial 59334C DQ6 4.500 1,190,000 867,458 2,057,458 2022 Serial 59334C DR4 4.500 1,240,000 813,908 2,053,908 2023 Serial 59334C DS2 4.600 1,300,000 758,108 2,058,108 2024 Serial 59334C DT0 4.600 1,360,000 698,308 2,058,308 2025 Serial 59334C DV7 4.600 1,420,000 635,408 2,055,408 2026 Serial 59334C DV5 4.700 1,485,000 569,733 2,054,733 2027 Serial 59334C DW3 4.750 1,555,000 499,938 2,054,938 2028 Serial 59334C DW1 <	2016	Serial	59334C DK9	4.300	965,000	1,093,158	2,058,158
2019 Serial 59334C DN3 4.400 1,090,000 965,020 2,055,020 2020 Serial 59334C DP8 4.400 1,140,000 917,333 2,057,333 2021 Serial 59334C DQ6 4.500 1,190,000 867,458 2,057,458 2022 Serial 59334C DR4 4.500 1,240,000 813,908 2,053,908 2023 Serial 59334C DS2 4.600 1,300,000 758,108 2,058,108 2024 Serial 59334C DT0 4.600 1,360,000 698,308 2,058,308 2025 Serial 59334C DV7 4.600 1,420,000 635,408 2,055,408 2026 Serial 59334C DV5 4.700 1,485,000 569,733 2,054,733 2027 Serial 59334C DW3 4.750 1,555,000 499,938 2,054,938 2028 Serial 59334C DX1 4.750 1,630,000 426,075 2,056,075 2029 Term 1 59334C DY9 <td< td=""><td>2017</td><td>Serial</td><td>59334C DL7</td><td>4.300</td><td>1,005,000</td><td>1,052,145</td><td>2,057,145</td></td<>	2017	Serial	59334C DL7	4.300	1,005,000	1,052,145	2,057,145
2020 Serial 59334C DP8 4.400 1,140,000 917,333 2,057,333 2021 Serial 59334C DQ6 4.500 1,190,000 867,458 2,057,458 2022 Serial 59334C DR4 4.500 1,240,000 813,908 2,053,908 2023 Serial 59334C DS2 4.600 1,300,000 758,108 2,058,108 2024 Serial 59334C DT0 4.600 1,360,000 698,308 2,058,308 2025 Serial 59334C DV7 4.600 1,420,000 635,408 2,055,408 2026 Serial 59334C DV5 4.700 1,485,000 569,733 2,054,733 2027 Serial 59334C DW3 4.750 1,555,000 499,938 2,054,938 2028 Serial 59334C DY1 4.750 1,630,000 426,075 2,056,075 2029 Term 1 59334C DY9 4.900 1,710,000 348,650 2,058,650 2031 Term 1 59334C DY9 <td< td=""><td>2018</td><td>Serial</td><td>59334C DM5</td><td>4.300</td><td>1,045,000</td><td>1,009,433</td><td>2,054,433</td></td<>	2018	Serial	59334C DM5	4.300	1,045,000	1,009,433	2,054,433
2021 Serial 59334C DQ6 4.500 1,190,000 867,458 2,057,458 2022 Serial 59334C DR4 4.500 1,240,000 813,908 2,053,908 2023 Serial 59334C DS2 4.600 1,300,000 758,108 2,058,108 2024 Serial 59334C DT0 4.600 1,360,000 698,308 2,058,308 2025 Serial 59334C DV7 4.600 1,420,000 635,408 2,055,408 2026 Serial 59334C DV5 4.700 1,485,000 569,733 2,054,733 2027 Serial 59334C DW3 4.750 1,555,000 499,938 2,054,938 2028 Serial 59334C DX1 4.750 1,630,000 426,075 2,056,075 2029 Term 1 59334C DY9 4.900 1,710,000 348,650 2,058,650 2030 Term 1 59334C DY9 4.900 1,875,000 182,400 2,057,425 2031 Term 1 59334C DY9 <td< td=""><td>2019</td><td>Serial</td><td>59334C DN3</td><td>4.400</td><td>1,090,000</td><td>965,020</td><td>2,055,020</td></td<>	2019	Serial	59334C DN3	4.400	1,090,000	965,020	2,055,020
2022 Serial 59334C DR4 4.500 1,240,000 813,908 2,053,908 2023 Serial 59334C DS2 4.600 1,300,000 758,108 2,058,108 2024 Serial 59334C DT0 4.600 1,360,000 698,308 2,058,308 2025 Serial 59334C DU7 4.600 1,420,000 635,408 2,055,408 2026 Serial 59334C DV5 4.700 1,485,000 569,733 2,054,733 2027 Serial 59334C DW3 4.750 1,555,000 499,938 2,054,938 2028 Serial 59334C DX1 4.750 1,630,000 426,075 2,056,075 2029 Term 1 59334C DY9 4.900 1,710,000 348,650 2,058,650 2030 Term 1 59334C DY9 4.900 1,875,000 182,400 2,057,425 2031 Term 1 59334C DY9 4.900 1,875,000 182,400 2,057,400 2032 Term 1 59334C DY9 <td< td=""><td>2020</td><td>Serial</td><td>59334C DP8</td><td>4.400</td><td>1,140,000</td><td>917,333</td><td>2,057,333</td></td<>	2020	Serial	59334C DP8	4.400	1,140,000	917,333	2,057,333
2023 Serial 59334C DS2 4.600 1,300,000 758,108 2,058,108 2024 Serial 59334C DT0 4.600 1,360,000 698,308 2,058,308 2025 Serial 59334C DU7 4.600 1,420,000 635,408 2,055,408 2026 Serial 59334C DV5 4.700 1,485,000 569,733 2,054,733 2027 Serial 59334C DW3 4.750 1,555,000 499,938 2,054,938 2028 Serial 59334C DX1 4.750 1,630,000 426,075 2,056,075 2029 Term 1 59334C DY9 4.900 1,710,000 348,650 2,058,650 2030 Term 1 59334C DY9 4.900 1,790,000 267,425 2,057,425 2031 Term 1 59334C DY9 4.900 1,875,000 182,400 2,057,400 2032 Term 1 59334C DY9 4.900 1,965,000 93,338 2,058,338	2021	Serial	59334C DQ6	4.500	1,190,000	867,458	2,057,458
2024 Serial 59334C DT0 4.600 1,360,000 698,308 2,058,308 2025 Serial 59334C DU7 4.600 1,420,000 635,408 2,055,408 2026 Serial 59334C DV5 4.700 1,485,000 569,733 2,054,733 2027 Serial 59334C DW3 4.750 1,555,000 499,938 2,054,938 2028 Serial 59334C DX1 4.750 1,630,000 426,075 2,056,075 2029 Term 1 59334C DY9 4.900 1,710,000 348,650 2,058,650 2030 Term 1 59334C DY9 4.900 1,790,000 267,425 2,057,425 2031 Term 1 59334C DY9 4.900 1,875,000 182,400 2,057,400 2032 Term 1 59334C DY9 4.900 1,965,000 93,338 2,058,338	2022	Serial	59334C DR4	4.500	1,240,000	813,908	2,053,908
2025 Serial 59334C DU7 4.600 1,420,000 635,408 2,055,408 2026 Serial 59334C DV5 4.700 1,485,000 569,733 2,054,733 2027 Serial 59334C DW3 4.750 1,555,000 499,938 2,054,938 2028 Serial 59334C DX1 4.750 1,630,000 426,075 2,056,075 2029 Term 1 59334C DY9 4.900 1,710,000 348,650 2,058,650 2030 Term 1 59334C DY9 4.900 1,790,000 267,425 2,057,425 2031 Term 1 59334C DY9 4.900 1,875,000 182,400 2,057,400 2032 Term 1 59334C DY9 4.900 1,965,000 93,338 2,058,338	2023	Serial	59334C DS2	4.600	1,300,000	758,108	2,058,108
2026 Serial 59334C DV5 4.700 1,485,000 569,733 2,054,733 2027 Serial 59334C DW3 4.750 1,555,000 499,938 2,054,938 2028 Serial 59334C DX1 4.750 1,630,000 426,075 2,056,075 2029 Term 1 59334C DY9 4.900 1,710,000 348,650 2,058,650 2030 Term 1 59334C DY9 4.900 1,790,000 267,425 2,057,425 2031 Term 1 59334C DY9 4.900 1,875,000 182,400 2,057,400 2032 Term 1 59334C DY9 4.900 1,965,000 93,338 2,058,338	2024	Serial	59334C DT0	4.600	1,360,000	698,308	2,058,308
2027 Serial 59334C DW3 4.750 1,555,000 499,938 2,054,938 2028 Serial 59334C DX1 4.750 1,630,000 426,075 2,056,075 2029 Term 1 59334C DY9 4.900 1,710,000 348,650 2,058,650 2030 Term 1 59334C DY9 4.900 1,790,000 267,425 2,057,425 2031 Term 1 59334C DY9 4.900 1,875,000 182,400 2,057,400 2032 Term 1 59334C DY9 4.900 1,965,000 93,338 2,058,338	2025	Serial	59334C DU7	4.600	1,420,000	635,408	2,055,408
2028 Serial 59334C DX1 4.750 1,630,000 426,075 2,056,075 2029 Term 1 59334C DY9 4.900 1,710,000 348,650 2,058,650 2030 Term 1 59334C DY9 4.900 1,790,000 267,425 2,057,425 2031 Term 1 59334C DY9 4.900 1,875,000 182,400 2,057,400 2032 Term 1 59334C DY9 4.900 1,965,000 93,338 2,058,338	2026	Serial	59334C DV5	4.700	1,485,000	569,733	2,054,733
2029 Term 1 59334C DY9 4.900 1,710,000 348,650 2,058,650 2030 Term 1 59334C DY9 4.900 1,790,000 267,425 2,057,425 2031 Term 1 59334C DY9 4.900 1,875,000 182,400 2,057,400 2032 Term 1 59334C DY9 4.900 1,965,000 93,338 2,058,338	2027	Serial	59334C DW3	4.750	1,555,000	499,938	2,054,938
2030 Term 1 59334C DY9 4.900 1,790,000 267,425 2,057,425 2031 Term 1 59334C DY9 4.900 1,875,000 182,400 2,057,400 2032 Term 1 59334C DY9 4.900 1,965,000 93,338 2,058,338	2028	Serial	59334C DX1	4.750	1,630,000	426,075	2,056,075
2031 Term 1 59334C DY9 4.900 1,875,000 182,400 2,057,400 2032 Term 1 59334C DY9 4.900 1,965,000 93,338 2,058,338	2029	Term 1	59334C DY9	4.900	1,710,000	348,650	2,058,650
2032 Term 1 59334C DY9 4.900 1,965,000 93,338 2,058,338	2030	Term 1	59334C DY9	4.900	1,790,000	267,425	2,057,425
	2031	Term 1	59334C DY9	4.900	1,875,000	182,400	2,057,400
Totals \$ 28,045,000 \$ 17,202,383 \$ 45,247,383	2032	Term 1	59334C DY9	4.900	1,965,000	93,338	2,058,338
	Totals				\$ 28,045,000	\$ 17,202,383	\$ 45,247,383



MIAMI-DADE COUNTY, FLORIDA ANNUAL REPORT TO BONDHOLDERS

FISCAL YEAR 2010

Stormwater Utility Fees

MIAMI-DADE COUNTY, FLORIDA Stormwater Utility Fees Bonds

SECURITY FOR THE BONDS

General

The Bonds and the interest on the Bonds shall be a special and limited obligation of the County, payable solely from and secured by a prior lien upon and a pledge of the Pledged Revenues as provided in Ordinance No. 98-187, enacted by the Board on December 15, 1998 (the "Ordinance").

"Pledged Revenues" is defined in the Ordinance as the (a) Stormwater Utility Revenues, (b) Hedge receipts; and (c) all moneys and investments (and interest earnings) on deposit to the credit of the funds and accounts created in the Ordinance, except for moneys and investments on deposit to the credit of any rebate fund. "Stormwater Utility Revenues" is defined in the Ordinance as all moneys received by the County from the collection of the Stormwater Utility Fees less the amount retained by the County as an administrative charge in accordance with law. "Stormwater Utility Fees" is defined in the Ordinance as fees collectable on all residential developed property and all nonresidential developed property in the County permitted under the provisions of Section 403.0893, Florida Statutes, and imposed by the Board pursuant to Section 24-51.4 of the County Code.

Until payment has been provided for as permitted in the Ordinance, the payment of the principal of and interest on the Bonds shall be secured by an irrevocable lien on the Pledged Revenues. The County irrevocably pledges and grants a lien upon such Pledged Revenues to the payment of and interest on the Bonds, the reserves for the Bonds and for all other required payments under the Ordinance, to the extent, in the manner and with the priority of application as provided in the Ordinance. No Holder shall have the right to require or compel the exercise of the ad valorem taxing power of the County for payment of the Bonds, or be entitled to payment of such amount from any other funds of the County, except from the Pledged Revenues in the manner provided in the Ordinance.

Limited Obligations

The Bonds are special, limited obligations of the County payable solely from and secured by a prior lien upon and a pledge of the Pledged Revenues as provided in the Ordinance. Neither the faith and credit of the State of Florida nor the faith and credit of any agency or political subdivision of the State of Florida or of the County are pledged to the payment of the principal of, premium, if any, or the interest on the Bonds. The issuance of the Bonds shall not directly or indirectly or contingently obligate the State of Florida or any agency or political subdivision of the State of Florida or the County to levy any taxes or to make any appropriation for their payment except from the Pledged Revenues pledged to and provided for the payment of the Bonds under the Ordinance.

Reserve Account

Under the Ordinance, the County is required to maintain on deposit in the Reserve Account an amount equal to the Reserve Account Requirement, which is defined in the Ordinance as the Maximum Principal and Interest Requirements in the then current or any subsequent Fiscal Year on all Outstanding Bonds or such lesser amount which is the greatest allowed under the Code. The Reserve Account may be funded with cash, investments or a Reserve Account Credit Facility or any combination of them. The Ordinance provides that with respect to the Reserve Account Requirement for any subsequent Series of Bonds, if the County shall have obtained written evidence from each Rating Agency that a withdrawal or reduction in the rating(s) then assigned to the Outstanding Bonds will not result, the County may fund not less than fifty percent (50%) of the Reserve Account Requirement applicable to any Series of Bonds on the date of issuance of the applicable Bonds, and the remaining Reserve Requirement may be funded in substantially equal monthly installments over a period not to exceed sixty (60) months, all as may be provided for in the applicable Series Resolution.

Moneys held for the credit of the Reserve Account shall first be used for the purpose of paying the interest on and the principal of the Bonds whenever and to the extent that the available moneys held for such purpose for the credit of the Bond Service Account and the Revenue Fund shall be insufficient for such purpose, and thereafter for the purpose of making deposits to the credit of the Redemption Account pursuant to the requirements of the Ordinance whenever and to the extent that withdrawals from the Revenue Fund are insufficient for such purposes, and shall next be used to pay Payment Obligations with respect to the applicable Reserve Account Credit Facility, if any. Amounts withdrawn from the Reserve Account for the purpose of payment of debt service on any Bonds shall be replenished by substantially equal monthly deposits into the Reserve Account over a period not to exceed sixty (60) months. If at any time the moneys held for the credit of the Reserve Account shall exceed the Reserve Account Requirement, such excess shall be withdrawn by the Finance Director and deposited to the credit of the Revenue Fund.

Issuance of Additional Bonds and First Lien Obligations

Upon satisfying certain conditions contained in the Ordinance, the County from time to time may issue Additional Bonds, or any other obligations that are First Lien Obligations, payable on a parity with the Bonds for the purpose of: (i) paying all or any part of the cost of a Project; and (ii) to pay or refund any obligations of the County incurred with respect to any Project.

Refunding Bonds

Upon compliance with the terms and conditions set forth in the Ordinance, the County may issue Refunding Bonds from time to time, which are secured by a pledge of Pledged Revenues on a parity with any Bonds issued under the Ordinance to refund all or any part of the outstanding Bonds previously issued or other First Lien Obligations, including the payment of any redemption premium and interest which will accrue on such Bonds or other First Lien Obligations to the redemption date or stated maturity date of such Bonds or other First Lien Obligations, funding any funds and accounts to be held under the Ordinance and paying any expense in connection with such refunding and for any lawful purpose.

Rate Covenant

Pursuant to the Ordinance, the County represents and warrants that it is presently assessing and collecting the Stormwater Utility Fee. The County covenants and agrees that as long as any Bonds are outstanding, it shall not amend or modify the ordinances under which it is assessing and collecting the Stormwater Utility Fee in any manner so as to adversely affect the County's ability to meet its obligations with respect to the Bonds.

STORMWATER UTILITY FEES

The County created the Stormwater Utility pursuant to Ordinance No. 91-66 enacted by the Board on June 20, 1991, as amended and codified in Sections 24-51 through 24-51.5 of the County Code (the "Stormwater Ordinance"). The Stormwater Utility is authorized and directed to establish, assess, and collect Stormwater Utility Fees upon all residential, developed property and all nonresidential, developed property in Miami-Dade County, Florida, sufficient to plan, construct, operate and maintain stormwater management systems set forth in the local program required pursuant to Section 403.0891(3), Florida Statutes. The fees are established by an Administrative Order of the County Manager, from time to time, after approval by the Board. In accordance with the local program, the Stormwater Utility is also responsible for the operation and maintenance of the Stormwater System.

Each residential developed property is assessed a Stormwater Utility Fee calculated by multiplying the rate for an equivalent residential unit (ERU) by the number of the dwelling units on the parcel.

Each nonresidential developed property is assessed a Stormwater Utility Fee calculated by multiplying the rate for one (1) ERU by a factor derived by dividing the actual impervious area of the particular nonresidential, developed property by the statistically estimated average horizontal impervious area of residential developed property per dwelling unit, to wit, the square footage base equivalent established for

one (1) ERU. Notwithstanding the foregoing, each nonresidential developed property classified by the Miami-Dade County Property Appraiser as land use type 71 (property containing a church) shall be assessed a Stormwater Utility Fee which is fifty percent (50%) of the fee for nonresidential developed property calculated as described in the preceding sentence.

The fees payable under the Stormwater Ordinance are required to be deposited in a separate County fund and used exclusively by the Utility to pay for the costs of planning, constructing, operating and maintaining stormwater management systems set forth in the local program required pursuant to Section 403.0891(3), Florida Statutes. No part of said fund may be used for any other purposes.

The Stormwater Utility Fees are \$4.00 per month per ERU, effective October 1, 2004. This rate applies to all residential and non-residential developed property within the Service Area of the Stormwater Utility.

The table below shows the percentage of collection of Stormwater Utility Fees based on land use.

MIAMI-DADE COUNTY STORMWATER UTILITY BILLING DISTRIBUTION BY TYPE OF PROPERTY

Type of Property	% of ERU
Residential	50.3%
Non-residential (other than land use type 71)*	48.4
Non-residential land use type 71	<u>1.3</u>
TOTAL	<u>100.0</u>

^{*} Land type 71 refers to religious institutions

The table below shows the actual Stormwater Utility Fees assessed and collected by the Utility since 2000.

MIAMI-DADE COUNTY STORMWATER UTILITY FEE COLLECTIONS⁽¹⁾

	Total Stormwater	Total Stormwater	Percent of
Fiscal Year	Fees Assessed	Fees Collected	Assessment Collected
2010	\$31,666,600	\$31,125,000	98.29%
2009	31,754,400	31,516,600	99.25
2008	32,525,300	32,315,100	99.35
2007	34,691,700	34,392,400	99.14
2006	37,287,600	37,174,700	99.70
2005	39,036,800	38,985,000	99.87
2004	32,120,000	32,649,200	101.65
2003	29,845,300	29,777,100	99.77
2002	28,199,500	28,055,800	99.49
2001	23,978,200	24,071,900	100.39
2000	23,333,200	23,380,500	100.20

The Stormwater Utility Fees collected in a Fiscal Year may relate to assessments for one or more of the prior Fiscal Years. This timing difference explains why the Stormwater Utility Fees collected in a Fiscal Year may in some instances be higher than the amount assessed for that Fiscal Year.

The following table shows the amount of Pledged Revenues that were collected during the County's Fiscal Years ended September 30, 2006 through 2010 and debt service coverage during such years as if the Bonds had been outstanding during all such years:

DEBT SERVICE COVERAGE STORMWATER UTILITY REVENUES Fiscal Years 2006 - 2010

	<u>2006</u>	<u>2007</u>	<u>2008</u>	<u>2009</u>	<u>2010</u>
Stormwater Utility Fees	\$37,174,700	\$34,392,400	\$32,315,100	\$31,516,600	\$31,125,000
Less: County's Administrative Charges ⁽¹⁾ Pledged Revenues	2,873,800 \$34,300,900	3,112,300 \$31,280,100	2,944,900 \$29,370,200	3,236,800 \$28,279,800	2,677,700 \$28,447,300
Maximum Principal and Interest Requirements on Outstanding Bonds (2)	\$7,622,605	\$7,622,605	\$7,622,605	\$7,622,605	\$7,622,605
Debt Service Coverage	<u>4.50x</u>	<u>4.10x</u>	<u>3.85x</u>	<u>3.71x</u>	<u>3.73x</u>

SOURCE: Miami-Dade County Environmental Resources Management

County's Administrative charges include those of the Stormwater Utility Section of the Department of Environmental Resources Management and the Water and Sewer Department billing and collection charges. Note: The administrative charges to the Stormwater Utility was reduced in Fiscal Year 1999 by approximately \$900,000 per year due to the fact that the Water and Sewer Department will no longer charge the Stormwater Utility a billing fee.

⁽²⁾ Maximum Principal and Interest Requirements on all the outstanding Bonds is \$7,622,605, occurring in Fiscal Year 2014.

\$116,580,000 Miami-Dade County, Florida Stormwater Utility Revenue Bonds Series 1999 & 2004

Combined Debt Service Schedule

Fiscal Year Ending	Effective Interest			Total Debt	c	outstanding Principal	Percent Outstanding of Total Bonds
Sept. 30,	Rate	Principal	Interest	Service		Balance	Issued
2011	4.827%	\$ 3,145,000	\$ 4,474,230	\$ 7,619,230	\$	92,700,000	79.52%
2012	4.864	3,265,000	4,355,650	7,620,650		89,555,000	76.82
2013	4.901	3,390,000	4,229,185	7,619,185		86,290,000	74.02
2014	4.937	3,530,000	4,092,605	7,622,605		82,900,000	71.11
2015	4.957	3,685,000	3,934,380	7,619,380		79,370,000	68.08
2016	4.964	3,860,000	3,756,950	7,616,950		75,685,000	64.92
2017	4.962	4,055,000	3,563,950	7,618,950		71,825,000	61.61
2018	4.960	4,260,000	3,361,200	7,621,200		67,770,000	58.13
2019	4.957	4,470,000	3,148,200	7,618,200		63,510,000	54.48
2020	4.954	4,695,000	2,924,700	7,619,700		59,040,000	50.64
2021	4.950	4,930,000	2,689,950	7,619,950		54,345,000	46.62
2022	4.945	5,175,000	2,443,450	7,618,450		49,415,000	42.39
2023	4.938	5,435,000	2,184,700	7,619,700		44,240,000	37.95
2024	4.930	5,705,000	1,912,950	7,617,950		38,805,000	33.29
2025	4.918	5,990,000	1,627,700	7,617,700		33,100,000	28.39
2026	4.899	6,290,000	1,328,200	7,618,200		27,110,000	23.25
2027	4.869	6,605,000	1,013,700	7,618,700		20,820,000	17.86
2028	4.808	6,935,000	683,450	7,618,450		14,215,000	12.19
2029	4.625	7,280,000	336,700	7,616,700		7,280,000	6.24
Total		\$ 92,700,000	\$ 52,061,850	\$ 144,761,850	\$	-	



\$41,580,000 Miami-Dade County, Florida Stormwater Utility Revenue Bonds Series 1999

Dated: February 1, 1999 Final Maturity: 2024

Purpose:

The Series 1999 Bonds were issued pursuant to Ordinance No. 98-187 and Resolution No. R-1414-98 to provide funds together with other available funds of the County, to pay or reimburse the County for the costs of the Series 1999 Projects which are part of the County's Quality Neighborhood Initiative Program (the "QNIP") for the unincorporated service area of the County ("UMSA") and pay the cost of issuance of the Series 1999 Bonds, including a Debt Service Reserve Account surety policy to meet the Series 1999 Bonds' reserve requirement.

Security:

The Series 1999 Bonds are payable solely from and secured by a prior lien upon and a pledge of the Pledged Revenues as defined in Ordinance No. 98-187, enacted by the Board on December 15, 1998 (the "Ordinance"). "Pledged Revenues" is defined in the Ordinance as the Stormwater Utility Revenues and all moneys and investments (and interest earnings) on deposit to the credit of the funds and accounts created in the Ordinance, except for moneys and investments on deposit to the credit of any rebate fund. "Stormwater Utility Revenues" is defined in the Ordinance as all moneys received by the County from the collection of the Stormwater Utility Fees less the amount retained by the County as an administrative charge in accordance with law. "Stormwater Utility Fees" is defined in the Ordinance as fees collectable on all residential developed property and all nonresidential developed property in the County permitted under the provisions of Section 403.0893, <u>Florida</u> Statutes, and imposed by the Board pursuant to Section 24-51.4 of the County Code.

Form:

The Series 1999 Bonds were issued as fully registered bonds in denominations of \$5,000 or any integral multiples of \$5,000. The Series 1999 Bonds are in book-entry only form and are registered initially to The Depository Trust Company, New York, New York. Interest is payable semi-annually on April 1 and October 1 of each year, commencing October 1, 1999.

Agents:

Registrar: JPMorgan Chase Bank, New York, New York

Successor Registrar:

Effective July 1, 2008: The Bank of New York Mellon, New York, New York

Paying Agent: JPMorgan Chase Bank, New York, New York

Successor Paying Agent:

Effective July 1, 2008: The Bank of New York Mellon, New York, New York

Bond Counsel: McGhee and Associates, Miami, Florida

The Law Office José A. Villalobos, P. A., Miami, Florida

Insurance Provider: Ambac Assurance Corporation
Reserve Fund Surety Provider: Ambac Assurance Corporation

Original Insured Ratings:

Moody's: Aaa Standard & Poor's: AAA Fitch: AAA

Underlying Ratings:

Moody's: Aa2 Fitch: AA-

Call Provisions:

Optional Redemption:

The Series 1999 Bonds maturing on or before April 1, 2009 are not subject to optional redemption prior to their maturities. The Series 1999 Bonds maturing on or after April 1, 2010 are subject to optional redemption prior to maturity by the County, as a whole at any time, or in part on any Interest Payment Date and if in part, in order of maturity specified by the County and within a maturity by lot, at the following redemption prices (expressed as percentages of the principal amount of such Series 1999 Bonds to be redeemed), plus accrued interest to the Redemption Date.

Redemption Dates	Redemption Price
April 1, 2009 through March 31, 2010	101%
April 1, 2010 through March 31, 2011	100½
April 1, 2011 and thereafter	100

Mandatory Redemption:

The Series 1999 Term Bonds maturing on April 1, 2019 and April 1, 2024 are subject to mandatory sinking fund redemption prior to maturity, at a redemption price equal to the principal amount of the Series 1999 Bonds to be redeemed, plus accrued interest, without a premium, in the following principal amounts and on October 1 of the years set forth below.

Redemption Dates (October 1)	Amounts
2016	\$ 1,870,000
2017	1,965,000
2018	2,060,000
2019 (Final Maturity-2019 Term)	2,165,000
2020	2,270,000
2021	2,385,000
2022	2,505,000
2023	2,630,000
2024 (Final Maturity-2024 Term)	2,760,000

Projects Funded with Proceeds:

The Series 1999 Project is part of the capital projects which consist of major drainage improvements throughout UMSA as identified in the master plan for the Stormwater Utility as well as local drainage improvements based on local identified needs.

Refunded Bonds: NOT APPLICABLE

Refunded Bonds Call Date: NOT APPLICABLE

\$41,580,000 Miami-Dade County, Florida Stormwater Utility Revenue Bonds Series 1999 Debt Service Schedule

Fiscal Year

i iooai i oai						
Ending		CUSIP	Interest			Total Debt
Sept. 30,	Type	Number	Rate	Principal	Interest	Service
2011	Serial	59334FAM1	4.400%	\$ 1,495,000	\$ 1,407,275	\$ 2,902,275
2012	Serial	59334FAN9	4.500	1,560,000	1,341,495	2,901,495
2013	Serial	59334FAP4	4.600	1,630,000	1,271,295	2,901,295
2014	Serial	59334FAQ2	4.700	1,705,000	1,196,315	2,901,315
2015	Serial	59334FAR0	4.800	1,785,000	1,116,180	2,901,180
2016	Term 1	59334FAS8	5.080	1,870,000	1,030,500	2,900,500
2017	Term 1	59334FAS8	5.080	1,965,000	937,000	2,902,000
2018	Term 1	59334FAS8	5.080	2,060,000	838,750	2,898,750
2019	Term 1	59334FAS8	5.080	2,165,000	735,750	2,900,750
2020	Term 2	59334FAT6	5.100	2,270,000	627,500	2,897,500
2021	Term 2	59334FAT6	5.100	2,385,000	514,000	2,899,000
2022	Term 2	59334FAT6	5.100	2,505,000	394,750	2,899,750
2023	Term 2	59334FAT6	5.100	2,630,000	269,500	2,899,500
2024	Term 2	59334FAT6	5.100	2,760,000	138,000	2,898,000
Totals				\$ 28,785,000	\$ 11,818,310	\$ 40,603,310



\$75,000,000 Miami-Dade County, Florida Stormwater Utility Revenue Bonds Series 2004

Dated: November 23, 2004 Final Maturity: 2029

Purpose:

The Series 2004 Bonds were issued pursuant to Ordinance Nos. 98-187 and 04-180 and Resolution No. R-1227-04 to pay or reimburse the County for the costs of the Series 2005 Projects which are apart of the County's Quality Neighborhood Initiative Program ("QNIP") for the unincorporated service area of the County ("UMSA") and pay for a financial guaranty insurance policy and a Reserve Account Credit Facility.

Security:

The Series 2004 Bonds are payable solely from and secured by a prior lien upon and a pledge of the Pledged Revenues as defined in Ordinance No. 98-187, enacted by the Board on December 15, 1998 (the "Ordinance"). "Pledged Revenues" is defined in the Ordinance as the Stormwater Utility Revenues and all moneys and investments (and interest earnings) on deposit to the credit of the funds and accounts created in the Ordinance, except for moneys and investments on deposit to the credit of any rebate funds. "Stormwater Utility Revenues" is defined in the Ordinance as all moneys received by the County from the collection of the Stormwater Utility Fees less the amount retained by the County as an administrative charge in accordance with law. "Stormwater Utility Fees" is defined in the Ordinance as fees collectable on all residential developed property and all nonresidential developed property in the County permitted under the provisions of Section 403.0893, Florida Statutes, and imposed by the Board pursuant to Section 24-61.4 of the County Code.

Form:

The Series 2004 Bonds were issued as fully registered bonds in denominations of \$5,000 or any integral multiples of \$5,000. The Series 2004 Bonds are in book-entry only form and are registered initially to the Depository Trust Company, New York, New York. Interest is payable semi-annually on April 1 and October 1 of each year, commencing April 1, 2005.

Agents:

Registrar: JPMorgan Chase Bank, N.A., New York, New York

Successor Registrar:

Effective July 1, 2008: The Bank of New York Mellon, New York, New York JPMorgan Chase Bank, N.A., New York, New York

Successor Paying Registrar:

Effective July 1, 2008: The Bank of New York Mellon, New York, New York Squire, Sanders & Dempsey L.L.P., Miami, Florida

The Knox Firm, Miami, Florida

Disclosure Counsel: Hunton & Williams LLP, Miami, Florida

Law Offices Williams & Associates, P.A., Miami, Florida

Insurance Provider: MBIA Insurance Corporation Reserve Fund Surety Provider: MBIA Insurance Corporation

Original Insured Ratings:

Moody's: Aaa Fitch: AAA

Underlying Ratings:

Moody's: Aa2 Fitch: AA-

Call Provisions:

Optional Redemption:

The Series 2004 Bonds maturing on or before April 1, 2015 are not subject to optional redemption prior their maturities. The Series 2004 Bonds maturing on or after April 1, 2016 are subject to optional redemption prior to maturity by the County, as a whole at any time, or in part on or after April 1, 2015, and if in part; in maturities selected by the County and by lot within a maturity, at a redemption price equal to 100% of the principal amount of such Series 2004 Bonds to be redeemed, plus accrued interest to the date of redemption.

Mandatory Redemption: NOT SUBJECT TO MANDATORY REDEMPTION

Projects Funded with Proceeds:

The Series 2005 Project is part of the capital projects which consist of major drainage improvements throughout UMSA as identified in the master plan for the Stormwater Utility as well as local drainage improvements based on local identified needs.

Refunded Bonds: NOT APPLICABLE

Refunded Bonds Call Date: NOT APPLICABLE

\$75,000,000 Miami-Dade County, Florida Stormwater Utility Revenue Bonds Series 2004 Debt Service Schedule

Fiscal Year						
Ending		CUSIP	Interest			Total Debt
Sept. 30,	Type	Number	Rate	Principal	Interest	Service
2011	Serial	59334FBB4	3.200%	\$ 1,650,000	\$ 3,066,955	\$ 4,716,955
2012	Serial	59334FBC2	3.300	1,705,000	3,014,155	4,719,155
2013	Serial	59334FBD0	3.500	1,760,000	2,957,890	4,717,890
2014	Serial	59334FBE8	3.600	1,825,000	2,896,290	4,721,290
	Serial	59334FBW8	5.000			
2015	Serial	59334FBF5	3.700	1,900,000	2,818,200	4,718,200
	Serial	59334FBX6	5.000			
2016	Serial	59334FBG3	5.000	1,990,000	2,726,450	4,716,450
2017	Serial	59334FBH1	5.000	2,090,000	2,626,950	4,716,950
2018	Serial	59334FBJ7	5.000	2,200,000	2,522,450	4,722,450
2019	Serial	59334FBK4	5.000	2,305,000	2,412,450	4,717,450
2020	Serial	59334FBL2	5.000	2,425,000	2,297,200	4,722,200
2021	Serial	59334FBM0	5.000	2,545,000	2,175,950	4,720,950
2022	Serial	59334FBN8	5.000	2,670,000	2,048,700	4,718,700
2023	Serial	59334FBP3	5.000	2,805,000	1,915,200	4,720,200
2024	Serial	59334FBQ1	5.000	2,945,000	1,774,950	4,719,950
2025	Serial	59334FBR9	5.000	5,990,000	1,627,700	7,617,700
2026	Serial	59334FBS7	5.000	6,290,000	1,328,200	7,618,200
2027	Serial	59334FBT5	5.000	6,605,000	1,013,700	7,618,700
2028	Serial	59334FBU2	5.000	6,935,000	683,450	7,618,450
2029	Serial	59334FBV0	4.625	7,280,000	336,700	7,616,700
Totals				\$ 63,915,000	\$ 40,243,540	\$ 104,158,540

