Information

Name: Animal Services

Description: n/a

Domain: Animal Services

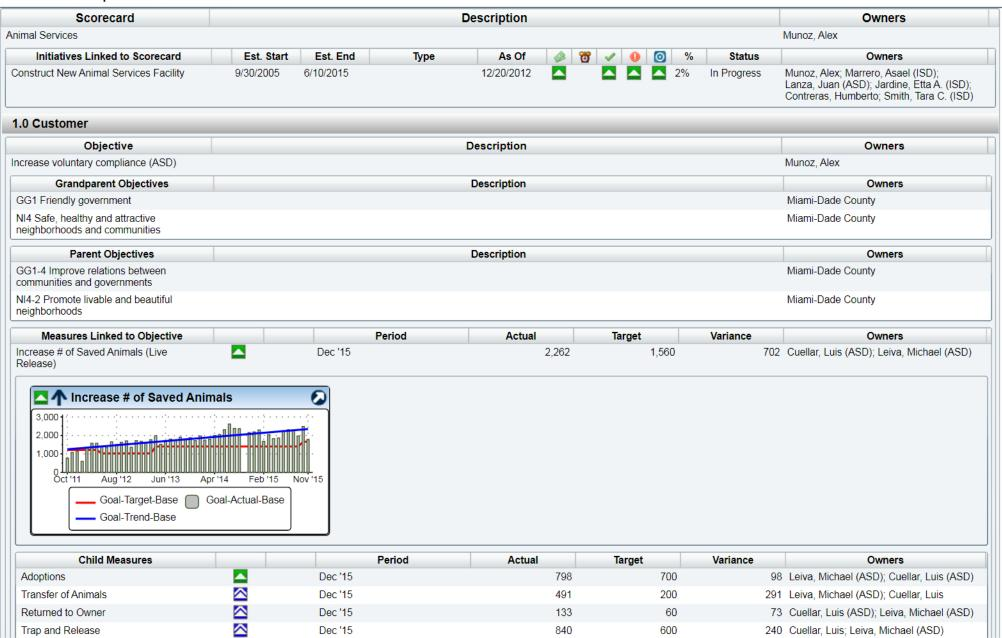
-:-								
ails		As Of		Actual	Target		FYTD Actual	FYTD Targe
	1.0 Customer	AS OI		Actual	larget		FT ID Actual	FTID large
	1.0 Customer							
₩.	Increase voluntary compliance (ASD)		1000			1000		
	Increase # of Saved Animals (Live Release)	Dec '15		2,262	1,560		6,511	4,
	Save Rate Calendar Year	2015		90 (26,230/29,136)	90		n/a	
	Shelter Intake	Dec '15		2,340	2,300		7,063	6
	Save Rate Monthly	Dec '15		92 % (2,446/2,649)	85 %		92 % (6,864 / 7,448)	8
	Adoptions	Dec '15		798	700		2,246	2
	Returned to Owner	Dec '15		133	60		384	
	Rescue	Dec '15		367	224		1,041	
	Transport	Dec '15		97	50		174	
	Trap and Release	Dec '15		840	600		2,615	2
	Fostered Pets With Positive Outcome	Dec '15		227	130		539	
	Events	'15 Q4		114	120		n/a	
	Volunteer Hours	Dec '15		851 Hours	850 Hours		3,873 Hours	3,050 H
	Increase # of dogs licensed in Miami-Dade County	'16 FQ1		42,354	45,000		42,354	45
	Spay/Neuter surgeries conducted by ASD TOTAL	Dec '15		1,709	1,000		5,622	3
	# of Rabies vaccines administered by ASD Clinic (Pets)	'16 FQ1	_	6,301	6,250		22,761	26
	Microchips Administered by ASD	'16 FQ1	_	413	380		413	
₹ 2	2.0 Financial							
₩.	Meet Budget Targets (Animal Services)							
	Expenditures - Total (Animal Services)	'16 FQ1		\$4,617	n/a		\$4,617	
	Revenue: Total (Animal Services)	'16 FQ1		\$1,809K	n/a		\$1,809K	
	Positions: Full-Time Filled (ASD)	'16 FQ1	V	136	154 (140 - 154)		n/a	
	Planned necessary resources to meet current and future operating and capital needs (ASD)							
₩ 3	3.0 Internal							
*	Number of Investigations Responded to. (ASD)							
	Number cruelty investigations responded to	Dec '15	_	302	250		n/a	
	Number pit bull investigations responded to	Dec '15		70	n/a		n/a	
	Number dangerous dog investigations responded to	Dec '15	_	32	30		n/a	
	Number of Breeder/Pet Store investigations	Dec '15	$\overline{}$	16	20		n/a	
	Number of Investigations Responded to	Dec '15	_	420	400		n/a	
	Number of Overdue Investigations Responded to	Dec '15	lacksquare	0	5		n/a	
~	Consistent interpretation and application of enforcement practices (ASD)							
	Citations	Dec '15		1,240	1,000		n/a	
	Citation Error Rate	Dec '15		0.62%	2.00%		0.62%	2.

2/1/2016 12:09:31 PM Page: 1

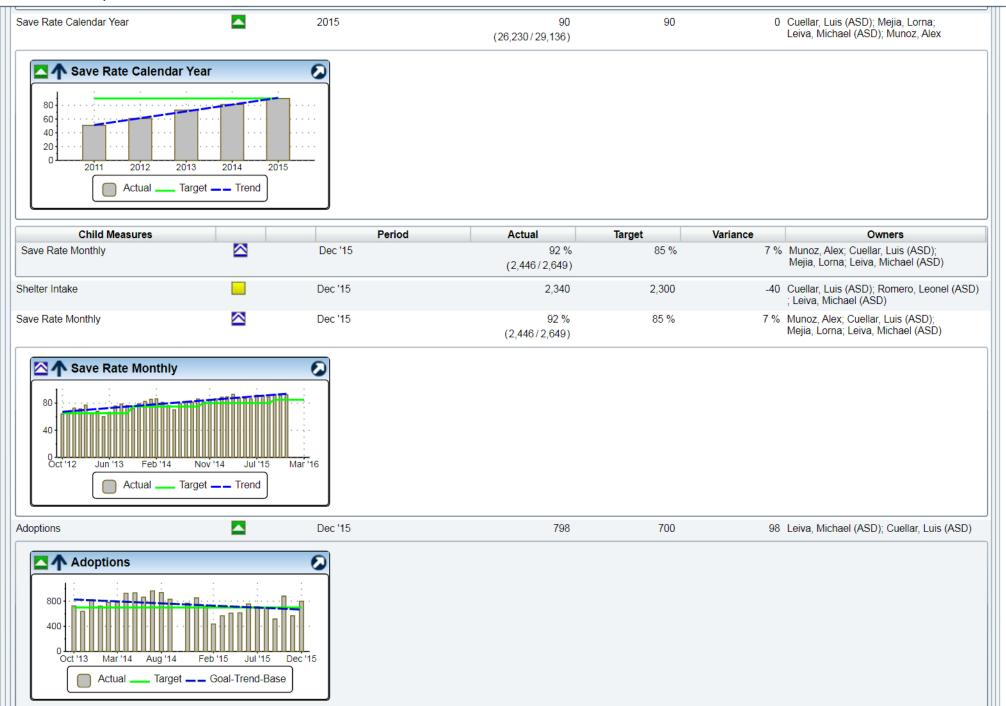
Scorecard - Animal Services

*	Respond quickly to service calls to promote safe and livable communities (ASD)							
	Dead Animal Pickup - Average Response Time (ServiceStat)	Dec '15		1.50Days (538.50/359.00)	1.00Days		1.49Days (1,621.50/1,087.00)	1.00Day
	Dead Animal Pickup - Total Closed Per Month (ServiceStat)	Dec '15	\blacksquare	359	400	lacksquare	1,087	1,200
	Dead Animal Pickup - Total Monthly Count (ServiceStat)	Dec '15	$\overline{}$	378	400	lacksquare	1,130	1,20
	Stray Animal Pickup - Total Closed per Month (ServiceStat)	Dec '15	$\overline{}$	199	400		n/a	80
	Stray Animal Pickup - Average Response Time (ServiceStat)	Dec '15		2.70Days (915.00/339.00)	2.00Days		3.51Days (2,800.00/798.00)	2.00Day
	Injured Animal - Total Monthly Count (ServiceStat)	Dec '15		284	300		n/a	n/
	Injured Animal - Total Closed per Month (ServiceStat)	Dec '15		284	300		n/a	n/
	Animal Bite to Person - Total Closed per Month (ServiceStat)	Dec '15	_	110	95		n/a	n/
	Animal Bite to Person - Total per Month (ServiceStat)	Dec '15	_	148	120		431	36
	Police Assist - Monthly Total (Service Stat)	Dec '15		225	160		n/a	n/
~	Animal Bite to Person - Average Response time (Servicestat)	Dec '15		3.4	3.0		n/a	n/
	Initiative Name Ty	pe As Of	Status	<i>ቇ</i> 8	0	%	Owners	
	Six Sigma: Animal Bite Response (Wave 5)	5/22/2014	Complet	e		100%	Maxwell, Carlos M. (OMB)	
	Police Assist - Average Response Time (Service Stat)	Dec '15		0	1		n/a	n/
~	Green Projects (ASD)							
	Fuel Consumption (Gallons)	Dec '15		3,155	4,000		n/a	n/
	Electricity Usage (kw)	Dec '15		74,280	n/a		n/a	n/
	Paper Recycling (Gallons)	Dec '15		0	n/a		n/a	n/
	Corrugated cardboard recycling (Lbs)	Dec '15		0	n/a		n/a	n/
₩.	ASD Licensing account performance							
	Customer Accounts	Dec '15		3,402	2,000		n/a	n/
	Total Rabies and Tags Processed	Dec '15		14,285	n/a		n/a	n/s

2/1/2016 12:09:33 PM Page: 2



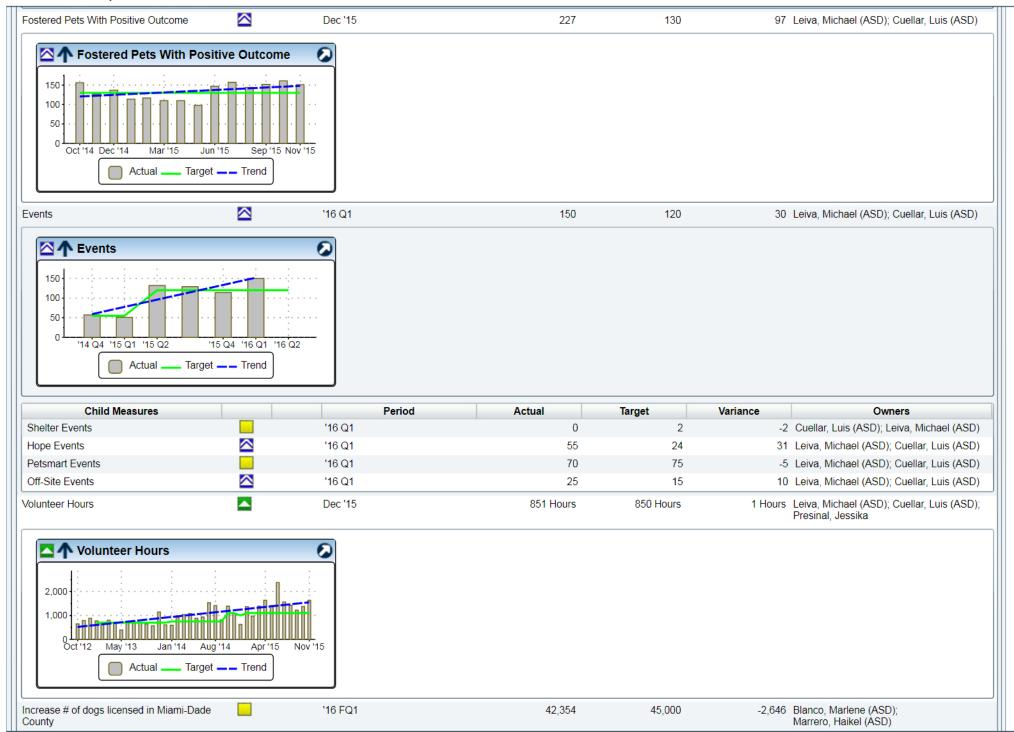
2/1/2016 12:30:44 PM Page: 1



2/1/2016 12:30:49 PM Page: 2

Child Measures			Period	Actual	Target	Variance	Owners
PetCo Adoption	_	Dec '15		104	100	4	Leiva, Michael (ASD); Cuellar, Luis (ASD
Petsmart Adoptions		Dec '15		52	n/a	n/a	Leiva, Michael (ASD); Cuellar, Luis (ASD
HOPE Adoptions		Dec '15		43	15	28	Leiva, Michael (ASD); Cuellar, Luis (ASD
Shelter Adoptions	_	Dec '15		591	400	191	Cuellar, Luis (ASD); Leiva, Michael (ASD
Off-Site Adoptions	_	Dec '15		8	7	1	Leiva, Michael (ASD); Cuellar, Luis (ASD
Returned to Owner		Dec '15		133	60	73	Cuellar, Luis (ASD); Leiva, Michael (ASD)
Child Measures			Period	Actual	Target	Variance	Owners
RTO Field		Dec '15		35	n/a	n/a	Leiva, Michael (ASD); Cuellar, Luis; Labrada, Kathleen R. (ASD); Gallagher, Sean S. (ASD)
RTO Shelter		Dec '15		98	n/a	n/a	Cuellar, Luis; Leiva, Michael (ASD)
Rescue		Dec '15		367	224	143	Cuellar, Luis (ASD); Leiva, Michael (ASD
ransport		Dec '15		97	50	47	Leiva, Michael (ASD); Cuellar, Luis (ASD
Actual — Tar	Sep '14 Jun '15 rget — Trend	Mar '16		840	600	240	Cuellar Luis: Leiva Michael (ASD)
0 L Mar '13 Dec '13		Mar '16 Dec '15		840	600	240	Cuellar, Luis; Leiva, Michael (ASD)

2/1/2016 12:30:58 PM Page: 3

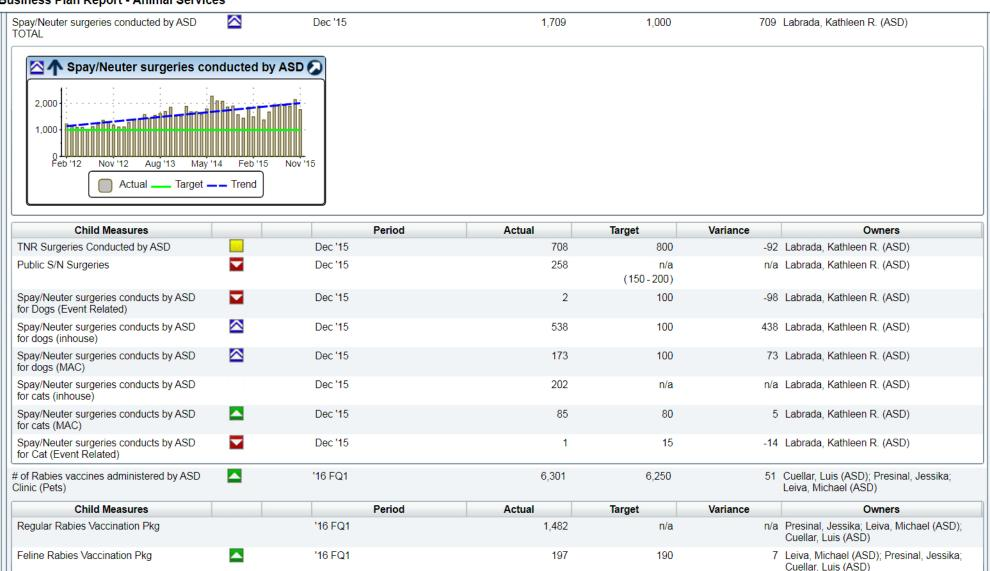


2/1/2016 12:31:08 PM Page: 4

Low-Income Rabies Vaccination Pkg

Regular Rabies Vaccination

Low-Income Rabies Vaccination (No Pkg)



2/1/2016 12:31:18 PM Page: 5

1,495

1,146

1,981

1,500

2,000

n/a

-5 Cuellar, Luis (ASD); Presinal, Jessika;

n/a Cuellar, Luis (ASD); Presinal, Jessika;

-19 Presinal, Jessika; Cuellar, Luis (ASD);

Leiva, Michael (ASD)

Leiva, Michael (ASD)

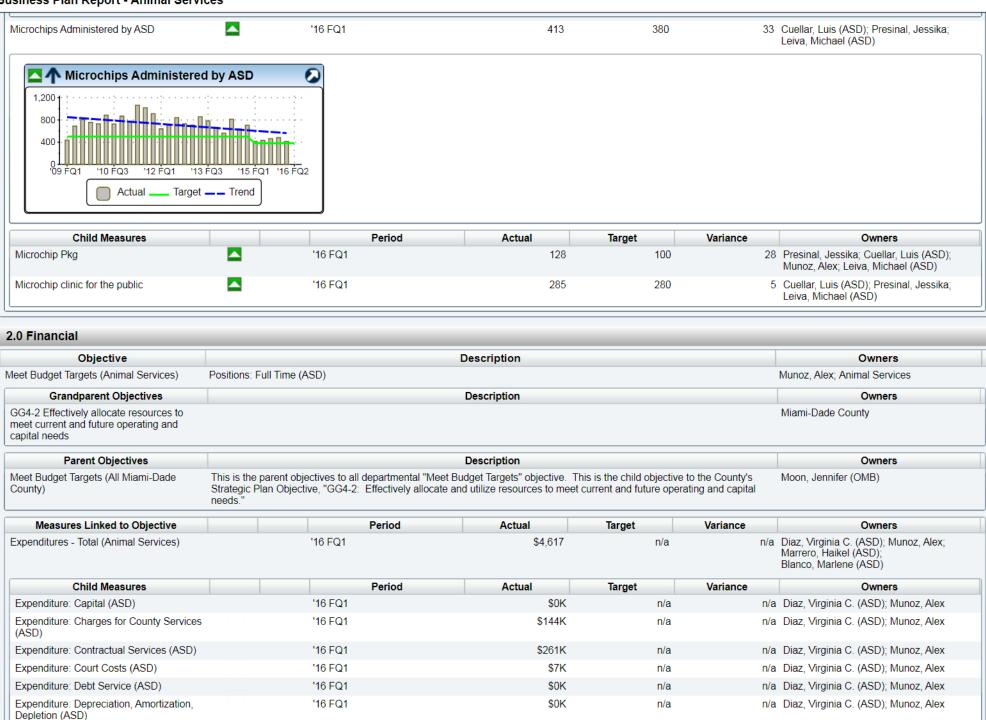
Leiva, Michael (ASD)

'16 FQ1

'16 FQ1

'16 FQ1

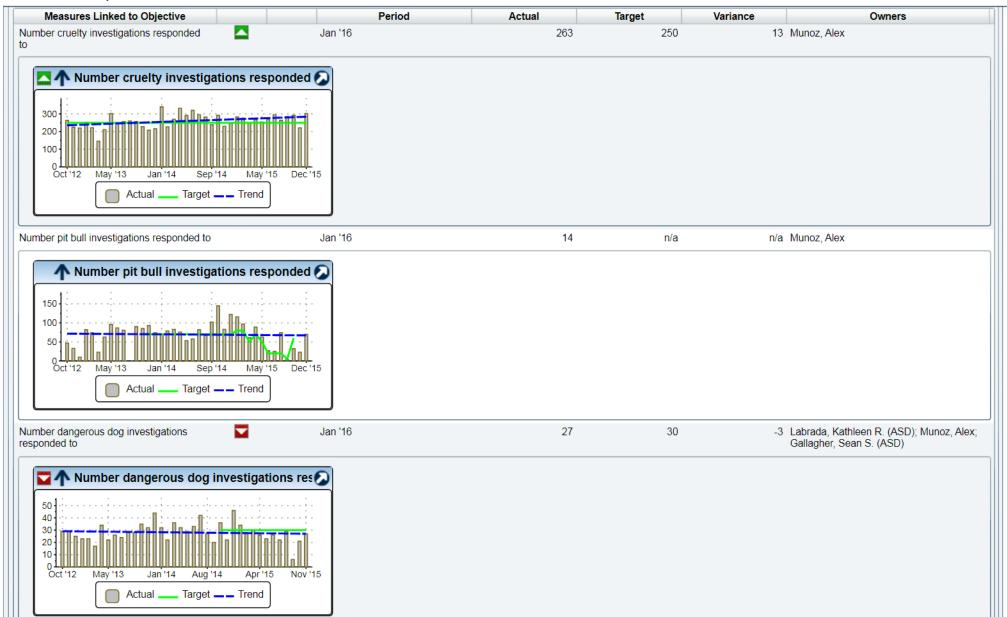
 \Box



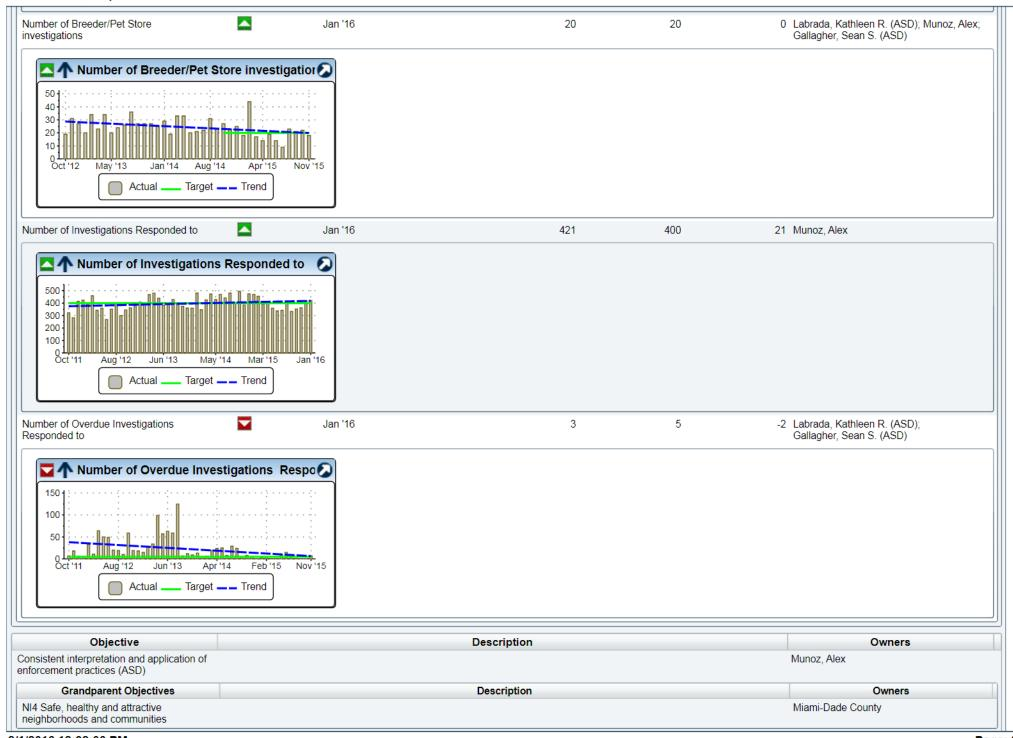
2/1/2016 12:31:29 PM Page: 6

Sumber of Investigations Responded to.			Description			Labrada, Kathleen R. (ASD); Munoz, Alex
Objective			Description			Owners
3.0 Internal						
meet current and future operating and capital needs						•
GG4-2 Effectively allocate resources to			2000.p. 311			Miami-Dade County
Parent Objectives			Description			Owners
GG4 Effective management practices			•			Miami-Dade County
Grandparent Objectives			Description			Owners
lanned necessary resources to meet urrent and future operating and capital eeds (ASD)						Diaz, Virginia C. (ASD); Munoz, Alex
Objective			Description			Owners
						Waltero, Flaiker (ASD)
Positions: Full-Time Filled (ASD)	'16 FQ1		136	154 (140 - 154)		Diaz, Virginia C. (ASD); Munoz, Alex; Blanco, Marlene (ASD); Marrero, Haikel (ASD)
Revenue: CW Gen Fund - FY 04-05 to FY 06-07 (Non Rolling)	'13 FQ3		\$0	n/a	n/a	Munoz, Alex; Marrero, Haikel (ASD)
Revenue: Interagency/Intradepartmental (ASD)	'16 FQ1		\$10K	\$36K	\$-26K	Diaz, Virginia C. (ASD); Munoz, Alex
Revenue: Federal (ASD)			\$0K	n/a	n/a	Munoz, Alex
Revenue: State (ASD)	'16 FQ1		\$0K	n/a	n/a	Diaz, Virginia C. (ASD); Munoz, Alex
Revenue: Proprietary (ASD)	[] '16 FQ1		\$1,799K	\$2,019K	\$-220K	Diaz, Virginia C. (ASD); Munoz, Alex
Revenue: General Fund (ASD)	'16 FQ1		\$0K	\$319K	\$319K	Munoz, Alex
Revenue: Carryover (ASD)	'16 FQ1		\$0K	n/a	n/a	Munoz, Alex
Child Measures		Period	Actual	Target	Variance	Owners
Revenue: Total (Animal Services)	'16 FQ1		\$1,809K	n/a		Diaz, Virginia C. (ASD); Munoz, Alex; Marrero, Haikel (ASD); Blanco, Marlene (ASD)
Expenditure: Transfers Out (ASD)	'16 FQ1		\$0K	n/a	n/a	Diaz, Virginia C. (ASD); Munoz, Alex
Expenditure: Reserves (ASD)	'16 FQ1		\$0K	n/a	n/a	Diaz, Virginia C. (ASD); Munoz, Alex
Expenditure: Personnel Costs (ASD)	'16 FQ1		\$3,125K	n/a	n/a	Diaz, Virginia C. (ASD); Munoz, Alex
Expenditure: Other Operating (ASD)	'16 FQ1		\$969K	n/a	n/a	Diaz, Virginia C. (ASD); Munoz, Alex
Expenditure: Intradepartmental Transfers (ASD)	'16 FQ1		\$0K	n/a	n/a	Diaz, Virginia C. (ASD); Munoz, Alex
Expenditure: Grants to Outside Organizations (ASD)	'16 FQ1		\$75K	n/a	n/a	Diaz, Virginia C. (ASD); Munoz, Alex
Expenditure: Distribution of Funds in Trust (ASD)	'16 FQ1		\$36K	n/a	TI/A	Diaz, Virginia C. (ASD); Munoz, Alex

2/1/2016 12:31:39 PM Page: 7



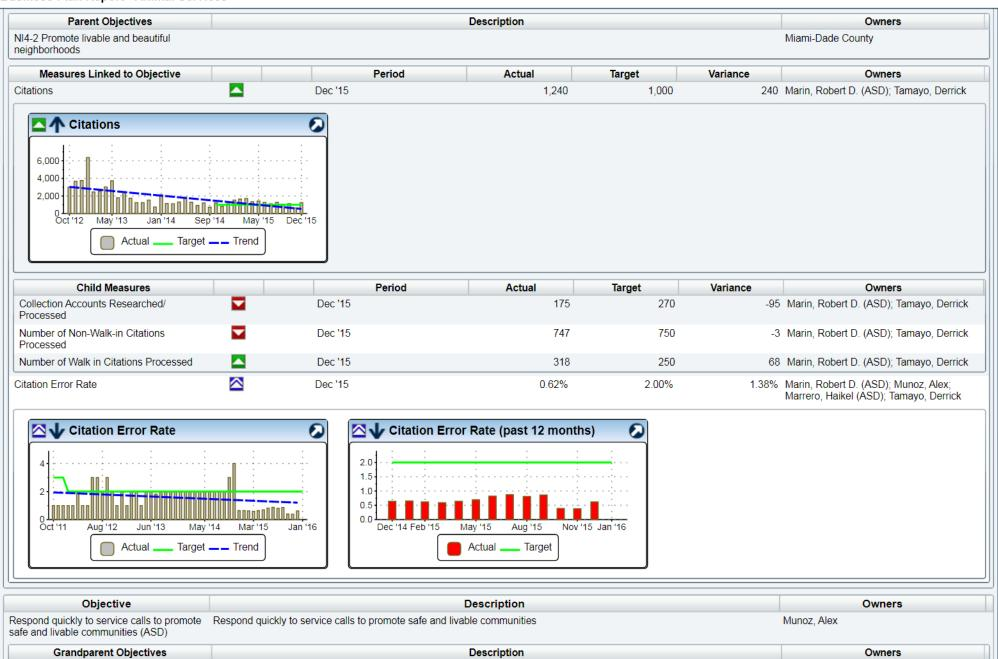
2/1/2016 12:31:49 PM Page: 8



2/1/2016 12:32:00 PM Page: 9

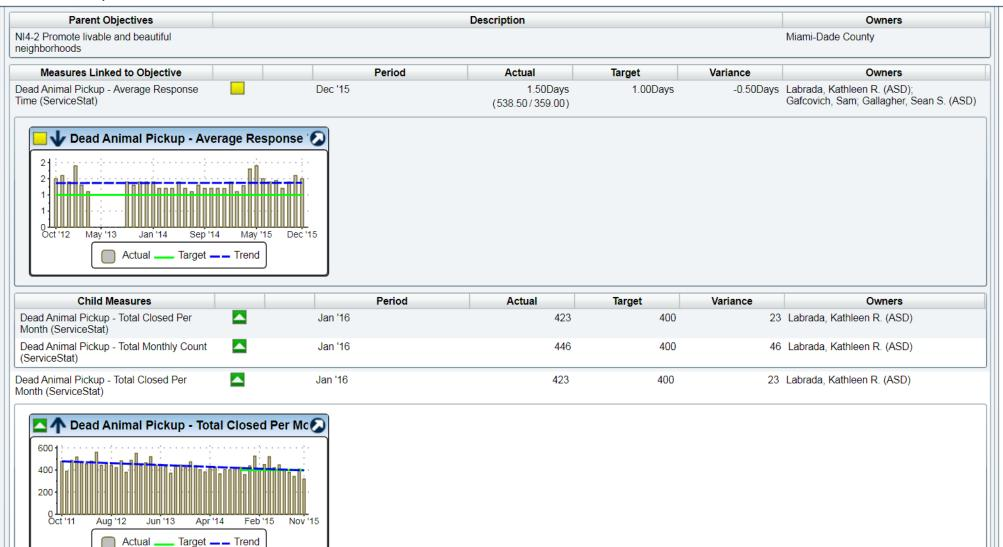
NI4 Safe, healthy and attractive

neighborhoods and communities

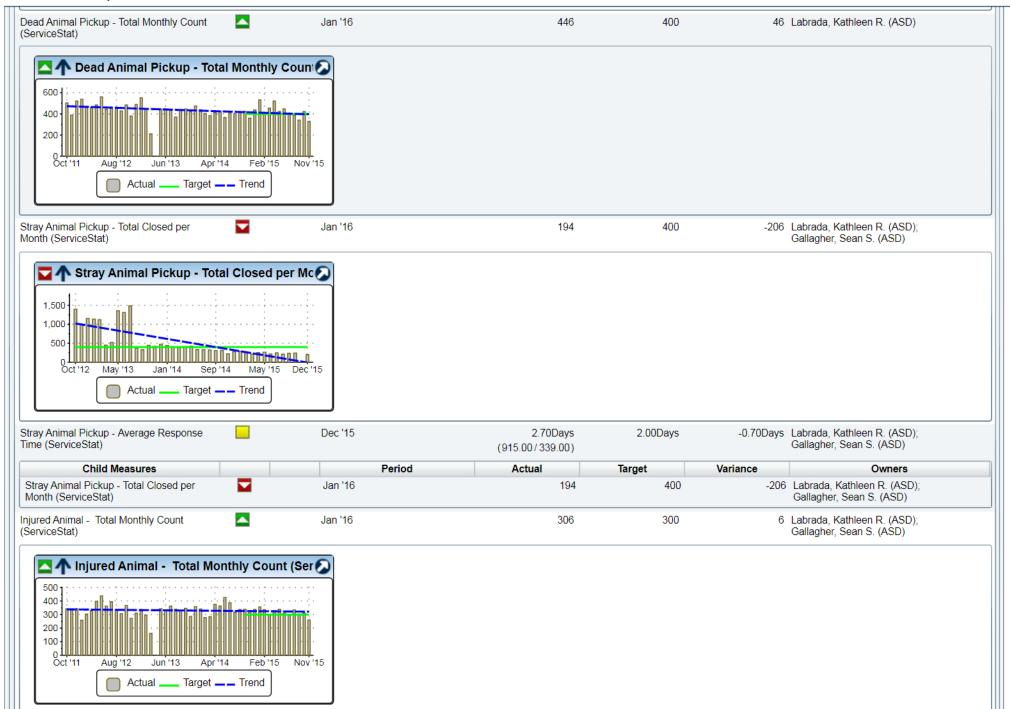


2/1/2016 12:32:10 PM Page: 10

Miami-Dade County



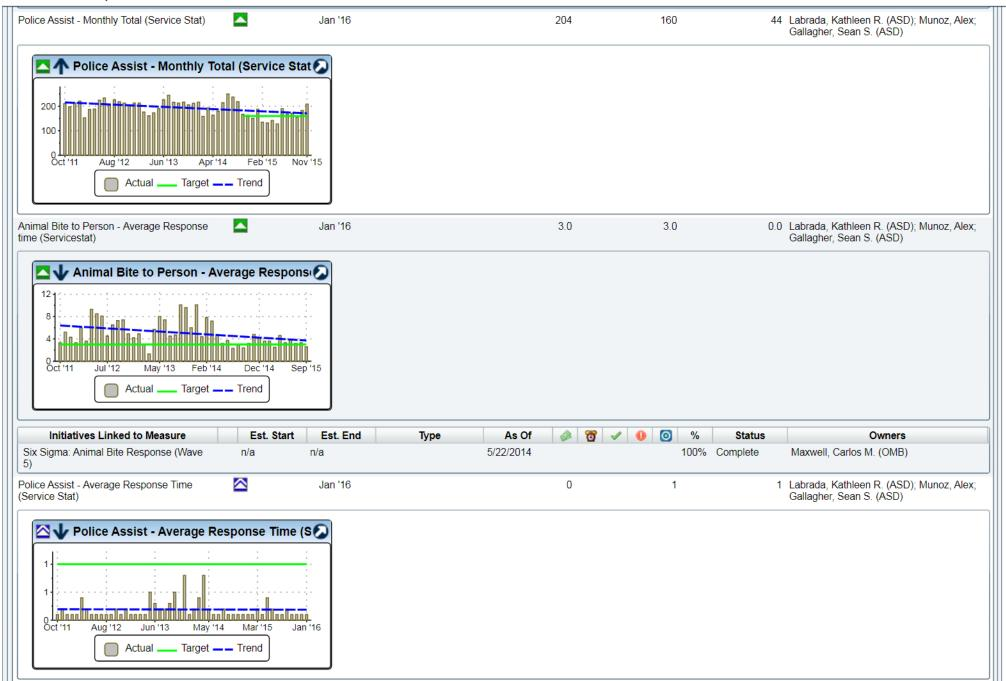
2/1/2016 12:32:20 PM Page: 11



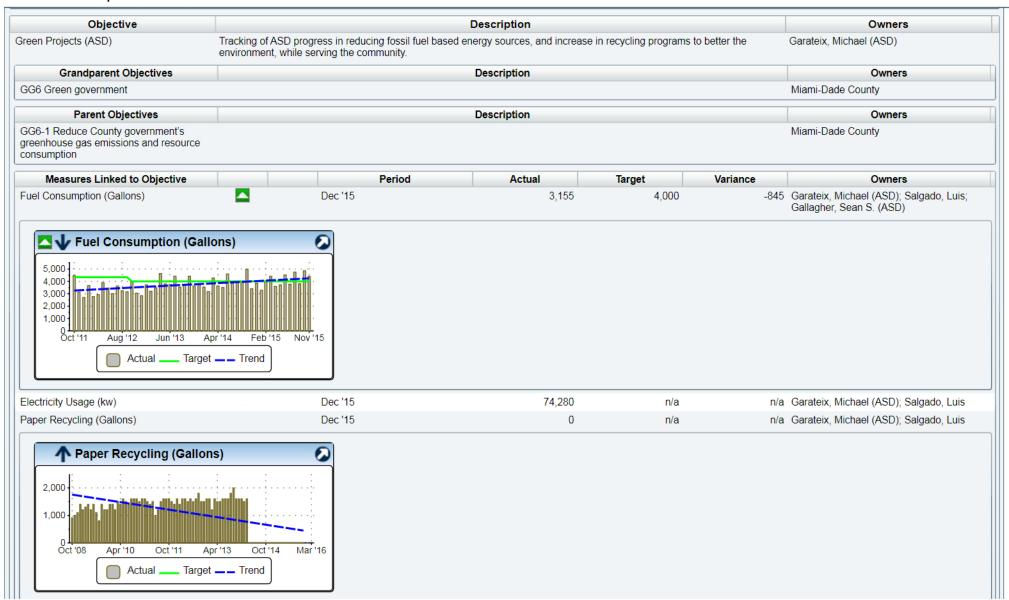
2/1/2016 12:32:31 PM Page: 12



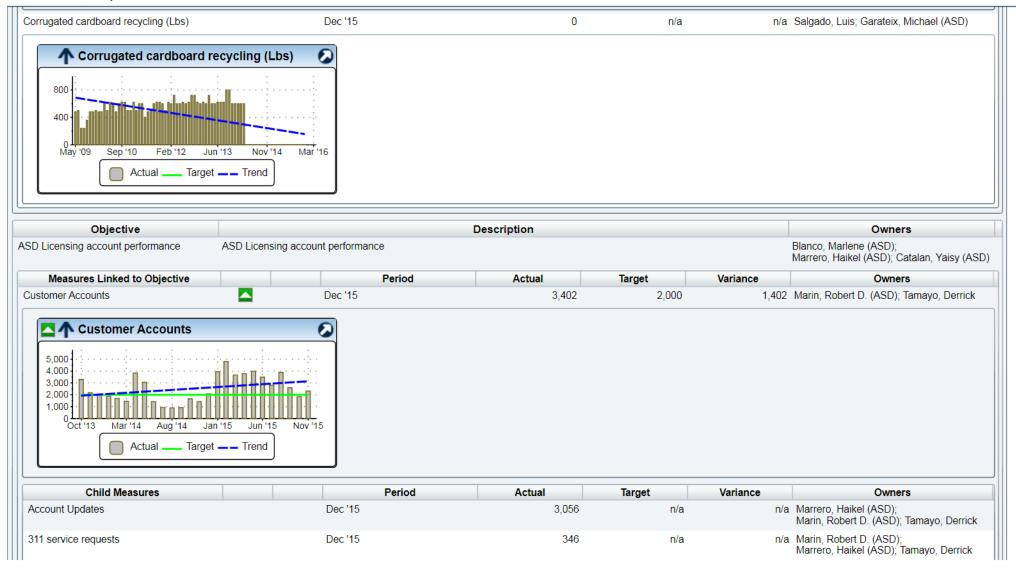
2/1/2016 12:32:41 PM Page: 13



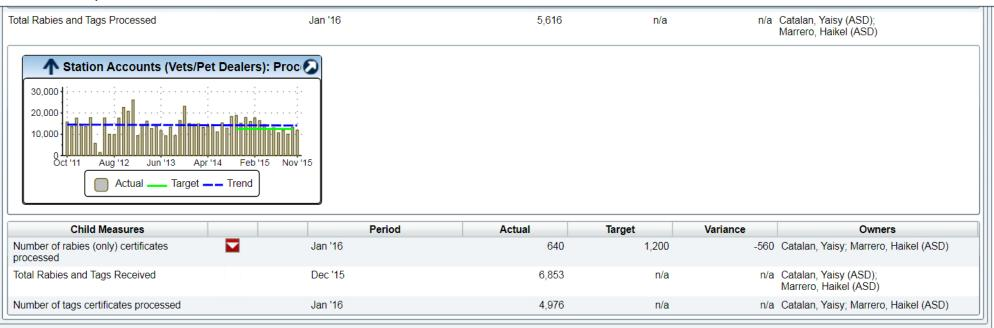
2/1/2016 12:32:52 PM Page: 14



2/1/2016 12:33:02 PM Page: 15



2/1/2016 12:33:12 PM Page: 16



4.0 Learning and Growth

2/1/2016 12:33:23 PM Page: 17