# Scorecard - Miami-Dade Aviation Department (MDAD Primary)

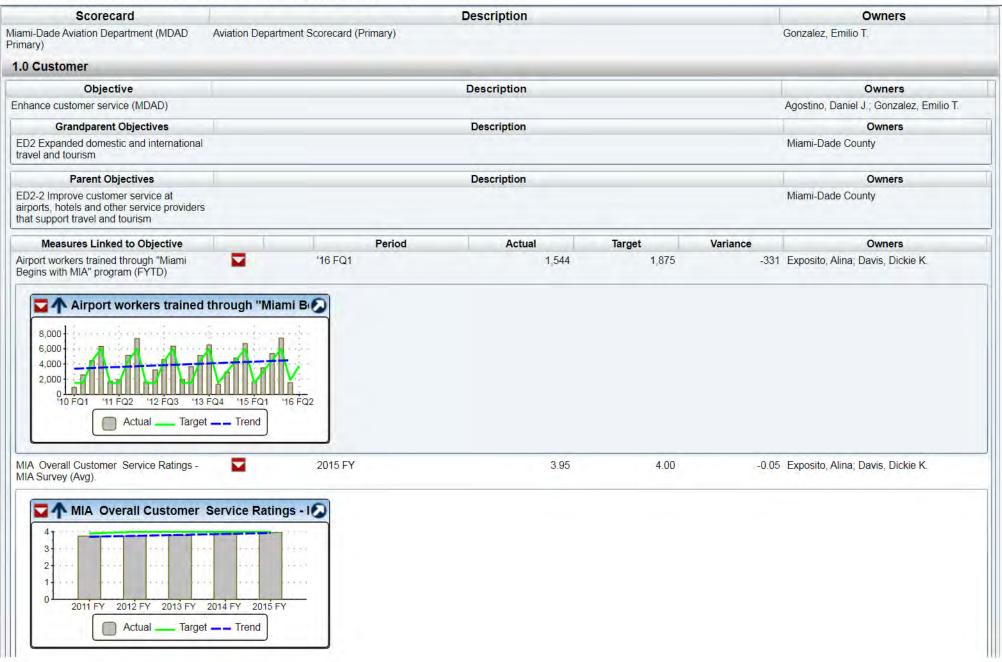
Information		
Name:	Miami-Dade Aviation Department (MDAD Primary)	
Description:	Aviation Department Scorecard (Primary)	
Domain:	Aviation	
Owners:	Gonzalez Emilio T	

D		

		As Of	1	Actual	Target		FYTD Actual	FYTD Target
	1.0 Customer		_					
¥.	Enhance customer service (MDAD)							
	Airport workers trained through "Miami Begins with MIA" program (FYTD)	'16 FQ1		1,544	1,875		1,544	1,87
	MIA Overall Customer Service Ratings - MIA Survey (Avg).	2015 FY		3.95	4.00		n/a	n/
*	Provide a secure environment at the airports (MDAD)							
	Average number of Overall Crimes at MIA*	Dec '15		72	70		186	21
w.	2.0 Financial							
*	Enhance MDAD revenue							
	Commercial Operations Gross Revenues (\$1000) at MIA	Dec '15		\$83,421	n/a		\$239,943	n/
	Public Parking Revenue (\$1000)	Dec '15		\$4,043	\$3,839		\$12,160	\$11,63
	MIA Non-Terminal Rental Revenue (\$1,000)	Dec '15		\$5,159	\$4,439	-	\$14,488	\$13,31
	GAA Rental Revenue (\$1,000)	Dec '15		\$663	\$542		\$2,210	\$1,62
	New Carriers (FYTD)	'16 FQ1	-	3	2		n/a	n/
	New Passenger Routes (FYTD)	'16 FQ1		2	2		n/a	n/
v	Sound Financial Strategies (Aviation)							
Ŧ	Total Accounts Receivable (MDAD)	'16 FQ1		\$11,700.1K	n/a		n/a	n/s
	Initiative Name Type	As Of	Status	1	/ 0 0	%	Owne	rs
	Six Sigma: Aviation Receivables (Wave 5)	5/22/2014	Complete			100%	Maxwell, Carlos M	. (OMB)
-	Enhance MIA Competitive Position (MDAD)							
	MIA Cost Per Enplaned Passenger(CEP)- FYTD	'16 FQ1		\$18.72	\$20.13		\$18.72	\$20.1
	Landing Fee Rate	'16 FQ1		\$1.68	\$1.68	-	n/a	n/
	Enplaned Passengers( 1,000)	Dec '15		1,962	1,922		5,453	5,20
¥	Meet the Operating Budget Targets (Aviation)							
	Revenue: Total (Aviation, in \$1,000)	'15 FQ4		\$206,071	\$237,346		\$958,807	\$912,39
	Expenses : Total Operating Expenses (Aviation, in \$1,000)	'15 FQ4		\$243,661	\$237,346		\$893,239	\$949,38
	Positions: Full-Time Filled (Aviation)	'15 FQ4		1,192	1,256 (1,230 - 1,256)		1,393	1,43 (1,402 - 1,435
	Construction Capital Fund Expenditures	'16 FQ1		\$10,146	\$18,465		\$10,146	\$18,46
	Terminal Optimization Program(TOP)	'16 FQ1		22,436	37,769		22,436	37,76
*	3.0 Internal							
*	Maintain a safe working environment (MDAD)							_
	MDAD Job Related Injury/Illness Incidents	Dec '15		2	4		12	1

# Scorecard - Miami-Dade Aviation Department (MDAD Primary)

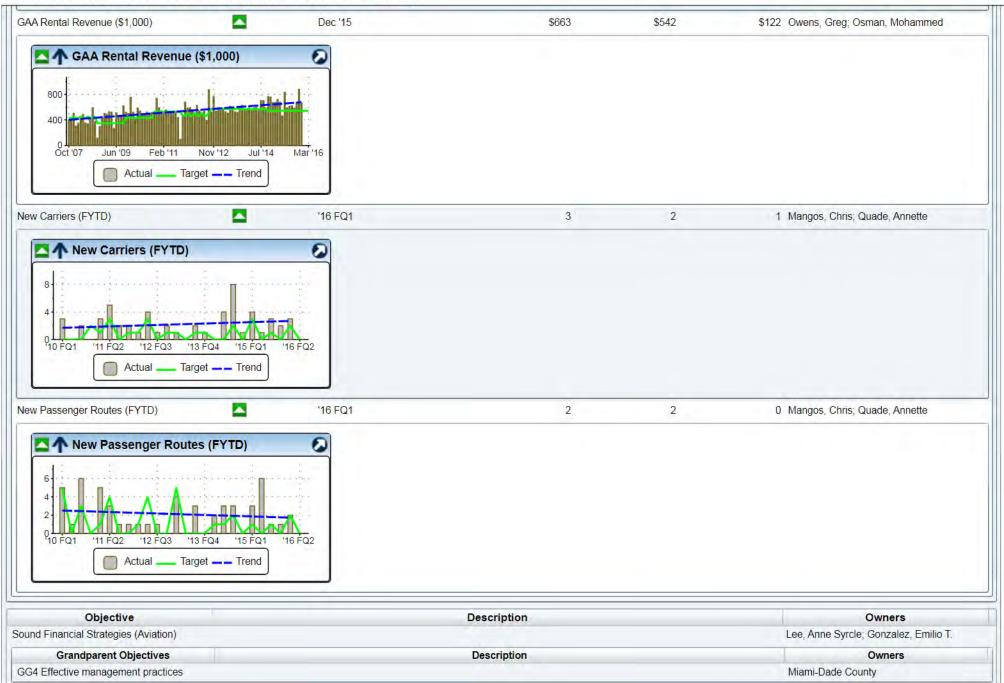
* 4	4.0 Learning and Growth					
Ψ.	Comply with FAA requirement (MDAD)					
	Compliance with annual FAA Report - By the month of May	2015 FY	4	2	4	2
*	Comply with AOA Recertification Requirements (MDAD)					
	Conduct AOA Certification Driving Training (# of students)	Dec '15	582	585	n/a	n/a
* 3	5.0 Sustainability					
¥.	Sustainability (Aviation)					
	ISO 14001 Certifications	Dec '15	44	24	n/a	n/a
	Recycle 300 Tons of Cardboard (% progress)	'16 FQ1	25%	25%	10%	10%

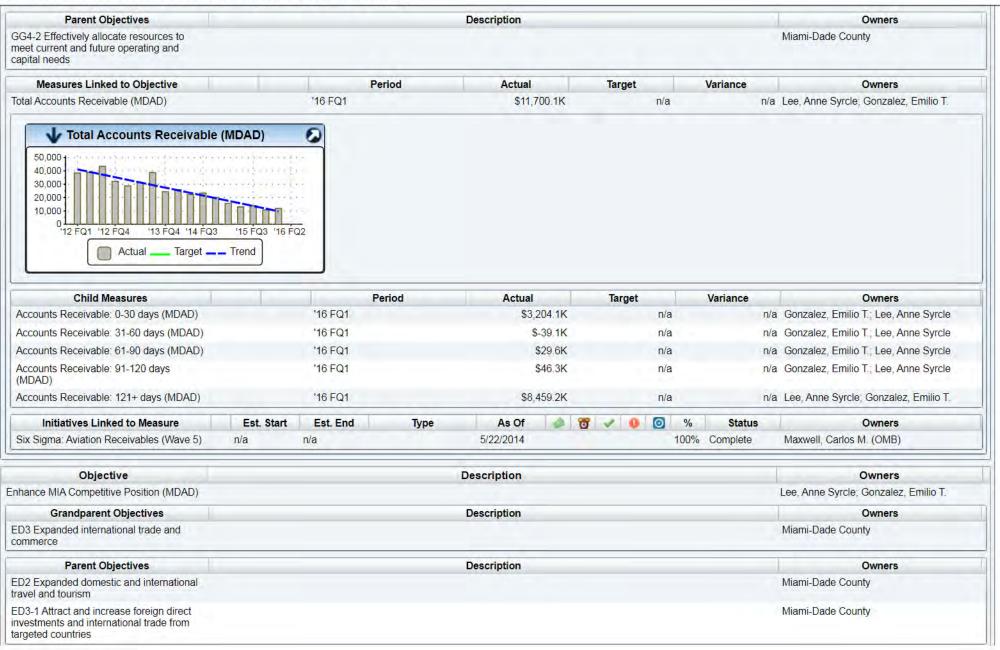


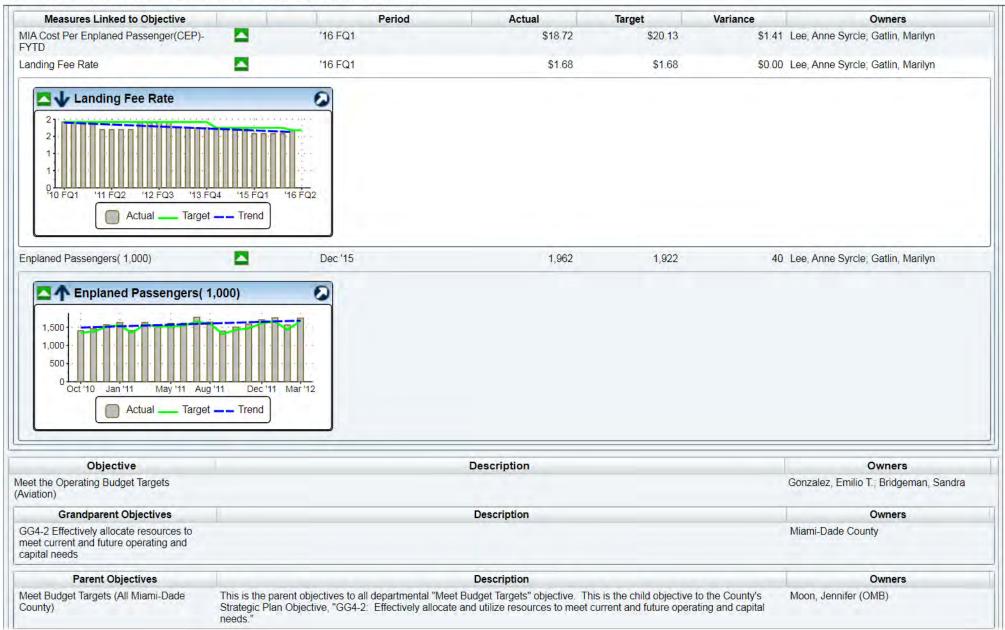
Child Measures		Period	Actual	Target	Variance	Owners	
MIA Customer Survey Ratings- Meeter/ Greeter		2015 FY	4.01	0.00	4.01	Exposito, Alina	
MIA Customer Survey Ratings - International Pass.		2015 FY	4.20	0.00	4.20	Exposito, Alina	
MIA Customer Survey Ratings - Departing Passengers		2015 FY	3.95	4.00	-0.05	Exposito, Alina	
Objective			Description			Owners	
Provide a secure environment at the airports (MDAD)						Stover, Lauren; Pyatt, Ken	
Grandparent Objectives			Description			Owners	
PS1 Reduced Crime						Miami-Dade County	
TP2 Safe and customer-friendly transportation system						Miami-Dade County	
Parent Objectives			Description			Owners	
PS1-1 Reduce Crimes of Public Concern						Miami-Dade County	
TP2-4 Ensure security at airports, seaport and on public transit						Miami-Dade County	
Measures Linked to Objective		Period	Actual	Target	Variance	Owners	
Average number of Overall Crimes at MIA*		Dec '15	72	70	-2	Stover, Lauren; Herrera, Doris	
2.0 Financial							
Objective			Description			Owners	
Enhance MDAD revenue	Pyatt, Ken; Owens, Greg						
Grandparent Objectives			Owners				
GG4 Effective management practices						Miami-Dade County	
Parent Objectives			Description			Owners	
GG4-2 Effectively allocate resources to						Miami-Dade County	

GG4-2 Effectively allocate resources to meet current and future operating and capital needs









Measures Linked to Objective	-		Period	Actual	Target	Variance	Owners
Revenue: Total (Aviation, in \$1,000)		'15 FQ4		\$206,071	\$237,346	\$-31,275	Lee, Anne Syrcle; Gatlin, Marilyn
Child Measures			Period	Actual	Target	Variance	Owners
Revenue: Carryover (Aviation)		'15 FQ4		\$0K	\$18,238K	\$-18,238K	Lee, Anne Syrcle; Gatlin, Marilyn
Revenue: Proprietary (Aviation)		'15 FQ4		\$206,071K	\$219,108K	\$-13,037K	Lee, Anne Syrcle; Gatlin, Marilyn
Revenue: Federal (Aviation)		'15 FQ4		\$0K	\$0K	\$0K	Lee, Anne Syrcle; Gatlin, Marilyn
Revenue: General Fund (Aviation)		'15 FQ4		\$0K	\$0K	\$0K	Lee, Anne Syrcle; Gatlin, Marilyn
Revenue: State (Aviation)		'15 FQ4		\$0K	\$0K	\$0K	Lee, Anne Syrcle; Gatlin, Marilyn
Revenue: Interagency/Interdepartmental (Aviation)		'15 FQ4		\$0K	\$0K	\$0K	Lee, Anne Syrcle; Gatlin, Marilyn
Airline Revenue ( \$1,000)		'15 FQ2		\$99,286	\$93,267	\$-6,019	Lee, Anne Syrcle; Gatlin, Marilyn
Commercial Operations Revenue (\$1,000)		'15 FQ2		\$71,926	\$70,922	\$-1,004	Lee, Anne Syrcle; Gatlin, Marilyn
MIA Rental Revenue (\$1,000)		'15 FQ2		\$28,130	\$29,998	\$1,867	Lee, Anne Syrcle; Gatlin, Marilyn
GAA Revenue (\$1,000)		'15 FQ2		\$2,126	\$1,948	\$178	Lee, Anne Syrcle; Gatlin, Marilyn
Other Revenue (\$1,000)		'15 FQ2		\$3,457	\$4,225	\$768	Lee, Anne Syrcle; Gatlin, Marilyn
Expenses : Total Operating Expenses Aviation, in \$1,000)		'15 FQ4		\$243,661	\$237,346	\$-6,315	Lee, Anne Syrcle; Gatlin, Marilyn
Child Measures			Period	Actual	Target	Variance	Owners
Expenditure: Personnel Costs (Aviation)		'15 FQ4		\$27,629K	\$28,543K	\$-914K	Lee, Anne Syrcle; Gatlin, Marilyn
Expenditure: Capital (Aviation)	<b>A</b>	'15 FQ4		\$2,538K	\$3,210K	\$672K	Lee, Anne Syrcle; Gatlin, Marilyn
Expenditure: Other Operating (Aviation)		'15 FQ4		\$38,754K	\$38,656K	\$98K	Lee, Anne Syrcle; Gatlin, Marilyn
Expenditure: Charges for County Services (Aviation)		'15 FQ4		\$41,984K	\$21,774K	\$20,210K	Lee, Anne Syrcle; Gatlin, Marilyn
Expenditure: Contractual Services (Aviation)		'15 FQ4		\$26,457K	\$22,308K	\$4,149K	Lee, Anne Syrcle; Gatlin, Marilyn
Expenditure: Court Costs (Aviation)	-	'15 FQ4		\$0K	\$0K	\$0K	Lee, Anne Syrcle; Gatlin, Marilyn
Expenditure: Debt Service (Aviation)		'15 FQ4		\$0K	\$0K	\$0K	Lee, Anne Syrcle; Gatlin, Marilyn
Expenditure: Depreciation, Amortization, Depletion (Aviation)		'15 FQ4		\$0K	\$0K	\$0K	Lee, Anne Syrcle; Gatlin, Marilyn
Expenditure: Distribution of Funds in Trust (Aviation)		'15 FQ4		\$0K	\$0K	\$0K	Lee, Anne Syrcle; Gatlin, Marilyn
Expenditure: Grants to Outside Organizations (Aviation)		'15 FQ4		\$0K	\$0K	\$0K	Lee, Anne Syrcle; Gatlin, Marilyn
Expenditure: Intradepartmental Transfers (Aviation)		'15 FQ4		\$0K	\$0K	\$0K	Lee, Anne Syrcle; Gatlin, Marilyn
Expenditure: Reserves (Aviation)		'15 FQ4		\$0K	\$19,465K	\$-19,465K	Lee, Anne Syrcle; Gatlin, Marilyn
Expenditure: Transfers Out (Aviation)		'15 FQ4		\$106,299K	\$103,390K	\$2,909K	Lee, Anne Syrcle; Gatlin, Marilyn
Positions: Full-Time Filled (Aviation)		'15 FQ4		1,192	1,256 (1,230 - 1,256)	-38	Lee, Anne Syrcle; Gatlin, Marilyn
Construction Capital Fund Expenditures		'16 FQ1		\$10,146	\$18,465	\$8,319	Lee, Anne Syrcle; Gatlin, Marilyn

erminal Optimization Program(TOP)	'16 FQ1	22,436	37,769	15,334 Gatlin, Marilyn
S0,000         Ferminal Optimization Program           50,000         40,000           30,000         20,000           10,000         16 FQ1           '16 FQ1         '16 FQ1				
		Description		Owners
0 Internal Objective aintain a safe working environment IDAD)		Description		Owners Jimenez, Barbara S.; Pyatt, Ken
Objective aintain a safe working environment		Description Description		
Objective aintain a safe working environment IDAD)				Jimenez, Barbara S., Pyatt, Ken
Objective aintain a safe working environment IDAD) Grandparent Objectives GG5 Goods, services and assets that				Jimenez, Barbara S.; Pyatt, Ken Owners
Objective aintain a safe working environment IDAD) Grandparent Objectives GG5 Goods, services and assets that upport County operations		Description		Jimenez, Barbara S.; Pyatt, Ken Owners Miami-Dade County
Objective         aintain a safe working environment         IDAD)         Grandparent Objectives         GG5 Goods, services and assets that         upport County operations         Parent Objectives         GG5-2 Provide well maintained, accessible	Period	Description	Target	Jimenez, Barbara S.; Pyatt, Ken Owners Miami-Dade County Owners Owners

## 4.0 Learning and Growth

Objective			Owners				
Comply with FAA requirement (MDAD)							Craven, Lonny; Agostino, Daniel J.
Grandparent Objectives			Description				Owners
GG4 Effective management practices							Miami-Dade County
Parent Objectives			Owners				
GG4-1 Provide sound financial and risk management							Miami-Dade County
Measures Linked to Objective		Period	Actual	Target		Variance	Owners
Compliance with annual FAA Report - By the month of May	20	015 FY	4		2	á	2 Craven, Lonny; Cruz, Raul (PWWM)
Objective			Description			-	Owners
Comply with AOA Recertification Requirements (MDAD)							Craven, Lonny; Agostino, Daniel J.

Grandparent Objectives			Description			Owners
GG4 Effective management practices					Mi	ami-Dade County
Parent Objectives			Description		1	Owners
GG4-1 Provide sound financial and risk management					Mi	ami-Dade County
Measures Linked to Objective	La la	Period	Actual	Target	Variance	Owners
Conduct AOA Certification Driving Training (# of students)		Dec '15	582	585	-3 Cn	aven, Lonny; Cruz, Raul (PWWM)
5.0 Sustainability						
Objective			Description			Owners
Sustainability (Aviation)	Departmental susta	ainability initiatives and actions.			Ba	zzani, Manuel (Aviation); Leal, Gustavo
Grandparent Objectives			Description			Owners
GG6 Green government					Mi	ami-Dade County
Parent Objectives			Description		11	Owners
GG6-1 Reduce County government's greenhouse gas emissions and resource consumption					Mi	ami-Dade County
Measures Linked to Objective	T	Period	Actual	Target	Variance	Owners
ISO 14001 Certifications		Jan '16	48	32	16 Le	al, Gustavo; Bazzani, Manuel (Aviation
	0'13 Jan'15 A Trend	pr'16 '16 FQ1	25%	25%	0% Ba	zzani, Manuel (Aviation); Leal, Gustavo
Recycle 300 Tons of Car 120 40 0 10 FQ1 11 FQ2 12 FQ3 13 F Actual Target	Q4 '15 FQ1 '16 F					
1/2016 2:13:08 PM						