Information

Name: Animal Services

Description: n/a

Domain: Animal Services

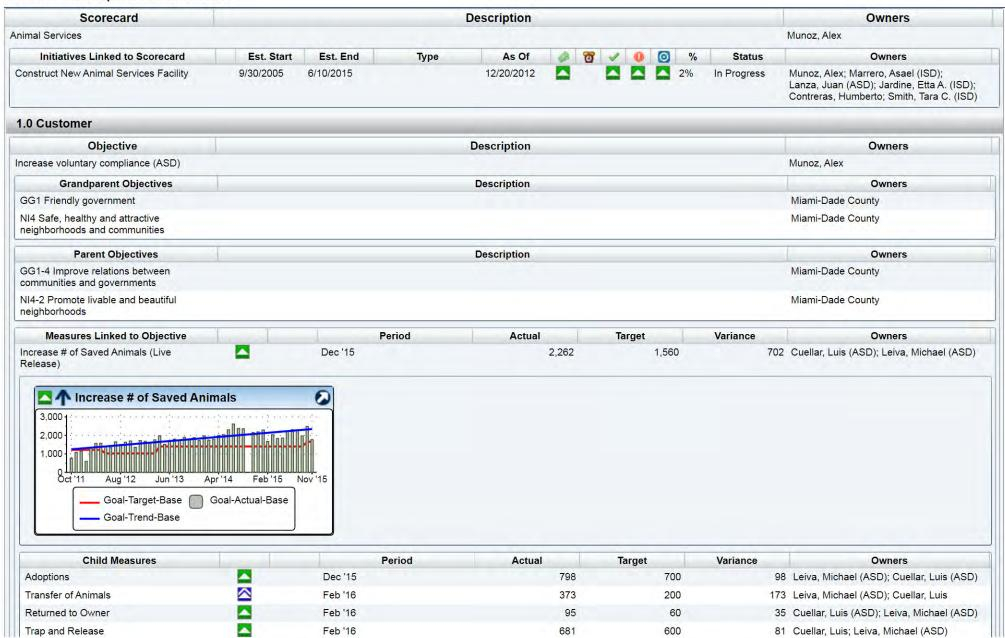
ails											
		As Of		Actual	Target		FYTD Actual	FYTD Target			
v.	1.0 Customer										
v	Increase voluntary compliance (ASD)										
	Increase # of Saved Animals (Live Release)	Dec '15		2,262	1,560		6,511	4,88			
	Save Rate Calendar Year	2015		90	90		n/a	n			
				(26,230/29,136)							
	Shelter Intake	Dec '15		2,340	2,300		7,063	6,9			
	Save Rate Monthly	Dec '15		92 %	85 %		92 %	85			
				(2,446/2,649)			(6,864/7,448)				
	Adoptions	Dec '15	_	798	700	_	2,246	2,1			
	Returned to Owner	Feb '16		95	60		583	3			
	Rescue	Feb '16	_	301	224		1,675	1,1			
	Transport	Feb '16		36	50		248	2			
	Trap and Release	Feb '16		681	600		4,093	3,2			
	Fostered Pets With Positive Outcome	Dec '15		227	130		539	3			
	Events	'16 Q1		150	120		n/a	1			
	Volunteer Hours	Dec '15		851 Hours	850 Hours		3,873 Hours	3,050 Hou			
	Increase # of dogs licensed in Miami-Dade County	'16 FQ2		60,604	45,000		102,958	90,0			
	Spay/Neuter surgeries conducted by ASD TOTAL	Mar '16		1,916	1,000		11,023	6,0			
	# of Rabies vaccines administered by ASD Clinic (Pets)	'16 FQ1		6,301	6,250		22,761	26,0			
	Microchips Administered by ASD	'16 FQ1		413	380		413	3			
Y	2.0 Financial										
v	Meet Budget Targets (Animal Services)										
	Expenditures - Total (Animal Services)	'16 FQ2		\$4,651	\$4,396		\$9,241	\$8,7			
	Revenue: Total (Animal Services)	'16 FQ2		\$2,154K	n/a		\$4,527K				
	Positions: Full-Time Filled (ASD)	'16 FQ2		145	154 (140 - 154)		n/a				
	Planned necessary resources to meet current and future operating and capital needs (ASD)										
Ÿ.	3.0 Internal										
v	Number of Investigations Responded to. (ASD)										
	Number cruelty investigations responded to	Mar '16		232	250		n/a	r			
	Number pit bull investigations responded to	Mar '16		8	10		n/a	r			
	Number dangerous dog investigations responded to	Mar '16	_	32	30		n/a	1/1			
	Number of Breeder/Pet Store investigations	Mar '16	$\overline{}$	19	20		n/a				
	Number of Investigations Responded to	Mar '16		378	400		n/a	r			
	Number of Overdue Investigations Responded to	Mar '16		1	5		n/a	ŕ			
*	Consistent interpretation and application of enforcement practices (ASD)	TO THE STATE OF TH					7.2				
	Citations	Mar '16	_	1,558	1,270		n/a	r			
	Citation Error Rate	Mar '16	_	0.49%	2.00%		0.49%	2.00			

5/17/2016 1:56:45 PM Page: 1

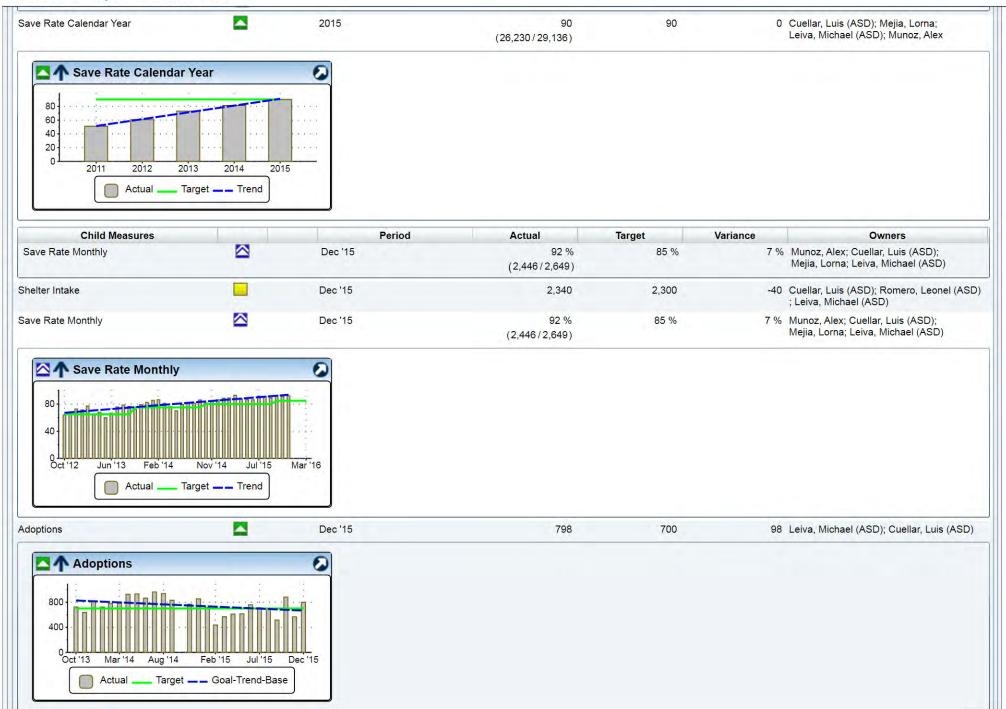
Scorecard - Animal Services

*	Respond quickly to service calls to promote safe and livable communities (ASD)							
	Dead Animal Pickup - Average Response Time (ServiceStat)	Mar '16		0.80Days (408.80/511.00)	1.00Days		1.27Days (3,165.30/2,488.00)	1.00Days
	Dead Animal Pickup - Total Closed Per Month (ServiceStat)	Mar '16		511	400		2,488	2,400
	Dead Animal Pickup - Total Monthly Count (ServiceStat)	Mar '16	_	527	400		2,572	2,40
	Stray Animal Pickup - Total Closed per Month (ServiceStat)	Mar '16		165	400		1,224	2,400
	Stray Animal Pickup - Average Response Time (ServiceStat)	Mar '16		2.59Days (428.00 / 165.00)	2.00Days		2.97Days (4,466.80 / 1,503.00)	2.00Day
	Injured Animal - Total Monthly Count (ServiceStat)	Mar '16	_	312	300		n/a	n/
	Injured Animal - Total Closed per Month (ServiceStat)	Mar '16		311	300		n/a	n/
	Animal Bite to Person - Total Closed per Month (ServiceStat)	Mar '16		113	95		n/a	n/
	Animal Bite to Person - Total per Month (ServiceStat)	Mar '16		142	120	_	818	72
	Police Assist - Monthly Total (Service Stat)	Mar '16		189	160		n/a	n/
Ψ.	Animal Bite to Person - Average Response time (Servicestat)	Mar '16		4.0	3.0		n/a	n/
	Initiative Name Ty	pe As Of	Status	Ø 8 ✓	0 0	%	Owners	
	Six Sigma: Animal Bite Response (Wave 5)	5/22/2014	Complet	te		100%	Maxwell, Carlos M. (OMB)	
	Police Assist - Average Response Time (Service Stat)	Mar '16		0	1		n/a	n/
w	Green Projects (ASD)							
	Fuel Consumption (Gallons)	Dec '15	_	3,155	4,000		n/a	n/
	Electricity Usage (kw)	Dec '15		74,280	n/a		n/a	n/
	Paper Recycling (Gallons)	Dec '15		0	n/a		n/a	n/
	Corrugated cardboard recycling (Lbs)	Dec '15		0	n/a		n/a	n
7	ASD Licensing account performance							
	Customer Accounts	Mar '16		5,267	2,000	-	n/a	n.
	Total Rabies and Tags Processed	Mar '16		18,474	n/a	1	n/a	n
	4.0 Learning and Growth							

5/17/2016 1:56:47 PM Page: 2



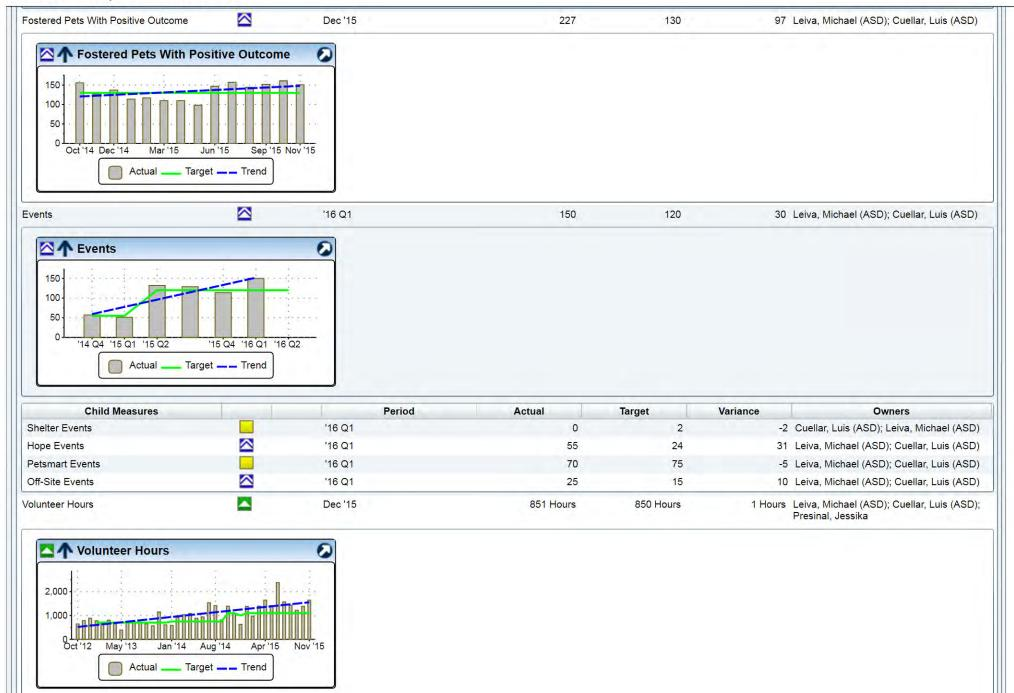
5/17/2016 1:59:28 PM Page: 1



5/17/2016 1:59:33 PM Page: 2

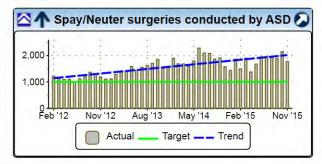
			Period	Actual	Target	Variance	Owners
PetCo Adoption		Feb '16		67	100	-33	B Leiva, Michael (ASD); Cuellar, Luis (ASD)
Petsmart Adoptions		Feb '16		21	n/a	n/a	Leiva, Michael (ASD); Cuellar, Luis (ASD)
HOPE Adoptions		Feb '16		31	15	16	Leiva, Michael (ASD); Cuellar, Luis (ASD)
Shelter Adoptions		Dec '15		591	400	191	Cuellar, Luis (ASD); Leiva, Michael (ASD)
Off-Site Adoptions		Feb '16		2	7	-5	Leiva, Michael (ASD); Cuellar, Luis (ASD)
Returned to Owner		Feb '16		95	60	35	Cuellar, Luis (ASD); Leiva, Michael (ASD)
Child Measures			Period	Actual	Target	Variance	Owners
RTO Field		Apr '16		32	n/a	n/a	Leiva, Michael (ASD); Cuellar, Luis; Labrada, Kathleen R. (ASD); Gallagher, Sean S. (ASD)
RTO Shelter		Dec '15		98	n/a	n/a	a Cuellar, Luis; Leiva, Michael (ASD)
Rescue	_	Feb '16		301	224	77	Cuellar, Luis (ASD); Leiva, Michael (ASD)
Fransport		Feb '16		36	50	-14	Leiva, Michael (ASD); Cuellar, Luis (ASD)
400 300 200 100	100 An	<u> </u>					
400 300 200 100		Apr 16					
400 300 200 100 Jun '12 Mar '13 Dec '13 O	oct '14 Jul '15			681	600	81	Cuellar, Luis; Leiva, Michael (ASD)
400 300 200 100	et — Trend	Apr '16		681	600	81	Cuellar, Luis; Leiva, Michael (ASD)

5/17/2016 1:59:41 PM Page: 3



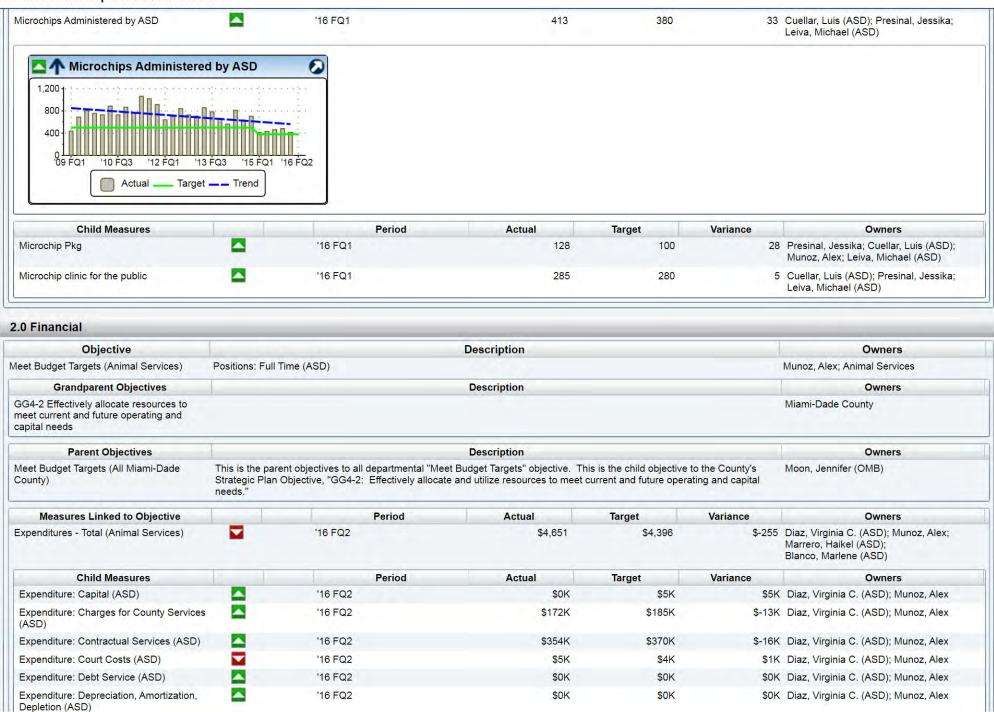
5/17/2016 1:59:51 PM Page: 4

Increase # of dogs licensed in Miami-Dade County	'16 FQ2	60,604	45,000	15,604 Blanco, Marlene (ASD); Marrero, Haikel (ASD)
Spay/Neuter surgeries conducted by ASD TOTAL	Apr '16	1,705	1,000	705 Labrada, Kathleen R. (ASD)



Child Measures			Period	Actual	Target	Variance	Owners
TNR Surgeries Conducted by ASD		Apr '16		685	800	-115	Labrada, Kathleen R. (ASD)
Public S/N Surgeries		Apr '16		427	n/a (150 - 200)	n/a	Labrada, Kathleen R. (ASD)
Spay/Neuter surgeries conducts by ASD for Dogs (Event Related)		Apr '16		11	100	-89	Labrada, Kathleen R. (ASD)
Spay/Neuter surgeries conducts by ASD or dogs (inhouse)		Apr '16		479	100	379	Labrada, Kathleen R. (ASD)
Spay/Neuter surgeries conducts by ASD or dogs (MAC)		Apr '16		141	100	41	Labrada, Kathleen R. (ASD)
Spay/Neuter surgeries conducts by ASD or cats (inhouse)		Apr '16		103	n/a	n/a	Labrada, Kathleen R. (ASD)
Spay/Neuter surgeries conducts by ASD for cats (MAC)		Apr '16		82	80	2	Labrada, Kathleen R. (ASD)
Spay/Neuter surgeries conducts by ASD for Cat (Event Related)		Apr '16		0	15	-15	Labrada, Kathleen R. (ASD)
of Rabies vaccines administered by ASD linic (Pets)	_	'16 FQ1		6,301	6,250	51	Cuellar, Luis (ASD); Presinal, Jessika; Leiva, Michael (ASD)
Child Measures			Period	Actual	Target	Variance	Owners
Regular Rabies Vaccination Pkg		'16 FQ1		1,482	n/a	n/a	Presinal, Jessika; Leiva, Michael (ASD Cuellar, Luis (ASD)
Feline Rabies Vaccination Pkg		'16 FQ1		197	190	7	Leiva, Michael (ASD); Presinal, Jessika Cuellar, Luis (ASD)
ow-Income Rabies Vaccination Pkg		'16 FQ1		1,495	1,500	-5	Cuellar, Luis (ASD); Presinal, Jessika; Leiva, Michael (ASD)
ow-Income Rabies Vaccination (No Pkg)		'16 FQ1		1,146	n/a	n/a	Cuellar, Luis (ASD); Presinal, Jessika; Leiva, Michael (ASD)
Regular Rabies Vaccination		'16 FQ1		1,981	2,000	-19	Presinal, Jessika; Cuellar, Luis (ASD); Leiva, Michael (ASD)

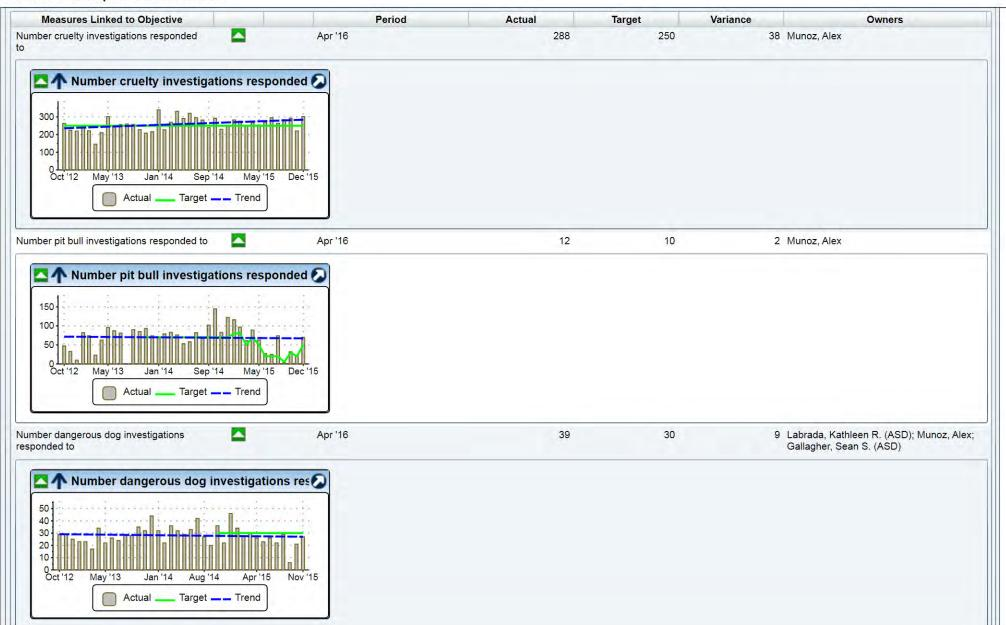
5/17/2016 2:00:02 PM Page: 5



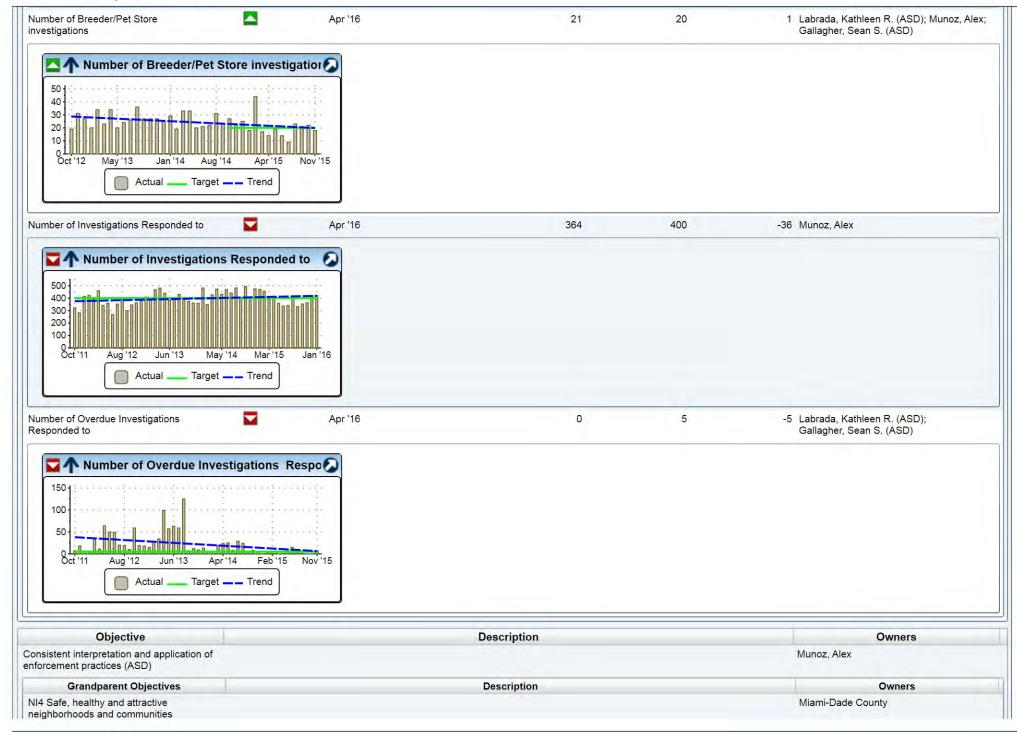
5/17/2016 2:00:12 PM Page: 6

Isiness Pian Report - Animai Servic	C 3						
Expenditure: Distribution of Funds in Trust (ASD)		'16 FQ1		\$36K	\$0K	\$36K	Diaz, Virginia C. (ASD); Munoz, Alex
Expenditure: Grants to Outside Organizations (ASD)		'16 FQ2		\$166K	\$150K	\$16K	Diaz, Virginia C. (ASD); Munoz, Alex
Expenditure: Intradepartmental Transfers (ASD)		'16 FQ2		\$0K	\$0K	\$0K	Diaz, Virginia C. (ASD); Munoz, Alex
Expenditure: Other Operating (ASD)		'16 FQ2		\$1,171K	\$836K	\$335K	Diaz, Virginia C. (ASD); Munoz, Alex
Expenditure: Personnel Costs (ASD)	_	'16 FQ2		\$2,783K	\$2,846K	\$-63K	Diaz, Virginia C. (ASD); Munoz, Alex
Expenditure: Reserves (ASD)		'16 FQ2		\$0K	\$0K	\$0K	Diaz, Virginia C. (ASD); Munoz, Alex
Expenditure: Transfers Out (ASD)		'16 FQ2		\$0K	\$0K	\$0K	Diaz, Virginia C. (ASD); Munoz, Alex
Revenue: Total (Animal Services)		'16 FQ2		\$2,154K	n/a	n/a	Diaz, Virginia C. (ASD); Munoz, Alex; Marrero, Haikel (ASD); Blanco, Marlene (ASD)
Child Measures			Period	Actual	Target	Variance	Owners
Revenue: Carryover (ASD)		'16 FQ2		\$0K	n/a	n/a	Munoz, Alex
Revenue: General Fund (ASD)	_	'16 FQ2		\$0K	\$319K	\$319K	Munoz, Alex
Revenue: Proprietary (ASD)		'16 FQ2		\$2,139K	\$2,019K	\$120K	Diaz, Virginia C. (ASD); Munoz, Alex
Revenue: State (ASD)		'16 FQ2		\$0K	n/a	n/a	Diaz, Virginia C. (ASD); Munoz, Alex
Revenue: Federal (ASD)		'16 FQ2		\$0K	n/a	n/a	Munoz, Alex
Revenue: Interagency/Intradepartmental (ASD)		'16 FQ2		\$15K	\$36K	\$-21K	Diaz, Virginia C. (ASD); Munoz, Alex
Revenue: CW Gen Fund - FY 04-05 to FY 06-07 (Non Rolling)		'13 FQ3		\$0	n/a	n/a	Munoz, Alex; Marrero, Haikel (ASD)
Positions: Full-Time Filled (ASD)		'16 FQ2		145	154 (140 - 154)	-9	Diaz, Virginia C. (ASD); Munoz, Alex; Blanco, Marlene (ASD); Marrero, Haikel (ASD)
Objective				Description			Owners
Planned necessary resources to meet urrent and future operating and capital eeds (ASD)							Diaz, Virginia C. (ASD); Munoz, Alex
Grandparent Objectives				Description			Owners
GG4 Effective management practices				75-5846500			Miami-Dade County
Parent Objectives				Description			Owners
GG4-2 Effectively allocate resources to meet current and future operating and capital needs							Miami-Dade County
3.0 Internal							
Objective				Description			Owners
Number of Investigations Responded to. ASD)							Labrada, Kathleen R. (ASD); Munoz, Ale

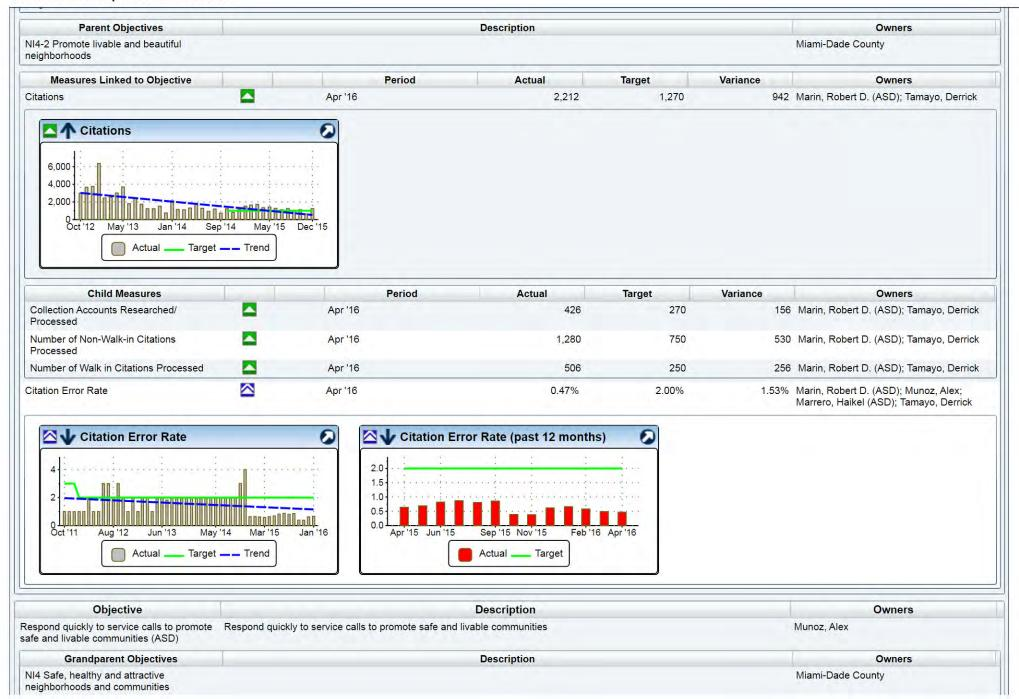
5/17/2016 2:00:22 PM Page: 7



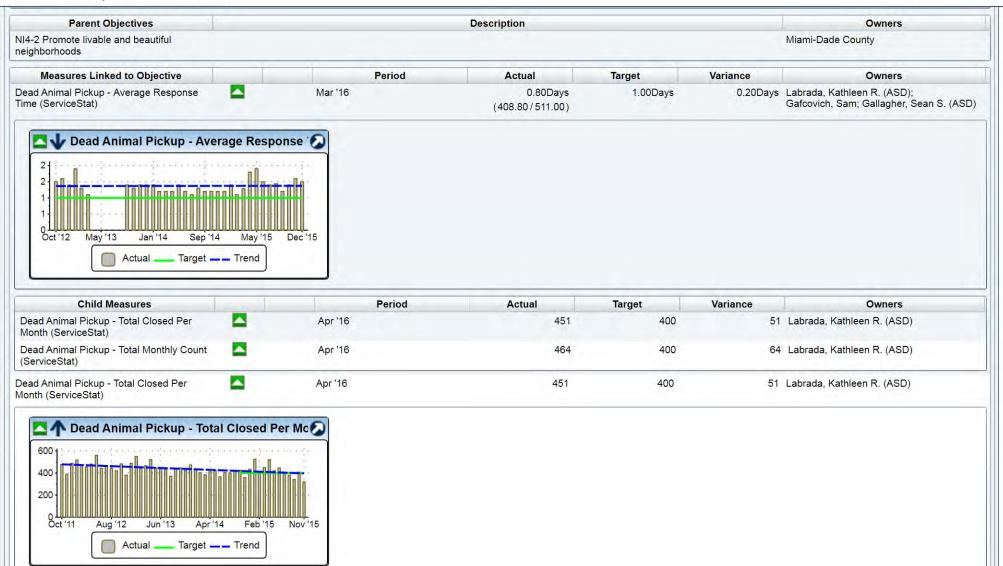
5/17/2016 2:00:34 PM Page: 8



5/17/2016 2:00:45 PM



5/17/2016 2:00:56 PM Page: 10



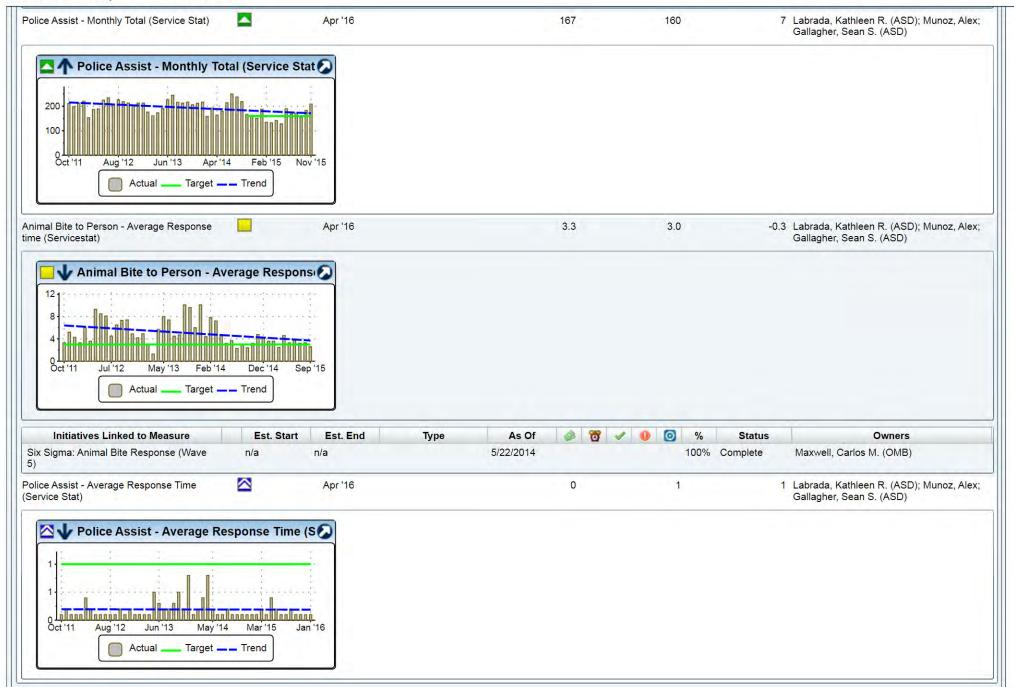
5/17/2016 2:01:06 PM Page: 11



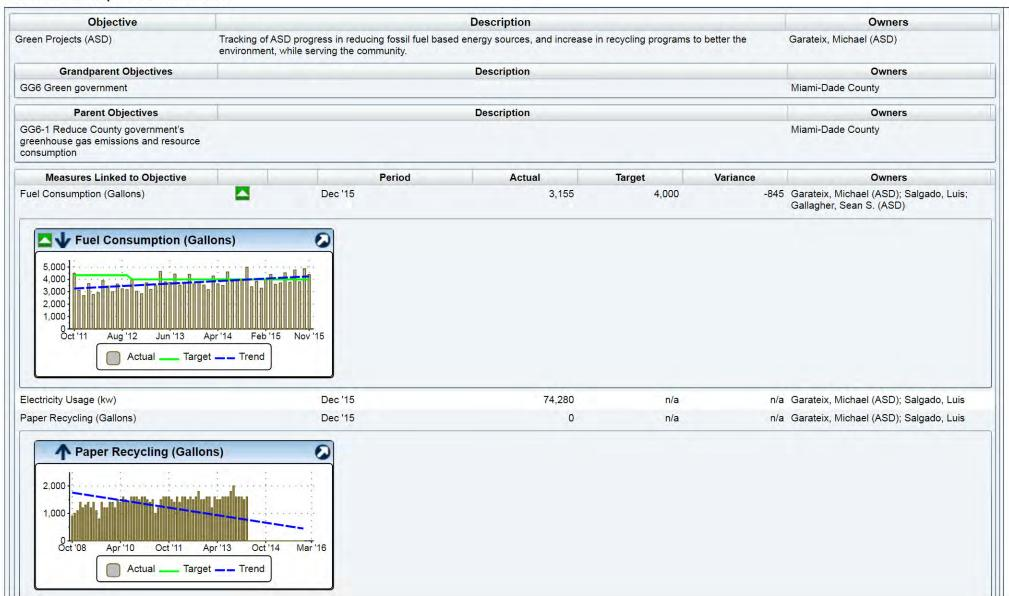
5/17/2016 2:01:17 PM Page: 12



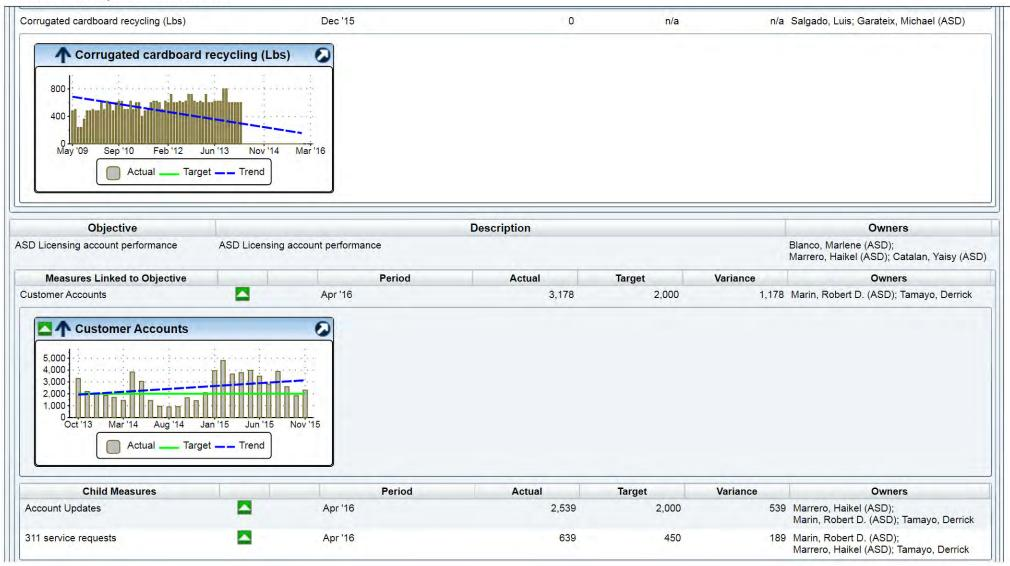
5/17/2016 2:01:29 PM Page: 13



5/17/2016 2:01:39 PM Page: 14



5/17/2016 2:01:50 PM Page: 15



5/17/2016 2:02:00 PM Page: 16



4.0 Learning and Growth

5/17/2016 2:02:12 PM Page: 17