SMALL BUSINESS ENTERPRISE ARCHITECTURE AND ENGINEERING ADVISORY BOARD MEETING

May 31, 2023



Internal Services Department Small Business Development

111 NW 1 Street, 19th Floor Miami, Florida 33128 T 305-375-3111 F 305-375-3160

Miami-Dade County Small Business Enterprise – Architecture and Engineering Advisory Board Meeting

Wednesday, May 31, 2023 10:30 a.m. to 12:00 p.m. - Virtual Meeting -Zoom URL: https://miamidade.live/SBE-AEAdvisoryBoard

Webinar ID: 958 1106 2618

AGENDA

- I. Welcome/Introductions (15 min)
- II. Old Business (5 min)
 - **a.** Approval of January 25, 2023 Meeting Minutes
- III. SBD Section Reports (30 min)
 - **a.** SBE-A&E Business Outreach and Education Report Lawanda Wright-Robinson (SBD Section Chief)
 - **b.** SBE-A&E Certification Report Jeanise Cummings-Labossiere (SBD Section Chief)
 - c. SBE-A&E Utilization Report–Rossi Siewnarine (SBD Section Chief)
- IV. Report (5 min)
 - **a.** Jackson Health System- Kenneth Robertson (JHS)
- V. New Business (20 min)
 - a. A&E Taskforce Update ISD/Strategic Procurement Division Pablo Valin
 - b. Collective Advisory Board
 - c. A&E Multiplier
- VI. Future agenda Items (5 min)
- VII. Reasonable opportunity for the public to be heard before County Boards (Sec. 2-11.39.3) (5 min)

 Delivering Excellence Every Day

VIII. Adjournment (5 min)

NEXT BOARD MEETING: July 26, 2023

TABLE OF CONTENTS

AGENDA

January 25, 2023, Meeting Minutes	1
SBE A&E Business Outreach and Education	2
SBE A&E Certification Report	3
SBE A&E Utilization Report	4
Jackson Health System Report	5

January 25, 2023, Meeting Minutes

Miami-Dade County Small Business Enterprise – Architecture and Engineering

Advisory Board Meeting

January 25, 2023, Meeting Minutes

Start: 10:36 AM Appointed: 6 Stop: 12:39 AM Quorum: 4

(E)=Excused **(U)** = Unexcused

Members Present (4)	Members Absent (2)
Juan A. Crespi (Chairman)	Renee Webley (U)
Ivette O. Argudin	Deborah Swain (E)
Brett Moss	
Berrin Tansel	

Staff present & online: Rossi Siewnarine (SBD Section Chief), Jeanise Cummings-Labossiere (SBD Section Chief), Lawanda Wright-Robinson (SBD Section Chief), Laurie Johnson (SBD Section Chief), Michou Jean (SBD Section Manager), Carlos Ansuarez (SBD Section Manager), Roberto Tirado (SBD), Courtney Anderson (SBD), Jacob Mills (SBD), Luis Martinez (SBD), Katrine Abreu (SBD).

I. Welcome/Introductions:

i. Chairman Juan A. Crespi called the Architecture and Engineering (A&E) Advisory Board meeting to order at 10:36 AM. Advisory Board members & SBD staff introduced themselves.

II. Old Business

a. Approval of November 30, 2022, Meeting Minutes

- i. Brett Moss motioned to approve the minutes; Ivette Argudin seconded the motion (Approved 4-0).
- ii. Ms. Jean asked the Board if they would like to continuously add the mission statement to agenda packets. The board advised that they would like to keep it in the agenda until all items are accomplished.
- iii. The board added that they would like to monitor the progress of the items listed in the Mission Statement.

b. Approval of 2023 Meeting Dates

i. Brett Moss motioned to approve the 2023 meeting dates; Berrin Tansel seconded the motion (Approved 4-0).

III. SBD Section Reports

a. SBE-A&E Business Outreach and Education Report- Lawanda Wright-Robinson (SBD Section Chief)

- i. Lawanda Wright-Robinson presented the report for the period of November 1, 2022, to November 30, 2022. There were no questions regarding the report.
- ii. Ms. Wright-Robinson advised board of all upcoming outreach events. She also mentioned that if the board knows of any upcoming events, SBD

Miami-Dade County

Small Business Enterprise - Architecture and Engineering

Advisory Board Meeting

January 25, 2023, Meeting Minutes

- would love to partner with other organizations outside of the County and would be open to the invite.
- iii. Michou Jean updated the board members with the new reporting periods. This will provide firms with more time to get the information needed for their report. This meeting only reported one month (November 2022). After this meeting, the reporting period will become two months (December 2022 and January 2023). This will allow staff to gather reports and sent the agendas out to the boards in timely manner. Final agenda's will now be sent at least 2 weeks in advance.

SBE- A&E Certification Report - Jeanise Cummings-Labossiere (SBD Section Chief)

- i. Ms. Cummings-Labossiere presented the report for the period of November 1, 2022, to November 30, 2022. Mr. Crespi asked about the number of graduated firms and the reason for graduation. Ms. Cummings-Labissiere advised that during this period there were no firm that graduated and no firms denied but in future if there are firms that graduate, the requested information will be provided.
- ii. Mr. Moss questioned if there was a way that all graduating firms could be surveyed prior to graduation. Ms. Laurie Johnson stated that years ago, SBD use to survey firms when they choose not to be certified anymore or if they graduated. Mr. Moss added that a Survey would be critical to know what the emphasize was to putting them in the position to graduate.

c. SBE-A&E – A&E Utilization Report– Rossi Siewnarine SBD (SBD Section Chief)

- i. Mr. Siewnarine presented the report for the period of November 1, 2022, to November 30, 2022.
- ii. Mr. Siewnarine will provide raw data for the report in the next meeting.
- iii. Mr. Crespi added that the focus is to separate architecture from engineering. In reference to how reports are submitted, the current systems cannot report revenue based on technical categories. They are entered based on architectural and engineering services.
- iv. Mr. Hartfield stated that the system is not designed to break down the technical categories. In addition, the section of the code does not speak to breaking out A&E. This modification would require a Legislative change.
 - v. Mr. Crespi stated that an immediate suggestion is when SBD is meeting with departments for participation, they should be able to advise that they noticed that there is a lack of work being given to these specific categories, and emphasizing the importance of giving work to all categories.

Miami-Dade County

Small Business Enterprise - Architecture and Engineering

Advisory Board Meeting

January 25, 2023, Meeting Minutes

vi. Ms. Johnson advised that they would take all comments into consideration and work with the A&E unit to look at avenues on how SBD can approve across the board.

IV. Report

a. Jackson Health System Report - Kenneth Robertson (JHS)

- i. Mr. Robertson presented the report for November 1, 2022, until November 30, 2022. For this reporting period they awarded 2 projects to SBE primes resulting in 100% SBE participation.
- ii. Mr. Crespi inquired about upcoming projects. Mr. Robertson advised that they are getting ready to post a formal Solicitation to Design Pediatric Outpatient Pavilion. There is a 21% sub-consultant goal.

V. New Business

a. A&E Taskforce Update - Pablo Valin (ISD/ Strategic Procurement Division)

i. Pablo Valin (ISD) provided an update on IO 3-39. They expect the latest draft of I.O. 3-39 to go before the Board of County Commissioners for first reading before the end of February 2023. The sponsoring commissioner is Oliver G Gilbert III.

b. Task Log Discussion

- i. Mr. Hartfield advised the board members of the proposed "Collective Advisory Board". He mentioned that all the SBE Advisory Boards have several issues in common and creating this group would be a beneficial way to address all the concerns across the board.
- ii. He added that commonalities will be discussed and anything that is specific to industry can be isolated. This is the most concrete and forward way to gain a consensus amongst all boards.
- iii. Board members shall submit all recommendations that they would like to address at this meeting to Michou Jean.
- iv. Board members agreed to begin with topics listed on the A&E Mission Statement.

VI. Future agenda Items

i. None

VII. Reasonable opportunity for the public to be heard before County Boards (Sec. 2-11.39.3)

i. Yvette Aleman from FR Aleman advised that the board previously requested for staff to address items regarding the issues that her firm is facing. She advised that she did not get a response to her email, nor any of the other requested items. The last time that she was present she advised that she had

Miami-Dade County Small Business Enterprise - Architecture and Engineering

Advisory Board Meeting

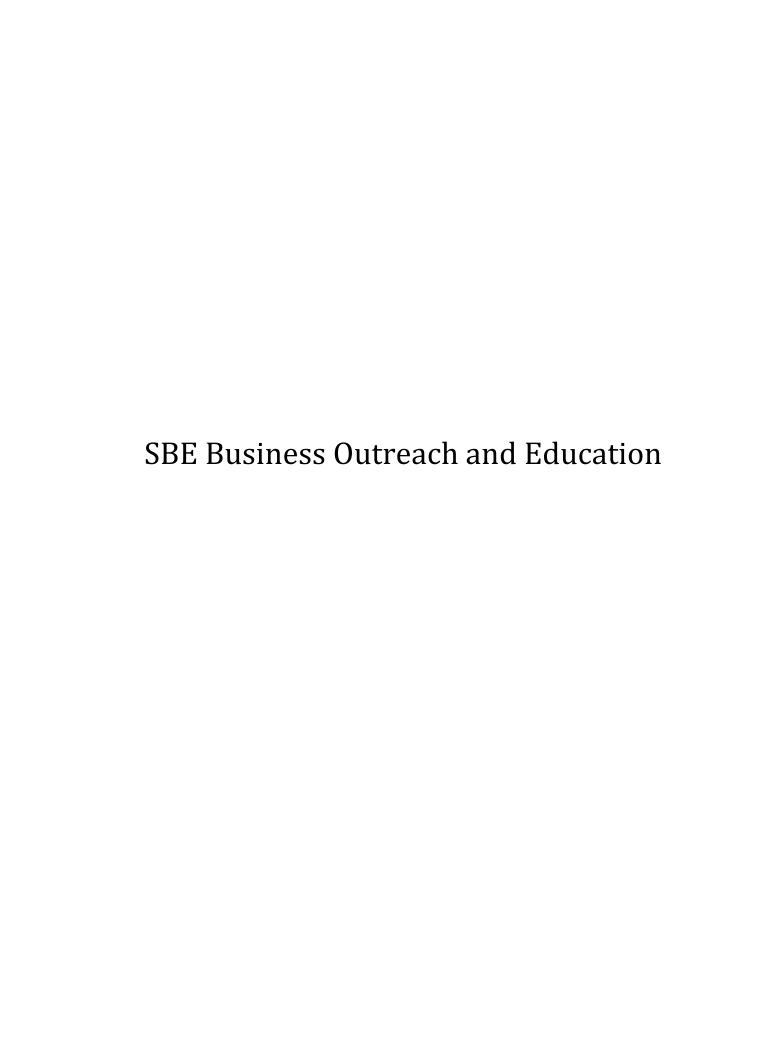
January 25, 2023, Meeting Minutes

not been paid in 4 years. She advised that there is no protection from Miami-Dade County for sub-consultants. Ms. Aleman asked for Small Business to tell The County Commission that she has not been paid.

- ii. Mr. Gary Hartfield stated that he was advised by the County Attorney's office not to speak on this topic. This case went to court, there was a result from court, and now it's being appealed.
- iii. Ms. Johnson stated that once a prime and sub-contractor engage in legal matter, the department have always been advised that the issue is no longer under the preview of Small Business Development to resolve.
- iv. Ms. Aleman reiterated that she only asked Miami-Dade County to help her get paid.

VIII. Adjournment

i. Chairman Juan A. Crespi adjourned the meeting at 12:39 pm.



Internal Services Department Small Business Development (SBD) Small Business Enterprise –Architect & Engineers Business Outreach and Education Section February 1, 2023 to March 31, 2023

		Total for Period	YTD Total
Activity	Assistance Provided to Small Business Enterprise- Architecture & Engineering Program		
1	Certification Assistance	59	90
2	Needs Assessment Meetings (NAMS)	5	8
3	Technical Assistance	93	131
4	Payment Issues	3	3
4.1	Payment Issues Related Dollars	\$31,759	\$31,759
5	Prompt Payment Issues	0	0
5.1	Prompt Payment Related Dollars	0	0
6	Contract Issues (Non-dollar related)	1	1
7	Contact with SBE-Architecture & Engineering Firms (emails highlighting contract opportunities	1,320	3,066

		Total for Period	YTD Total
Activity	Training, Education and Outreach Activities		
1	Small Business Development (sponsored) Workshops and Forums	2	3
1.1	Number of Attendants	48	68
2	Partnership Workshops & Forums	3	6
2.1	Number of Firms (with whom contact was made)	40	115
Activity	Technical Training & Development Workshops		
3	None		
3.1	n/a		



Certification Type: SBE-A&E PERIOD: Feb. 1, 2023 to Mar. 31, 2023

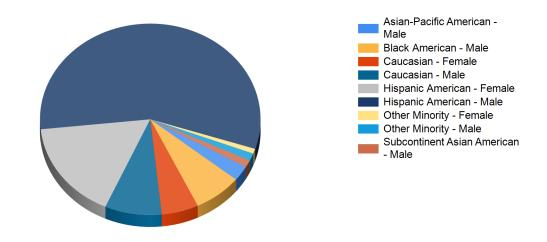
				Total	African				Native				Total
				Amount	American	Caucasian	Hispanic	Asian	American	Other	Female	Male	Amount
	Total Certified SBE-A&E as of 3/31/23			240	17	33	176	9	0	5	55	185	240
			3 year					-		-			
		New	Recert										
	Approved Applications (New &												
1	Recertification)	4	7	11									
2	Graduated			0									
3	Denied			1									

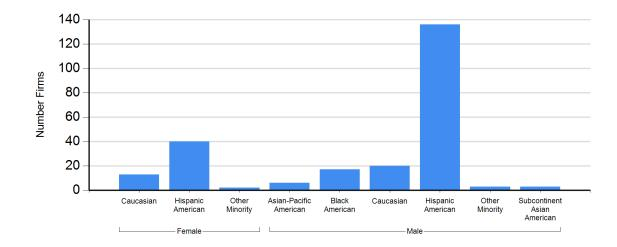
This is a race and gender neutral program.

This report is for informational purposes only.

Ethnicity & Gender Summary

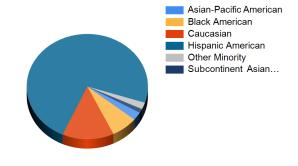
Ethnicity	Gender	Number Firms	Percent of Total
Asian-Pacific American	Male	6	2.50%
Black American	Male	17	7.08%
Caucasian	Female	13	5.42%
Caucasian	Male	20	8.33%
Hispanic American	Female	40	16.67%
Hispanic American	Male	136	56.67%
Other Minority	Female	2	0.83%
Other Minority	Male	3	1.25%
Subcontinent Asian American	Male	3	1.25%
	Total Firms	240	





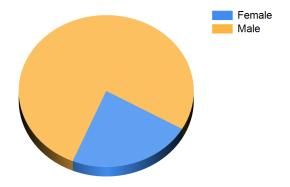
Ethnicity Summary

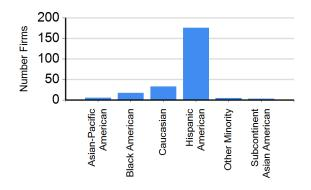
Ethnicity	Number Firms	Percent of Total
Asian-Pacific American	6	2.50%
Black American	17	7.08%
Caucasian	33	13.75%
Hispanic American	176	73.33%
Other Minority	5	2.08%
Subcontinent Asian American	3	1.25%
Total Firms	240	

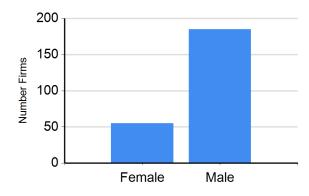


Gender Summary

Gender		Number Firms	Percent of Total
Female		55	22.92%
Male		185	77.08%
	Total Firms	240	







Goods & Services Advisory Board Feb. 1 2023 to Mar. 31 2023

SBE Denied & Graduated Firms

							Initial Certification
Business Name	Certification Type	Certification Action	Certification Status	Date	Reason	District	Date
Jordim Int'l Construction, Inc.	SBE-G&S	Expansion	Graduated	3/9/23	Exceeded AGR	10	10/10/2013
VisualScape, Inc.	SBE-G&S	New	Denied	3/6/23	Exceeded AGR	12	N/A



Miami-Dade County Small Business Enterprise (SBE) Architectural & Engineering Program

							COI	NTRACTS A	WARI	DED							
		Reporting Period: 2/1/23 to 3/31/23															
		S	BE GOALS/MI	EASURES			NO	SBE GOALS/N	NEASU I	RES		то	TAL (SB	E + NO SBE G	OALS/N	IEASURES)	
Contract Type	SBE NON-SBE TOTAL					SBE NON-SBE TOTAL						SBE		NON-SB	E	TOTAL	
1. Architectural				-						-	0%	-		-		-	0%
2. Design				-						-	0%	-		-		-	0%
3. EDP				-		3,264,513	41%	4,777,914	59%	8,042,427	100%	3,264,513	41%	4,777,914	59%	8,042,427	100%
4. Engineering				-						-	0%	-		-		-	0%
TOTAL	-		-	-	0%	3,264,513	41%	4,777,914	59%	8,042,427	100%	3,264,513	41%	4,777,914	59%	8,042,427	100%

							Re		CONTRACTS Period: 2/1									
		S	BE GOALS/MI	EASURE	S			SBE GOALS/N		TOTAL (SBE + NO SBE GOALS/MEASURES)								
Contract Type	SBE NON-SBE TOTAL						SBE	SBE NON-SBE TOTAL							NON-SB	I-SBE TO		
1. Architectural	176,229	43%	237,931	57%	414,160	11%	500,250	24%	1,621,290	76%	2,121,540	30%	676,479	27%	1,859,221	73%	2,535,700	23%
2. Design					-	0%					i	0%	-		i		-	0%
3. EDP					-	0%	523,884	35%	991,474	65%	1,515,358	21%	523,884	35%	991,474	65%	1,515,358	14%
4. Engineering	591,233	17%	2,926,193	83%	3,517,426	89%	306,185	9%	3,230,059	91%	3,536,244	49%	897,418	13%	6,156,252	87%	7,053,670	64%
TOTAL	767,462	20%	3,164,124	80%	3,931,586	100%	1,330,319	19%	5,842,823	81%	7,173,142	100%	2,097,781	19%	9,006,947	81%	11,104,728	100%

									CON	TRACTS A	WARD	ED DEMOG	RAPH	ICS									
										Reporting P	eriod: 2	2/1/23 to 3/3	31/23										
		S	BE GOALS	/MEASURES				NO SBE GOALS/MEASURES									-	TOTAL (SBE +	NO SBE GO	DALS/MEA	SURES)		
Ethnicity Type	Male	Ferr	ale	Unkno	wn	TOTAL		Male		Female		Unknown		TOTAL		Male		Female		Unknow	n	TOTAL	
1. Asian Pacific American						-		550,000	100%		0%		0%	550,000	7%	550,000	100%	-	0%	-	0%	550,000	79
2. Black American						-		525,000	100%		0%		0%	525,000	7%	525,000	100%	-	0%	-	0%	525,000	75
3. Caucasian						-		3,672,214	86%	60,000	1%	534,800	13%	4,267,014	53%	3,672,214	86%	60,000	1%	534,800	13%	4,267,014	539
4. Hispanic American						-		1,942,113	72%	758,300	28%		0%	2,700,413	34%	1,942,113	72%	758,300	28%	-	0%	2,700,413	349
5. Native American						-								-	0%	-		-		-		-	0
6. Other Minority						-								-	0%	-		-		-		-	09
7. Subcontinent Asian American						-								-	0%	-		-		-		-	0
8. Unknown						-								-	0%	-		-		-		-	0
TOTAL	_	-		-		-	0%	6,689,327	83%	818,300	10%	534,800	7%	8,042,427	100%	6,689,327	83%	818,300	10%	534,800	7%	8,042,427	1009

										C	ONTRACTS	PAID	DEMOGRA	APHICS													
	Reporting Period: 2/1/23 to 3/31/23																										
			SBE	GOALS/	MEASURES						NO SBI	GOALS	/MEASURES				TOTAL (SBE + NO SBE GOALS/MEASURES)										
Ethnicity Type	Male		Female		Unknow	n	TOTAL		Male		Female		Unknown	1	TOTAL		Male		Female		Unknowr	1	TOTAL				
1. Asian Pacific American	45,231	100%		0%		0%	45,231	1%	23,958	100%		0%		0%	23,958	0%	69,189	100%	-	0%	-	0%	69,189	1%			
2. Black American	35,127	42%	48,865	58%		0%	83,992	2%	299,978	99%	3,585	1%		0%	303,563	4%	335,105	86%	52,450	14%	-	0%	387,555	3%			
3. Caucasian	1,040,187	60%	686,532	40%		0%	1,726,719	44%	2,469,948	80%	630,668	20%		0%	3,100,616	43%	3,510,135	73%	1,317,200	27%	-	0%	4,827,335	43%			
4. Hispanic American	1,688,655	87%	247,505	13%		0%	1,936,160	49%	1,463,639	75%	485,893	25%		0%	1,949,532	27%	3,152,294	81%	733,398	19%	-	0%	3,885,692	35%			
5. Native American							-	0%							-	0%	-		-		-		-	0%			
6. Other Minority							-	0%	143,916	100%		0%		0%	143,916	2%	143,916	100%	-	0%	-	0%	143,916	1%			
7. Subcontinent Asian American							-	0%	39,427	100%		0%		0%	39,427	1%	39,427	100%	=	0%	-	0%	39,427	0%			
8. Unknown	111,074	80%		0%	28,410	20%	139,484	4%	1,503,528	93%		0%	108,602	7%	1,612,130	22%	1,614,602	92%	=	0%	137,012	8%	1,751,614	16%			
TOTAL	2,920,274	74%	982,902	25%	28,410	1%	3,931,586	100%	5,944,394	83%	1,120,146	16%	108,602	2%	7,173,142	100%	8,864,668	80%	2,103,048	19%	137,012	1%	11,104,728	100%			

NOTES

¹As a result of two landmark cases (Engineering Contractors Association v. Metropolitan Dade County and Hershell Gill Consulting Engineers, Inc. v. Miami-Dade County) Miami-Dade County's three Small Business Enterprise (SBE) programs in Construction, A&E, and Goods and Services are race and gender neutral.

²The capturing of demographic data is based on voluntary information provided and or entered by prime and sub-contractors.

³Payments reported may be from contracts awarded outside the reporting period.

Miami-Dade County Small Business Enterprise (SBE) Architectural & Engineering Program

	CONTRA	CTS AW	ARDED ANN	UAL RE	PORTING: 20	19	CONTRA	ARDED ANN	PORTING: 20	CONTRA	CTS AW	VARDED ANN	IUAL RE	PORTING: 20	21	CONTRACTS AWARDED ANNUAL REPORTING: 2022								
	TO	OTAL (SB	E + NO SBE GO	DALS/M	EASURES)		Т	OTAL (SI	BE + NO SBE GO	DALS/ME	ASURES)		Т	OTAL (SE	BE + NO SBE G	OALS/MI	EASURES)		T	OTAL (SE	E + NO SBE GO	ALS/ME	ASURES)	
Contract Type	SBE		NON-SBE		TOTAL		SBE		NON-SBE		TOTAL		SBE		NON-SBI	E	TOTAL		SBE		NON-SBE		TOTAL	
1. Architectural	11,244,153	60%	7,643,259	40%	18,887,412	18%	6,722,254	55%	5,456,540	45%	12,178,794	18%	15,485,882	18%	68,274,668	82%	83,760,550	27%	9,941,917	43%	13,032,967	57%	22,974,884	18%
2. Design					-	0%					-	0%	1,823,789	14%	11,203,361	86%	13,027,150	4%	827,063	15%	4,686,688	85%	5,513,751	4%
3. EDP	14,011,674	46%	16,377,227	54%	30,388,901	29%	11,928,976	31%	27,098,559	69%	39,027,535	57%	19,388,373	36%	33,765,288	64%	53,153,661	17%	14,444,295	37%	24,442,904	63%	38,887,199	31%
4. Engineering	14,539,002	26%	41,445,583	74%	55,984,585	53%	3,537,979	20%	14,070,265	80%	17,608,244	26%	24,320,147	15%	140,399,763	85%	164,719,910	52%	6,327,812	11%	50,633,055	89%	56,960,867	46%
TOTAL	39,794,829	38%	65,466,069	62%	105,260,898	100%	22,189,209	32%	46,625,364	68%	68,814,573	100%	61,018,191	19%	253,643,080	81%	314,661,271	100%	31,541,087	25%	92,795,614	75%	124,336,701	100%

	CONT	RACTS	PAID ANNUA	L REPO	RTING: 2019		CONT	RACTS	PAID ANNUA	L REPO	RTING: 2020		CONT	TRACTS I	PAID ANNUA	L REPO	RTING: 2021		CONTRACTS PAID ANNUAL REPORTING: 2022								
	Т	OTAL (SB	E + NO SBE GO	DALS/MI	EASURES)		Т	OTAL (SI	BE + NO SBE GO	DALS/ME	ASURES)		T	OTAL (SE	E + NO SBE GO	DALS/ME	ASURES)		Т	OTAL (SB	E + NO SBE G	OALS/ME	ASURES)				
Contract Type	SBE		NON-SBE		TOTAL	TOTAL			NON-SBE		TOTAL		SBE		NON-SBE		TOTAL		SBE		NON-SB	E	TOTAL				
1. Architectural	3,777,930	21%	14,299,850	79%	18,077,780	13%	7,580,703	50%	7,585,632	50%	15,166,335	12%	3,695,951	49%	3,918,248	51%	7,614,199	7%	3,616,785	33%	7,203,551	67%	10,820,336	9%			
2. Design					-	0%		0%	20,145	100%	20,145	0%	17,098	14%	104,970	86%	122,068	0%	18,183	12%	139,687	88%	157,870	0%			
3. EDP	3,066,597	46%	3,550,427	54%	6,617,024	5%	4,512,388	58%	3,328,692	42%	7,841,080	6%	4,682,121	36%	8,272,003	64%	12,954,124	12%	7,114,275	36%	12,639,296	64%	19,753,571	16%			
4. Engineering	22,930,530	21%	87,161,594	79%	110,092,124	82%	21,921,973	21%	80,798,081	79%	102,720,054	82%	18,229,539	20%	71,021,404	80%	89,250,943	81%	18,627,228	20%	72,540,239	80%	91,167,467	75%			
TOTAL	29,775,057	22%	105,011,871	78%	134,786,928	100%	34,015,064	27%	91,732,550	73%	125,747,614	100%	26,624,709	24%	83,316,625	76%	109,941,334	100%	29,376,471	24%	92,522,773	76%	121,899,244	100%			

	CONTRA	CTS AW	ARDED DE	MOGRA	PHICS ANNUAL	REPO	ORTING: 201	9	CONTRACTS AWARDED DEMOGRAPHICS ANNUAL REPORTING: 2020									CONTRACTS AWARDED DEMOGRAPHICS ANNUAL REPORTING: 2021								CONTRACTS AWARDED DEMOGRAPHICS ANNUAL REPORTING: 2022								
			TOTAL (SBE	+ NO SBE	GOALS/MEASUR	ES)					TOTAL (SBE	+ NO SBE	GOALS/MEASUR	ES)					TOTAL (SBE -	NO SBE	GOALS/MEASUR	S)					TOTAL (SBE +	NO SBE G	GOALS/MEAS	URES)				
Ethnicity Type	Male Female Unknown TOTAL							Male Female				Unknown TOTAL			Male		Female		Unknown		TOTAL		Male		Female		Unknow	n	TOTAL	Ĺ				
1. Asian Pacific American	2,867,966	100%		0%		0%	2,867,966	3%	712,153	100%		0%		0%	712,153	1%	2,567,652	100%		0%		0%	2,567,652	1%	1,350,000	100%		0%		0%	1,350,000	0%		
2. Black American	4,407,913	98%	104,248	2%		0%	4,512,161	4%	1,853,777	100%		0%		0%	1,853,777	3%	18,764,298	100%	15,210	0%		0%	18,779,508	6%	6,434,043	93%	501,000	7%		0%	6,935,043	2%		
3. Caucasian	35,452,951	87%	5,254,406	13%		0%	40,707,357	39%	24,554,172	77%	7,175,958	23%		0%	31,730,130	46%	109,635,870	85%	18,975,621	15%		0%	128,611,491	41%	36,664,094	72%	14,030,823	28%		0%	50,694,917	16%		
4. Hispanic American	37,220,201	78%	10,272,163	22%		0%	47,492,364	45%	19,051,533	70%	7,972,299	30%		0%	27,023,832	39%	37,350,339	67%	17,521,280	31%	1,075,181	2%	55,946,800	18%	26,862,296	80%	6,534,543	20%		0%	33,396,839	11%		
5. Native American							-	0%							-	0%							-	0%							-	0%		
6. Other Minority	559,719	100%		0%		0%	559,719	1%	15,000	100%		0%		0%	15,000	0%	2,811,466	100%		0%		0%	2,811,466	1%	400,000	41%	565,441	59%		0%	965,441	0%		
7. Subcontinent Asian American	130,000	100%		0%		0%	130,000	0%	366,563	100%		0%		0%	366,563	1%	1,029,118	100%		0%		0%	1,029,118	0%	811,650	100%		0%		0%	811,650	0%		
8. Unknown	588,531	7%		0%	8,402,800	93%	8,991,331	9%	2,448,105	34%		0%	4,665,013	66%	7,113,118	10%	8,842,547	8%		0%	96,072,689	92%	104,915,236	33%	4,686,687	16%		0%	25,496,124	84%	30,182,811	10%		
TOTAL	81,227,281	77%	15,630,817	15%	8,402,800	8%	105,260,898	100%	49,001,303	71%	15,148,257	22%	4,665,013	7%	68,814,573	100%	181,001,290	58%	36,512,111	12%	97,147,870	31%	314,661,271	100%	77,208,770	62%	21,631,807	17%	25,496,124	21%	124,336,701	40%		

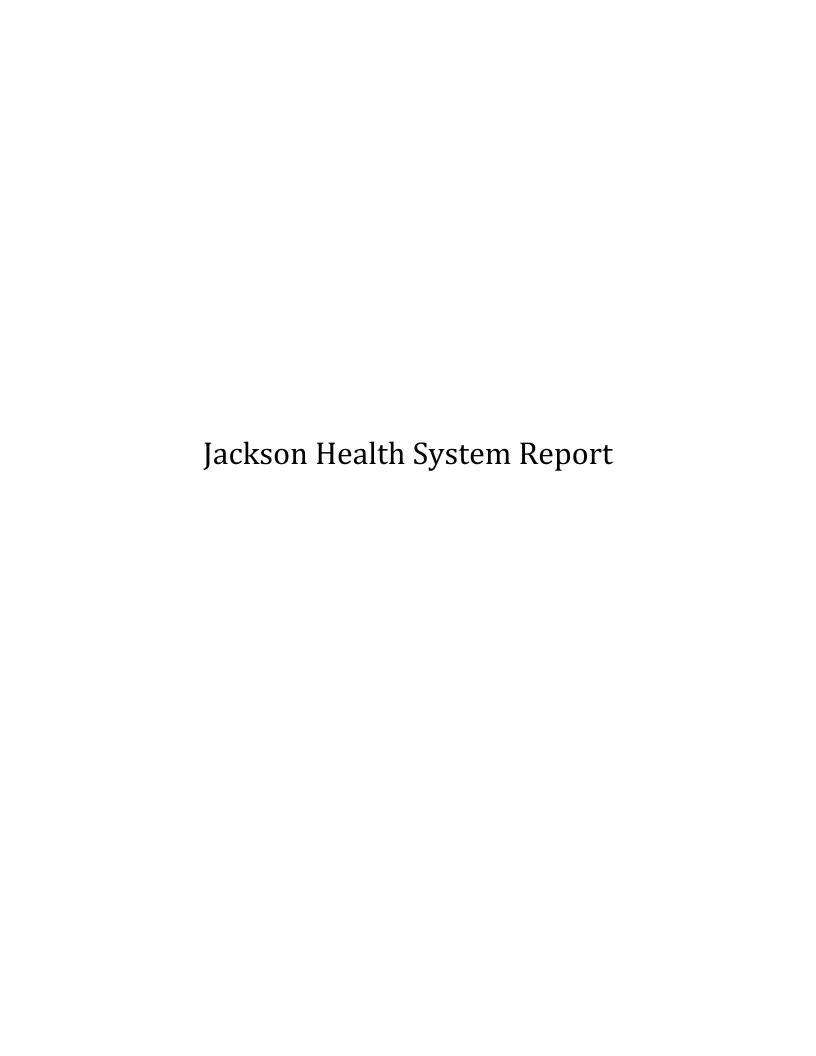
	CONT	RACTS	PAID DEM	OGRAPH	IICS ANNUAL F	REPOR	TING: 2019		CONTRACTS PAID DEMOGRAPHICS ANNUAL REPORTING: 2020									CONTRACTS PAID DEMOGRAPHICS ANNUAL REPORTING: 2021									CONTRACTS PAID DEMOGRAPHICS ANNUAL REPORTING: 2022									
			TOTAL (SBE	+ NO SBE	GOALS/MEASU	IRES)					TOTAL (SBE	+ NO SBE	GOALS/MEASU	RES)					TOTAL (SBE +	NO SBE	GOALS/MEASURES	5)					TOTAL (SBE +	NO SBE GO	OALS/MEAS	SURES)						
Ethnicity Type	Male		Female	•	Unknown		TOTAL		Male Female			Unknown		TOTAL	TOTAL		Male			Unknown		TOTAL		Male		Female		Unknow	n	TOTAL						
1. Asian Pacific American	5,244,138	100%		0%		0%	5,244,138	4%	4,518,145	100%		0%		0%	4,518,145	4%	4,201,960	100%		0%		0%	4,201,960	4%	3,267,976	97%	100,159	3%		0%	3,368,135	3%				
2. Black American	10,681,342	93%	848,695	7%		0%	11,530,037	9%	8,175,464	87%	1,268,109	13%		0%	9,443,573	8%	6,420,605	88%	860,305	12%		0%	7,280,910	7%	6,580,973	92%	603,324	8%		0%	7,184,297	6%				
3. Caucasian	47,266,141	74%	16,785,229	26%	21,556	0%	64,072,926	48%	45,458,288	78%	12,564,018	22%	7,550	0%	58,029,856	46%	37,235,318	74%	13,063,909	26%	2,671	0%	0,301,898	46%	41,156,125	76%	13,037,313	24%	12,910	0%	54,206,348	44%				
4. Hispanic American	28,512,002	78%	8,122,463	22%		0%	36,634,465	27%	32,982,870	79%	8,908,085	21%		0%	41,890,955	33%	30,654,068	79%	8,251,346	21%		0%	8,905,414	35%	33,350,696	77%	9,803,253	23%		0%	43,153,949	35%				
5. Native American							-	0%							-	0%							-	0%								0%				
6. Other Minority	2,048,604	96%	12,911	1%	62,595	3%	2,124,110	2%	1,985,037	99%	4,483	0%	9,529	0%	1,999,049	2%	2,044,749	91%		0%	191,812	9%	2,236,561	2%	1,472,020	100%		0%		0%	1,472,020	1%				
7. Subcontinent Asian American	156,820	77%	47,414	23%		0%	204,234	0%	67,336	87%	10,480	13%		0%	77,816	0%	4,611	38%	7,400	62%		0%	12,011	0%	206,689	100%		0%		0%	206,689	0%				
8. Unknown	4,329,354	29%		0%	10,647,664	71%	14,977,018	11%	6,173,892	63%		0%	3,614,328	37%	9,788,220	8%	3,720,344	53%		0%	3,282,236 4	7%	7,002,580	6%	5,112,606	42%	55,040	0%	7,140,160	58%	12,307,806	10%				
TOTAL	98,238,401	73%	25,816,712	19%	10,731,815	8%	134,786,928	100%	99,361,032	79%	22,755,175	18%	3,631,407	3%	125,747,614	100%	84,281,655	77%	22,182,960	20%	3,476,719	3% 10	9,941,334	100%	91,147,085	75%	23,599,089	19%	7,153,070	6%	121,899,244	100%				

NOTES

¹As a result of two landmark cases (Engineering Contractors Association v. Metropolitan Dade County and Hershell Gill Consulting Engineers, Inc. v. Miami-Dade County) Miami-Dade County's three Small Business Enterprise (SBE) programs in Construction, A&E, and Goods and Services are race and gender neutral.

²The capturing of demographic data is based on voluntary information provided and or entered by prime and sub-contractors.

³Payments reported may be from contracts awarded outside the reporting period.



Jackson Health System A/E Awards February - March 2023 Miami-Dade County EDP / Continuing Term Contracts / RFQs **Total Award** SBE Prime? **Project Title** SBE Part. Firm SBE Part. A/E Services for East Tower Utility Center \$21,550.56 Υ 100.00% \$21,550.56 Red Design Group Renovations A/E Services for Jackson South CT Scanner 100.00% \$139,488.00 \$139,488.00 Υ Ferguson Glasgow Schuster Soto Replacement A/E Services CO#4 to Install a Pedestrian Bridge at \$9,598.83 \$9,598.83 Υ Mobio Architecture 100.00% Jackson South Addt'l Services A/E Services CO#4 for DTC ICU Pavilion 4th Floor \$0.00 \$7,200.00 Ν **HKS Architects** 0.00% **Buildout for Addt'l Services** 3 of 4 projects to SBE primes \$170,637.39 \$177,837.39 95.95% Overall SBE A/E Participation Feb.-March 2023 (Current Period) \$22,229.72 \$56,298.21 2 of 3 projects to SBE primes Overall SBE A/E Participation 39.49% Jan. 2023 Overall SBE A/E Participation \$192,867.11 \$234,135.60 82.37% 5 of 7 projects to SBE primes Running Year to Date

THANK YOU FOR ATTENDING THE SBE/A&E ADVISORY BOARD MEETING

THE NEXT MEETING IS SCHEDULED FOR:

July 26, 2023