#### FY 2022-23 PROPOSED BUDGET

## ECONOMY

EOUFTY

ENGAGENENT



# HOW THE BUDGET WORKS

### FY 2022-23

#### **Budget Development Process**

- Budgets Submitted to OMB: February 9
- Virtual Budget Meetings: February 22 and 24
- Budget Development Activities: March June
- Final Preliminary Tax Roll: July 1
- Mayor's Proposed Budget Submission: No later than July 15
- Public Town Hall Meetings: August
- Public Budget Hearings: Sept 8 and Sept 20
- New Fiscal Year begins: October 1



#### FY 2022-23

#### **Budget Development Process**

- Virtual Budget Meetings
  - Last year 758 people registered/attended
  - Items discussed included
    - Housing
    - Transportation and Mobility
    - Art and Culture
    - Public Safety
    - Services
    - Resiliency
    - Parks



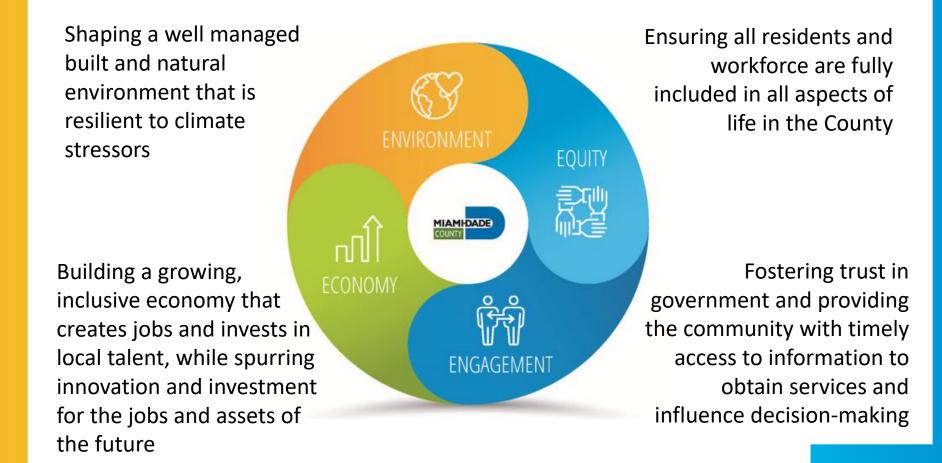
#### FY 2022-23

#### **Budget Development Process**

- Thrive305
  - Survey
  - Partnership
  - Civic Engagement



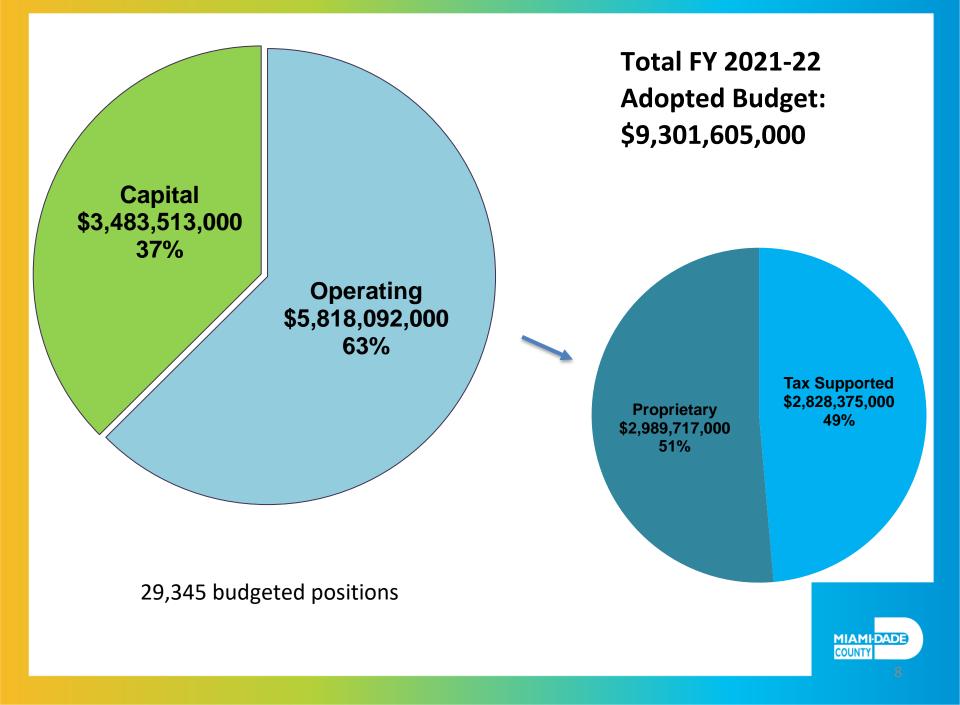
#### Pillars: The 4 Es



6

MIAMI-DADE COUNTY

# WHAT'S IN THE BUDGET




#### **Proposed Tax Rates**

Taxing Unit	FY 2020-21 Actual Millage	FY 2021-22 Adopted Millage	Change from FY 2020-21 Actual Millage
Countywide Operating	4.6669	4.6669	0.00%
Miami-Dade Fire Rescue Service District	2.4207	2.4207	0.00%
Miami-Dade Public Library System	0.2840	0.2840	0.00%
Unincorporated Municipal Service Area	1.9283	1.9283	0.00%
Sum of Operating Millages	9.2999	9.2999	0.00%
Countywide Debt	0.4780	0.5075	6.17%
Sum of Operating and Debt Millages	9.7779	9.8074	0.30%



#### Your Dollar at Work



## BUDGET PRIORITIES

## **Key Budget Priorities**

Continue key programs aimed to:

- Protect public safety
- Reinvigorate our economy
- Invest in our workforce
- Protect the environment
- Enhance neighborhood infrastructure
- Promote a healthier Miami-Dade
- Expand government accountability & transparency



### **Protect Public Safety**

- Peace & Prosperity Plan
- Office of Neighborhood Safety
- Miami-Dade Police Department (MDPD) Programs
- Expanding public safety resources









### Reinvigorating our Economy

- Office of Equity and Inclusion
- Miami-Dade Rescue Plan
- Blue Green Jobs
- Early Childhood Learning and Development
- Expanding the Airport and Seaport













#### Miami-Dade Rescue Plan

#### • Infrastructure Projects Program (\$121 Million)

Septic to Sewer conversions

Neighborhood Improvements etc.

#### Commission District Designated Projects (\$26 Million)

#### Economic and Social Impact Projects (\$59 Million)

Mental Health Diversion Facility & Related Mental Health Services (\$10 Million)

Community Violence and Intervention Programs (\$8.9 Million)

Future Affordable Housing Projects (\$2.9 Million)

Workforce Development Training (\$5 Million) etc.



#### Infrastructure Investment and Jobs Assistance Act

<u>Purposes</u>	<u>Allocations</u>	Agency Programs
Transportation	\$570.577 Billion	119 Programs
Climate & Energy	\$208.689 Billion	212 Programs
Broadband	\$64.410 Billion	12 Programs
Other Programs	\$8.7 Billion	41 Programs
Total	\$852.376 Billion	384 Programs

### Investing in our Community

- Affordable Housing
- Expansion of Public Transit and transportation options
- Welcoming New Residents









### Protecting the Environment

- Expanding Tree Canopy
- Preserving and Protecting Biscayne Bay and the Everglades
- Climate Resiliency Projects













#### Enhancing Neighborhood Infrastructure

- Expanding and Enhancing Parks and Public Spaces
- Investing in technology infrastructure and Wi-Fi hotspots across the parks system
- Improving Street and Transit Infrastructure for bike and pedestrian safety









#### Promoting a Healthier Miami-Dade

- COVID responses and vaccination outreach
- Tackling future threats including extreme heat
- Healthier youth and families









#### **Expanding Government Accountability**

Improved County responsiveness and performance
Resources for Residents





This presentation and additional details regarding the Adopted Budget are all available on our website:

#### miamidade.gov/budget



## Thank You





