

## MIAMI-DADE COUNTY PRODUCT CONTROL SECTION

11805 SW 26 Street, Room 208 Miami, Florida 33175-2474 T (786) 315-2590 F (786) 315-2599

www.miamidade.gov/economy

## DEPARTMENT OF REGULATORY AND ECONOMIC RESOURCES (RER) BOARD AND CODE ADMINISTRATION DIVISION

## **NOTICE OF ACCEPTANCE (NOA)**

James Hardie Building Product, Inc. 10901 Elm Avenue Fontana, CA 92337

**SCOPE:** This NOA is being issued under the applicable rules and regulations governing the use of construction materials. The documentation submitted has been reviewed and accepted by Miami-Dade County RER-Product Control Section to be used in Miami Dade County and other areas where allowed by the Authority Having Jurisdiction (AHJ).

This NOA shall not be valid after the expiration date stated below. The Miami-Dade County Product Control Section (In Miami Dade County) and/or the AHJ (in areas other than Miami Dade County) reserve the right to have this product or material tested for quality assurance purposes. If this product or material fails to perform in the accepted manner, the manufacturer will incur the expense of such testing and the AHJ may immediately revoke, modify, or suspend the use of such product or material within their jurisdiction. RER reserves the right to revoke this acceptance if it is determined by Miami-Dade County Product Control Section that this product or material fails to meet the requirements of the applicable building code.

This product is approved as described herein and has been designed to comply with the Florida Building Code, including the High Velocity Hurricane Zone.

DESCRIPTION: "Hardie", "Cem" and "Prevail" Planks and Panels Fiber Cement Siding and Soffit

APPROVAL DOCUMENT: Drawing No. PNL, PLK & SOFF, titled "HardiePanel, CemPanel, Prevail Panel; HardiePlank, CemPlank Prevail Lap Siding; HardieSoffit, CemSoffit Panel; Installation Details Wood/Metal Stud Construction", sheets 1 through 12 of 12, dated 02/24/2022, prepared by the manufacturer, signed and sealed by V. Andrew Tan, P.E., bearing the Miami-Dade County Product Control revision stamp with the Notice of Acceptance number and expiration date by the Miami-Dade County Product Control Section.

## MISSILE IMPACT RATING: Large and Small Missile Impact Resistant

**LABELING:** A permanent label with the manufacturer's name or logo, Plant City, Florida, and the following statements: "ASTM C 1186 Type A compliant" and "Miami-Dade County Product Control Approved" is to be located on each siding plank or panel and per FBC 1710.9.2 and 1710.9.3 on soffit panels.

**RENEWAL** of this NOA shall be considered after a renewal application has been filed and there has been no change in the applicable building code negatively affecting the performance of this product.

**TERMINATION** of this NOA will occur after the expiration date or if there has been a revision or change in the materials, use, and/or manufacture of the product or process. Misuse of this NOA as an endorsement of any product, for sales, advertising or any other purposes shall automatically terminate this NOA. Failure to comply with any section of this NOA shall be cause for termination and removal of NOA.

**ADVERTISEMENT:** The NOA number preceded by the words Miami-Dade County, Florida, and followed by the expiration date may be displayed in advertising literature. If any portion of the NOA is displayed, then it shall be done in its entirety.

**INSPECTION:** A copy of this entire NOA shall be provided to the user by the manufacturer or its distributors and shall be available for inspection at the job site at the request of the Building Official.

This NOA renews and revises NOA # 20-0730.06 and consists of this page 1 and evidence pages E-1, E-2 and E-3, as well as approval document mentioned above.

The submitted documentation was reviewed by Carlos M. Utrera, P.E.

(MIAMI-DADE COUNTY)
APPROVED

Hum

NOA No. 22-0315.07 Expiration Date: May 1, 2027 Approval Date: April 14, 2022

Page 1

## NOTICE OF ACCEPTANCE: EVIDENCE SUBMITTED

## 1. EVIDENCE SUBMITTED UNDER PREVIOUS NOAS

## A. DRAWINGS "Submitted under NOA # 13-0311.07"

1. Drawing No. PNL, PLK & SOFF, titled "HardiePanel, CemPanel, Prevail Panel; HardiePlank, CemPlank Prevail Lap Siding; HardieSoffit, CemSoffit Panel; Installation Details Wood/Metal Stud Construction", sheets 1 through 12 of 12, dated 04/24/2013, prepared by the manufacturer, signed and sealed by Ronald I. Ogawa, P.E.

## **B.** TESTS "Submitted under NOA # 13-0311.07"

1. Test reports on 1) Uniform Static Air Pressure Test, Loading per FBC TAS 202-94
2) Cyclic Wind Pressure Loading per FBC, TAS 203-94
along with marked-up drawings and installation diagram of HardiePlank, HardieSoffit and HardiePanel, prepared by Intertek Testing Services NA LTD, Test Report No.
100733361COQ-004, dated 08/24/2012, with revision 1 dated 04/25/2013, signed and sealed by Rick Curkeet, P.E.

## "Submitted under NOA # 02-0729.02"

	Laboratory Report	Test	Date	Signature
2.	ATI-16423-1	PA 202 & 203	03/18/96	A. N. Reeves P.E.
<b>3.</b>	ATI 16423-2	PA 202 & 203	03/18/96	A. N. Reeves P.E.
4.	ATI 16423-3	PA 202 & 203	03/18/96	A. N. Reeves P.E.

## C. CALCULATIONS

1. None.

## D. OUALITY ASSURANCE

1. Miami-Dade Department of Regulatory and Economic Resources (RER)

## E. MATERIAL CERTIFICATIONS

1. None.

## F. STATEMENTS "Submitted under NOA # 15-0122.04"

1. Statement letter of code conformance to the 5<sup>th</sup> edition (2014) FBC issued by Ronald I. Ogawa & Associates, Inc., dated 10/26/2014, signed and sealed by Ronald I. Ogawa, P.E.

Carlos M. Utrera, P.E. Product Control Examiner NOA No. 22-0315.07 Expiration Date: May 1, 2027

Approval Date: April 14, 2022

## NOTICE OF ACCEPTANCE: EVIDENCE SUBMITTED

## 2. EVIDENCE SUBMITTED UNDER NOA # 20-0730.06

## A. DRAWINGS

1. Drawing No. PNL, PLK & SOFF, titled "HardiePanel, CemPanel, Prevail Panel; HardiePlank, CemPlank Prevail Lap Siding; HardieSoffit, CemSoffit Panel; Installation Details Wood/Metal Stud Construction", sheets 1 through 12 of 12, dated 04/24/2013, prepared by the manufacturer, signed and sealed by V. Andrew Tan, P.E. on 09/29/2020.

## B. TESTS

1. None.

## C. CALCULATIONS

1. None.

## D. QUALITY ASSURANCE

1. Miami-Dade Department of Regulatory and Economic Resources (RER).

## E. MATERIAL CERTIFICATIONS

1. None.

## F. STATEMENTS

1. Statement letter of code conformance to the 7<sup>th</sup> Edition (2020) of the FBC and of no financial interest issued by Construction Applied Engineering, dated 07/22/2020, signed and sealed by V. Andrew Tan, P.E.

## "Submitted under NOA # 17-0821.21"

2. Statement letter of code conformance to the 6<sup>th</sup> Edition (2017) FBC and of no financial interest issued by Ronald I. Ogawa & Associates, Inc., dated 07/30/2017, signed and sealed by Ronald I. Ogawa, P.E.

Carlos M. Utrera, P.E. Product Control Examiner NOA No. 22-0315.07 Expiration Date: May 1, 2027

Approval Date: April 14, 2022

## NOTICE OF ACCEPTANCE: EVIDENCE SUBMITTED

## 3. NEW EVIDENCE SUBMITTED

## A. DRAWINGS

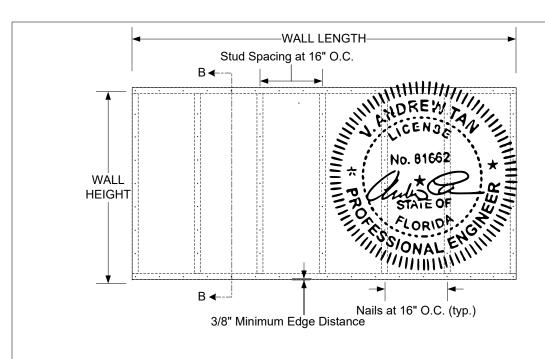
- 1. Drawing No. PNL, PLK & SOFF, titled "HardiePanel, CemPanel, Prevail Panel; HardiePlank, CemPlank Prevail Lap Siding; HardieSoffit, CemSoffit Panel; Installation Details Wood/Metal Stud Construction", sheets 1 through 12 of 12, dated 02/24/2022, prepared by the manufacturer, signed and sealed by V. Andrew Tan, P.E.
- B. TESTS
  - 1. None.
- C. CALCULATIONS
  - 1. None.
- D. QUALITY ASSURANCE
  - 1. Miami-Dade Department of Regulatory and Economic Resources (RER).
- E. MATERIAL CERTIFICATIONS
  - 1. None.

## F. STATEMENTS

1. Statement letter of code conformance to the 7<sup>th</sup> Edition (2020) of the FBC and of no financial interest issued by Construction Applied Engineering, dated 02/24/2022, signed and sealed by V. Andrew Tan, P.E.

Carlos M. Utrera, P.E. Product Control Examiner NOA No. 22-0315.07 Expiration Date: May 1, 2027

Approval Date: April 14, 2022

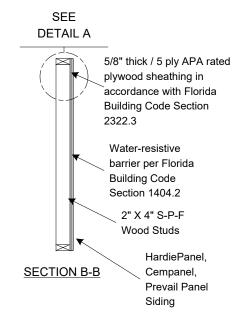


Note 1

Note 2

Sheathing fastener, as described in

Panel fastener, as described in



## PRODUCT DESCRIPTION

HardiePanel®, Cempanel®, & Prevail® Panel Siding materials are nonasbestos fiber-cement products tested in accordance with ASTM C1186 Grade II, Type A and meeting the requirements of the Florida Building Code.

## PANEL DIMENSIONS

Width Length Thickness 4' 8,9,10' 5/16"

## **DESIGN PRESSURE RATING**

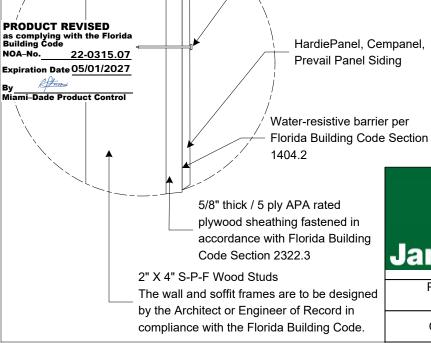
Installation Design Pressure

Wood Studs -76 psf

Impact Resistant –
Planks installed over 5/8" thick / 5 ply
APA rated plywood sheathing

## HARDIEPANEL, CEMPANEL, PREVAIL PANEL SIDING INSTALLATION DETAILS

- All installation shall be done in conformance with this Notice of Acceptance, the manufacturer's installation recommendations, and the applicable sections of the Florida Building Code.
- Wood studs where HardiePanel, Cempanel, Prevail Panel Siding will be installed shall be designed by an Engineer or Architect per the Florida Building Code and the requirements of this N.O.A.
- [Note 1] 5/8" thick / 5 ply APA rated plywood sheathing shall be attached to the studs in accordance with Florida Building Code Section 2322.3.
- The siding panels shall be installed over 5/8" thick / 5 ply APA rated plywood sheathing supported by a minimum of 2"X4" S-P-F wood studs spaced a maximum of 16" O.C.
- [Note 2] The siding panel fastener shall be a 2" long, 0.223" head diameter, 0.092" shank diameter, corrosion resistant siding nail; the fasteners shall be spaced at 6" O.C. at panel edges and intermediate studs; the fasteners shall be driven through the 5/8" thick / 5 ply APA rated plywood sheathing into wood studs located at 16" O.C.
- Fasteners shall have a minimum edge distance of 3/8" and a minimum clearance of 2" from corners.



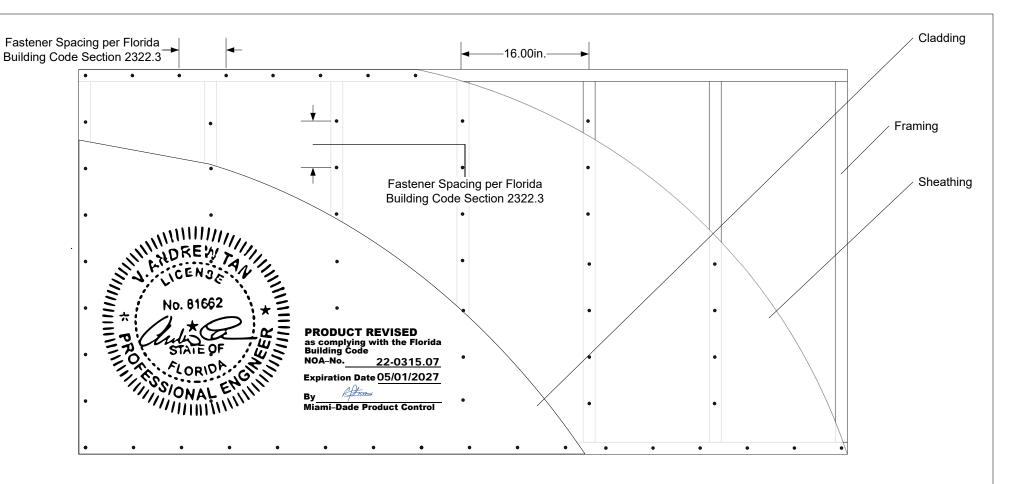
DETAIL A

## JamesHardie Phone: 909-356-6300

## HARDIEPANEL, CEMPANEL, PREVAIL PANEL INSTALLATION DETAILS WOOD STUD CONSTRUCTION

James Hardie Building Products, Inc. 10901 Elm Avenue Fontana, CA 92337

Phone: 909-356-6300	SIZE	FSCM NO	DWG NO			REV	
Fax 909-427-0634	Α		PNL	PNL-PLK-SOFF			
Creator: E. Gonzales	00415	4/0" 41.0"	D-1- 0/04/0000	Louiset	4.05.40		
Orcator. L. Conzaics	SCALE	1/2" = 1'-0"	Date: 2/24/2022	ISHEET	1 OF 12		



- NOMINAL 2" X 4" S-P-F WOOD STUDS 16" O.C. FASTENED WITH 3-1/2" 16d COMMON NAILS (2 PER TOP AND BOTTOM CONNECTION)
- THE WALL AND SOFFIT FRAMES ARE TO BE DESIGNED BY THE ARCHITECT OR ENGINEER OF RECORD IN COMPLIANCE WITH THE FLORIDA BUILDING CODE

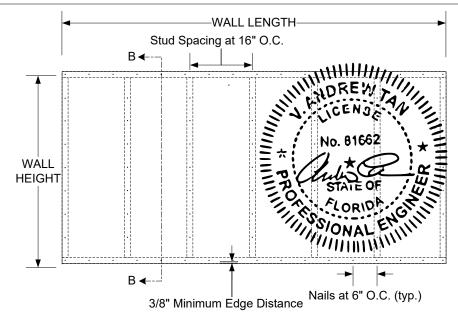
## **SHEATHING**

 NOMINAL 5/8" THICK / 5 PLY APA RATED PLYWOOD SHEATHING FASTENED IN ACCORDANCE WITH FLORIDA BUILDING CODE SECTION 2322.3

## CLADDING

 THE PANEL IS FASTENED WITH 2" LONG, 0.223" HEAD DIAMETER, 0.092" SHANK DIAMETER, CORROSION RESISTANT SIDING NAILS, PLACE NAILS 6" O.C. AT PANEL EDGES AND INTERMEDIATE STUDS

	HARDIEPANEL, CEMPANEL, PREVAIL PANEL INSTALLATION DETAILS WOOD STUD CONSTRUCTION					
JamesHardie		James Hardie Building Products, Inc. 10901 Elm Avenue Fontana, CA 92337				
Phone: 909-356-6300	SIZE	FSCM NO		DWG NO		REV
Fax 909-427-0634	A PNL-PLK-SOFF					
Creator: E. Gonzales	SCALE	1" = 1'-0"	Date: 2/24/2022	SHEET	2 OF 12	



Sheathing fastener, as

described in Note 1

## SEE **DETAIL A** 5/8" thick / 5 ply APA rated plywood sheathing fastened to metal studs as described in Note 1 Water-resistive barrier per Florida **Building Code** Section 1404.2 20ga, 3-5/8" X 1-5/8" Metal C-stud HardiePanel, Cempanel, SECTION B-B Prevail Panel Siding

## PRODUCT DESCRIPTION

HardiePanel®, Cempanel®, & Prevail® Panel Siding materials are nonasbestos fiber-cement products tested in accordance with ASTM C1186 Grade II, Type A and meeting the requirements of the Florida Building Code.

## **PANEL DIMENSIONS**

Width Length Thickness 4' 8,9,10' 5/16"

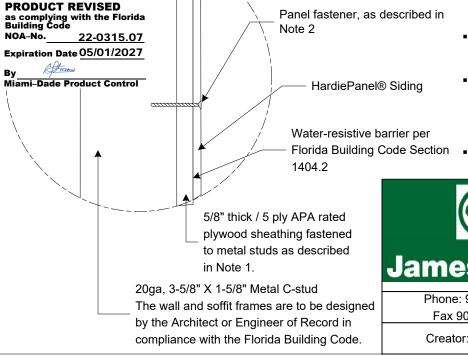
## **DESIGN PRESSURE RATING**

Installation Design Pressure
Metal Studs -104 psf

Impact Resistant –
Panel installed over 5/8" thick / 5 ply
APA rated plywood sheathing

## HARDIEPANEL, CEMPANEL, PREVAIL PANEL SIDING INSTALLATION DETAILS

- All installation shall be done in conformance with this Notice of Acceptance, the manufacturer's installation recommendations, and the applicable sections of the Florida Building Code.
- Metal studs where HardiePanel, Cempanel, Prevail Panel Siding will be installed shall be designed by an Engineer or Architect per the Florida Building Code and the requirements of this N.O.A.
- [Note 1] 5/8" thick / 5 ply APA rated plywood sheathing shall be attached to metal studs at 6"oc at panel edges and all intermediate supports using a No.8-18, 0.315" head diameter x 1-1/4" long bugle head screw
- The siding panels shall be installed over 5/8" thick / 5 ply APA rated plywood sheathing supported by a minimum 20ga, Nominal 3-5/8" X 1-5/8" Metal C-studs spaced a maximum of 16" O.C.
- [Note 2] The siding panel fastener shall be a minimum No. 8-18, 0.315" head diameter X 1-5/8" long\* ribbed bugle head screw (\*or screw shall have at least 3 full threads penetrating metal framing); the fasteners shall be spaced at 6" O.C. at panel edges and intermediate studs; the fasteners shall be driven through the 5/8" thick / 5 ply APA rated plywood sheathing into metal studs located at 16" O.C.
- Fasteners shall have a minimum edge distance of 3/8" and a minimum clearance of 2" from corners.



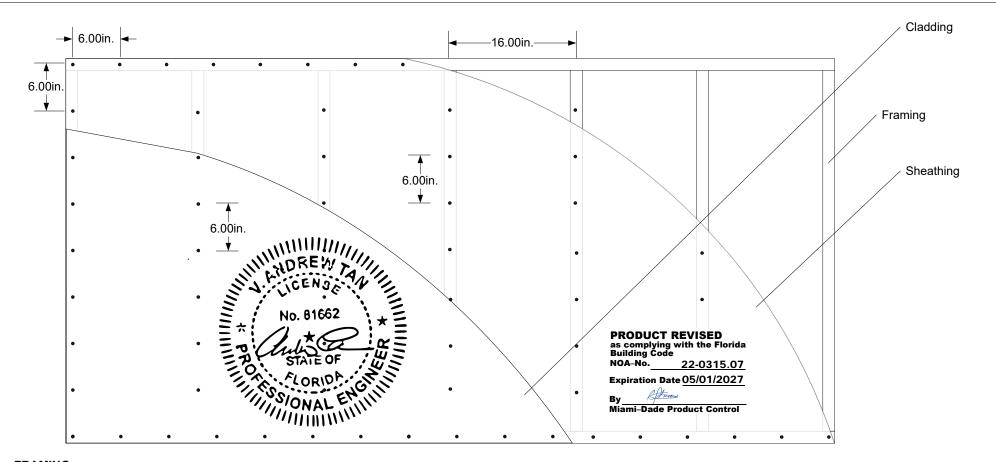
**DETAIL A** 



## HARDIEPANEL, CEMPANEL, PREVAIL PANEL INSTALLATION DETAILS METAL STUD CONSTRUCTION

James Hardie Building Products, Inc. 10901 Elm Avenue Fontana, CA 92337

Phone: 909-356-6300	SIZE	FSCM NO	DWG NO			REV	
Fax 909-427-0634	_ A		PNL	PNL-PLK-SOFF			
Creator: E. Gonzales	SCALE	1/2" = 1'-0"	Date: 2/24/2022	SHEET	3 OF 12		



- NOMINAL 20 GAUGE 3-5/8" X 1-5/8" STEEL STUDS 16" O.C. FASTENED WITH 5/8" WAFER HEAD SCREWS (2 PER TOP AND BOTTOM CONNECTION)
- THE WALL AND SOFFIT FRAMES ARE TO BE DESIGNED BY THE ARCHITECT OR ENGINEER OF RECORD IN COMPLIANCE WITH THE FLORIDA BUILDING CODE

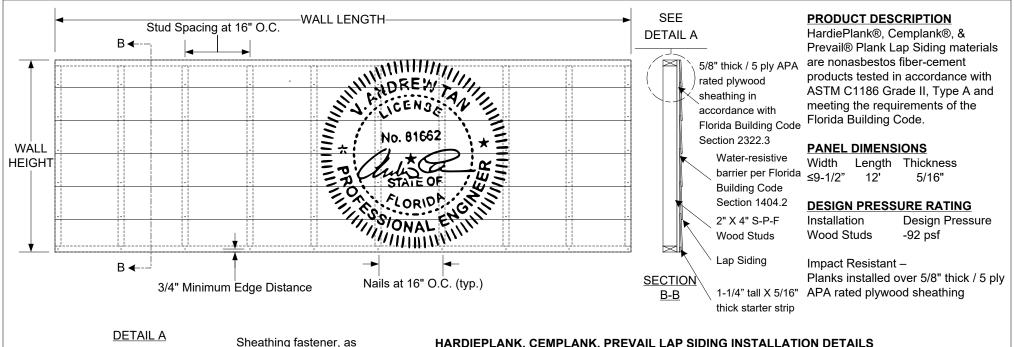
## **SHEATHING**

 NOMINAL 5/8" THICK / 5 PLY APA RATED PLYWOOD SHEATHING TO METAL STUDS AT 6" OC AT PANEL EDGES AND ALL INTERMEDIATE SUPPORTS USING A NO.8-18, 0.315" HEAD DIAMETER X 1-1/4" LONG BUGLE HEAD SCREW

## **CLADDING**

THE PANEL IS FASTENED WITH NO. 8-18, 0.315" HEAD DIAMETER X 1-5/8" LONG CORROSION RESISTANT RIBBED BUGLE HEAD SCREWS (SCREW SHALL HAVE AT LEAST 3 FULL THREADS PENETRATING THE METAL FRAMING), PLACE SCREWS 6" O.C. AT PANEL EDGES AND INTERMEDIATE STUDS

	HARDIEPANEL, CEMPANEL, PREVAIL PANEL INSTALLATION DETAILS METAL STUD CONSTRUCTION					
JamesHardie	James Hardie Building Products, Inc. 10901 Elm Avenue Fontana, CA 92337					
Phone: 909-356-6300	SIZE	FSCM NO		DWG NO		REV
Fax 909-427-0634	Α	A PNL-PLK-SOFF				
Creator: E. Gonzales	SCALE	1" = 1'-0"	Date: 4/24/2020	SHEET	4 OF 12	



## described in Note 1 Siding fastener, as described in Note 2 **PRODUCT REVISED** as complying with the Florida Building Code HardiePlank. NOA-No. 22-0315.07 Cemplank, Prevail Expiration Date 05/01/2027 Lap Siding Miami-Dade Product Control Water-resistive barrier per Florida Building Code Section 1404.2

5/8" thick / 5 ply APA rated

plywood sheathing fastened in accordance with Florida

**Building Code Section** 

2322.3

by the Architect or Engineer of Record in

compliance with the Florida Building Code.

2" X 4" S-P-F Wood Studs

## HARDIEPLANK. CEMPLANK. PREVAIL LAP SIDING INSTALLATION DETAILS

- All installation shall be done in conformance with this Notice of Acceptance, the manufacturer's installation recommendations, and the applicable sections of the Florida Building Code.
- Wood studs where HardiePlank, Cemplank, Prevail Lap Siding will be installed shall be designed by an Engineer or Architect per the Florida Building Code and the requirements of this N.O.A.
- [Note 1] 5/8" thick / 5 ply APA rated plywood sheathing shall be attached to the studs in accordance with Florida Building Code Section 2322.3.
- Planks shall be applied horizontally commencing from the bottom course of the wall with 1-1/4" wide laps at the top of the plank such that the exposure area of each plank is  $\leq 8-1/4$ " vertically.
- [Note 2] The siding fastener shall be a 2-1/2" long, 0.223" head diameter, 0.092" shank diameter, corrosion-resistant siding nail; The siding is fastened ≤ 8-1/4" O.C. vertically and 16" O.C. horizontally; fasteners are driven into wood studs through 5/8" thick / 5 ply APA rated plywood sheathing, fasteners are placed in the overlapping area approximately 3/4" from the bottom edge of the overlapping plank.
- Vertical joints shall be placed over studs.

SCALE

The planks shall be installed over 5/8" thick / 5 ply APA rated plywood sheathing supported by a minimum of 2"X4" S-P-F wood studs spaced a maximum of 16" O.C.

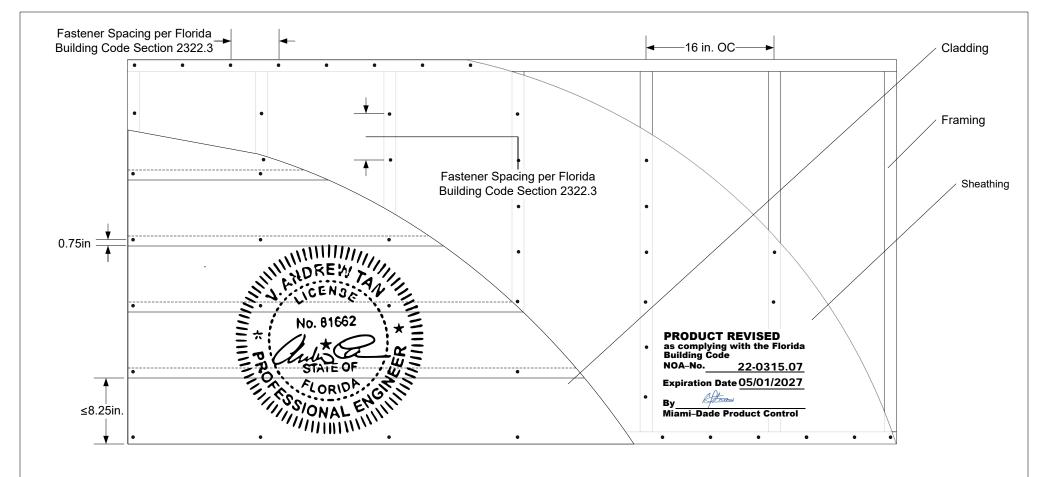


1/2" = 1'-0"

Date: 2/24/2022

SHEET

5 OF 12



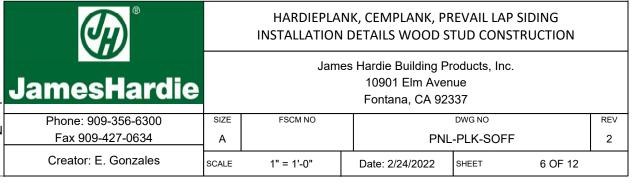
- NOMINAL 2" X 4" S-P-F WOOD STUDS 16" O.C. FASTENED WITH 3-1/2" 16d COMMON NAILS (2 PER TOP AND BOTTOM CONNECTION)
- THE WALL AND SOFFIT FRAMES ARE TO BE DESIGNED BY THE ARCHITECT OR ENGINEER OF RECORD IN COMPLIANCE WITH THE FLORIDA BUILDING CODE


## **SHEATHING**

 NOMINAL 5/8" THICK / 5 PLY APA RATED PLYWOOD SHEATHING FASTENED IN ACCORDANCE WITH FLORIDA BUILDING CODE SECTION 2322.3

## **CLADDING**

- PLANKS OVERLAP 1-1/4"
- THE EXPOSURE IS ≤8-1/4"
- THE PLANKS ARE FACE NAILED WITH 2-1/2" LONG, 0.223"
  HEAD DIAMETER, 0.092" SHANK DIAMETER, CORROSION-RESISTANT SIDING NAILS, PLACED 3/4" UP FROM THE
  BOTTOM EDGE OF THE PLANK AT EACH STUD LOCATION





### PRODUCT DESCRIPTION

HardiePlank®, Cemplank®, and Prevail® Plank Lap Siding materials are nonasbestos fiber-cement products tested in accordance with ASTM C1186 Grade II, Type A and meeting the requirements of the Florida Building Code.

## **PLANK DIMENSIONS**

Width Length Thickness ≤ 9-1/2" 12' 5/16"

## **DESIGN PRESSURE RATING**

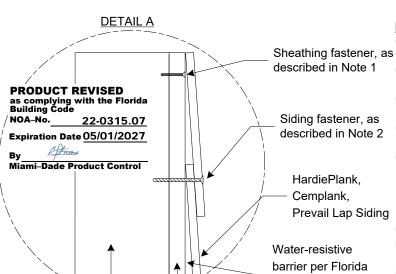
Installation Design Pressure Metal Studs -92 psf

Impact Resistant -Planks installed over 5/8" thick / 5 ply APA rated plywood sheathing

## HARDIEPLANK. CEMPLANK. PREVAIL LAP SIDING INSTALLATION DETAILS

- All installation shall be done in conformance with this Notice of Acceptance, the manufacturer's installation recommendations, and the applicable sections of the Florida Building Code.
- Metal studs where HardiePlank, Cemplank, Prevail Lap Siding will be installed shall be designed by an Engineer or Architect per the Florida Building Code and the requirements of this N.O.A.
- [Note 1] 5/8" thick / 5 ply APA rated plywood sheathing shall be attached to metal studs at 6"oc at panel edges and all intermediate supports using a No.8-18, 0.315" head diameter x 1-1/4" long bugle head screw
- Planks shall be applied horizontally commencing from the bottom course of the wall with 1-1/4" wide laps at the top of the plank such that the exposure area of each plank is ≤ 8-1/4" vertically.
- [Note 2] The siding fastener shall be a minimum No. 8-18, 0.315" head diameter X 2-1/4" long\* bugle head screw over metal studs (\*or screw shall have at least 3 full threads penetrating metal framing); The siding is fastened ≤ 8-1/4" O.C. vertically and 16" O.C. horizontally; fasteners are driven into metal studs through 5/8" thick / 5 ply APA rated plywood sheathing, fasteners are placed in the overlapping area approximately 3/4" from the bottom edge of the overlapping plank.
- Vertical joints shall be placed over studs.
- The planks shall be installed over 5/8" thick / 5 ply APA rated plywood sheathing supported by a minimum 20ga, Nominal 3-5/8" X 1-5/8" Metal C-studs spaced a maximum of 16" O.C.
- Fasteners shall have a minimum edge distance of 3/8".





**Building Code** Section 1404.2

5/8" thick / 5 ply APA rated

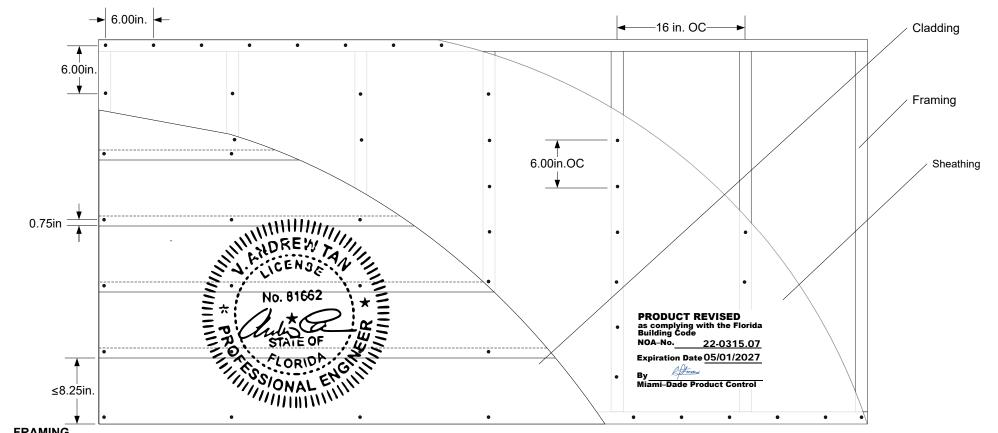
metal studs as described in

Note 1

20ga, 3-5/8" X 1-5/8" Metal C-stud

by the Architect or Engineer of Record in

compliance with the Florida Building Code.



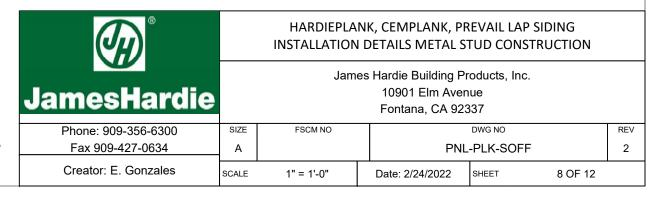
- NOMINAL 20 GAUGE 3-5/8" X 1-5/8" STEEL STUDS 16" O.C. FASTENED WITH 5/8" LONG RIBBED BUGLE HEAD SCREWS (2 PER TOP AND BOTTOM CONNECTION)
- THE WALL AND SOFFIT FRAMES ARE TO BE DESIGNED BY THE ARCHITECT OR ENGINEER OF RECORD IN COMPLIANCE WITH THE FLORIDA BUILDING CODE

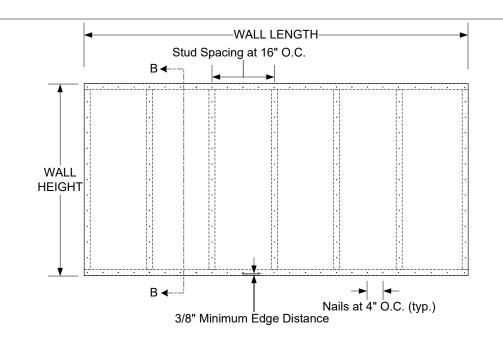
## **SHEATHING**

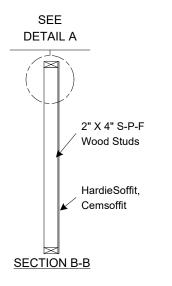
NOMINAL 5/8" THICK / 5 PLY APA RATED PLYWOOD SHEATHING TO METAL STUDS AT 6" OC AT PANEL EDGES AND ALL INTERMEDIATE SUPPORTS USING A NO.8-18, 0.315" HEAD DIAMETER X 1-1/4" LONG BUGLE **HEAD SCREW** 

## **CLADDING**

- PLANKS OVERLAP 1-1/4"
- THE EXPOSURE IS ≤ 8-1/4"
- THE PLANKS ARE FASTENED WITH NO. 8-18, 0.315" HEAD DIAMETER X 2-1/4" LONG CORROSION-RESISTANT RIBBED BUGLE HEAD SCREWS (SCREW SHALL HAVE AT LEAST 3 FULL THREADS PENETRATING THE METAL FRAMING), PLACED 3/4" UP FROM THE BOTTOM EDGE OF THE PLANK AT EACH STUD LOCATION







## PRODUCT DESCRIPTION


HardieSoffit® & Cemsoffit® materials are nonasbestos fiber-cement products tested in accordance with ASTM C1186 Grade II, Type A and meeting the requirements of the Florida Building Code.

## SOFFIT DIMENSIONS

Width Length Thickness 4' 8' 1/4"

## **DESIGN PRESSURE RATING**

Installation Design Pressure Wood Studs -70 psf



## **PRODUCT REVISED**

as complying with the Florida Building Code

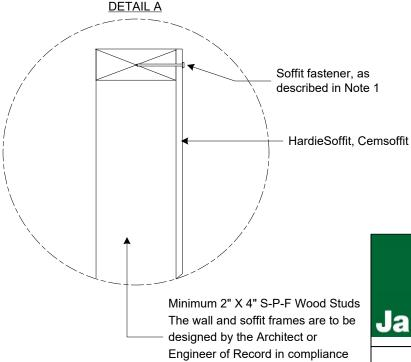
NOA-No. 22-0315.07

Expiration Date 05/01/2027





- All installation shall be done in conformance with this Notice of Acceptance, the manufacturer's installation recommendations, and the applicable sections of the Florida Building Code.
- Wood studs where HardieSoffit, Cemsoffit will be installed shall be designed by an Engineer or Architect per the Florida Building Code and the requirements of this N.O.A.
- The soffit shall be installed over minimum 2"X4" S-P-F wood studs spaced a maximum of 16" O.C.
- [Note 1] The soffit fastener shall be a 2" long, 0.223" head diameter, 0.092" shank diameter, corrosion resistant siding nail; the fasteners shall be spaced at 4" O.C. at panel edges and intermediate studs; the fasteners shall be driven into wood studs located at 16" O.C.
- Fasteners shall have a minimum edge distance of 3/8" and a minimum clearance of 2" from corners.



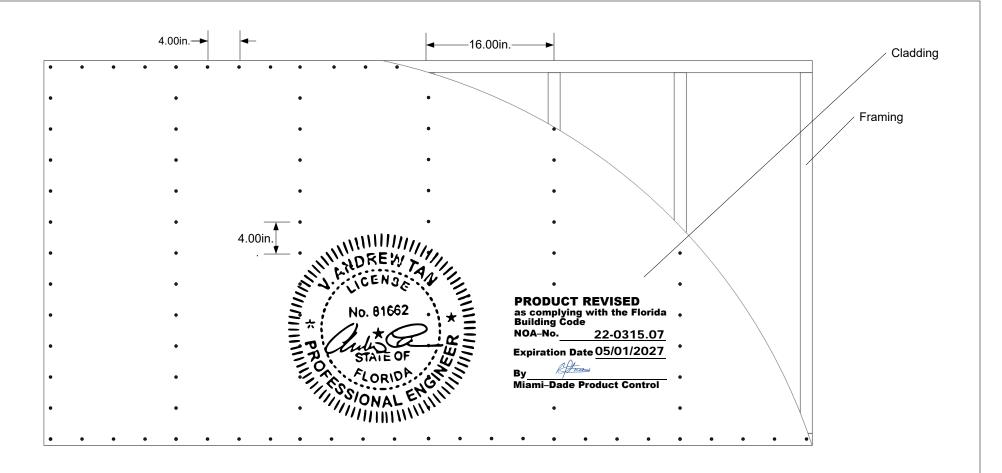
with the Florida Building Code.

# JamesHardie Phone: 909-356-6300

## HARDIESOFFIT, CEMSOFFIT PANEL INSTALLATION DETAILS WOOD STUD CONSTRUCTION

James Hardie Building Products, Inc. 10901 Elm Avenue Fontana, CA 92337

Phone: 909-356-6300	SIZE	FSCM NO	DWG NO		REV	
Fax 909-427-0634	Α		PNL-PLK-SOFF		2	
Creator: E. Gonzales	SCALE	1/2" = 1'-0"	Date: 2/24/2022 SHEET 9 OF 1		9 OF 12	



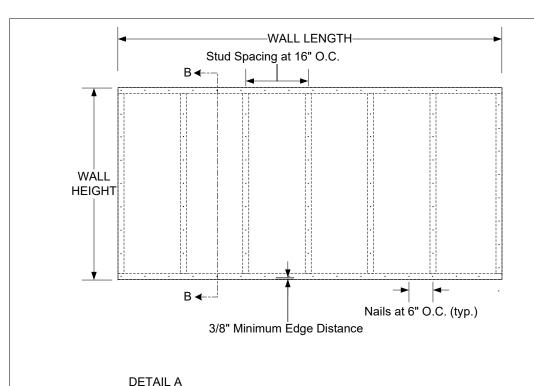
NOMINAL 2" X 4" S-P-F WOOD STUDS 16" O.C. FASTENED WITH 3-1/2" 16d COMMON NAILS (2 PER TOP AND BOTTOM CONNECTION)

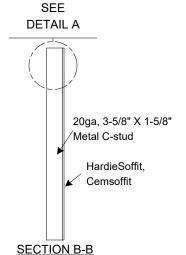
THE WALL AND SOFFIT FRAMES ARE TO BE DESIGNED BY THE ARCHITECT OR ENGINEER OF RECORD IN COMPLIANCE WITH THE FLORIDA BUILDING CODE

## **CLADDING**

THE SOFFIT IS FASTENED WITH 2" LONG, 0.223" HEAD DIAMETER, 0.092" SHANK DIAMETER, CORROSION RESISTANT SIDING NAILS, PLACE NAILS 4" O.C. AT PANEL EDGES AND INTERMEDIATE STUDS

	HARDIESOFFIT, CEMSOFFIT PANEL INSTALLATION DETAILS WOOD STUD CONSTRUCTION					
JamesHardie	James Hardie Building Products, Inc. 10901 Elm Avenue Fontana, CA 92337					
Phone: 909-356-6300	SIZE	FSCM NO		DWG NO		REV
Fax 909-427-0634	Α	A PNL-PLK-SOFF				
Creator: E. Gonzales	SCALE	1" = 1'-0"	Date: 2/24/2022	SHEET	10 OF 12	ı





## PRODUCT DESCRIPTION

HardieSoffit® & Cemsoffit® materials are nonasbestos fiber-cement products tested in accordance with ASTM C1186 Grade II, Type A and meeting the requirements of the Florida Building Code.

### SOFFIT DIMENSIONS

Width Length Thickness 8' 1/4"

## **DESIGN PRESSURE RATING**

Installation **Design Pressure** Metal Studs

PRODUCT REVISED

as complying with the Florida Building Code NOA-No. 22-0315.07

Expiration Date 05/01/2027

Miami-Dade Product Control

## HARDIESOFFIT, CEMSOFFIT PANEL INSTALLATION DETAILS

- All installation shall be done in conformance with this Notice of Acceptance, the manufacturer's installation recommendations, and the applicable sections of the Florida Building Code.
- Metal studs where HardieSoffit. Cemsoffit will be installed shall be designed by an Engineer or Architect per the Florida Building Code and the requirements of this N.O.A.
- The soffit shall be installed over minimum 20ga, Nominal 3-5/8" X 1-5/8" Metal C-studs spaced a maximum of 16" O.C.
- [Note 1] The soffit fastener shall be a minimum No. 8-18, 0.315" head diameter X 1-1/4" long\* ribbed bugle head screw (\*or screw shall have at least 3 full threads penetrating metal framing);the fasteners shall be spaced at 6" O.C. at panel edges and intermediate studs; the fasteners shall be driven into metal studs located at 16" O.C.
- Fasteners shall have a minimum edge distance of 3/8" and a minimum clearance of 2" from corners.

## Soffit fastener, as described in Note 1 HardieSoffit, Cemsoffit 20ga, 3-5/8" X 1-5/8" Metal C-stud

of Record in compliance with the

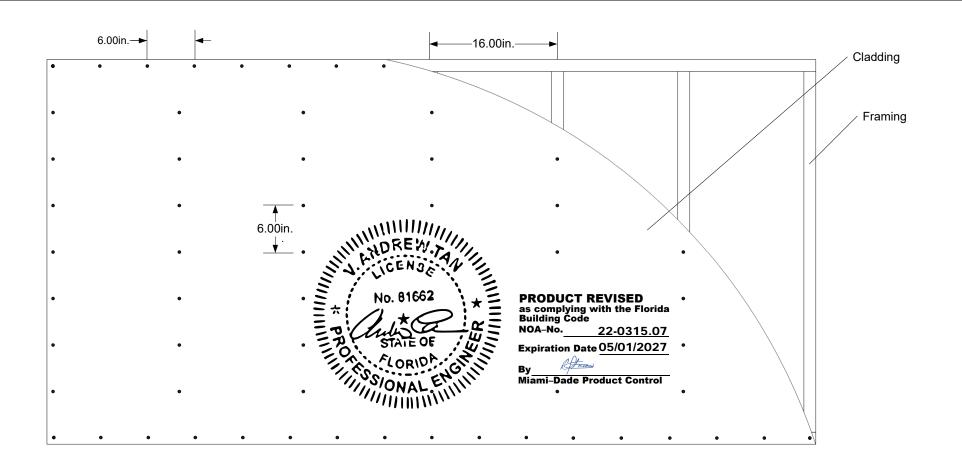
Florida Building Code.

**JamesHardie** The wall and soffit frames are to be designed by the Architect or Engineer

## HARDIESOFFIT, CEMSOFFIT PANEL INSTALLATION DETAILS METAL STUD CONSTRUCTION

James Hardie Building Products, Inc. 10901 Elm Avenue Fontana, CA 92337

Phone: 909-356-6300 FSCM NO DWG NO SIZE REV Fax 909-427-0634 PNL-PLK-SOFF Α 2 Creator: E. Gonzales SCALE 1/2" = 1'-0" Date: 2/242022 SHEET 11 OF 12



- NOMINAL 20 GAUGE 3-5/8" X 1-5/8" STEEL STUDS 16" O.C. FASTENED WITH 5/8" WAFER HEAD SCREWS (2 PER TOP AND BOTTOM CONNECTION)
- THE WALL AND SOFFIT FRAMES ARE TO BE DESIGNED BY THE ARCHITECT OR ENGINEER OF RECORD IN COMPLIANCE WITH THE FLORIDA BUILDING CODE

## **CLADDING**

THE SOFFIT IS FASTENED WITH NO. 8-18, 0.315" HEAD DIAMETER X 1-1/4" LONG CORROSION RESISTANT RIBBED BUGLE HEAD SCREWS (SCREW SHALL HAVE AT LEAST 3 FULL THREADS PENETRATING THE METAL FRAMING), PLACE SCREWS 6" O.C. AT PANEL EDGES AND INTERMEDIATE STUDS

