

E.S. Windows, LLC 3550 NW 49 Street Miami, FL 33142

Scope:

This NOA is being issued under the applicable rules and regulations governing the use of construction materials. The documentation submitted has been reviewed and accepted by Miami-Dade County RER -Product Control Section to be used in Miami Dade County and other areas where allowed by the Authority Having Jurisdiction (AHJ).

This NOA shall not be valid after the expiration date stated below. The Miami-Dade County Product Control Section (In Miami Dade County) and/or the AHJ (in areas other than Miami-Dade County) reserve the right to have this product or material tested for quality assurance purposes. If this product or material fails to perform in the accepted manner, the manufacturer will incur the expense of such testing and the AHJ may immediately revoke, modify, or suspend the use of such product or material within their jurisdiction. RER reserves the right to revoke this acceptance, if it is determined by Miami-Dade County Product Control Section that this product or material fails to meet the requirements of the applicable building code.

This product is approved as described herein and has been designed to comply with the Florida Building Code, including the High Velocity Hurricane Zone.

DESCRIPTION: Series "6000-3 Track" Aluminum Sliding Glass Doors -LMI

APPROVAL DOCUMENT: Drawing No. **18-35D Rev C**, titled "Series-6000-3 Track Alum Sliding Glass Door (LMI)", sheets 1 through 12 of 12, prepared by Al-Farooq Corporation, dated 03-09-18 and last revised on JUL 17, 2023 signed and sealed by Jalal Farooq, P.E., bearing the Miami-Dade County Product Control Renewal stamp with the Notice of Acceptance number and expiration date by the Miami-Dade County Product Control Section.

MISSILE IMPACT RATING: Large and Small Missile Impact Resistant

Limitations: (6) Panels or less configured options (see sheet <u>3</u>), not to exceed tested frame/panel area and tested panel height.

LABELING: Each unit shall bear a permanent label with the manufacturer's name or logo, **Barranquilla**, **Columbia** and series and following statement: "Miami-Dade County Product Control Approved", noted herein.

RENEWAL of this NOA shall be considered after a renewal application has been filed and there has been no change in the applicable building code negatively affecting the performance of this product.

TERMINATION of this NOA will occur after the expiration date or if there has been a revision or change in the materials, use, and/or manufacture of the product or process. Misuse of this NOA as an endorsement of any product, for sales, advertising or any other purposes shall automatically terminate this NOA. Failure to comply with any section of this NOA shall be cause for termination and removal of NOA.

ADVERTISEMENT: The NOA number preceded by the words Miami-Dade County, Florida, and followed by the expiration date may be displayed in advertising literature. If any portion of the NOA is displayed, then it shall be done in its entirety.

INSPECTION: A copy of this entire NOA shall be provided to the user by the manufacturer or its distributors and shall be available for inspection at the job site at the request of the Building Official.

This NOA **renews** NOA# **23-0724.17** and consists of this page 1 and evidence pages E-1, E-2, E-3 and E-4, as well as approval document mentioned above.

The submitted documentation was reviewed by Ishaq I. Chanda, P.E.

Ishag 1. Chank



NOA No. 24-0312.05 Expiration Date: August 22, 2029 Approval Date: May 23, 2024 Page 1

1. EVIDENCE SUBMITTED UNDER PREVIOUS NOA's

A. DRAWINGS

- 1. Manufacturer's die drawings and sections.
- 2. Drawing No. **W18-35D**, titled "Series-6000-3 Track Alum Sliding Glass Door (LMI)", sheets 1 through 12 of 12, prepared by Al-Farooq Corporation, dated 03/09/2018 with revision A dated 11/26/2018, signed and sealed by Javad Ahmad, P.E.

B. TESTS

- 1. Test reports on: 1) Air Infiltration Test, per FBC, TAS 202-94
 - 2) Uniform Static Air Pressure Test, Loading per FBC TAS 202-94
 - 3) Water Resistance Test, per FBC, TAS 202-94
 - 4) Large Missile Impact Test per FBC, TAS 201-94
 - 5) Cyclic Wind Pressure Loading per FBC, TAS 203-94
 - 6) Forced Entry Test, per FBC 2411 3.2.1, TAS 202-94

Along with marked-up drawings and installation diagram of OXXXXX aluminum SGD, prepared by Fenestration Testing Laboratories, Test Report No. **FTL-8721**, dated 03/08/17, signed and sealed by Idalmis Ortega, P.E.

C. CALCULATIONS

- 1. Anchor verification calculations and structural analysis, complying with FBC-2017, prepared by Al-Farooq Corporation, dated 08/30/2017 and last revised on 01/19/2018, signed and sealed by Javad Ahmad, P.E. *(Submitted under NOA#16-1130.03)*
- 2. Glazing complies w/ ASTM E1300-09.

D. QUALITY ASSURANCE

1. Miami Dade Department of Regulatory and Economic Resources (RER).

E. MATERIAL CERTIFICATIONS

1. NOA No. 17-0808.02 issued to Kuraray America, Inc. for their "SentryGlas® (Clear and White) Glass Interlayers" dated 12/28/17, expiring on 07/04/23.

F. STATEMENTS

- 1. Statement letter of conformance, complying with **FBC 6th Edition (2017)**, dated January 12, 2018, issued by Al-Farooq Corporation, signed and sealed by Javad Ahmad, P.E. *(Submitted under NOA#16-1130.03)*
- 2. Lab compliance as part of the above referenced test report.
- Distribution agreement between ES Windows-Energia Solar, SA, Colombia and ES Windows, LLC, USA, dated 10/29/10, signed by MS Carla Torrente and Andres Chomaro, respectively. (Submitted under NOA#15-0430.04)

G. OTHER

1. This is a Spin-off from NOA# 16-1130.03 (previous NOA#15-0430.04).

Ishaq 1. Chank

Ishaq I. Chanda, P.E. Product Control Unit Supervisor NOA No. 24-0312.05 Expiration Date: August 22, 2029 Approval Date: May 23, 2024

2. NEW EVIDENCE SUBMITTED

A. DRAWINGS

1. None.

B. TESTS

1. None

C. CALCULATIONS

1. None.

D. QUALITY ASSURANCE

1. Miami-Dade Department of Regulatory and Economic Resources (RER)

E. MATERIAL CERTIFICATIONS

1. Notice of Acceptance No. 20-0915.19 issued to Kuraray America, Inc. for their "SentryGlas® (Clear and White) Glass Interlayers" dated 11/19/20, expiring on 07/04/23.

F. STATEMENTS

1. Statement letter of conformance, complying with **FBC** 7th **Edition (2020)**, dated July 02, 2021, issued by Al-Farooq Corporation, signed and sealed by Jalal Farooq, P.E.

G. OTHERS

1. Notice of Acceptance No. 18-1004.05, issued to E.S. Windows, LLC., for their Series "6000-3 Track" Aluminum Sliding Glass Doors –LMI, approved on 08/22/19 and expiring on 08/22/24.

Ishag 1. Chank

3. EVIDENCE SUBMITTED under previous approval

A. DRAWINGS

1. Drawing No. 18-35D Rev C, titled "Series-6000-3 Track Alum Sliding Glass Door (LMI)", sheets 1 through 12 of 12, prepared by Al-Farooq Corporation, dated 03-09-18 and last revised on JUL 17, 2023 signed and sealed by Jalal Farooq, P.E.

B. TESTS

1. None.

C. CALCULATIONS

1. None.

D. QUALITY ASSURANCE

1. Miami-Dade Department of Regulatory and Economic Resources (RER)

E. MATERIAL CERTIFICATIONS

1. Notice of Acceptance No. 22-1116.01 issued to Kuraray America, Inc. for their "SentryGlas® (Clear and White) Glass Interlayers", expiring on 07/04/28.

F. STATEMENTS

1. Statement letter of conformance, complying with **FBC 8th Edition (2023)**, dated July 17, 2023, issued by Al-Farooq Corporation, signed and sealed by Jalal Farooq, P.E.

G. OTHERS

- 1. This NOA revises NOA# 21-0719.06 and updates to FBC 2023, expiring 08/22/24.
- 2. Distribution agreement between ES Windows, LLC (distributor) and Energia Solar, S.A, (manufacturer, dated 08/01/18, signed by MS. Carla Garcia (MGR) and Ms. Evelyn Deas (MGR) respectively (submitted under previous approvals).

Ishag 1. Chank

Ishaq I. Chanda, P.E. Product Control Unit Supervisor NOA No. 24-0312.05 Expiration Date: August 22, 2029 Approval Date: May 23, 2024

4. NEW EVIDENCE SUBMITTED

A. DRAWINGS

1. Drawing No. 18-35D Rev C, titled "Series-6000-3 Track Alum Sliding Glass Door (LMI)", sheets 1 through 12 of 12, prepared by Al-Farooq Corporation, dated 03-09-18 and last revised on JUL 17, 2023 signed and sealed by Jalal Farooq, P.E.

B. TESTS

1. None.

C. CALCULATIONS

1. None.

D. QUALITY ASSURANCE

1. Miami-Dade Department of Regulatory and Economic Resources (RER)

E. MATERIAL CERTIFICATIONS

1. Notice of Acceptance No. 22-1116.01 issued to Kuraray America, Inc. for their "SentryGlas® (Clear and White) Glass Interlayers", expiring on 07/04/28.

F. STATEMENTS

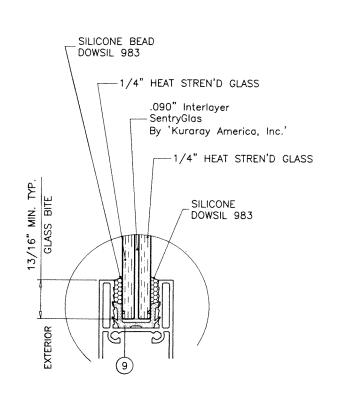
- 1. Statement letter of conformance, complying with **FBC 8th Edition (2023)**, dated 03/07/24, issued by Al-Farooq Corporation, signed and sealed by Jalal Farooq, P.E
- 2. Statement letter of conformance, complying with FBC 8th Edition (2023), dated July 17, 2023, issued by Al-Farooq Corporation, signed and sealed by Jalal Farooq, P.E. (submitted under previous approval)

G. OTHERS

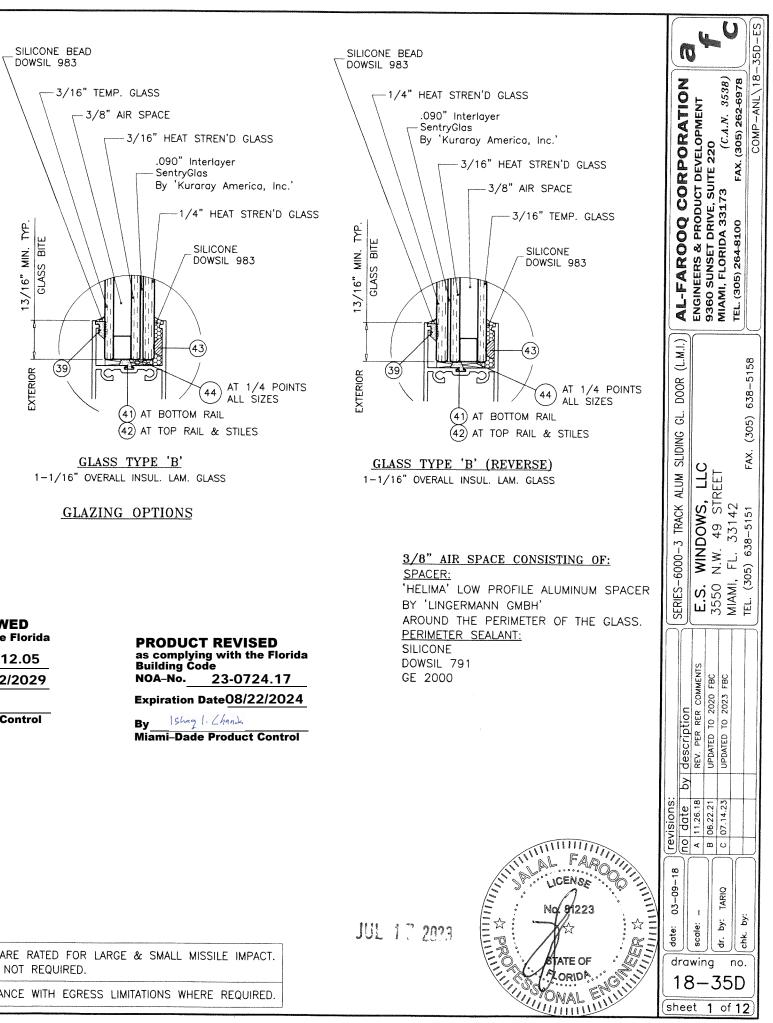
- 1. This NOA renews NOA# 23-0724.17 and updates to FBC 2023, expiring 08/22/29.
- 2. Distribution agreement between ES Windows, LLC (distributor) and Energia Solar, S.A, (manufacturer, dated 08/01/18, signed by MS. Carla Garcia (MGR) and Ms. Evelyn Deas (MGR) respectively (submitted under previous approvals).

Ishag 1. Chank

Ishaq I. Chanda, P.E. Product Control Unit Supervisor NOA No. 24-0312.05 Expiration Date: August 22, 2029 Approval Date: May 23, 2024



GLASS TYPE 'A' 9/16" OVERALL LAM. GLASS



SERIES-6000-3 TRACK ALUMINUM SLIDING GLASS DOOR

SEE SHEET 4 FOR DESIGN LOAD CAPACITY OF DESIRED GLASS SIZE AND REQUIRED REINFORCING.

USING CHART ON SHEET 5 SELECT ANCHOR OPTION WITH DESIGN RATING MORE THAN DESIGN LOADS REQUIRED.

LOWER DESIGN PRESSURES FROM GLASS OR ANCHOR CHARTS WILL APPLY TO ENTIRE SYSTEM.

THIS PRODUCT HAS BEEN DESIGNED AND TESTED TO COMPLY WITH THE REQUIREMENTS OF THE 2020 (7TH EDITION)/2023 (8TH EDITION) FLORIDA BUILDING CODE INCLUDING HIGH VELOCITY HURRICANE ZONE (HVHZ).

1BY OR 2BY WOOD BUCKS & BUCK FASTENERS BY OTHERS, MUST BE DESIGNED AND INSTALLED ADEQUATELY TO TRANSFER APPLIED PRODUCT LOADS TO THE BUILDING STRUCTURE.

ANCHORS SHALL BE CORROSION RESISTANT, SPACED AS SHOWN ON DETAILS AND INSTALLED PER MANUF'S INSTRUCTIONS. SPECIFIED EMBEDMENT TO BASE MATERIAL SHALL BE BEYOND WALL DRESSING OR STUCCO.

A LOAD DURATION INCREASE IS USED IN DESIGN OF ANCHORS INTO WOOD ONLY.

ALL SHIMS TO BE HIGH IMPACT, NON-METALLIC AND NON-COMPRESSIBLE.

MATERIALS INCLUDING BUT NOT LIMITED TO STEEL/METAL SCREWS, THAT COME INTO CONTACT WITH OTHER DISSIMILAR MATERIALS SHALL MEET THE REQUIREMENTS OF THE 2020/2023 FLORIDA BLDG. CODE & ADOPTED STANDARDS.

THIS PRODUCT APPROVAL IS GENERIC AND DOES NOT PROVIDE INFORMATION FOR A SITE SPECIFIC PROJECT, i.e. LIFE SAFETY OF THIS PRODUCT, ADEQUACY OF STRUCTURE RECEIVING THIS PRODUCT AND SEALING AROUND OPENING FOR WATER INFILTRATION RESISTANCE ETC.

CONDITIONS NOT SHOWN IN THIS DRAWING ARE TO BE ANALYZED SEPARATELY, AND TO BE REVIEWED BY BUILDING OFFICIAL.

DESIGN LOADS SHOWN ARE BASED ON 'ALLOWABLE STRESS DESIGN (ASD)'

PRODUCT RENEWED

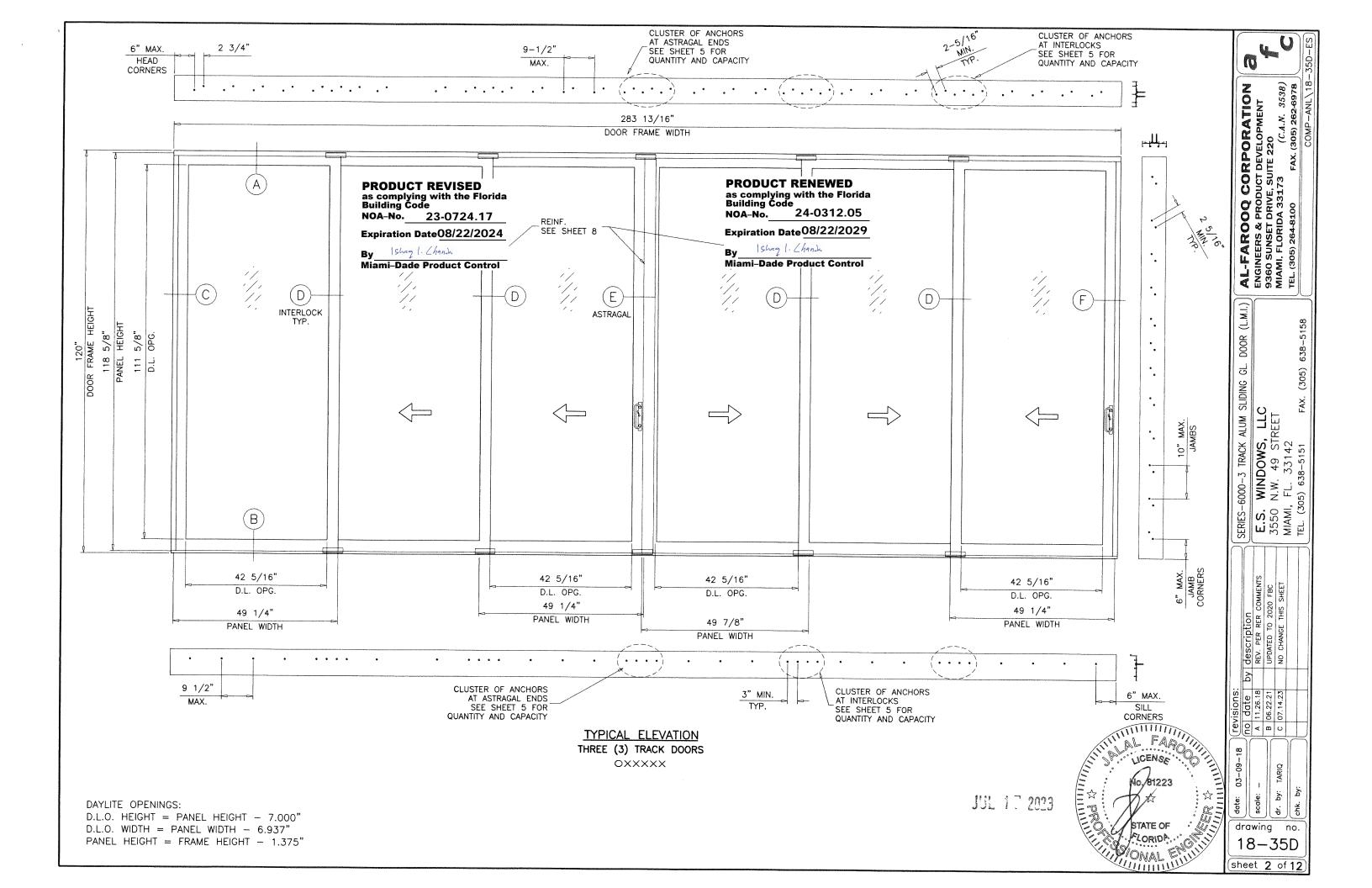
as complying with the Florida Building Code NOA-No. 24-0312.05

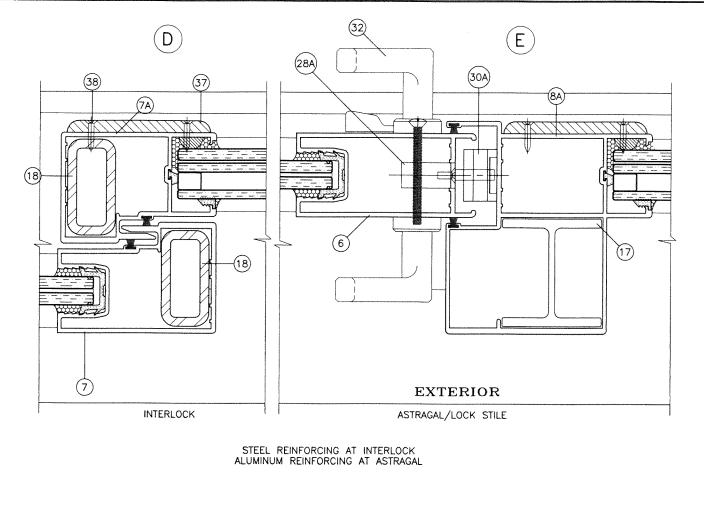
Expiration Date 08/22/2029

Shag 1. Chands Bv Miami-Dade Product Control

THESE DOORS ARE RATED FOR LARGE & SMALL MISSILE IMPACT. SHUTTERS ARE NOT REQUIRED

VERIFY COMPLIANCE WITH EGRESS LIMITATIONS WHERE REQUIRED.





PRODUCT as complyin Building Co	「 RENEWED og with the Florida de
NOA-No.	24-0312.05
Expiration D	ate08/22/2029
By Shag	1. Chandes

PRODUCT REVISED as complying with the Florida Building Code NOA-No. 23-0724.17

Expiration Date08/22/2024

By Ishag I. Chank Miami-Dade Product Control

PANEL WIDTH	NEL WIDTH DOOR FRAME GLASS TYPE 'A'		YPE 'A'	GLASS TYPE 'B'		GLASS TYPE 'B' REVERSE		DRATION LOPMENT 20 (C.A.N. 3538) 305) 262-6978 305) 262-6978		
NOMINAL INCHES	HEIGHT INCHES	EXT. (+)	INT. (-)	EXT. (+)	INT. (-)	EXT. (+)	INT. (-)		┢	(U.A.N. 3538) FAX. (305) 262-6978
36		85.0	110.0	85.0	110.0	85.0	110.0	CORPORATIO	ENGINEERS & PRODUCT DEVELOPMENT 9360 SUNSET DRIVE, SUITE 220	. 62-
40		85.0	110.0	85.0	110.0	85.0	110.0		Z Z	U.A.N. 05) 262
44		85.0	110.0	85.0	110.0	85.0	110.0		SC	3 is
48		85.0	110.0	85.0	110.0	85.0	110.0	Ă	З й М	Ň
50	82	81.6	110.0	81.6	110.0	81.6	105.6	1 CC	ōĔ	
53		77.0	110.0	77.0	110.0	77.0	99.6	1 S	ក្ខនុ	2
56		72.9	110.0	72.9	110.0	72.9	94.3		DO NO	1
60		68.0	104.0	68.0	104.0	68.0	88.0	8	R R S	100
36		85.0	110.0	85.0	110.0	85.0	110.0	AL-FAROOQ	ENGINEERS & PRODUCT DEVELC 9360 SUNSET DRIVE, SUITE 220 MIAMAL FLODING 2220	TEL. (305) 264-8100
40		85.0	110.0	85.0	110.0	85.0	110.0	Ř	NSI NSI	ŝ č
44		85.0	110.0	85.0	110.0	85.0	110.0	14	E IN	ୁ ନି
48	-	85.0	110.0	85.0	110.0	85.0	110.0		N OS	Ē.
50	96	81.6	110.0	81.6	110.0				N N N	LEL LEL
53		77.0	110.0	77.0	110.0	81.6 77.0	105.6 99.6			
56	-	72.9	110.0	72.9	110.0			(L.M.I.)		
60		68.0	104.0			72.9	94.3	[-N		
36		68.0 85.0		68.0 85.0	104.0	68.0	88.0			
40	ł		110.0	85.0	110.0	85.0	110.0	DOOR		
40	}	85.0	110.0	85.0	110.0	85.0	110.0	CL.		
	102	85.0	110.0	85.0	110.0	85.0	110.0	1 1		
48	102	85.0	110.0	85.0	110.0	85.0	110.0	SLIDING		
50	ŀ	81.6	110.0	81.6	110.0	81.6	105.6		Ο.	
53	ŀ	77.0	110.0	77.0	110.0	77.0	99.6	B		
56		72.9	110.0	72.9	110.0	72.9	94.3	SERIES-6000-3 TRACK ALUM	S, LL Stree	
36	ļ	85.0	110.0	85.0	110.0	85.0	110.0	Ŋ		33142
40		85.0	110.0	85.0	110.0	85.0	110.0	TR/	40 49	. 33142
44	108	85.0	110.0	85.0	110.0	85.0	110.0	m I	9	(1
48	ŀ	85.0	110.0	85.0	110.0	85.0	110.0	8	NIN NN NN NN	
50	ŀ	81.6	110.0	81.6	110.0	81.6	105.6	- 9(
53		77.0	110.0	77.0	110.0	77.0	99.6	SIES	E.S. 3550	AN
36	-	85.0	110.0	85.0	110.0	85.0	110.0	ES	Шΰ	Σ
40	-	85.0	110.0	85.0	110.0	85.0	110.0	\int		
44	114 -	85.0	110.0	85.0	110.0	85.0	110.0			
48		85.0	110.0	85.0	110.0	85.0	110.0			
50		81.6	105.6	81.6	105.6	81.6	105.6		SHEET FBC	SHEET
36		85.0	110.0	85.0	110.0	85.0	110.0			
40	120	85.0	110.0	85.0	110.0	85.0	110.0	L O		I
44	-	85.0	110.0	85.0	110.0	85.0	110.0	description	NO CHANGE UPDATED TO	CHANGE
48		85.0	110.0	85.0	110.0	85.0	110.0	SCI	DATE	5
								by I d	NON NGU	2
								:. 	.18	57
								revision: no date	11.26.18 06.22.21	07.14.23
								no Ce		 د
					NILL AL	FAD	ITT			\dashv
				/~	I'M ALA	CENSE	-0-1-)	-18		
					. J	1		03-09-18	11 0	IAKIO
				/		oy 81223		03-	11	11 .
		JUL 1	~ 2022	2	3 [] /]	Y☆	: ☆ Ξ	ë	scale:	<u>s</u> -
		JULI	6 bund	1	3:/V	/	R.S.	date:	sco sco	
USTS)					<u>~</u> /. //s	TATE OF		dra	wing	no
5515)				T.	. K. K. K	ZORIDA	C. T.		3–3	
219				```		MAN E	NIII			
219					XXX C	WAL E	1111		et 4	

NOTE:
GLASS CAPACITIES ON THIS SHEET ARE
BASED ON ASTM E1300-09 (3 SEC. GUSTS)
AND FLORIDA BUILDING COMMISSION
DECLARATORY STATEMENT DCA05-DEC-219

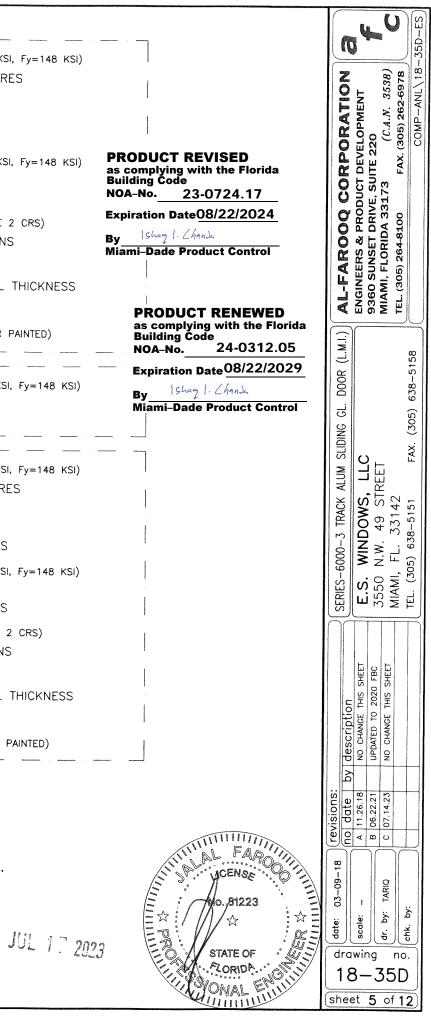
		ANCHOR	TYPE 'A'	ANCHOR TYPE 'B'	ANCHOR TYPE 'C'			ANCHOR	TYPE 'B'
AVERAGE ANEL WIDTH	DOOR FRAME HEIGHT	6 ANCHORS AT MTG. STILE ENDS	7 ANCHORS AT MTG. STILE ENDS	6 ANCHORS AT MTG. STILE ENDS	6 ANCHORS AT MTG. STILE ENDS	AVERAGE	DOOR FRAME HEIGHT	4 ANCHORS AT MTG. STILE ENDS	5 ANCHORS AT MTG. STILE ENDS
INCHES	INCHES	INT. (-)	INT. ()	INT. (-)	INT. (-)	INCHES	INCHES	INT. (-)	INT. (-)
30		110.0	110.0	110.0	110.0	30		110.0	110.0
36		110.0	110.0	110.0	110.0	36		110.0	110.0
40		110.0	110.0	110.0	110.0	40		110.0	110.0
42		110.0	110.0	110.0	110.0	42		110.0	110.0
44	82	110.0	110.0	110.0	110.0	44	82	110.0	110.0
48		110.0	110.0	110.0	110.0	48		110.0	110.0
50		110.0	110.0	110.0	110.0	50		110.0	110.0
53		110.0	110.0	110.0	110.0	53		110.0	110.0
56		110.0	110.0	110.0	110.0	56		110.0	110.0
60		110.0	110.0	110.0	110.0	60		110.0	110.0
30		110.0	110.0	110.0	110.0	30		110.0	110.0
36		110.0	110.0	110.0	110.0	36		110.0	110.0
40		110.0	110.0	110.0	110.0	40		110.0	110.0
42		110.0	110.0	110.0	110.0	42		110.0	110.0
44	96	110.0	110.0	110.0	110.0	44	96	110.0	110.0
48		110.0	110.0	110.0	110.0	48		110.0	110.0
50		110.0	110.0	110.0	110.0	50		110.0	110.0
53		110.0	110.0	110.0	110.0	53		110.0	110.0
56		94.3	94.3	94.3	94.3	56		94.3	94.3
60		88.0	88.0	88.0	88.0	60		88.0	88.0
30		110.0	110.0	110.0	110.0	30		110.0	110.0
36		110.0	110.0	110.0	110.0	36	102 -	110.0	110.0
40		110.0	110.0	110.0	110.0	40		110.0	110.0
42		110.0	110.0	110.0	110.0	42		110.0	110.0
44	102	110.0	110.0	110.0	110.0	44		110.0	110.0
48		110.0	110.0	110.0	110.0	48		110.0	110.0
50		107.3	110.0	110.0	110.0	50		110.0	110.0
53		99.6	99.6	99.6	99.6	53		99.6	99.6
56		94.3	94.3	94.3	94.3	56		94.3	94.3
30		110.0	110.0	110.0	110.0	30		110.0	110.0
36		110.0	110.0	110.0	110.0	36		110.0	110.0
40		110.0	110.0	110.0	110.0	40		110.0	110.0
42		110.0	110.0	110.0	110.0	42		110.0	110.0
44	108	109.1	110.0	110.0	110.0	44	108	110.0	110.0
48	ł	102.4	110.0	110.0	110.0	48	ŀ	110.0	110.0
50		99.5	105.6	105.6	105.6	50		105.6	105.6
53	ŀ	95.6	99.6	99.6	99.6	53		99.6	99.6
30		110.0	110.0	110.0	110.0	30		110.0	110.0
36		110.0	110.0	110.0	110.0	36		110.0	110.0
40		109.8	110.0	110.0	110.0	40	F	110.0	110.0
42	114	105.7	110.0	110.0	110.0	42	114	110.0	110.0
44		102.0	110.0	110.0	110.0	44		110.0	110.0
48		95.6	110.0	110.0	110.0	48		104.0	110.0
50		92.8	108.3	110.0	110.0	50	ŀ	101.0	110.0
30		110.0	110.0	110.0	110.0	30		110.0	110.0
36		110.0	110.0	110.0	110.0	36	-	110.0	110.0
40		103.2	110.0	110.0	110.0	40		110.0	110.0
42	120	99.3	110.0	110.0	110.0	42	120	108.1	110.0
44	ŀ	95.8	110.0	110.0	110.0	44	ŀ	104.2	110.0
48	ŀ	89.6	104.6	110.0	110.0	48	ŀ	97.5	110.0
				+) Dp = 85 PSF MA			1	· · -	

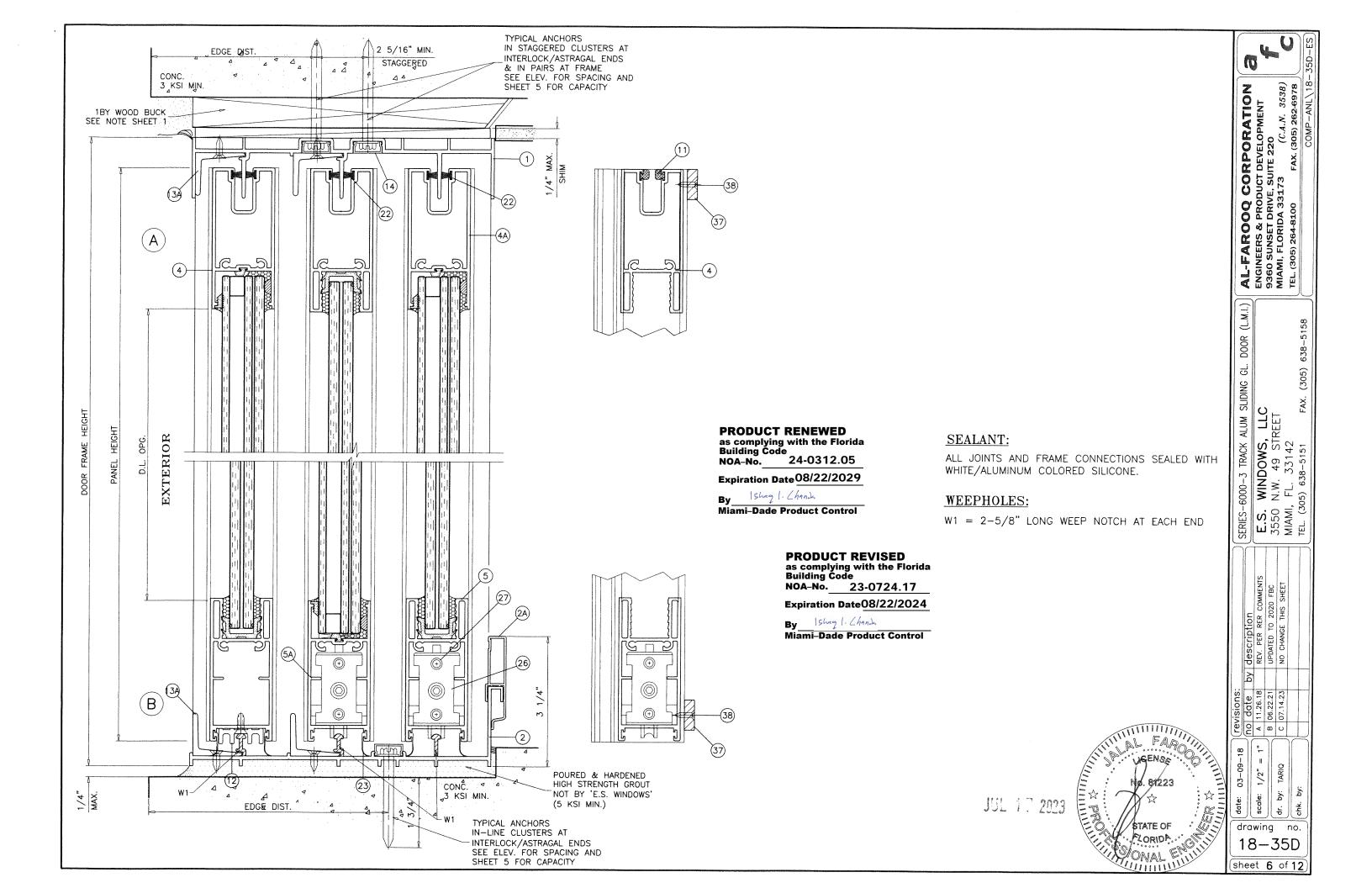
TYPICA	L ANCHORS: SEE ELEV. FOR SPACING
TYPE 'A'-	1/4" DIA. ULTRACON+ BY 'DEWALT' (Fu=164 KSI, Fy=148 K
	INTO 2BY WOOD BUCKS OR WOOD STRUCTURES 1-1/2" MIN. PENETRATION INTO WOOD
-	THRU 1BY BUCKS INTO CONCRETE 1-1/2" MIN. EMBED INTO CONCRETE
TYPE 'B'-	1/4" DIA. ULTRACON+ BY 'DEWALT' (Fu=164 KSI, Fy=148 KSI
	DIRECTLY INTO CONCRETE 1-1/2" MIN. EMBED
TYPE 'C'-	#14 SMS OR SELF DRILLING SCREWS (GRADE 2 CRS)
	INTO MIAMI-DADE COUNTY APPROVED MULLIONS OR
	INTO METAL STRUCTURES (3) THREADS MIN. TO EXTEND BEYOND METAL THICKNESS ALUMINUM: $1/8$ " THK. MIN. (6063–T5 MIN.) STEEL: $1/8$ " THK. MIN. (Fy = 36 KSI MIN.) (STEEL IN CONTACT WITH ALUMINUM TO BE PLATED OR PAINTED)
	AT SILL
TYPE 'B'-	1/4" DIA. ULTRACON+ BY 'DEWALT' (Fu=164 KSI, Fy=148 KS DIRECTLY INTO CONCRETE 1-3/4" MIN. EMBED
	AT JAMBS
TYPE 'A'-	1/4" DIA. ULTRACON+ BY 'DEWALT' (Fu=164 KSI, Fy=148 KS
	INTO 2BY WOOD BUCKS OR WOOD STRUCTURES $1-1/2$ " MIN. PENETRATION INTO WOOD
	THRU 1BY BUCKS INTO CONC. OR BLOCKS 1-1/4" MIN. EMBED INTO CONC. OR BLOCKS
TYPE 'B'-	1/4" DIA. ULTRACON+ BY 'DEWALT' (Fu=164 KSI, Fy=148 KS
	DIRECTLY INTO CONC. OR BLOCKS $1-1/4$ " MIN. EMBED INTO CONC. OR BLOCKS
TYPE 'C'-	#14 SMS OR SELF DRILLING SCREWS (GRADE 2 CRS)
	INTO MIAMI-DADE COUNTY APPROVED MULLIONS OR
	INTO METAL STRUCTURES (3) THREADS MIN. TO EXTEND BEYOND METAL THICKNESS ALUMINUM: $1/8$ " THK. MIN. (6063-T5 MIN.) STEEL: $1/8$ " THK. MIN. (Fy = 36 KSI MIN.) (STEEL IN CONTACT WITH ALUMINUM TO BE PLATED OR PAINTED)
	GE DISTANCES
	ETE = 2 - 1/2" MIN.
	STRUCTURE = 1" MIN.

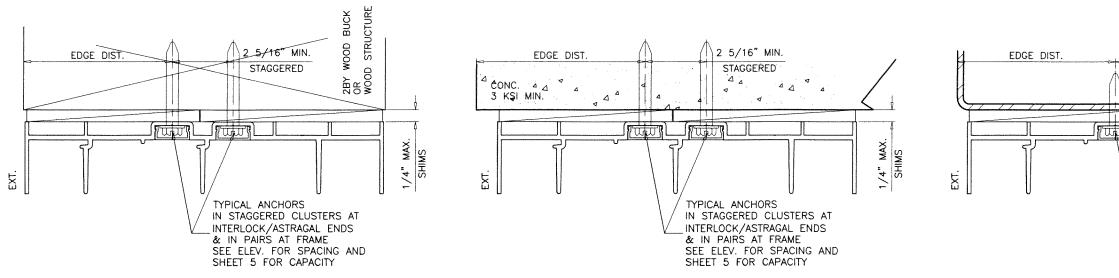
INTO CONCRETE = 2-1/2" MIN. INTO WOOD STRUCTURE = 1" MIN. INTO METAL STRUCTURE = 3/4" MIN.

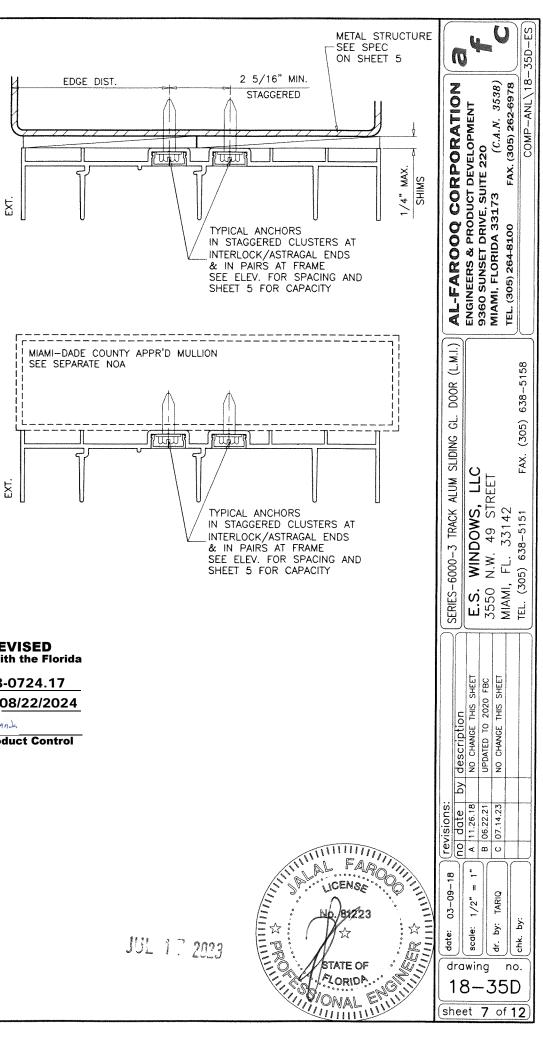
WOOD AT HEAD OR JAMBS SG = 0.55 MIN. CONCRETE AT HEAD, SILL OR JAMBS f'c = 3000 PSI MIN. C-90 HOLLOW/FILLED BLOCK AT JAMBS f'm = 2000 PSI MIN.

SEE SHEET 4 FOR DESIGN LOAD CAPACITY OF DESIRED GLASS SIZE. USING CHART ON THIS SHEET SELECT ANCHOR OPTION WITH DESIGN RATING MORE THAN DESIGN LOADS REQUIRED. LOWER DESIGN PRESSURES FROM GLASS OR HEAD, SILL, JAMB ANCHOR CHARTS WILL APPLY TO ENTIRE SYSTEM.









PRODUCT RENEWED

as complying with the Florida Building Code NOA-No. 24-0312.05

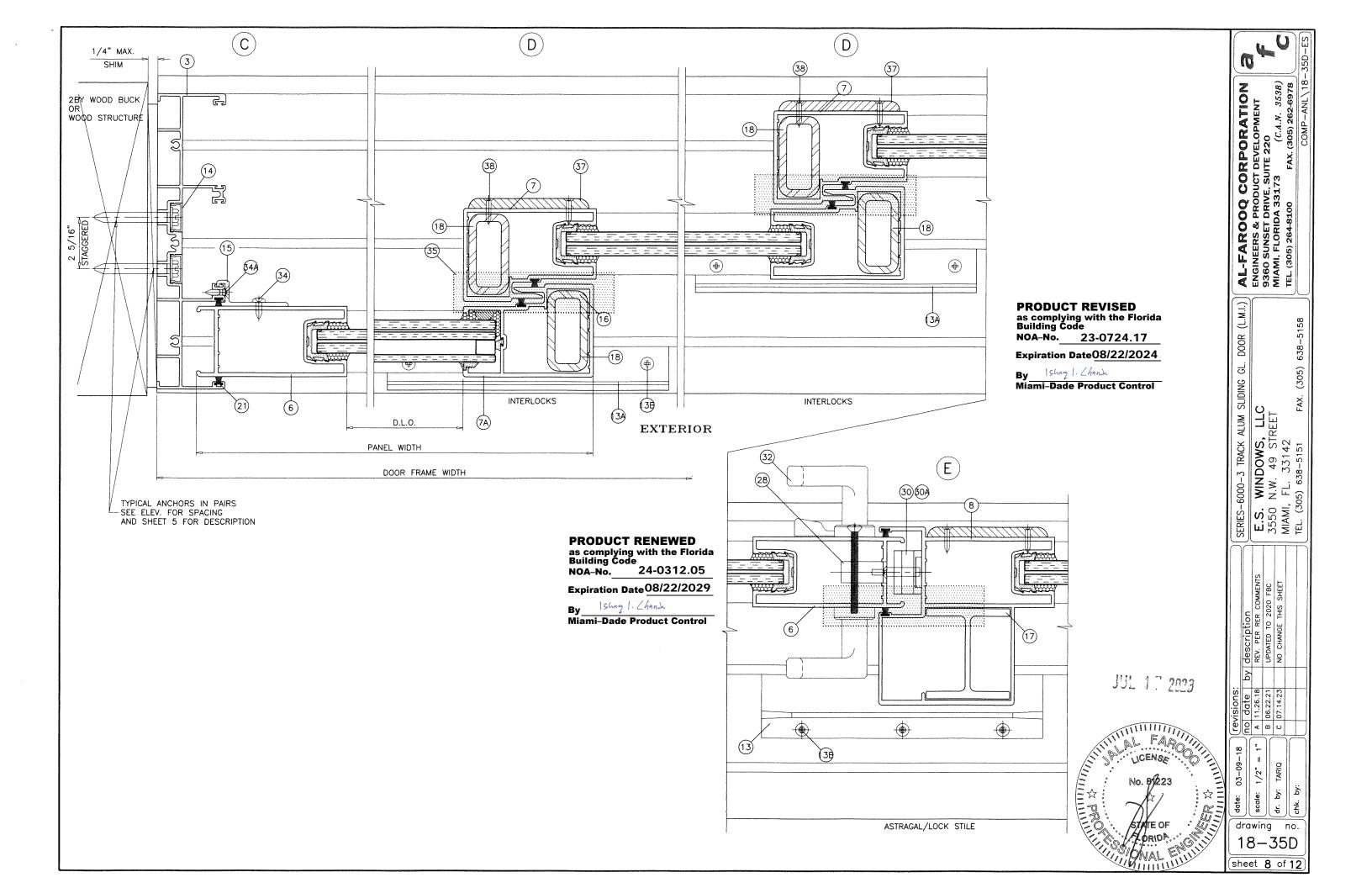
Expiration Date08/22/2029

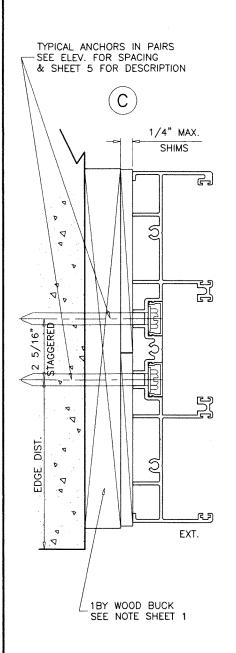
Ishag 1. Chank By Miami-Dade Product Control

PRODUCT REVISED as complying with the Florida Building Code NOA-No. 23-0724.17

Expiration Date08/22/2024

By Ishag 1. Chank Miami–Dade Product Control



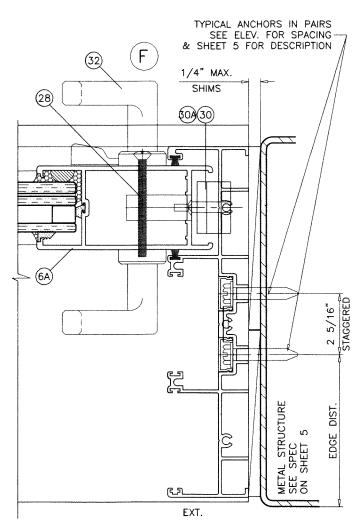


PRODUCT RENEWED

as complying with the Florida Building Code NOA-No. 24-0312.05

Expiration Date 08/22/2029

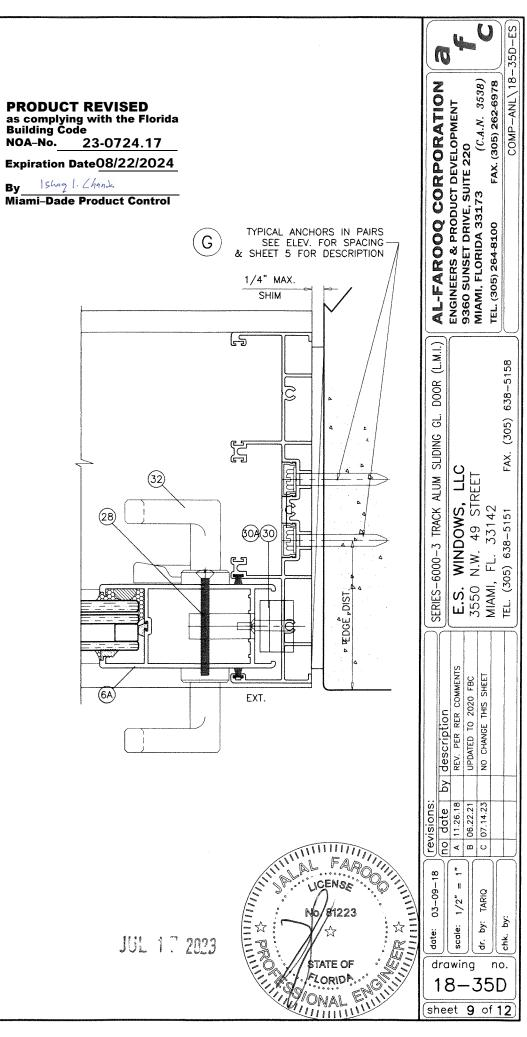
By Ishag I. Chank Miami-Dade Product Control



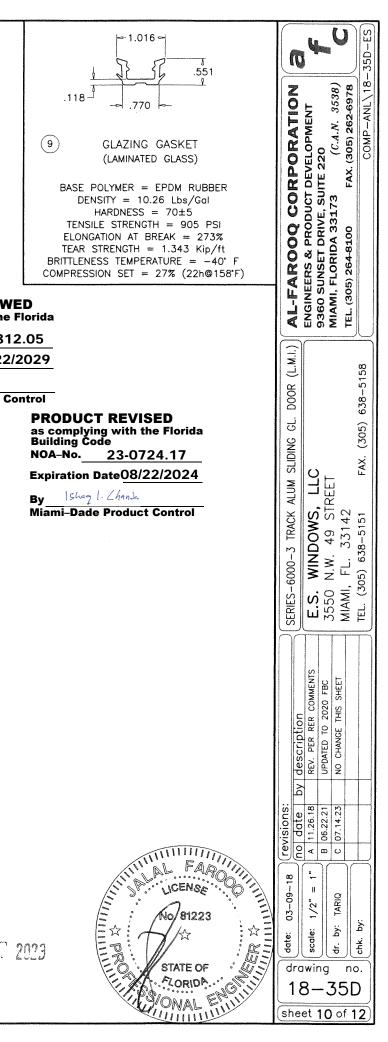
PRODUCT REVISED

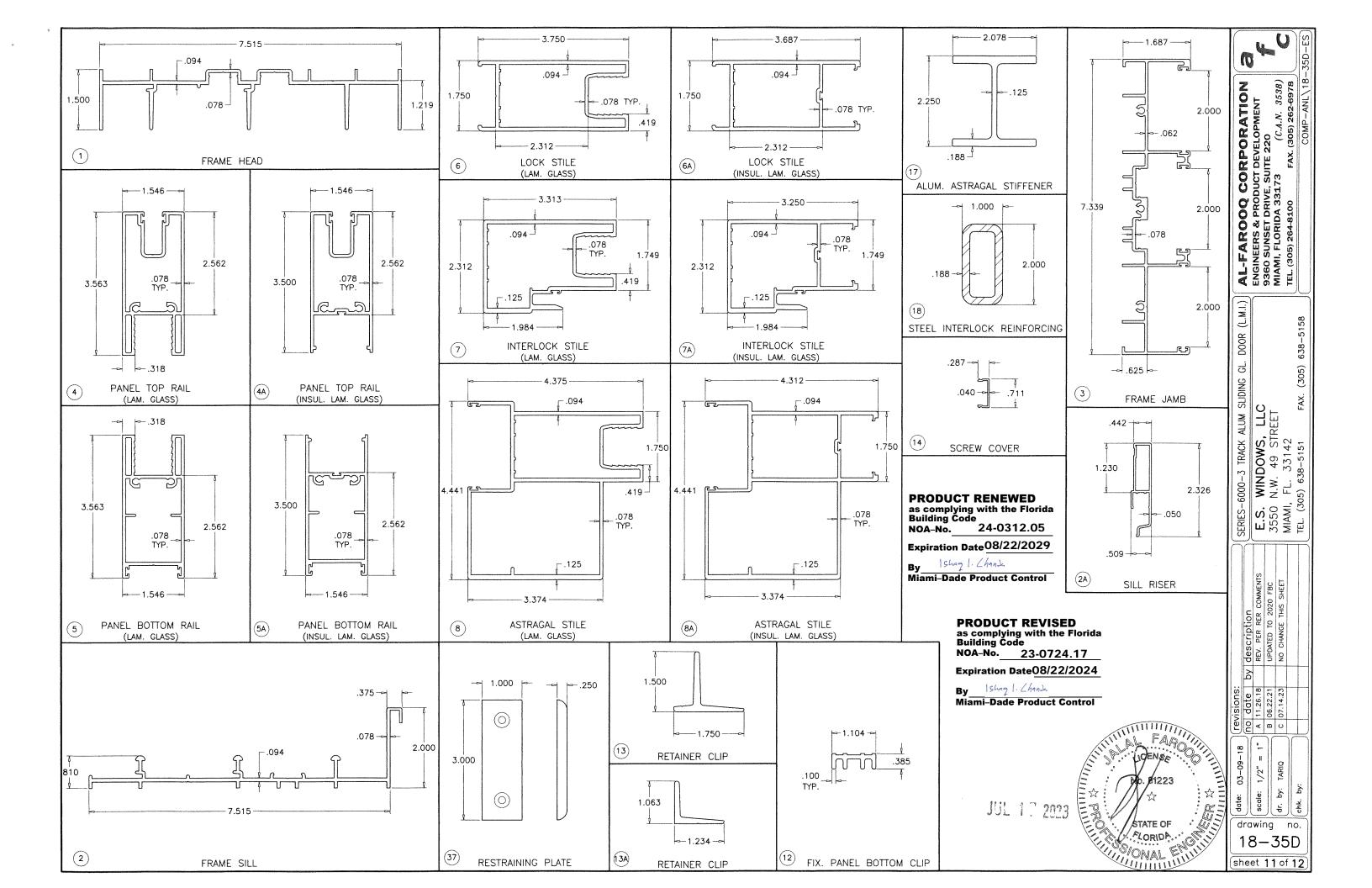
as complying with the Florida Building Code NOA-No. 23-0724.17

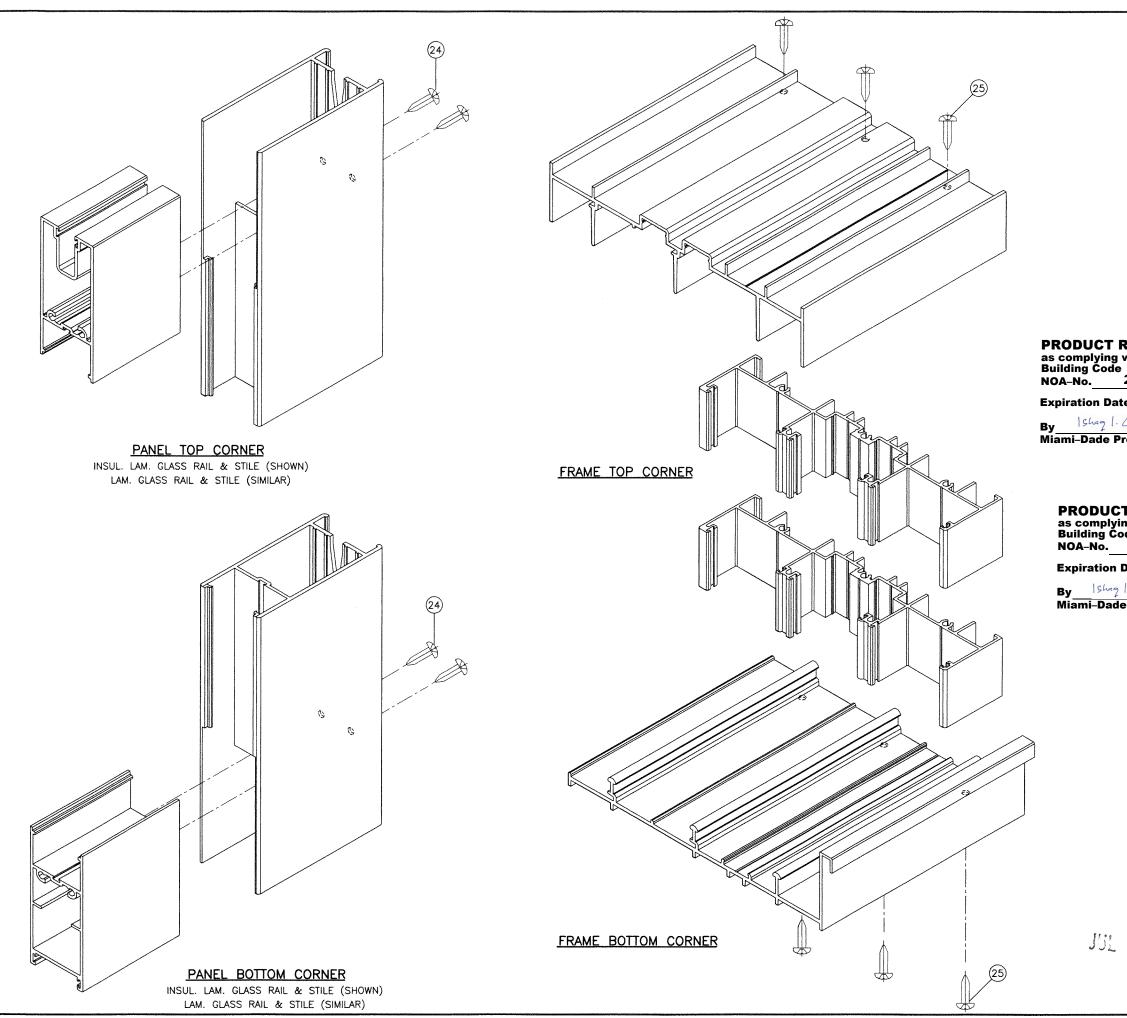
Expiration Date08/22/2024



ITEM #	PART #	QUANTITY	DESCRIPTION	MATERIAL	MANF./SUPPLIER/REMARKS	
1	ES-6000-408	1	FRAME HEAD	6005-T5		
2	ES-6000-402	1	FRAME SILL	6005-T5	-	
2A	ES-6028	1	SILL RISER	6063-T6	-	
3	ES-6000-403	2	FRAME JAMB	6063-T6		
4	ES-6000-040	2/ PANEL	TOP RAIL (LAM. GLASS)	6063-T6	-	
4A	ES-6004	2/ PANEL	TOP RAIL (INSUL. LAM. GLASS)	6063-T6	-	
5	ES-6000-041	2/ PANEL	BOTTOM RAIL (LAM. GLASS)	6063-T6	-	
5A	ES-6005	2/ PANEL	BOTTOM RAIL (INSUL. LAM. GLASS)	6063-T6	-	
6	ES-6000-042	AS REQD.	LOCK STILE (LAM. GLASS)	6063-T6	-	
6A	ES-6006	AS REQD.	LOCK STILE (INSUL. LAM. GLASS)	6063-T6	-	
7	ES-6000-043	AS REQD.	INTERLOCK (LAM. GLASS)	6063-T6		
7A	ES-6007	AS REQD.	INTERLOCK (INSUL. LAM. GLASS)	6063-T6	-	
8	ES-6000-044	AS REQD.	FEMALE ASTRAGAL (LAM. GLASS)	6063-T6	-	
8A	ES-6008	AS REQD.	FEMALE ASTRAGAL (INSUL. LAM. GLASS)	6063-T6	-	
9	ES-6500-G01A	4/ PANEL	GLAZING GASKET (LAM. GLASS)	SILICONE	DUROMETER 65±5 SHORE A, EXTRUSIONES S.A.	
11	ES-6016	4/ PANEL	PANEL GUIDE (TOP ONLY)	CELCON	LOCATED AT PANEL ENDS	as complying with the I
12	ES-6015	2/ PANEL	FIXED PANEL BOTTOM CLIP , 7" LONG MIN.	6063-T6	SECURE W/ (2) #8 X 3/4" FH SMS	Building Čode — NOA-No. 24-0312
13	ES-6010	2/ PANEL	RETAINER CLIP, 7" LONG AT SILL, 8" LONG HEAD	6005-T5	AT ASTRAGAL STILE HEAD & SILL ENDS	
13A	ES-6000-405	2/ PANEL	RETAINER CLIP, 7" LONG AT SILL, 8" LONG AT HEAD	6005-T5	AT INTERLOCK STILES HEAD & SILL ENDS	Expiration Date 08/22/2
13B	#10 X 3/4"	3/ CLIP	RETAINER CLIP FASTENERS		FH SELF DRILLING SCREWS	By Ishaq I. Chank
14	ES-6011	2/ JAMB	JAMB SCREW COVER	6063-T5	OPTIONAL	Miami-Dade Product Co
17	ES-6013	AS REQD.	ASTRAGAL STIFFENER (LENGTH = PANEL HT 2-3/8")	6063-T6		
18	1" X 2" X 3/16"	AS REQD.	STEEL TUBE REINFORCING (LENGTH = PANEL HT. $-2-3/8"$)	A36 STEEL	TO BE PAINTED	
21	W222521K	AS REQD.	STILE & JAMB W'STRIPPING		ULTRAFAB	
22	W223221K	AS REQD.	TOP RAIL PILE W'STRIPPING		ULTRAFAB	
23	ES-6027	AS REQD.	BOTTOM RAIL W'STRIPPING	EPDM	DUROMETER 75±4 SHORE A	
24	#10 X 1-1/2" PH SMS	8/ PANEL	PANEL ASSY SCREWS	ST. STEEL	-	
25	#10 X 1" PH SMS	2/ CORNER	FRAME ASSY SCREWS	ST. STEEL		
26	GTT-354/460-A	2/ MOV. PANEL	TANDEM ACETAL WHEELS IN METALLIC HOUSING		PABOSE	
27	1/4-20 X 1-3/4" PH MS	2/ ROLLER	ROLLER INST. SCREWS	ST. STEEL	-	
28	191014	1/ MOV. PANEL	MULTI POINT MORTISE LOCK, AT 40" FROM BOTTOM	ST. STEEL	INTERLOCK (ASSA ABLOY)	
29	#10-24 X 3/8" PH MS	2/ LOCK	LOCK INSTALLATION SCREW	ST. STEEL	-	
30	191040	1/ LOCK	LOCK KEEPER (MULTI POINT LOCK), AT 48-1/2" FROM BOTTOM	ST. STEEL	INTERLOCK (ASSA ABLOY)	
31	#10 X 5/8" PH SMS B		LOCK KEEPER MOUNT. SCREW (STD. LOCK)	ST. STEEL	-	
31A	#8 X 3/4" FH SMS	4/ LOCK	LOCK KEEPER MOUNT. SCREW (MULTI POINT LOCK)	ST. STEEL	-	
32	#623Z	1/ LOCK	INTERIOR AND EXTERIOR PULL	-	(3) #6-32 X 1/2" FH MS, ST. STEEL	
35		AS REQD.	1"X4" LONG SELF ADHESIVE PILE PAD	WOOLPILE	AT HEAD AND SILL	
37	ES-6019	AS REQD.	RESTRAINING PLATE	NYLON	AT TOP & BOTT. INTERLOCKS & ASTRAGAL	
38	#8 X 3/4" FH SMS	2/ PLATE	RESTRAINING PLATE FASTENER		-	
39	ES-3000-G01	AS REQD.	GLAZING WEDGE	SILICONE	DUROMETER 70±5 SHORE A	
41	ES-4014	AS REQD.	BOTTOM RAIL GLASS STOP	EPDM	DUROMETER 68±4 SHORE A	
42	ES-4018	AS REQD.	TOP RAIL & STILES GLASS STOP	EPDM	DUROMETER 75±4 SHORE A	
43	ES-8011A	AS REQD.	BUMPER SPACER	SILICONE	DUROMETER 65±5 SHORE A	
44	_	2/ LITE	SETTING BLOCK, 1" X 1/8" X 2-1/2" LONG	EPDM	DUROMETER 80±5 SHORE A	







ø

æ

	C C C C C C C C C C C C C C C C C C C
	AL-FAROOQ CORPORATION ENGINEERS & PRODUCT DEVELOPMENT 9360 SUNSET DRIVE, SUITE 220 MIAMI, FLORIDA 33173 (C.A.N. 3538) TEL. (305) 264.8100 FAX. (305) 262-6978 COMP-ANL/18-35D-ES
RENEWED with the Florida 24-0312.05 te 08/22/2029 Chan& Product Control TREVISED ing with the Florida ode 23-0724.17 Date08/22/2024 I. Chan& e Product Control	SERIES-6000-3 TRACK ALUM SLIDING GL. DOOR (L.M.I.) E.S. WINDOWS, LLC 3550 N.W. 49 STREET MIAMI, FL. 33142 TEL. (305) 638-5151
17 2023	date: 03-09-18 accele: 1/2" = 1" scale: 1/2" = 1" def. by: TARIQ def. by: TARIQ c 07.14.23 c 07.