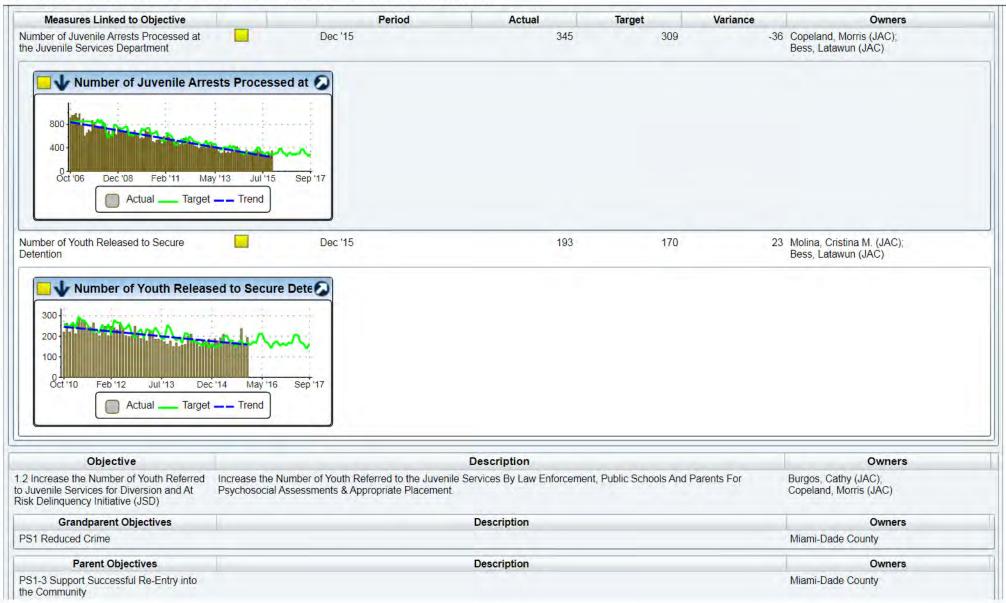
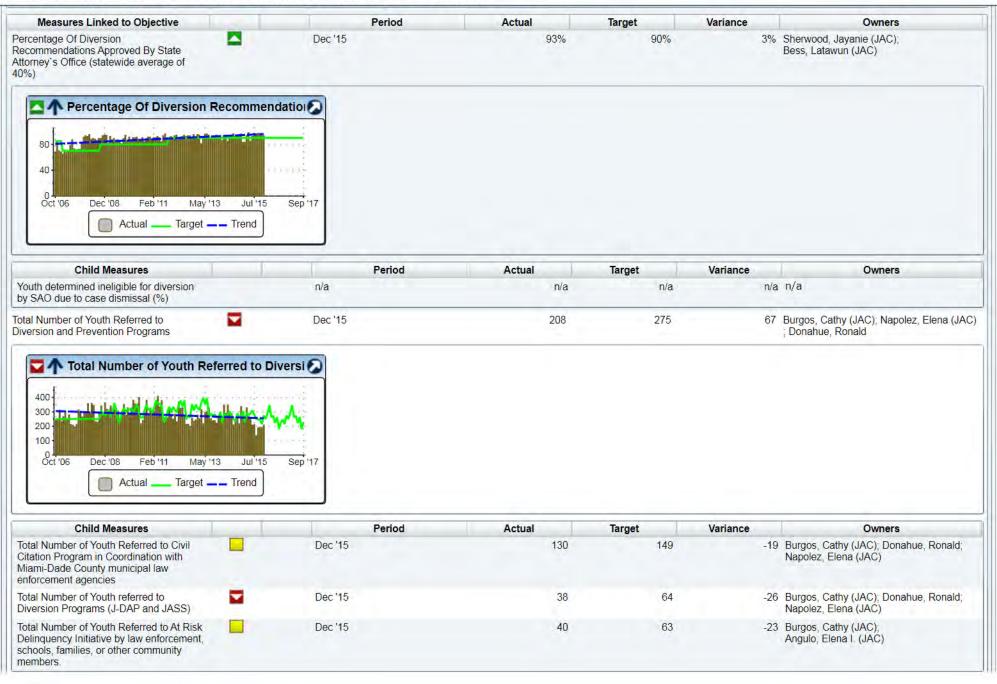
Scorecard - Miami-Dade Juvenile Services Department (Business Review)

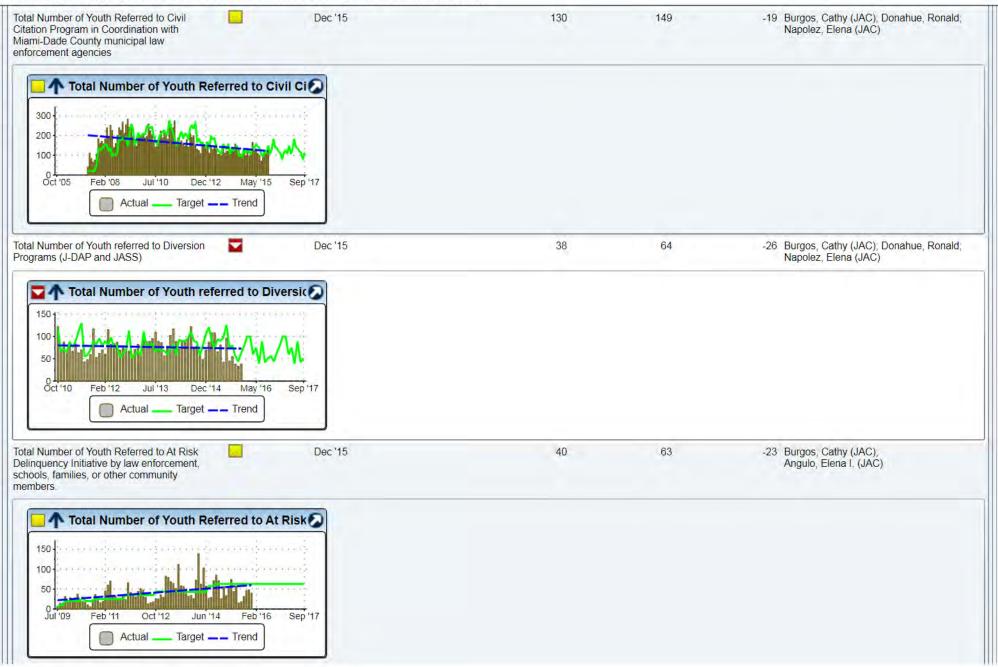
	100 B			20.20					
	Name:	Miami-Dade Juvenile Services Depar	tment (Business	Review)				
	Description:	The Miami-Dade Juvenile Services D kind in the State of Florida. The facili risk of arrest in Miami-Dade County.							
	Domain:	Juvenile Services							
	Owners:	Copeland, Morris (JAC); Molina, Crist	ina M. (JAC)						
tails									
ano			1-01	1	Antural	Towns	1		
-	1.0 Customer		As Of		Actual	Target		FYTD Actual	FYTD Target
*		Number of Incentile America					-		
*	in Miami-Dad	e Number of Juvenile Arrests e County (JSD)					_		
	Juvenile Serv	venile Arrests Processed at the ices Department	Dec '15		345	309		931	921
	Number of Yo	outh Released to Secure Detention	Dec '15		193	170		592	507
*	to Juvenile S	he Number of Youth Referred ervices for Diversion and At ency Initiative (JSD)							
		0f Diversion Recommendations State Attorney`s Office (statewide 1%)	Dec '15		93%	90%	-	93%	90%
	Total Number Prevention Pr	of Youth Referred to Diversion and rograms	Dec '15		208	275		591	736
	Program in C	of Youth Referred to Civil Citation oordination with Miami-Dade sipal law enforcement agencies	Dec '15		130	149		348	383
		of Youth referred to Diversion DAP and JASS)	Dec '15		38	64		109	164
	Delinquency	of Youth Referred to At Risk nitiative by law enforcement, lies, or other community members.	Dec '15		40	63		134	189
	Number of Int Services	tervention, Prevention and Outreach	'16 FQ1		64	75		64	75
*		creenings, Assesments, and Arrested and At Risk Youth							
	administered	of Screening and Assessments to at-risk youth to identify susbtance , and mental health issues	Dec '15		514	411		1,364	1,394
*		he Successful Completion h Referred to Diversion 5D)							
		f deferrered youth with unsuccessful ue to new law violations	Dec '15		9%	9%		8%	9%
	Percentage o Diversion Pro	f Youth Successfully Completing grams	Dec '15		79% (132/167)	75%	-	82% (400/488)	75%
-	2.0 Financial								
*	2.1 Meet Bud	get Targets (Juvenile Services)							_
		(Juvenile Services)	'15 FQ4		\$2,757K	\$2,884K		\$10,620K	\$11,548K
		al (Juvenile Services)	'15 FQ4		\$8,369K	\$2,885K		\$10,798K	\$11,548K
	Total Account	s Receivable (JSD)	'12 FQ3		\$0.0K	n/a		n/a	n/a
	Positions: Ful	II-Time Filled (JSD)	'15 FQ4		93	99 (90-99)		n/a	n/a
٣	Managers to	Meetings with Senior Review Department Goals, ing and Implementation (JSD)				A==)			
	Quarterly Me	eting Conducted (Y/N)	'16 FQ1		Yes	Yes		Yes	Yes
	Monthly Mana	agers Meeting	Dec '15		Yes	Yes		Yes	Yes

*	2.3 Explore, identify and ensure compliance with grants (FIN)							
	Implement Grant Corrective Action Plans within Specified Timeline.	Dec '15		100%	100%		100%	100%
	Meet 100% of all grantor deadlines on required documentation, forms, surveys, etc.	Dec '15		100%	100%	A	100%	100%
Ψ.	3.0 Internal							
Ŧ	3.1 Decrease the Processing Time for Detainable and Non-Detainable Youth (JSD)	200						
	Percentage of detainable youth attending court hearing within 24 hours of arrest (statutory requirement)	Dec '15		98.4%	100.0%		98.0%	100.0%
	Percentage of Non-Detainable Youth Released Within Six (6) Hours	Dec '15		48%	55%	-	59%	55%
	Percentage of Detainable Youth Released Within Six (6) Hours	Dec '15		60%	65%		66%	65%
*	3.2 Provide a Safe and Secure Environment (JSD)							
	Zero Incidents Resulting in Liability (%)	'16 FQ1	A	100%	100%	-	100%	100%
	Review/Update accuracy of computer access credentials	Dec '15		Yes	Yes		Yes	Yes
	Accuracy of Access Control Cards	Dec '15		Yes	Yes		Yes	Yes
	Percentage of Safety Inspection Reports completed by deadline	Dec '15		100%	100%		100%	100%
*	3.3 Administration and Public Information (JSD)							
	Monthly Community Based Organization (CBO) Meetings	Dec '15		Yes	Yes		Yes	Yes
	Develop and provide custom analytical and statistical reports to the community and juvenile justice partners by deadline	'16 FQ1		100%	95%		100%	95%
Ŧ	3.4 Monitor level of referrals							
	Number of Referrals to Juvenile Services Department (Including Arrests, Civil Citations, Intervention and Other Diversions)	Dec '15		691	n/a		1,890	n/a
¥	4.0 Learning and Growth							
*	4.1 Manage Human Resources and Employee Motivation (JSD)							
	Quarterly Newsletter Distribution Date (by the 21st of each Quarter's end)	'15 FQ4		20	15		31	15
*	4.2 Develop Juvenile Services Direct Care Staff Competency Through Cross Training and Skill Development (JSD)							
	Supervisory Staff Training	Dec '15		100%	100%		100%	100%
	Direct Care Staff Training	Dec '15		100%	100%	-	100%	100%
	Pre-Service Training	Dec '15		100%	100%	-	100%	100%

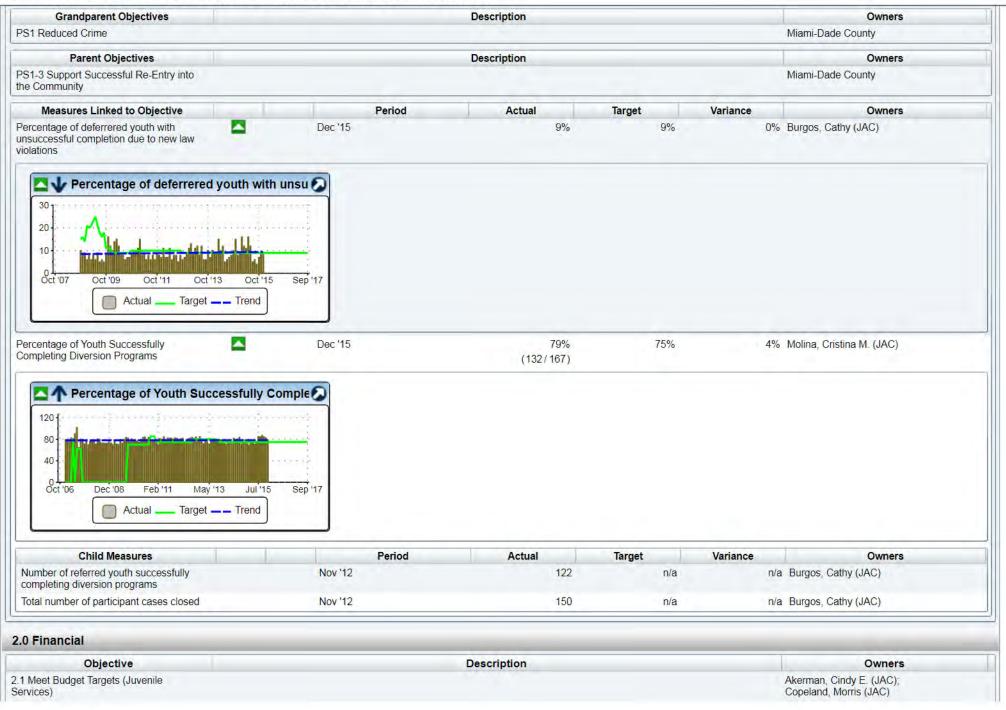
Scorecard			De	scription							Owners
/liami-Dade Juvenile Services Department Business Review)	facility of its kind i	n the State of Florida	epartment (JSD), form a. The facility serves est in Miami-Dade Co	as a centralize							Copeland, Morris (JAC); Molina, Cristina M. (JAC)
Initiatives Linked to Scorecard	Est. Start	Est. End	Туре	As Of	101	0	0	0	%	Status	Owners
JSD Mentoring Initiative	n/a	n/a		11/30/2015				2	5%	In Progress	Molina, Cristina M. (JAC)
Trends for Success/JSD Boutique Job Training Initiative	10/1/2014	n/a		2/1/2016				5	0%	In Progress	Molina, Cristina M. (JAC); Copeland, Morris (JAC)
Address the Needs of the Human Trafficking Population	11/22/2013	12/31/2017		9/30/2015				1	00%	Complete	Molina, Cristina M. (JAC); Copeland, Morris (JAC)
Street Outreach Resource Team- Using Gang Strategy Approach to Crime Prevention	10/1/2012	9/30/2015		9/30/2015				1	00%	Complete	Molina, Cristina M. (JAC); Copeland, Morris (JAC)
Mayor's Roundtable of Youth Safety	1/18/2013	9/30/2015		2/5/2015				5	0%	In Progress	Molina, Cristina M. (JAC); Copeland, Morris (JAC)
Engage 305: Mayor's Faith Based Initiative	10/3/2013	9/30/2017		1/26/2016				5	0%	In Progress	Molina, Cristina M. (JAC); Copeland, Morris (JAC)
Aftercare Initiative Implementation	1/2/2014	n/a		2/1/2016				2	5%	In Progress	Molina, Cristina M. (JAC); Copeland, Morris (JAC)
1.0 Customer											_
Objective			D	escription							Owners
	The Juvenile Sen	icos Dopartmont wil									
1.1 Reduce the Number of Juvenile Arrests in Miami-Dade County (JSD)	effectively identify JSD is projecting FY 2006-2007 to FY 2007-2008 to FY 2008-2009 to FY 2009-2010 to FY 2010-2011 to FY 2011-2012 to FY 2012-2013 to FY 2013-2014 to The goal of decre delivery process	ing the client's risk a a reduction of 2.5% FY 2007-2008 saw a FY 2008-2009 saw a FY 2010-2010 saw a FY 2010-2011 saw a FY 2011-2012 saw a FY 2012-2013 saw a FY 2013-2014 saw a saing arrest by 2.5% provided by JSD and	I make every effort to and psycho-social new for FY 2015-2016. J an arrest reduction of an arrest reduction of b will be achieved by I juvenile justice comu- ct on the juvenile arr	eds; while mak SD historical di 10% 12% 11% 11% 16% 14% 7% the consistent nunity in Miam	ing the ap ata indica client cen i Dade Co	propriat tes the f tered pro ounty. T	e refern following ogramm	al. J: ning wit	hin th	e service	Copeland, Morris (JAC)
	effectively identify JSD is projecting FY 2006-2007 to FY 2007-2008 to FY 2008-2009 to FY 2009-2010 to FY 2010-2011 to FY 2011-2012 to FY 2012-2013 to FY 2013-2014 to The goal of decre delivery process	ing the client's risk a a reduction of 2.5% FY 2007-2008 saw a FY 2008-2009 saw a FY 2010-2010 saw a FY 2010-2011 saw a FY 2011-2012 saw a FY 2012-2013 saw a FY 2013-2014 saw a saing arrest by 2.5% provided by JSD and	and psycho-social new for FY 2015-2016. J an arrest reduction of an arrest reduction of b will be achieved by J juvenile justice commit ct on the juvenile arrow	eds; while mak SD historical di 10% 12% 11% 11% 16% 14% 7% the consistent nunity in Miam	ing the ap ata indica client cen i Dade Co	propriat tes the f tered pro ounty. T	e refern following ogramm	al. J: ning wit	hin th	e service	Copeland, Morris (JAC)
in Miami-Dade County (JSD)	effectively identify JSD is projecting FY 2006-2007 to FY 2007-2008 to FY 2008-2009 to FY 2009-2010 to FY 2010-2011 to FY 2011-2012 to FY 2012-2013 to FY 2013-2014 to The goal of decre delivery process	ing the client's risk a a reduction of 2.5% FY 2007-2008 saw a FY 2008-2009 saw a FY 2010-2010 saw a FY 2010-2011 saw a FY 2011-2012 saw a FY 2012-2013 saw a FY 2013-2014 saw a saing arrest by 2.5% provided by JSD and	and psycho-social new for FY 2015-2016. J an arrest reduction of an arrest reduction of b will be achieved by J juvenile justice comu- ct on the juvenile arrow	eds; while mak SD historical d 10% 12% 11% 11% 11% 16% 14% 7% the consistent nunity in Miam est population	ing the ap ata indica client cen i Dade Co	propriat tes the f tered pro ounty. T	e refern following ogramm	al. J: ning wit	hin th	e service	
in Miami-Dade County (JSD) Grandparent Objectives	effectively identify JSD is projecting FY 2006-2007 to FY 2007-2008 to FY 2008-2009 to FY 2009-2010 to FY 2010-2011 to FY 2011-2012 to FY 2012-2013 to FY 2013-2014 to The goal of decre delivery process	ing the client's risk a a reduction of 2.5% FY 2007-2008 saw a FY 2008-2009 saw a FY 2010-2010 saw a FY 2010-2011 saw a FY 2011-2012 saw a FY 2012-2013 saw a FY 2013-2014 saw a saing arrest by 2.5% provided by JSD and	and psycho-social new for FY 2015-2016. J an arrest reduction of an arrest reduction of b will be achieved by J juvenile justice com- ct on the juvenile arro	eds; while mak SD historical d 10% 12% 11% 11% 11% 16% 14% 7% the consistent nunity in Miam est population	ing the ap ata indica client cen i Dade Co	propriat tes the f tered pro ounty. T	e refern following ogramm	al. J: ning wit	hin th	e service	Owners
in Miami-Dade County (JSD) Grandparent Objectives PS1 Reduced Crime	effectively identify JSD is projecting FY 2006-2007 to FY 2007-2008 to FY 2008-2009 to FY 2009-2010 to FY 2010-2011 to FY 2011-2012 to FY 2012-2013 to FY 2013-2014 to The goal of decre delivery process	ing the client's risk a a reduction of 2.5% FY 2007-2008 saw a FY 2008-2009 saw a FY 2010-2010 saw a FY 2010-2011 saw a FY 2011-2012 saw a FY 2012-2013 saw a FY 2013-2014 saw a saing arrest by 2.5% provided by JSD and	and psycho-social new for FY 2015-2016. J an arrest reduction of an arrest reduction of b will be achieved by J juvenile justice com- ct on the juvenile arro	eds; while mak SD historical di 10% 12% 11% 11% 16% 14% 7% the consistent nunity in Miam est population Description	ing the ap ata indica client cen i Dade Co	propriat tes the f tered pro ounty. T	e refern following ogramm	al. J: ning wit	hin th	e service	Owners Miami-Dade County



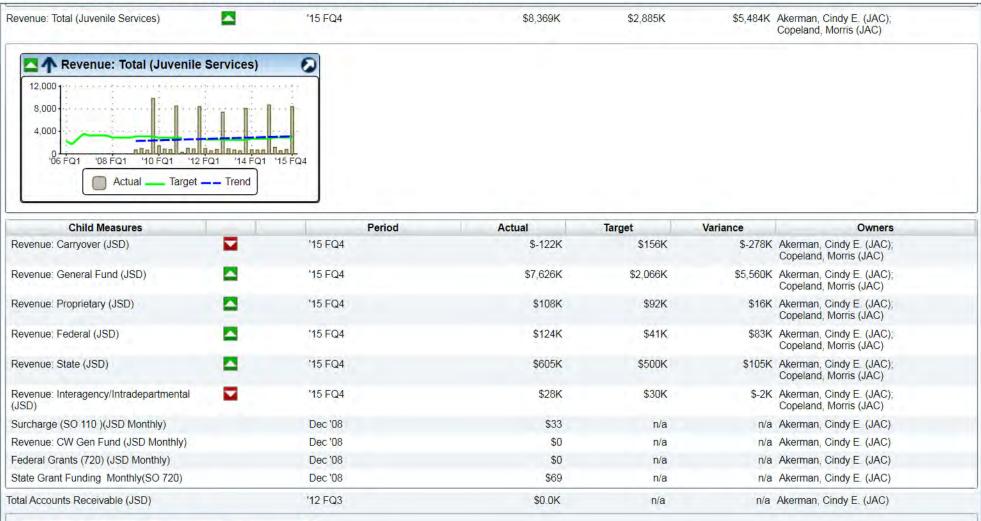


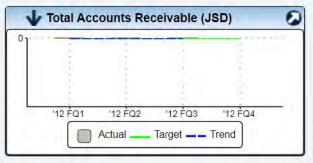


Number of Intervention, Prevention and Dutreach Services	'16 FQ1	64	75	-11 Garcia-Amodeo, Jeannette (JAC)
Number of Intervention, F	-Q1 '17 FQ1 '17 FQ4			
Objective		Description		Owners
3 Provide Screenings, Assesments, and eferrals to Arrested and At Risk Youth SD)	Enhance Quality and Effectiveness of Ir Risk Youth	ntervention and Prevention Services by Provi	ding Clinical Services to A	rrested and At-Burgos, Cathy (JAC); Rabbito, Lauren F. (JAC)
Grandparent Objectives		Description		Owners
S1 Reduced Crime				Miami-Dade County
Parent Objectives		Description		Owners
2S1-3 Support Successful Re-Entry into ne Community				Miami-Dade County
Measures Linked to Objective	Pe	riod Actual	Target	Variance Owners
otal Number of Screening and ssessments administered to at-risk youth o identify susbtance abuse, family, and nental health issues	14 Feb '16 Sep '17	514	411	103 Molina, Cristina M. (JAC); Burgos, Cathy (JAC); Rabbito, Lauren F. (JAC)
Objective 4 Improve the Successful Completion ate for Youth Referred to Diversion	Juvenile Services Will Improve the Succ Assessment Tools Coupled With Identif	Description cessful Rate for Youth Referred to Diversion I	Programs by Utilizing Evid	Owners ence Based Burgos, Cathy (JAC)

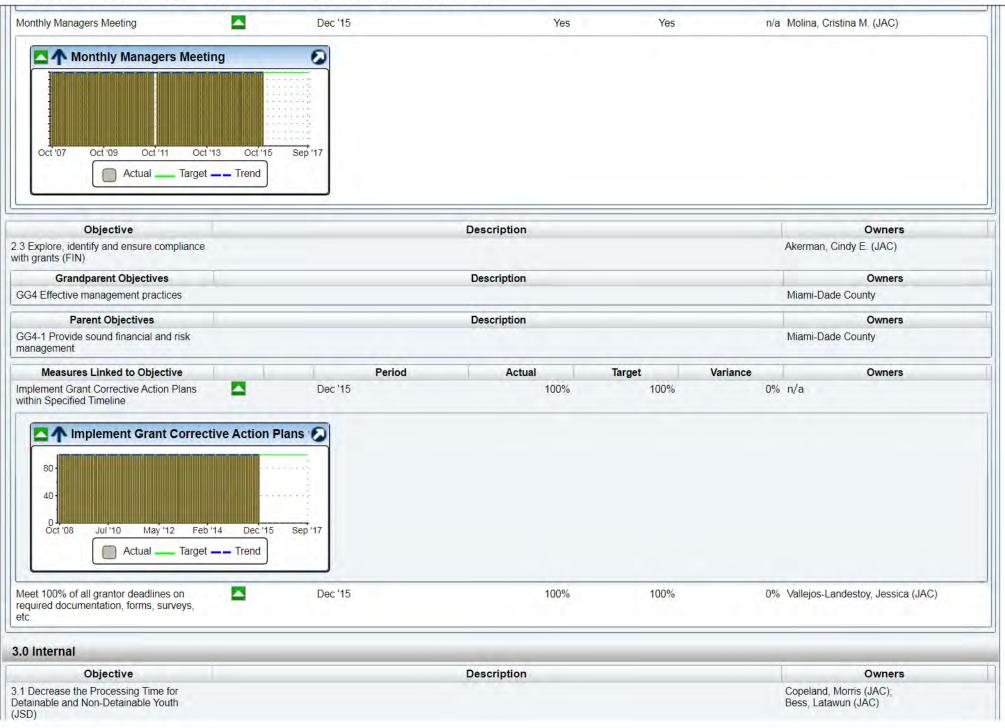


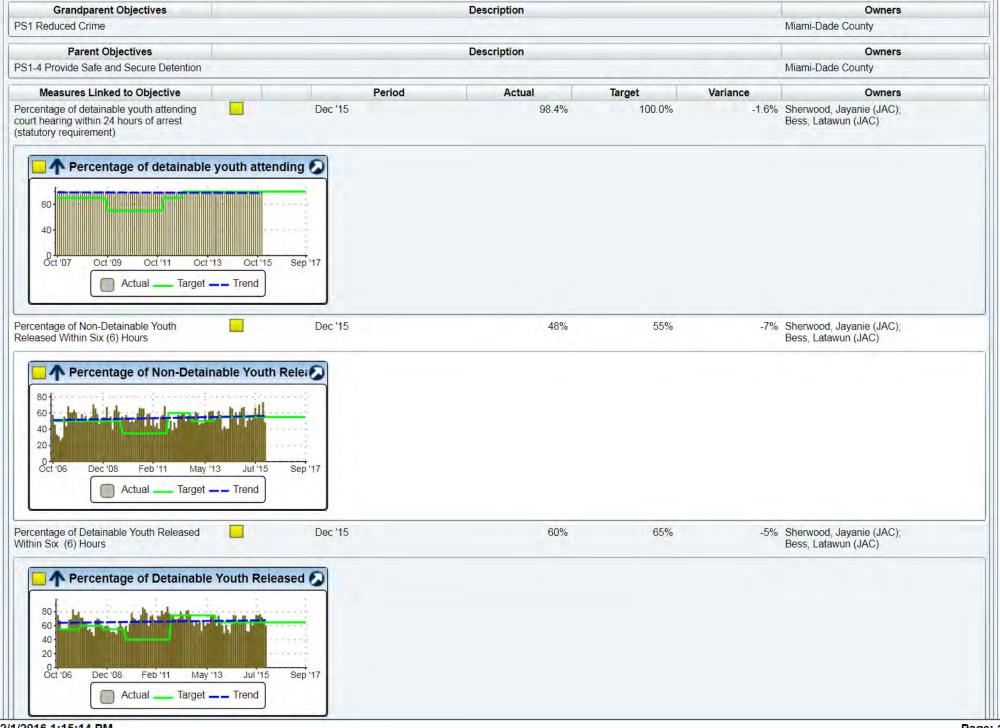
Grandparent Objectives				Description			Owners
GG4-2 Effectively allocate resources to neet current and future operating and apital needs							Miami-Dade County
zz_2003_Planned necessary resources to neet current and future operating and capital needs (priority outcome)	Planned neces	Admin, Admin					
Parent Objectives				Description			Owners
Meet Budget Targets - Archived							Office of Management and Budget
Meet Budget Targets (All Miami-Dade County)				Budget Targets" objective. Thi and utilize resources to meet c			Moon, Jennifer (OMB)
Measures Linked to Objective			Period	Actual	Target	Variance	Owners
Expen: Total (Juvenile Services)		'15 FQ4		\$2,757K	\$2,884K	\$127K	Akerman, Cindy E. (JAC); Copeland, Morris (JAC)
Child Measures		1	Period	Actual	Target	Variance	Owners
Expenditure: Personnel Costs (JSD)		'15 FQ4		\$2,044K	\$2,111K	n/a	Copeland, Morris (JAC); Akerman, Cindy E. (JAC)
Expenditure: Other Operating (JSD)		'15 FQ4		\$154K	\$225K	n/a	Copeland, Morris (JAC); Akerman, Cindy E. (JAC)
Expenditure: Capital (JSD)		'15 FQ4		\$14K	\$10K	\$-4K	Akerman, Cindy E. (JAC); Copeland, Morris (JAC)
Expenditure: Charges for County Services (JSD)		'15 FQ4		\$37K	\$163K	n/a	Copeland, Morris (JAC); Akerman, Cindy E. (JAC)
Expenditure: Contractual Services (JSD)		'15 FQ4		\$508K	\$375K	n/a	Copeland, Morris (JAC); Akerman, Cindy E. (JAC)
Expenditure: Court Costs (JSD)		'15 FQ4		\$0K	\$0K	n/a	Copeland, Morris (JAC); Akerman, Cindy E. (JAC)
Expenditure: Debt Service (JSD)		'15 FQ4		\$0K	\$0K	n/a	Copeland, Morris (JAC); Akerman, Cindy E. (JAC)
Expenditure: Depreciation, Amortization, Depletion (JSD)		'15 FQ4		\$0K	\$0K	n/a	Copeland, Morris (JAC); Akerman, Cindy E. (JAC)
Expenditure: Grants to Outside Organizations (JSD)		'15 FQ4		\$0K	\$0K	n/a	Copeland, Morris (JAC); Akerman, Cindy E. (JAC)
Expenditure: Transfers Out (JSD)		'15 FQ4		\$0K	\$0K	n/a	Copeland, Morris (JAC), Akerman, Cindy E. (JAC)
Expenditure: Distribution of Funds in Trust (JSD)		'15 FQ4		\$0K	\$0K	n/a	Copeland, Morris (JAC), Akerman, Cindy E. (JAC)
Expenditure: Intradepartmental Transfers (JSD)		'15 FQ4		\$0K	\$0K	n/a	Copeland, Morris (JAC); Akerman, Cindy E. (JAC)
Expenditure: Reserves (JSD)		'15 FQ4		\$0K	\$0K	n/a	Copeland, Morris (JAC); Akerman, Cindy E. (JAC)
Expen: Other Operating (JSD Monthly)		Dec '08		\$269	n/a	n/a	Akerman, Cindy E. (JAC)
Expen: Personnel (JSD Monthly)		Dec '08		\$709	n/a	n/a	Akerman, Cindy E. (JAC)
Expen. Capital (JSD Monthly)		Dec '08		\$2	n/a	n/a	Akerman, Cindy E. (JAC)

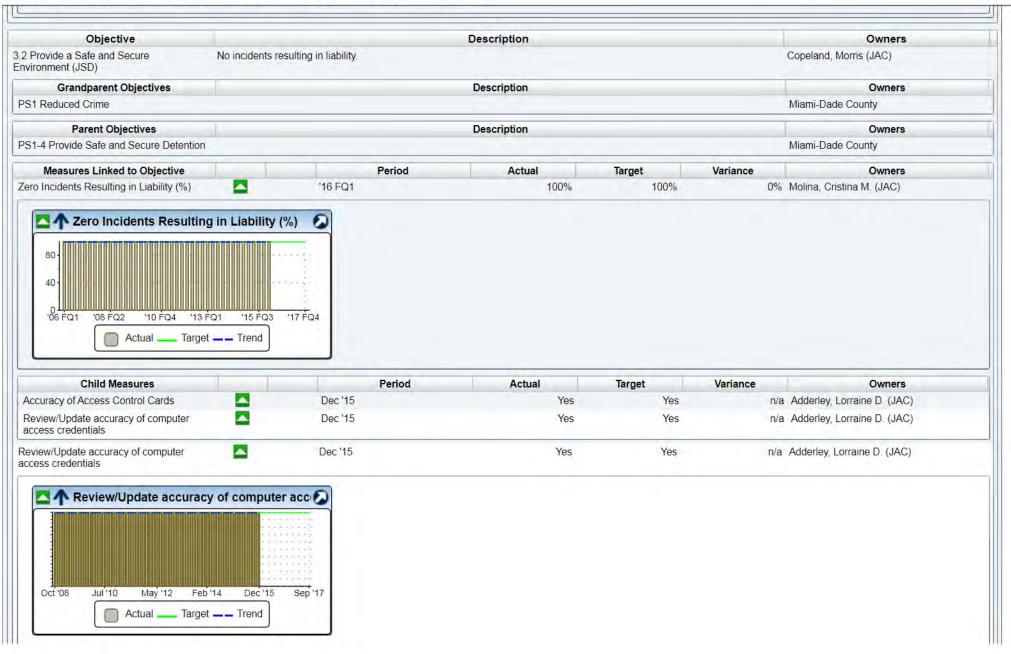


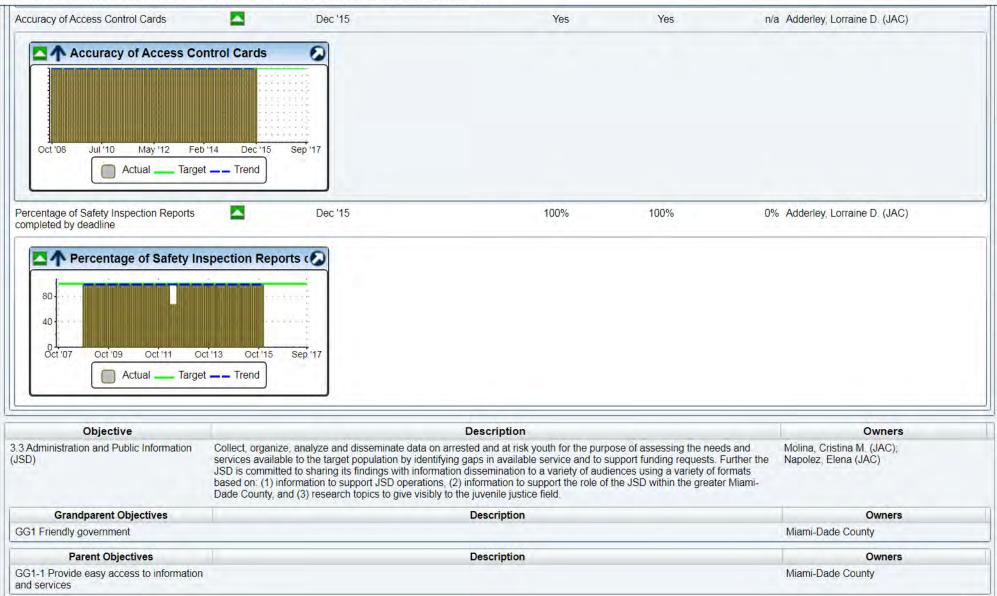


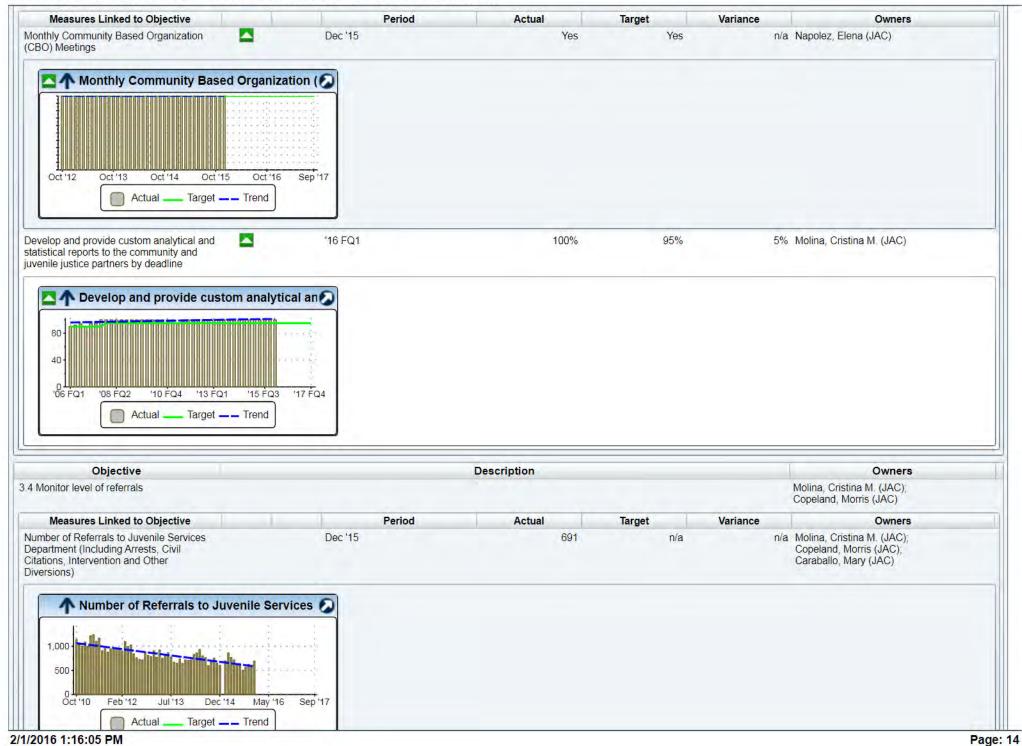
Child Measures		the second se	Period	Actual	Target	Variance	Owners
Accounts Receivable: 0-30 days (JSD)		'12 FQ3		\$0.0K	n/a	n	a Copeland, Morris (JAC)
Accounts Receivable: 31-60 days (JSD)		'12 FQ3		\$0.0K	n/a	n	a Copeland, Morris (JAC)
Accounts Receivable: 61-90 days (JSD)		'12 FQ3		\$0.0K	n/a	n	a Copeland, Morris (JAC)
Accounts Receivable: 91-120 days (JSD)		'12 FQ3		\$0.0K	n/a	n	a Copeland, Morris (JAC)
Accounts Receivable: 121+ days (JSD)		'12 FQ3		\$0.0K	n/a	n	a Copeland, Morris (JAC)
Positions: Full-Time Filled (JSD)		'15 FQ4		93	99 (90 - 99)	-	6 Akerman, Cindy E. (JAC)
06 FQ1 '08 FQ1 '10 FQ1 '12 F		15 FQ4 rget					
- opportaiget							
Objective				Description			Owners
Objective 2 Conduct Meetings with Senior anagers to Review Department Goals.	Meet monthly ar	nd quarterly with JS	SD managers to re	Description view departmental goals, budget	planning and impleme	ntation.	Owners Molina, Cristina M. (JAC)
Objective 2 Conduct Meetings with Senior anagers to Review Department Goals.	Meet monthly ar	nd quarterly with JS	SD managers to re		planning and impleme	ntation.	
Objective 2 Conduct Meetings with Senior anagers to Review Department Goals, Idget Planning and Implementation (JSD) Parent Objectives	Meet monthly a	nd quarterly with JS	SD managers to re	view departmental goals, budget	planning and impleme	ntation.	Molina, Cristina M. (JAC)
Objective 2 Conduct Meetings with Senior anagers to Review Department Goals, udget Planning and Implementation (JSD) Parent Objectives	Meet monthly ar	nd quarterly with JS	SD managers to re Period	view departmental goals, budget		ntation. Variance	Molina, Cristina M. (JAC) Owners
Objective 2 Conduct Meetings with Senior Managers to Review Department Goals, Budget Planning and Implementation (JSD) Parent Objectives GG4 Effective management practices	Meet monthly an	nd quarterly with JS '16 FQ1		view departmental goals, budget	planning and impleme Target Yes	Variance	Molina, Cristina M. (JAC) Owners Miami-Dade County











Child Measures			Period	Actual	Target	1	Variance		Owners
Number of Juvenile Arrests Processed at he Juvenile Services Department		Dec '15		345		309		-36	Copeland, Morris (JAC); Bess, Latawun (JAC)
GPS Alternative to Secure Detention		Dec '15		8		n/a		n/a	Molina, Cristina M. (JAC); Caraballo, Mary (JAC)
Total Number of Youth Referred to Diversion and Prevention Programs		Dec '15		208		275		67	Burgos, Cathy (JAC), Napolez, Elena (JAC); Donahue, Ronald
Total Number of Youth Referred to Civil Citation Program in Coordination with Miami-Dade County municipal law enforcement agencies		Dec '15		130		149		-19	Burgos, Cathy (JAC); Donahue, Ronald Napolez, Elena (JAC)
0 Learning and Growth				_					
Objective				Description					Owners
Manage Human Resources and nployee Motivation (JSD)	Manage and trac	ck the human reso	ources and emplo	yee motivation processes.				-	Akerman, Cindy E. (JAC)
Parent Objectives				Description					Owners
G2 Excellent, engaged workforce									Miami-Dade County
Measures Linked to Objective			Period	Actual	Target		Variance		Owners
uarterly Newsletter Distribution Date (by e 21st of each Quarter's end)		'15 FQ4		20		15		-5	Garcia-Amodeo, Jeannette (JAC)
Quarterly Newsletter Dist	tribution Date	e (by 🔊							
50 40 30 20 10 12 FQ1 '13 FQ1 '14 FQ2 '15 FO Actual Target									
50 40 30 20 10 12 FQ1 '13 FQ1 '14 FQ2 '15 FQ Actual Target Child Measures	23 '16 FQ4 '1 — Trend	7 FQ4	Period	Actual	Target	Y	Variance		Owners
50 40 30 20 10 '12 FQ1 '13 FQ1 '14 FQ2 '15 FO Actual Target Child Measures	23 '16 FQ4 '1		Period	Actual Yes	Target	Yes	Variance	n/a	Owners Molina, Cristina M. (JAC)
50 40 30 20 10 12 FQ1 '13 FQ1 '14 FQ2 '15 FC Actual Target Child Measures Suggestion Box Monthly Review	23 '16 FQ4 '1 — Trend	7 FQ4	Period	Yes	Target	Yes	Variance	n/a	Molina, Cristina M. (JAC)
50 10 10 10 10 10 10 10 10 10 10 10 10 10 10 10 10 10 10 10 10 10 10 10 10 10 10 10 10 10 10 10 10 10 10 10 10 10 10 10 10 10 10 10 10 10 10 10 10 10 10 10 10 10 10 10 10 10 10 10 10 10 10 10 10 10 10 10 10 10 10 10 10 10 10 10 10 10 10 10 10 10 10 10 10 10 10 10 10 10 10 10 10 10 10 10 10 10 10 10 10 10 10 10 10 10 10 10 10 10 10 10 <td< td=""><td>23 '16 FQ4 '1</td><td>Apr '08</td><td></td><td>Yes Description at Juvenile Services Departmer</td><td></td><td></td><td></td><td>al</td><td></td></td<>	23 '16 FQ4 '1	Apr '08		Yes Description at Juvenile Services Departmer				al	
50 40 30 20 12 FQ1 13 FQ1 14 FQ2 12 FQ1 13 FQ1 14 FQ2 12 FQ1 13 FQ1 14 FQ2 15 FQ Actual Target Child Measures Suggestion Box Monthly Review Objective 2 Develop Juvenile Services Direct Care aff Competency Through Cross Training	23 '16 FQ4 '1	Apr '08	lum to Ensure that	Yes Description at Juvenile Services Departmer				al	Molina, Cristina M. (JAC) Owners Copeland, Morris (JAC);
Child Measures Suggestion Box Monthly Review Objective 2 Develop Juvenile Services Direct Care taff Competency Through Cross Training ad Skill Development (JSD)	23 '16 FQ4 '1	Apr '08	lum to Ensure that	Yes Description at Juvenile Services Departmer venile Services.				al	Molina, Cristina M. (JAC) Owners Copeland, Morris (JAC); Bess, Latawun (JAC)

2/1/2016 1:16:22 PM

-

Miami Dada Co

